

This page left blank intentionally.

# FY 2024-2025 PROPOSED GENERAL FUND BUDGET TABLE OF CONTENTS

3

# TABLE OF CONTENTS

## BUDGET SUMMARY

Accounting Policies	5
Fund Balance Policy	8
Fund Structure	9
Budget Process	11
General Fund by Agency / Type	13
Revenue Summary	14
Personnel Summary	16
Appropriation Category Descriptions	17
Bridgeport at a Glance/In Context	18

## DEPARTMENT BUDGETS

Office of the Mayor	27
Central Grants	31

#### FINANCE DIVISIONS

Comptroller's Office	37
Finance Administration	43
In-Plant Printing	47
Purchasing	53
Tax Collector	59
Tax Assessor	65
Treasury	71

#### GENERAL GOVERNMENT

Registrar of Voters	77
City Clerk	83
City Attorney	89
Archives & Records	97
Civil Service	101
Benefits Administration/Human Res	107
Labor Relations	117
Pensions / Other Employ Benefits	123
Town Clerk	125
Legislative Department	129
Office of Policy & Management	131
Ethics Commission	137
Chief Administrative Office	139
Communications	143

Information Technology Services	147
Small & Minority Business Enterprise	155
Mayor's Initiative for Re-entry Affairs	159

#### PUBLIC SAFETY

Police Department / Animal Control	165
Fire Department	183
Emergency Communications & Operations	
Center	203

#### PUBLIC FACILITIES

Public Facilities Administration	209
Municipal Garage	217
Facilities Maintenance	225
Roadway Maintenance	233
Sanitation & Recycling	243
Transfer Station	253
D. Fairchild Wheeler Golf Course	261
Beardsley Zoo / Carousel	269
Recreation	275
Parks Administration	285
Parks Maintenance	297
Sikorsky Memorial Airport	301
Engineering Department	307
Harbor Master	317

#### PLANNING & ECONOMIC DEVELOPMENT

Office of Planning & Econ Devt.	323
Building Department	331
Zoning Board of Appeals	337
Zoning Commission	341

#### HEALTH & SOCIAL SERVICES

Health Administration	347
Vital Statistics	353
Communicable & Wellness Clinic	359
Environmental Health	365
Housing Code	371
Lead Prevention Program	377
Human Services	383
Persons with Disabilities	387
Department on Aging	393

# FY 2024-2025 PROPOSED GENERAL FUND BUDGET TABLE OF CONTENTS

Veterans' Affairs	399
Lighthouse / Youth Services	405
Social Services	411
Weights & Measures	417

## NON-DEPARTMENTAL ACCOUNTS

Debt Service	421
Other Financing	423
Supportive Contrib./Memberships	425

#### LIBRARIES

Bridgeport Public Library	427

## BOARD OF EDUCATION

Schools	433
Food Services	461
BOE Debt Service	463

# ACCOUNTING POLICIES

#### FISCAL YEAR

The City of Bridgeport's Fiscal Year begins July 1 and ends June 30.

#### BALANCED BUDGET

The Charter of the City of Bridgeport mandates a balanced budget. For the purposes of meeting this requirement, each year a budget is adopted in which the projected expenditures are equal to the projected revenues.

#### BASIS OF ACCOUNTING

The City of Bridgeport's accounting system is operated on a fund basis. A fund is a fiscal and accounting entity with a self-balancing set of accounts in which cash and other financial resources or balances are recorded and segregated to carry on specific activities or attain certain objectives in accordance with specific regulations and limitations. The operations of the general fund are maintained on a modified accrual basis, with revenues recorded when measurable and available and the expenditures recorded when the services or goods are received and liabilities are incurred. In contrast, accounting records for the City's enterprise, pension and nonexpendable trust funds are managed on the accrual basis of accounting. The types of funds utilized by the City are as follows: general; special revenue; capital projects; enterprise; and trust and agency. The type and number of individual funds established is determined by GAAP and sound financial administration.

#### BUDGET PROCEDURE

The Mayor's annual budget is developed by the City's Office of Policy & Management (OPM). The budget is submitted to the City Council, which in turn makes additions and changes as necessary before turning it over to the Mayor for approval. The City maintains budgetary control through the Office of Policy & Management. The objective of budgetary control is to ensure compliance with the legal provisions embodied in the annual adopted budget approved by the City Council. The level of budgetary control is established by organization, agency, appropriation and object. The City of Bridgeport also utilizes an encumbrance accounting system as one technique for accomplishing budgetary control. Encumbrances reserve appropriations which have been obligated through purchase orders or other contractual documents. Encumbrances are reported as reservations of fund balance at the end of the year. Transfers of certain appropriations between departments require the approval of the City Council. The City of Bridgeport's Capital & General Fund Budgets must be adopted by the City Council and approved by the Mayor.

#### INTERNAL CONTROLS

The management of the City of Bridgeport is maintained through a control structure designed to ensure that the assets of the City are protected from loss, theft, or misuse and to ensure that adequate accounting data is compiled to allow for the preparation of financial statements in conformity with GAAP. The control structure is designed to provide reasonable assurance that these objectives are met. The concept of reasonable assurance recognizes that the cost of a control should not exceed the benefits likely to be derived from that cost and that the valuation of costs and benefits requires estimates and judgments be made by management. In addition, the City of Bridgeport has an internal audit staff responsible for monitoring the various City departments in compliance with the City Charter, ordinances, and all other policies and procedures. As a recipient of Federal, State and local financial assistance, the City of Bridgeport is responsible for ensuring adequate internal control policies and procedures are in place to ensure and document compliance with applicable laws and regulations related to these programs. This internal control structure is subject to periodic evaluation by management as well.

#### LEGAL DEBT LIMIT

The overall statutory debt limit for the City is equal to seven times the annual receipts from taxation or \$2.29 billion. As of June 30, 2023, the City recorded long-term debt of \$882.1 million and \$42 million in unamortized premiums related to Government Activities and \$29.6 million of long-term debt related to Business-Type Activities, well below its statutory debt limits. For more information on debt service, see the debt service section.

#### RISK MANAGEMENT

The City is exposed to various risks of loss related to torts, theft of, damage to, and destruction of assets; errors and omissions; injuries to employees; and natural disasters. The City carries commercial insurance for insurable risks related to property and casualty claims. The City is self-insured for general liability, workers' compensation and employee health and dental insurance. Coverage has not been materially reduced, nor have settled claims exceeded commercial coverage or budget reserves for litigation claim expenditures in any of the past three years.

#### WORKERS' COMPENSATION

The City carries no insurance coverage for losses arising out of workers' compensation claims. These claims are paid from the Internal Service Fund. The City estimates the liability for workers' compensation claims payable and for claims incurred but not reported based on an actuarial valuation. This is accounted for in the Internal Service Fund.

#### GROUP HEALTH INSURANCE

Over the last twenty years the City had established an Internal Service Fund, the Self-Insurance, to account for and finance the retained risk of loss for medical benefits coverage. Due to the City experiencing significant increases in claim payments over prior fiscal years the City converted to a fully insured plan for health coverage. Each union of the City has converted throughout the current fiscal year, with only a few retiree members still currently under the self-insured plan. Payments within the Internal Service Fund related to claims incurred and outstanding prior to July 1, 2022 were completed during the year ended June 30, 2023. Future liability claims incurred but not reported (IBNR) are limited to the retirees still in the self-insurance on June 30, 2023. At June 30, 2023 this amount is \$161,226.

The City maintains a group health plan providing both insured and self-insured medical, prescription drug, dental and vision plan benefits as described below:

The following programs were provided under fully insured contracts until autumn 2018, at which time the City entered into a new self-insured administrative only contract with the Connecticut Partnership 2.0 plan, administered through the State Comptroller to Connecticut municipalities:

- Medical benefits for all active employees of the City and Board of Education,
- Medical benefits for all Medicare-eligible retirees who retired after December 31, 2018,
- Medical benefits for all Non-Medicare Eligible Retirees,

• Prescription benefits for all employees and all retirees except Medicare-eligible fire and police retirees.

The following programs are provided under fully insured contracts:

• Prescription benefits for Medicare-eligible fire and police retirees who retired prior to December 31, 2018

- Dental HMO benefits for all active employees and retirees for the City and Board of Education
- Vision benefits for all City and BOE employees and retirees for the City and Board of Education

As of June 30, 2023, the amount of prepaid asset in the fund is \$534,152.

The liability for general liability, workers' compensation and group health insurance includes all known claims reported plus a provision for those claims incurred but not reported, net of estimated recoveries. The liability is based on past experience adjusted for current trends and includes incremental claim expenditures. The liability for workers' compensation claims is calculated using actuarial methods. Changes in the reported liability are as follows:

A reconciliation of changes in the aggregate liabilities for claims for the 2009-2023 fiscal years:

		CURRENT YEAR		
		CLAIMS &		
	LIABILITY: START OF	CHANGES IN		LIABILITY: END OF
	FISCAL YEAR	ESTIMATES	CLAIM PAYMENTS	FISCAL YEAR
2023	65,193,072	120,184,320	126,420,306	58,957,086
2022	63,042,134	126,408,921	124,257,983	65,193,072
2021	65,201,504	121,451,167	123,610,537	63,042,134
2020	67,099,154	116,128,431	118,026,081	65,201,504
2019	64,380,988	128,924,740	126,206,574	67,099,154
2018	65,118,524	114,760,694	115,498,230	64,380,988
2017	69,649,911	115,284,166	119,815,553	65,118,524
2016	76,149,977	89,186,492	95,686,558	69,649,911
2015	100,760,078	76,864,705	101,474,806	76,149,977
2014	104,770,856	109,095,945	113,106,723	100,760,078
2013	102,185,796	106,837,040	104,251,980	104,770,856
2012	109,987,266	99,431,453	107,232,923	102,185,796
2011	83,701,474	124,650,961	98,365,169	109,987,266
2010	72,277,783	119,677,303	108,253,612	83,701,474
2009	67,301,000	102,263,079	90,691,701	72,277,783

The current portion of claims incurred but not reported as of June 30, 2023 is \$9,710,294, which relates to Group Health Insurance Claims of \$161,226 and \$9,549,068 of general liability and workmen's compensation claims and is reported in the Internal Service Fund. The remaining liability for general liability and workmen's compensation claims of \$49,246,792 is recorded as long-term liability.

#### AUDIT

State Statutes require an annual audit conducted by independent certified public accountants. Portions of these audits are included in the City's Comprehensive Annual Financial Report, and these can be accessed through the City's website,

http://bridgeportct.gov/content/341307/341403/default.aspx

## UNDESIGNATED FUND BALANCE POLICY

#### PURPOSE

To maintain a balance of funds within the total unreserved, undesignated fund balance to be available for unforeseen contingencies.

Definition: Unreserved, undesignated fund balance is the remaining balance available following the reduction for "resources not available for spending" or "legal restrictions" (reservation) and "management's intended future use of resources" (designation).

#### POLICY

The sum of all components identified for the undesignated fund balance level will be set at no less than 8.00% of annual operating expenditures and other financing uses (transfers out) of the prior audited fiscal year with the annual approval by the City Council. If the undesignated fund balance exceeds 12.00%, the amount exceeding this percentage may be available for appropriation at the discretion of the Mayor with the approval of City Council.

#### RATIONALE

The City of Bridgeport recognizes the importance of maintaining an appropriate level of undesignated fund balance on a Generally Accepted Accounting Principles (GAAP) basis to withstand short-term financial emergencies. After evaluating the City's operating characteristics, its overall financial health, the diversity and flexibility of its tax base, the reliability of non-property tax revenues sources, the City's working capital needs, the impact of state policies regarding tax exempt properties and PILOT reimbursements on City revenues, Brownfield policies, the national, state and local economic outlooks, emergency and disaster risks, other contingent issues and the impact on the City bond ratings of all these factors, the City of Bridgeport hereby establishes goals regarding the appropriate handling and funding of the undesignated fund balance.

The City of Bridgeport's formal undesignated fund balance policy shall be to maintain adequate unencumbered reserves to accomplish the following objectives:

- (1) Have sufficient funds available for appropriation for unforeseen expenditures or unforeseen shortfalls in revenue after adoption of the annual budget; and
- (2) Avoid unexpected spikes in the mill rate caused by non-reoccurring revenues.

#### REPLENISHMENT OF SHORTFALL

The undesignated fund balance of the General Fund may fall below the approved minimum level due to fluctuations between planned and actual revenues and expenditures, other financial emergencies or catastrophic events of an unforeseen nature. When an audited shortfall is reported in the Comprehensive Annual Financial Report (CAFR), it must be rebuilt during the following ensuing fiscal years. This will be achieved by adding an annual appropriation, during the budgeting process of a minimum of 10% of the difference between the fund balance policy level and the undesignated fund balance presented in the latest audited statements.

When dealing with the unanticipated sale of municipal assets, no less than 50% of the "gain on sale of city asset" must be deposited toward the undesignated fund balance until the 12.00% goal has been achieved.

The maintenance of undesignated levels is not to be construed as surpluses or over-taxation by the City. Rather, it is an element of sound fiscal management required for sustaining a high credit rating and financial management flexibility.

# DESCRIPTION OF FUND STRUCTURE

The accounts of the City of Bridgeport are organized on the basis of funds and account groups, utilizing a fund structure in which fund activities are aggregated for specific purposes. A fund is a combination of related accounts used to maintain control & accountability of resources that are dedicated to specific activities or objectives. The City of Bridgeport, like other state & local governments, uses fund accounting to ensure appropriate fiscal control and to demonstrate our compliance with accepted accounting principles set forth by the Governmental Accounting Standards Board.

Detailed financial schedules for all the funds described below are not contained within this budget document. This document includes information on the General Fund, as well as some detail on the Internal Service Fund, and Capital Project Funds. Of these funds, only the General Fund is subject to appropriation. Detail on the other funds described below can be found in the City's Comprehensive Annual Financial Report, prepared by the Finance Department, and can be accessed through the City's website, <u>http://www.bridgeportct.gov/finance</u> Grateful acknowledgement of the assistance of the Finance Department in providing certain schedules and detail from the 2023 CAFR is noted here, and we have provided attribution for these throughout the budget book, as is applicable.

## GOVERNMENTAL FUNDS

The City of Bridgeport maintains 19 individual governmental funds. The major funds of these 19 are discussed below.

<u>THE GENERAL FUND</u> is the primary operating fund of the city. It is the largest fund which encompasses traditional governmental services and is used to account for all financial resources except those required to be accounted for in another fund. The General Fund is primarily supported by the property tax. General Fund revenues are displayed by type in the Revenue Summary section of this budget and by department in the Budget Detail section. Appropriations are also listed by department in the Budget Detail section. Governmental funds are reported using the current financial resources measurement focus and the modified accrual basis of accounting. Revenues are recognized when they are both measurable and available.

<u>SPECIAL REVENUE FUNDS</u> are used to account for revenues dedicated for a specific purpose. These funds are prescribed by Federal or State program guidelines regarding the distribution or use of revenues.

<u>THE DEBT SERVICE FUND</u> is used for the accumulation of resources for, and the payment of, general long-term bonded debt to be issued in future years.

<u>CAPITAL PROJECT FUNDS</u> are utilized for various construction projects as well as the purchase of the City's fleet inventory. Capital Project Funds are used to account for the

## FY 2024-2025 PROPOSED GENERAL FUND BUDGET BUDGET SUMMARY BUDGET & ACCOUNTING POLICIES

proceeds of general obligation bonds and other financing sources for the planning, acquisition and construction or improvement of major capital facilities such as new schools and urban renewal projects.

#### PROPRIETARY FUNDS

<u>ENTERPRISE FUNDS</u> are used to report activities that are financed and operated in a manner similar to a private business enterprise. In the case of the City of Bridgeport, the Water Pollution Control Authority or WPCA, is one such fund which accounts for the activities of the City's two sewage treatment plants, sewage pumping stations, and collection systems for the City of Bridgeport. These funds are covered in the Finance Department's Annual Financial Report, but not in this document.

<u>THE INTERNAL SERVICE FUND</u> was established by Ordinance to account for selfinsured health benefit activities of the City, Board of Education (BOE) and all other departments. Governmental Accounting Standards allow for the use of Internal Service Funds for risk financing activities. The Internal Service Fund is a proprietary type fund, which utilizes the accrual basis of accounting. The use of a separate fund for self-insured benefit activities can help smooth the impact of severe claims fluctuations which can now occur in the General Fund. Funding will be provided through the annual General Fund Budget which will separately identify the City, BOE, BOE Grants and Nutrition portions. The amount budgeted will be the amount transferred to the Internal Service Fund. Contributions will also be made by the WPCA and Grants. Employee contributions will be made directly to the Internal Service Fund. Interest and investment income earned by the fund will be used to pay expenses of the fund. Investment of available funds will be made by the City Finance Director and Treasurer in accordance with Connecticut General Statutes.

#### FIDUCIARY FUNDS

Fiduciary funds are used to account for resources held for the benefit of parties outside the government. These funds are not reflected in government-side financial statements because the resources contained within these funds are not available to provide services for the City's constituents. The City of Bridgeport has four pension trust funds that support the pensions of City employees. The accounting used for fiduciary funds is much like that used for proprietary funds, and again, is covered in some detail in the Finance Department's Annual Financial Report, but not in this document.

# THE BUDGET PROCESS

#### MAYOR RECOMMENDED PREPARATION

City departments begin preparation and documentation processes for the budget in January. The Office of Policy & Management reviews all submitted department requested documents; verifies contractual obligation thresholds, calculates all formula-driven data, and presents a draft budget to the Mayor and selected staff. In accordance with the City Charter, Chapter 9, Section 5(c) the Mayor, no later than the first Tuesday in April of each year, must present to the City Council a proposed budget for the ensuing fiscal year as prescribed in that same section.

## CITY COUNCIL PROCESS

The City Council's Budget and Appropriations Committee, under City Council rules, will set a schedule for budget deliberations and in accordance with City Charter, shall hold at least one public hearing before taking final action on the proposed budget and mill rate. The City Council Budgets & Appropriations Committee reports its changes to the Council in the form of a budget amendment resolution. The City Council has the power to reduce or delete any item in the budget recommended by the Mayor by a majority vote of the council members present and voting. It shall have the power to increase any item in said budget or add new items to said budget only on a two-thirds (2/3) affirmative vote of the entire membership of the council. The budget adopted by the City Council shall be submitted to the Mayor not later than the second Tuesday in May of each year. The Mayor shall sign the adopted budget or within fourteen days after adoption of the budget, the Mayor may veto any action taken by the City Council. The veto power of the Mayor shall be that of line-item veto only, and any such veto may be overridden by a two-thirds (2/3) vote of the entire membership of the City Council. If the Mayor shall disapprove any action of the City Council, he shall, no later than the close of business of the fourteenth day, return the proposed budget to the City Council with a statement of objections. Thereupon, the President of the City Council shall call a meeting to be held no later than seven days after the receipt of the Mayor's veto. If the City Council fails to adopt a budget by the second Tuesday in May of any year, the proposed budget of the Mayor shall become the budget of the City for the ensuing year.

# BUDGET TIMETABLE FISCALYEAR 2024 – 2025

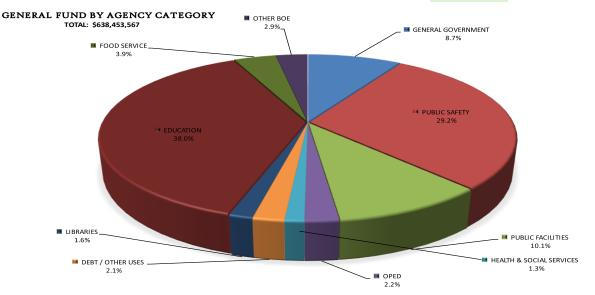
<u>DATE</u>	DAY	ACTION
January 19, 2024	Friday	Departments submit Five Year Capital Projects Template and back-up to OPM
January 26, 2024	Friday	Departments submit Service Indicators; Mission Statement; Status of FY23-24 Goals & Accomplishments; projected FY24-25 Goals
January 30-February 6	5, 2024	Departments (including BOE) data enter FY 24-25 budget requests into MUNIS
January 29 – M	arch 22	OPM formulates General Fund Budget
February 6, 2024 (no later than)	Tuesday	OPM Submits Proposed Five Year Capital Plan for Fiscal Years 2025-2029 to Mayor
March 5, 2024 (no later than)	Tuesday	Mayor Submits Proposed Five Year Capital Plan for Fiscal Years 2025-2029 to City Council
April 2, 2024 (no later than)	Tuesday	Per City Charter, Mayor submits Proposed General Fund Budget to the City Council
TBD		BAC meetings and Public Hearings held
May 7, 2024 (no later than)	Tuesday	City Council adopts Five Year Capital Plan and submits to Mayor for signature
May 14, 2024 (no later than)	Tuesday	City Council submits Adopted General Fund Budget to the Mayor
May 28, 2024 (no later than)	Tuesday	Last day for the Mayor to veto the City Council's Adopted General Fund Budget
June 4, 2024 (no later than)	Tuesday	Last day for the City Council to vote on the Mayor's veto of the City Council's Adopted General Fund Budget
June 11, 2024 (no later than)	Tuesday	<b>City Council sets mill rate</b> (mill rate set no later than seven (7) days after action on the Budget is complete)

#### FY 2024-2025 PROPOSED GENERAL FUND BUDGET BUDGET SUMMARY APPROPRIATION SUMMARY

The General Fund is primarily funded by the property tax. Governmental funds are reported using the current financial resources measurement focus and the modified accrual basis of accounting. Revenues are recognized when they are both measurable and available. Revenues are considered to be available when they are collectible within the current period, or soon enough thereafter, to pay liabilities of the current period.

#### GENERAL FUND

BY AGE	NCY CATEGORY						
	Function			FY 2024	FY 2025	FY 2025 Mayor	FY25 Mayor
Function	Description	FY 2022	FY 2023	Modified	Requested	Proposed	Prop. Vs FY24
		Actuals	Actuals	Budget	Budget	Budget	Mod. Budget
01	GENERAL GOVERNMENT	47,609,514	48,383,096	53,678,590	54,312,704	55,587,447	-1,908,857
02	PUBLIC SAFETY	185,133,650	178,600,390	183,260,718	184,953,419	186,197,278	-2,936,561
03	PUBLIC FACILITIES	56,332,679	58,413,868	62,719,136	66,302,898	64,496,948	-1,777,812
04	OPED	11,367,088	11,796,479	13,282,300	14,284,719	14,289,102	-1,006,803
05	HEALTH & SOCIAL SERVICES	6,920,596	7,189,192	8,017,132	8,249,539	8,134,471	-117,339
06	DEBT / OTHER USES	9,397,477	9,658,691	14,016,275	14,091,248	13,196,399	819,876
07	LIBRARIES	9,814,370	9,928,555	9,987,656	9,831,792	9,990,326	-2,670
08	EDUCATION	235,235,977	237,225,703	239,735,983	256,435,982	242,735,982	-3,000,000
09	FOOD SERVICE	21,268,191	19,780,796	25,000,554	24,928,601	25,000,613	-59
10	OTHER BOE	16,584,284	16,694,356	18,150,000	18,825,000	18,825,000	-675,000
	TOTAL	599,663,828	597,671,128	627,848,343	652,215,903	638,453,567	-10,605,223



#### GENERAL FUND BUDGET BY APPROPRIATION TYPE

				FY 2024	FY 2025	FY 2025	FY25 Mayor
Char		FY 2022	FY 2023	Modified	Requested	Mayor Proposed	Prop. Vs FY24
Code	Char Code Description	Actuals	Actuals	Budget	Budget	Budget	Mod. Budget
01	PERSONNEL SERVICES	212,563,423	214,692,479	227,506,834	246,835,797	245,604,074	-18,097,240
02	OTHER PERSONNEL SERV	40,124,137	40,116,509	38,219,434	41,169,947	41,313,372	-3,093,938
03	FRINGE BENEFITS	158,889,788	147,381,059	154,650,684	156,673,882	158,317,033	-3,666,349
04	OPERATIONAL EXPENSES	40,698,692	43,044,167	46,671,036	51,051,684	51,109,348	-4,438,311
05	SPECIAL SERVICES	64,346,650	66,536,997	65,133,247	57,093,954	43,613,951	21,519,296
06	OTHER FINANCING USES	83,041,138	85,909,652	95,667,106	99,390,637	98,495,788	-2,828,682
	TOTAL	599,663,828	597,680,862	627,848,343	652,215,903	638,453,567	-10,605,224

## FY 2024-2025 PROPOSED GENERAL FUND BUDGET BUDGET SUMMARY REVENUE SUMMARY

The primary source of revenues in the City of Bridgeport is property taxes (51.68%). The second largest source of revenue is Intergovernmental Revenue (33.76%)—which includes aid to public schools, Education Cost Sharing, and funding for federal school lunch programming. Education Cost Sharing funds from the state help to provide essential funding for schools in urban areas where student need is great and local funding for schools can strain local budgets.

BY DEPARTMENT								
Org# Description			FY 2024		FY 2025 Mayor	-		
	FY 2022		Modified	FY 2025	•	Prop. Vs FY24		
	Actuals	Actuals	Budget	Requested	Budget	Mod. Budget		
01010 COMPTROLLER'S OFFICE	8,409,139	2,836,801	3,668,039	3,261,974	3,291,974	-376,065		
01040 TAX COLLECTOR	352,511,084	351,428,611	346,039,390	347,331,859	348,564,724	2,525,334		
01041 TAX ASESSOR	23,001,543	28,200,572	45,147,558	34,146,359	51,596,359	6,448,801		
01045 TREASURY	395,155	5,940,055	3,500,000	5,000,000	5,000,000	1,500,000		
01070 CIVIL SERVICE	100,915	14,810	7,200	7,200	7,200	0		
01090 TOWN CLERK	5,179,548	3,869,815	3,304,687	3,508,700	3,483,700	179,013		
01250 POLICE ADMINISTRATION	8,307,979	7,603,142	6,366,350	6,831,350	6,631,350	265,000		
01260 FIRE DEPARTMENT ADMINISTRATIO	<b>3</b> 02,938	312,753	308,900	308,900	319,900	11,000		
01290 EMERGENCY OPERATIONS CENTER	129,291	119,680	120,000	120,000	120,000	0		
01300 PUBLIC FACILITIES ADMINISTRATI	797,991	832,601	2,299,800	2,250,300	2,250,300	-49,500		
01325 SANITATION & RECYCLING	1,603	2,310	2,500	2,500	2,500	0		
01341 BEARDSLEY ZOO / CAROUSEL	253,879	253,879	253,879	253,879	253,879	0		
01350 RECREATION	9,988	456,858	0	0	0	0		
01355 PARKS ADMINISTRATION	3,118,674	3,592,657	3,443,843	3,570,340	3,570,340	126,497		
01375 AIRPORT	830,365	1,747,413	1,762,934	1,762,934	1,787,934	25,000		
01385 ENGINEERING	1,376	396	3,000	3,000	3,000	0		
01450 OPED ADMINISTRATION	510,654	863,798	835,000	835,000	835,000	0		
01455 BUILDING DEPARTMENT	3,787,010	5,739,531	4,966,830	4,910,610	4,992,734	25,904		
01456 ZONING, BOARD OF APPEALS	8,870	8,710	23,000	0	0	-23,000		
01457 ZONING COMMISSION	281,329	321,352	281,000	304,000	304,000	23,000		
01552 VITAL STATISTICS	433,246	396,335	413,900	413,900	375,900	-38,000		
01554 COMMUNICABLE & WELLNESS CLINI	<b>C</b> 457,725	3,497	100,000	100,000	25,000	-75,000		
01555 ENVIRONMENTAL HEALTH	264,915	306,650	381,315	381,315	381,315	0		
01556 HOUSING CODE	27,515	12,880	40,500	40,500	40,500	0		
01586 WEIGHTS & MEASURES	94,195	90,536	100,000	100,000	100,000	0		
01610 OTHER FINANCING USES	5,289,297	5,558,617	15,062,760	10,100,000	15,100,000	37,240		
01863 BOE ADMINISTRATION	167,143,142	167,240,200	164,415,344	164,415,344	164,415,344	0		
01900 NUTR-NUTRITION	21,268,191	19,780,796	25,000,613	25,000,613	25,000,613	0		
TOTAL	602,917,556	607,535,254	627,848,343	614,960,578	638,453,567	10,605,224		

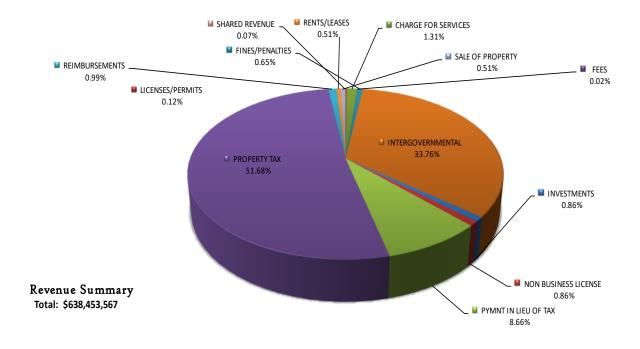
#### **REVENUE SUMMARY**

## FY 2024-2025 PROPOSED GENERAL FUND BUDGET BUDGET SUMMARY REVENUE SUMMARY

#### **REVENUE SUMMARY**

BY AGENCY TYPE

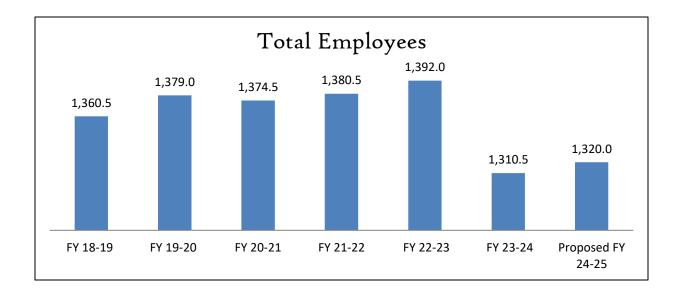
Rev Cat/Type	FY 2022	FY 2022 FY 2023 FY2		FY 2025	FY 2025 Mayor	FY25 Mayor
	Actuals	Actuals	Modified	Requested	Proposed	Prop. Vs FY24
			Budget	Budget	Budget	Mod. Budget
LICENSES/PERMITS	620,696	689,777	776,915	767,915	763,915	-13,000
CHARGE FOR SERVICES	11,221,839	9,101,594	8,205,125	8,515,214	8,380,214	175,089
FEES	115,672	121,561	127,250	127,250	142,250	15,000
FINES/PENALTIES	3,865,620	3,989,313	4,433,300	4,333,300	4,133,300	-300,000
INTERGOVERNMENTAL	201,329,963	202,446,651	210,842,256	210,529,612	212,529,612	1,687,356
INVESTMENTS	395,155	6,140,055	4,000,000	5,500,000	5,500,000	1,500,000
NON BUSINESS LICENSE	4,314,011	6,175,330	5,472,500	5,417,260	5,461,384	-11,116
PYMNT IN LIEU OF TAXES	12,138,678	24,085,891	24,466,593	26,210,504	26,884,404	2,417,811
PROPERTY TAX	331,717,933	329,997,638	329,071,233	329,221,887	329,930,852	859,619
REIMBURSEMENTS	12,774,924	6,826,819	5,944,179	6,349,179	6,349,179	405,000
RENTS/LEASES	1,615,102	3,033,411	3,351,278	3,245,275	3,235,275	-116,003
SALE OF PROPERTY	510,674	711,892	5,237,760	275,000	3,275,000	-1,962,760
SHARED REVENUE	139,651	452,275	495,700	330,200	430,200	-65,500
<b>BUSINESS LICENSES/PERMITS</b>	6,200	8,200	0	8,000	8,000	8,000
INTERGOVERNMENTAL REVENUES	5,558,170	5,461,410	2,711,680	3,020,703	3,020,703	309,023
PAYMENTS IN LIEU OF TAXES	16,593,268	8,259,871	22,712,574	11,109,279	28,409,279	5,696,705
RENTS/LEASES	0	33,566	0	0	0	0
TOTAL	602,917,556	607,535,254	627,848,343	614,960,578	638,453,567	10,605,224



## FY 2024-2025 PROPOSED GENERAL FUND BUDGET BUDGET SUMMARY PERSONNEL SUMMARY

	FY 18-19	FY 19-20	FY 20-21	FY 21-22	FY 22-23	FY23-24	FY24-25	FY 25 vs 24
DEPARTMENTS	Total	Total	Total	Total	Total	Total	Total	Total
GENERAL GOVERNMENT	159.0	157.5	156.5	160.5	166.0	167.0	165.0	-2.0
% OF TOTAL EMPLOYEES	12%	11%	11%	12%	12%	13%	13%	0%
PUBLIC SAFETY	857.5	862.0	859.0	866.0	866.0	769.0	772.0	3.0
% OF TOTAL EMPLOYEES	63%	63%	62%	63%	62%	59%	58%	0%
	212 F	217.0	207 5	200 F	205.0	212.0	215 5	25
TOTAL: PUBLIC FACILITIES	212.5	217.0	207.5	200.5	205.0	213.0	215.5	2.5
% OF TOTAL EMPLOYEES	16%	16%	15%	15%	15%	16%	16%	0%
PLANNING AND DEVELOPMENT	36.0	36.5	39.5	40.5	36.5	36.0	37.0	1.0
% OF TOTAL EMPLOYEES	3%	3%	3%	3%	3%	3%	3%	0%
Total: HEALTH & SOCIAL SERVICES	39.5	39.5	60.0	60.0	64.5	60.5	62.5	2.0
% OF TOTAL EMPLOYEES	3%	3%	4%	4%	5%	5%	5%	0%
LIBRARIES	56.0	66.5	52.0	53.0	54.0	65.0	68.0	3.0
% OF TOTAL EMPLOYEES	4%	5%	4%	4%	4%	5%	5%	0%
TOTAL: ALL CITY EMPLOYEES	1,360.5	1,379.0	1,374.5	1,380.5	1,392.0	1,310.5	1,320.0	9.5

## PERSONNEL SUMMARY OF TOTAL FULL-TIME EQUIVALENTS (FTEs).



## FY 2024-2025 PROPOSED GENERAL FUND BUDGET BUDGET SUMMARY APPROPRIATION CATEGORY

#### PERSONNEL SERVICES

Full Time Earned Salaries Part Time Earned Salaries Temporary/Seasonal Earned Pay Distributed Pay by Attendance / Absences

#### **OTHER PERSONNEL SERVICES**

Overtime Pay Outside Overtime Pay Long Term Acting Pay Temporary Acting Pay Shift Differential Pay Permanent Shift Pay Holiday Pay Longevity Pay Compensatory Pay

#### FRINGE BENEFITS

**Employee Allowance** Uniform Laundry Moving Expense Reimbursement **City-owned Vehicle Benefit** Health Related Employee Benefits Health Vision Dental Life insurance Workers' Compensation **Unemployment Compensation** Health Benefits Buyout **Retiree Benefits Fringe Benefits and Pensions Employee Assistance Program** 

#### **OPERATIONAL EXPENSES**

(MAJOR CATEGORIES) **Office Supplies Medical Supplies Automotive Services and Supplies** Utilities Electricity Water Natural Gas **Heating Oil Copy Equipment and Supplies** Computer Equipment, Software and **Supplies** Advertising **Subscriptions Building Maintenance** Membership/Registrations Postage and Printing services Vehicle Maintenance

#### SPECIAL SERVICES

Legal Services Training Services Actuarial Services Computer Maintenance Auditing Services Office Equipment Maintenance Contract Services Legal / Property Claims Tuition Reimbursements

#### **OTHER FINANCING USES**

Debt Service Principal Payments Interest Payments Debt Service Refunding Sewer Bonds Pension Obligation Bonds Fire Equipment Notes Payable Attrition Contingencies Required Reserves Supportive Contributions

## FY 2024-2025 PROPOSED GENERAL FUND BUDGET BUDGET SUMMARY BRIDGEPORT IN CONTEXT

# BRIDGEPORT AT A GLANCE

## FORM OF GOVERNMENT

Bridgeport is governed by its City Charter which was adopted by the state legislature in 1907 and revised in 1912 and 1992. The city operates under a Mayor-City Council form of government. The Mayor serves a four-year term. The Mayor sets policy, makes nominations and appointments to boards and commissions, and presides at City Council meetings. In addition, the Mayor acts as official City representative and liaison with various governmental and private agencies and oversees the financial aspects of the City government. Mayoral authority comes from the City of Bridgeport's charter, Municipal Code, and the State of Connecticut General Statues.

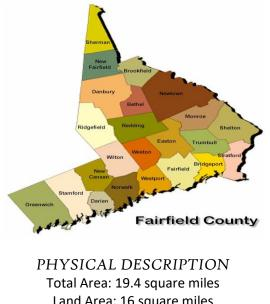
The City Council consists of 20 members elected to two-year terms. Each of the ten council districts is represented by two council members. The City Council holds regular meetings twice per month. Major responsibilities of the City Council include enacting ordinances necessary to govern the City and adopting the budget. Together the Mayor and the City Council oversee the five-line divisions: City Clerk, Water Pollution Control Authority, Libraries, Department of Education, and the Registrar of Voters.

The Chief Administrative Officer (CAO), a mayoral appointee, is responsible for coordinating the management and implementation of operational policies and practices for the Mayor. The CAO is the liaison between the Mayor and the head administrators of the City's departments which include: The Office of Policy & Management, Civil Service, the Fire Department, the Police Department, Planning & Economic Development, Finance, Public Facilities, Health & Social Services, Labor Relations, the City Attorney, Weights & Measures, and Information Technology.

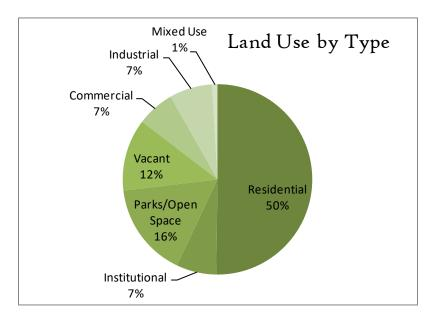
The only elected board in the City, aside from the City Council, is the Board of Education. This board consists of nine members elected to staggered four-year terms and meets once a month. In addition, there are 18 appointed boards and commissions whose members are volunteers who have been appointed by the Mayor. These consist of the following: Board of Assessment Appeals, Board of Public Purchases, Bridgeport Redevelopment Agency, Cable Advisory Board, Civil Service Commission, Commission on Aging, Ethics Commission, Fair Housing Commission, Fair Rent Commission, Fire Commission, Harbor Management Commission, Historic Commission No. 1, Housing Authority, Housing Site Development Agency, Parks Commission, Planning & Zoning Commission, Police Commission, Port Authority Commission, Stratfield Historic District Commission, Water Pollution Control Authority Commission and the Zoning Board of Appeals. Additionally, the City appoints members to serve on the boards of regional planning agencies including the Connecticut Metropolitan Council of Governments (METROCOG) and Greater Bridgeport Transit.

#### GEOGRAPHY

Bridgeport is Connecticut's largest city with a population estimated at 148,333 residents. Located along Long Island Sound at the mouth of the Pequonnock River, the city has an area of 19.4 square miles. Bridgeport experiences warm to hot and humid summers and cold, snowy winters. These seasonal extremes are somewhat moderated by Long Island Sound. This results in a lower average temperature in summer and moderate snowfall, as compared to our neighbors inland. The city receives 41.7 inches of precipitation and around 25.6 inches of snowfall in an average year. The snowiest winter on record occurred in 1996 when Bridgeport received 76.8 inches in total accumulation. Bridgeport is located on Long Island Sound and is bordered by Fairfield, Connecticut to the West, Stratford, Connecticut to the East, and Trumbull, Connecticut to the North.



Land Area: 16 square miles Water Area: 3.4 square miles



#### COMMUNITY PROFILE

Bridgeport was originally a part of the township of Stratford. The first recorded settlement here was made in 1659. It was called Pequonnock until 1695, when its name was changed to Stratfield, due to its location between the already existing towns of Stratford and Fairfield. In 1800 the borough of Bridgeport was chartered and in 1821 the township was incorporated. The city was not chartered until 1836. The city's location on the deep Newfield Harbor supported shipbuilding and whaling endeavors in the mid-19<sup>th</sup> century. Later, rapid industrialization and the presence of the railroad made Bridgeport an ideal manufacturing center producing Bridgeport milling machines, saddles, corsets, carriages, brass fittings, sewing machines and ammunition. By 1930, Bridgeport was an industrial center with more than 500 factories and a thriving immigrant population.

## FY 2024-2025 PROPOSED GENERAL FUND BUDGET BUDGET SUMMARY BRIDGEPORT IN CONTEXT

In the early 21st century, Bridgeport is rebounding from a loss of jobs and population and is transitioning into a role as both a bedroom community for New York City, and as oasis of relatively low-cost housing in the otherwise prohibitively expensive Fairfield County. Located just 60 miles from New York City and 60 miles from Hartford, CT, Bridgeport is accessible via a variety of transportation modes, it is ideally suited to families seeking a refuge from the high cost of living in lower Fairfield county.

Bridgeport supports two large hospitals—St. Vincent's and Bridgeport Hospital. It is located on the Metro-North commuter line, which offers daily service to New York City, and regional service to the shoreline of Connecticut and to the Waterbury area. Bridgeport is also a stop on Amtrak's train lines, including the high-speed Acela service. Ferry service to Port Jefferson, Long Island is offered from Bridgeport's harbor, and local and interstate bus service is also available. The port of Bridgeport is one of three deep-water ports in the state. Bridgeport owns Stratford's Sikorsky Memorial Airport. Bridgeport's location in the middle of a confluence of highways—among them Interstate 95, the Merritt Parkway, Route 8 & Route 25, and Route 1 connect the City to many other regions. Institutions of higher learning housed in the City include The University of Bridgeport, Housatonic Community College, St. Vincent's College, and Bridgeport Hospital School of Nursing. The Bridgeport School system educates more than 20,000 children, making it the second largest school system in the state.

The Total Mortgage Arena and the Klein Memorial Auditorium host regional and national performances of musical acts and sporting events. Regional theater is in evidence at the Downtown Cabaret Theatre and the Bridgeport Theatre Company. Additionally, the City of Bridgeport is home to 45 parks which encompass 1,330 acres of open space.

## DEMOGRAPHICS AND ECONOMICS

Bridgeport is Connecticut's largest city with a population estimated at 148,377 residents.

The City, surrounding towns, and the State are still recuperating from the effects of the national economic downturn, but all are starting to show a small improvement in their unemployment rate. As of June 30, 2023, the unemployment rate for the City of Bridgeport was 6.1%, down from 7.7% from the prior year due to strong economic performance in the region. Connecticut's overall unemployment rate decreased to 4.0% from 5.3% in the previous year.

Per the State of Connecticut statue, every town, municipality is required to implement full, real estate property revaluation, every five years. The City of Bridgeport implemented full real estate revaluation on the October 2020 Grand List. The FY25 Mayor Recommended Real Estate and Personal Properties mill rate of 43.45 maintains the FY23 mill rate of 43.45 mills.

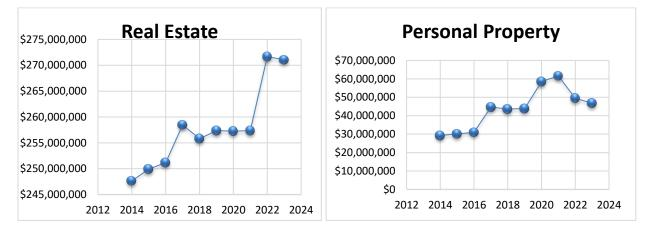
The FY25 Mayor Recommended Library budget is based on the November 2017 voters referendum that passed and mandates the appropriation of Library Department 1.30 mills of the total collectable FY25 appropriated real estate, personal properties and motor vehicles mill rate value.

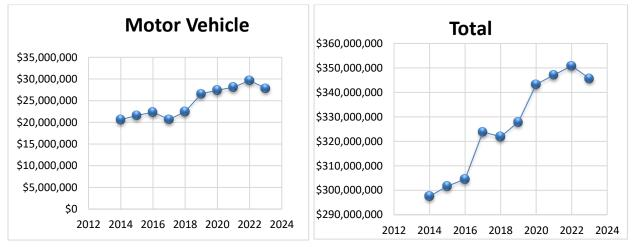
All Taxable Grand List Net Assessed Value:	October 2023	2022
Real Property	\$6,216,051,646	\$6,183,592,546
Personal Property	\$1,180,049,561	\$1,174,929,279
Motor Vehicles	\$770,454,605	\$809,361,360
Total Grand List:	\$8,166,555,812	\$8,167,883,185
Change 2023 v 2022 (\$)	-\$1,327,373	
Change 2023 v 2022 (%)	-0.02%	

## FY 2024-2025 PROPOSED GENERAL FUND BUDGET BUDGET SUMMARY BRIDGEPORT IN CONTEXT

# TAX REVENUES BY SOURCE, GOVERNMENTAL FUNDS LAST TEN FISCAL YEARS 2014-2023

	Personal	Motor	
Real Estate	Property	Vehicle	Total
\$247,634,510	\$29,273,456	\$20,620,272	\$297,528,238
\$249,909,726	\$30,117,975	\$21,608,636	\$301,636,337
\$251,167,365	\$31,015,137	\$22,335,890	\$304,518,392
\$258,466,001	\$44,695,896	\$20,667,952	\$323,829,849
\$255,799,752	\$43,620,964	\$22,434,590	\$321,855,306
\$257,366,589	\$43,934,685	\$26,591,985	\$327,893,259
\$257,256,833	\$58,551,391	\$27,438,508	\$343,246,732
\$257,386,755	\$61,622,442	\$28,085,787	\$347,094,984
\$271,675,107	\$49,493,394	\$29,657,345	\$350,825,846
\$271,051,135	\$46,832,214	\$27,812,304	\$345,695,653
9.46%	59.98%	34.88%	16.19%
	\$247,634,510 \$249,909,726 \$251,167,365 \$258,466,001 \$255,799,752 \$257,366,589 \$257,256,833 \$257,256,833 \$257,386,755 \$271,675,107 \$271,051,135	Real EstateProperty\$247,634,510\$29,273,456\$249,909,726\$30,117,975\$251,167,365\$31,015,137\$258,466,001\$44,695,896\$255,799,752\$43,620,964\$257,366,589\$43,934,685\$257,256,833\$58,551,391\$257,386,755\$61,622,442\$271,675,107\$49,493,394\$271,051,135\$46,832,214	Real EstatePropertyVehicle\$247,634,510\$29,273,456\$20,620,272\$249,909,726\$30,117,975\$21,608,636\$251,167,365\$31,015,137\$22,335,890\$258,466,001\$44,695,896\$20,667,952\$255,799,752\$43,620,964\$22,434,590\$257,366,589\$43,934,685\$26,591,985\$257,256,833\$58,551,391\$27,438,508\$257,386,755\$61,622,442\$28,085,787\$271,675,107\$49,493,394\$29,657,345\$271,051,135\$46,832,214\$27,812,304





## FY 2024-2025 PROPOSED GENERAL FUND BUDGET

#### BUDGET SUMMARY

## BRIDGEPORT IN CONTEXT

## PRINCIPAL PROPERTY TAXPAYERS IN BRIDGEPORT 2023 & 2014

	<u>FY 2023</u>			FY 2014			
			% of Total			% of Total City	
			City Taxable	Taxable		Taxable	
	Taxable		Assessed	Assessed		Assessed	
PRINCIPAL PROPERTY TAXPAYERS - Real Property	Assessed Value	Rank	Value	Value	Rank	Value	
PSEG Power Connecticut LLC* <sup>(1)</sup>	\$ 398,667,521	1	30.29%	\$ 66,774,169	3	6.27%	
United Illuminating Co. Inc.	\$ 369,263,080	2	28.05%	\$ 211,997,036	2	19.90%	
CRRA/US Bank National Association (real property Wheelabrator)	\$127,400,000	4	9.68%	\$ 310,699,301	1	29.16%	
Bridgeport Energy LLC	\$139,224,770	3	10.58%	\$ 12,600,590	15	1.18%	
Connecticut Light & Power	\$46,138,468	6	3.51%	\$ 55,423,829	5	5.20%	
People's United Bank	\$45,880,670	7	3.49%	\$ 58,727,604	4	5.51%	
Southern CT Gas CoEnergy EA	\$51,357,870	5	3.90%	\$ 34,364,683	7	3.23%	
Fuel Cell LLC Inc*(Formerly Watermark 3030 Park LLC)	\$13,023,270	11	0.99%	n/a		n/a	
Aquarion Water Co. of CT*	\$35,823,640	6	2.72%	\$ 22,815,836	12	2.14%	
NHI-REIT of Axel LLC* (Formerly Watermark 3030 Park LLC)	\$19,076,090	9	1.45%	\$ 29,736,500	10	2.79%	
Success Village Apts Inc.	\$19,371,890	8	1.47%	\$24,269,147	11	2.28%	
Shelbourne Lafayette (formerly BPT Lafayette 2005 LLC)	\$15,766,460	10	1.20%	\$148,951,000	14	13.98%	
AT&T Mobility	\$8,096,070	12	0.62%	\$30,809,473	9	2.89%	
Wheelabrator BPT LP (personal property)	\$2,699,720	4	0.21%	\$39,811,142	1	3.74%	
Brookside (E&A) LLC.	\$24,452,645	7	1.86%	\$18,486,787	13	1.74%	
Total Taxable Grand List (Principal Tax Payers Only)	\$1,316,242,164			\$1,065,467,097	-	100.00%	

\* Note: Name change occurred during period.

 $^{(1)}\,$  Note: PSEG new power plant opened in FY2020

Source: City of Bridgeport - Tax Assessor's Office

#### PRINCIPAL EMPLOYERS IN BRIDGEPORT: 2023 & 2014

		2023	1	2014
Employer	Employees	Rank	Employees	Rank
Bridgeport Hospital, Inc.	3333 (2,244 FT, 541 PT, & 548 Per Diem)	1	2,005	2
St. Vincent's Medical Center	1800**	2	2,238	1
M&T Bank	1,090	3	1,244	3
MOZAIC Senior Life	870 (552 FT & 318 PT)	4	102	10
Goodwin University-Univ of Bridgeport Campus	526**	5	419	7
Sikorsky Aircraft	383***	6	501	6
Housatonic Community College	343**	7	214	9
alphabroder Prime Line	332	8	569	4
Lacey Manufacturing Company	389 (311 FT/ 78 Temp FT.)	9	329	8
Bridgeport Health Care Center	297*	10	525	5
Total Employees	9,363		8,146	

\*-2019 Data

\*\* -2021 Data

\*\*\* -2022 Data

Note: Rankings are based on Full-Time Employees only.

Sources: City of Bridgeport - Finance Dept.

## FY 2024-2025 PROPOSED GENERAL FUND BUDGET BUDGET SUMMARY BRIDGEPORT IN CONTEXT

				Cha	nge 1990-2022
Area	1990	2000	2022	Number	Percent
Bridgeport	141,686	139,529	148,377	6,691	4.7%
Fairfield County CT	827,646	882,567	959,768	132,122	16.0%

#### POPULATION IN BRIDGEPORT/SURROUNDING AREA 1990-2022

In terms of demographics, the population of Bridgeport is overall less affluent and more diverse than the rest of Fairfield County. Median household income is lower than our Fairfield County neighbors, and our population overall is younger, has completed less education, and has a higher likelihood of speaking a language other than English at home. Our unemployment rates are higher, and poverty impacts the lives of our residents in greater numbers than in the rest of Fairfield County.

## FY 2024-2025 PROPOSED GENERAL FUND BUDGET

# BUDGET SUMMARY

# BRIDGEPORT IN CONTEXT

DODIT	1 TTONT
POPUL	
F(F(f))	

CHARACTERISTICS
-----------------

	Fact	City of		
Fact	Note	-	Connecticut	United States
People	Note	Dilugepoirt	connecticut	onited states
Population estimates, July 1, 2023, (V2023)		NA	3,617,176	334,914,895
Population Estimates, July 1, 2022, (V2022)		148,377	3,608,706	
Population estimates base, April 1, 2020, (V2023)		140,377 NA	3,605,912	331,464,948
Population estimates base, April 1, 2020, (V2023)		148,644	3,605,912	331,464,948 331,464,948
Population, percent change - April 1, 2020, (V2022) Population, percent change - April 1, 2020 (estimates base) to July 1, 2023, (V2023)		148,044 NA	0.30%	1.00%
Population, percent change - April 1, 2020 (estimates base) to July 1, 2023, (V2023) Population, percent change - April 1, 2020 (estimates base) to July 1, 2022, (V2022)		-0.20%	0.30%	0.50%
		-0.20% 148,654		
Population, Census, April 1, 2020		,	3,605,944	
Population, Census, April 1, 2010		144,229	3,574,097	308,745,538
Race and Hispanic Origin		43.20%	78.40%	75.50%
White alone, percent	(-)			
Black or African American alone, percent	(a)	21.70%	12.90%	13.60%
American Indian and Alaska Native alone, percent	(a)	0.50%	0.70%	1.30%
Asian alone, percent	(a)	6.80%	5.20%	6.30%
Native Hawaiian and Other Pacific Islander alone, percent	(a)	0.10%	0.10%	0.30%
Two or More Races, percent		9.40%	2.70%	3.00%
Hispanic or Latino, percent	(b)	36.20%	18.20%	19.10%
White alone, not Hispanic or Latino, percent		32.40%	63.90%	58.90%
Population Characteristics				
Veterans, 2018-2022		2,930	146,179	17,038,807
Foreign born persons, percent, 2018-2022		31.40%	15.00%	13.70%
Households				
Housing units, July 1, 2022, (V2022)		Х	1,540,363	143,786,655
Owner-occupied housing unit rate, 2018-2022		45.20%	66.20%	64.80%
Median value of owner-occupied housing units, 2018-2022		\$227,200	\$323,700	\$281,900
Median selected monthly owner costs -with a mortgage, 2018-2022		\$2,074	\$2,326	\$1,828
Median selected monthly owner costs -without a mortgage, 2018-2022		\$997	\$1,018	\$584
Median gross rent, 2018-2022		\$1,369	\$1,374	\$1,268
Building permits, 2022		Х	5,652	1,665,088
Households, 2018-2022		55,550	1,409,807	125,736,353
Persons per household, 2018-2022		2.6	2.48	2.57
Living in same house 1 year ago, percent of persons age 1 year+, 2018-2022		85.90%	88.50%	86.90%
Language other than English spoken at home, percent of persons age 5 years+, 2018-2022		48.40%	22.60%	21.70%
Households with a computer, percent, 2018-2022		91.70%	94.10%	94.00%
Households with a broadband Internet subscription, percent, 2018-2022		85.30%	90.10%	88.30%
Businesses				
Total employer establishments, 2021		Х	88,509	8,148,606
Total employment, 2021		х	1,442,204	
Total annual payroll, 2021 (\$1,000)		х	105,881,963	
Total employment, percent change, 2020-2021		х	-7.00%	-4.30%
Total nonemployer establishments, 2020		X	286,720	
All employer firms, Reference year 2017		1,998	68,248	5,744,643
Men-owned employer firms, Reference year 2017		1,147	43,477	3,480,438
Women-owned employer firms, Reference year 2017		392	12,014	1,134,549
Minority-owned employer firms, Reference year 2017		441	8,322	1,134,949
Nonminority-owned employer firms, Reference year 2017		1,270	53,238	4,371,152
Veteran-owned employer firms, Reference year 2017		1,270		4,371,152 351,237
			3,685	
Nonveteran-owned employer firms, Reference year 2017		1,612	57,353	4,968,606
Geography Permittee per course mile 2020		0.252.00	7447	02.0
Population per square mile, 2020		9,253.90	744.7	93.8
Land area in square miles, 2020		16.06	4,842.37	3,533,038.28

FY 2024-2025 PROPOSED GENERAL FUND BUDGETBUDGET SUMMARYBRIDGEPORT IN CONTEXT

#### About datasets used in this table

#### Fact Notes

- (a) Includes persons reporting only one race
- (c) Economic Census Puerto Rico data are not comparable to U.S. Economic Census data
- (b) Hispanics may be of any race, so also are included in applicable race categories

#### Value Flags

- Either no or too few sample observations were available to compute an estimate,
- or a ratio of medians cannot be calculated because one or both of the median
- estimates falls in the lowest or upper interval of an open ended distribution.
- F Fewer than 25 firms
- D Suppressed to avoid disclosure of confidential information
- N Data for this geographic area cannot be displayed because the number of sample cases is too small.
- FN Footnote on this item in place of data
- X Not applicable
- S Suppressed; does not meet publication standards
- NA Not available
- Z Value greater than zero but less than half unit of measure shown

Source:

https://www.census.gov/quickfacts/fact/table/bridgeportcityconnecticut,fairfieldcountyconnecticut,US/PSTo 45219

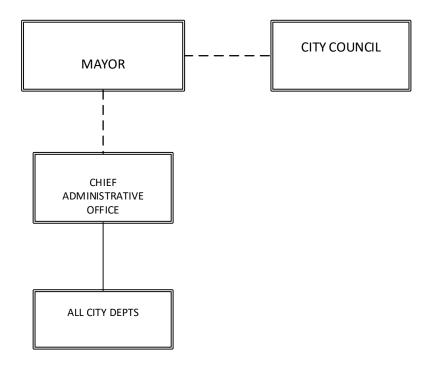
This page left blank intentionally.

## MISSION STATEMENT

To set the direction of City government and oversee the administration of all City Departments.

## OBJECTIVES

- To set policy.
- To develop, communicate, and implement a long-term agenda that ensures the fiscal health of the City and a high quality of life for its citizens.
- To act as a representative and liaison to the entire community, including the citizens, media, public and private agencies, state and federal officials, and City departments.
- To direct the receipt and resolution of constituent complaints.
- To serve as a liaison for other City departments in order to ensure that the citizens of Bridgeport receive effective public service expeditiously and courteously.
- To provide guidance and direction to all Department Managers in order to improve services offered to the City of Bridgeport.
- To serve as a liaison with various governmental agencies and to influence local, state and federal legislation that is necessary and favorable to the City.



## Honorable Joseph P. Ganim Mayor

## **REVENUE SUMMARY**

Not Applicable

#### APPROPRIATION SUMMARY

Org#	<b>Object Description</b>					FY 2025	FY25 Mayor
				FY 2024	FY 2025	Mayor	Prop. Vs
		FY 2022	FY 2023	Modified	Requested	Proposed	FY24 Mod.
		Actuals	Actuals	Budget	Budget	Budget	Budget
01001 OFFIC	E OF THE MAYOR						
01	PERSONNEL SERVICES	787,426	799,421	886,871	888,428	903,575	-16,704
02	OTHER PERSONNEL SERV	23,236	21,841	4,800	5,775	5,775	-975
03	FRINGE BENEFITS	235,445	265,912	314,165	294,311	299,372	14,792
04	OPERATIONAL EXPENSES	20,979	22,031	27,800	28,650	28,650	-850
05	SPECIAL SERVICES	4,500	3,710	257,250	257,650	258,400	-1,150
		1,071,586	1,112,915	1,490,886	1,474,814	1,495,772	-4,887

#### PERSONNEL SUMMARY

							FY24	FY25	FY25 Mayor	FY25 Mayor
		FY24	FY25				Modified	Requested	Proposed	Prop. Vs FY24
Org Code	Title	Budget	Budget	VAC.	NEW	UNF.	Budget	Budget	Budget	Mod. Budget
	MAYOR	1.00	1.00	0.00	0.00	0.00	161,018	161,018	161,018	0
	CHIEF OF STAFF - MAYOR'S OFFICE	1.00	1.00	0.00	0.00	0.00	145,076	145,076	145,076	0
	PROJECT MANAGER	2.00	2.00	0.00	0.00	0.00	177,063	177,063	191,063	-14,000
	CLERICAL ASSISTANT (PART-TIME)	0.50	0.50	0.00	0.00	0.00	34,680	34,680	34,680	0
	RECEPTIONIST	1.00	1.00	0.00	0.00	0.00	51,902	53,459	54,606	-2,704
	EXECUTIVE OFFICE MANAGER	1.00	1.00	0.00	0.00	0.00	95,385	95,385	95,385	0
	MAYOR'S AIDE	1.00	1.00	0.00	0.00	0.00	100,609	100,609	100,609	0
01001000	DEPUTY CHIEF OF STAFF-MAYOR'S OFFICE	1.00	1.00	0.00	0.00	0.00	121,138	121,138	121,138	0
OFFICE OI	F THE MAYOR	8.50	8.50	0.00	0.00	0.00	886,871	888,428	903,575	-16,704

## FY 2024-2025 PROPOSED GENERAL FUND BUDGET OFFICE OF THE MAYOR PROGRAM HIGHLIGHTS

## FY 2024 – 2025 SHORT TERM GOALS (To be achieved within one (1) year or less):

- 1. Implement policies and initiatives throughout City government that improve the City's response to constituent needs and requests and increase the level of customer service with those who interact with City departments on a daily basis.
- 2. Focus efforts within each department on addressing quality of life issues including, but not limited to, blight and cleanliness, public safety, street conditions, and more.
- 3. Improve the quality and affordability of housing in Bridgeport through the development of new quality and affordable housing in the city and the implementation of the new Fair Rent Office and Commission.
- 4. Foster an environment in Bridgeport that supports our small and minority businesses by conducting a new city-wide disparity study focused on racial, gender, and other disparities within city purchasing, as well as through the implementation of small business support programs through the SMBE Office.

## FY 2024 – 2025 MEDIUM-TERM GOALS (To be achieved within 1-5 years):

- 1. Promote economic development throughout the City, with specific goals to increase Bridgeport's housing stock (both market-rate and affordable), bring new industries to Bridgeport, support and expand the existing business community in the city, and work towards making Bridgeport the arts and entertainment capital of Connecticut.
- 2. Promote green initiatives throughout the City of Bridgeport and reduce the city's carbon footprint by promoting sustainability throughout city facilities and operations, preserving public parks and creating open space, and facilitating efforts to make Bridgeport a hub for clean energy production.
- 3. Hold the line on taxes by maintaining balanced budgets and strong credit ratings, while streamlining city services to be both effective and efficient.

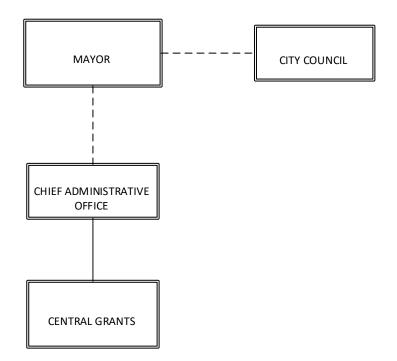
# FY 2024-2025 PROPOSED GENERAL FUND BUDGETOFFICE OF THE MAYORAPPROPRIATION SUPPLEMENT

## APPROPRIATION SUPPLEMENT

							FY 2025	
					FY 2024	FY 2025	Mayor	FY25 Mayor
			FY 2022	FY 2023	Modified	Requested	Proposed	Prop. Vs FY24
Org#	Object	# Object Description	Actuals	Actuals	Budget	Budget	Budget	Mod. Budget
01001	OFFICE OF TH	E MAYOR						
	51000	FULL TIME EARNED PAY	787,426	799,421	886,871	888,428	903,575	-16,704
01	PERSONNEL S	ERVICES	787,426	799,421	886,871	888,428	903,575	-16,704
	51140	LONGEVITY PAY	4,350	4,575	4,800	5,775	5,775	-975
	51156	UNUSED VACATION TIME PAYOU	18,886	17,266	0	0	0	0
02	OTHER PERSO	NNEL SERV	23,236	21,841	4,800	5,775	5,775	-975
	52360	MEDICARE	11,464	11,574	12,492	12,285	12,505	-13
	52385	SOCIAL SECURITY	707	3	5,281	5,281	5,281	0
	52504	MERF PENSION EMPLOYER CONT	142,561	165,775	217,332	175,255	180,096	37,236
	52917	HEALTH INSURANCE CITY SHARE	80,714	88,559	79,059	101,490	101,490	-22,431
03	FRINGE BENE	FITS	235,445	265,912	314,165	294,311	299,372	14,792
	53605	MEMBERSHIP/REGISTRATION FEES	0	125	1,500	1,750	1,750	-250
	53750	TRAVEL EXPENSES	1,964	0	0	0	0	0
	53905	EMP TUITION AND/OR TRAVEL REIM	4,753	8,588	6,500	6,500	6,500	0
	54595	MEETING/WORKSHOP/CATERING FOOD	3,602	2,496	4,500	4,750	4,750	-250
	54675	OFFICE SUPPLIES	8,825	5,298	9,500	9,750	9,750	-250
	55155	OFFICE EQUIPMENT RENTAL/LEAS	1,834	5,524	5,800	5,900	5,900	-100
04	OPERATIONA	L EXPENSES	20,979	22,031	27,800	28,650	28,650	-850
	56110	FINANCIAL SERVICES	1,500	576	1,500	1,500	1,500	0
	56175	OFFICE EQUIPMENT MAINT SRVCS	0	0	1,250	1,400	1,400	-150
	56250	TRAVEL SERVICES	3,000	3,134	4,500	4,750	5,500	-1,000
	56275	BPT HIGHER EDUCATN PROMISE PRG	0	0	250,000	250,000	250,000	0
05	SPECIAL SERV	ICES	4,500	3,710	257,250	257,650	258,400	-1,150
01001	OFFICE OF TH	E MAYOR	1,071,586	1,112,915	1,490,886	1,474,814	1,495,772	-4,887

## MISSION STATEMENT

The mission of the Central Grants Office is to strategically apply for both formula and competitive grants to fund cost effective projects and quality programs and services for residents.



CENTRAL GRANTS

BUDGET DETAIL

## Isolina DeJesus Manager

#### **REVENUE SUMMARY**

Not Applicable

#### APPROPRIATION SUMMARY

Org#	<b>Object Description</b>					FY 2025	FY25 Mayor
				FY 2024	FY 2025	Mayor	Prop. Vs
		FY 2022	FY 2023	Modified	Requested	Proposed	FY24 Mod.
		Actuals	Actuals	Budget	Budget	Budget	Budget
01005 CENT	RAL GRANTS OFFICE						
01	PERSONNEL SERVICES	244,857	285,632	371,919	394,512	394,512	-22,593
02	OTHER PERSONNEL SERV	1,650	3,390	1,800	1,875	1,875	-75
03	FRINGE BENEFITS	127,796	131,179	118,633	151,019	151,698	-33,065
04	OPERATIONAL EXPENSES	7,769	7,330	18,550	18,550	18,550	0
05	SPECIAL SERVICES	0	4,280	10,000	10,000	10,000	0
		382,072	431,810	520,902	575,956	576,635	-55,733

#### PERSONNEL SUMMARY

							FY24	FY25	FY25 Mayor	FY25 Mayor
		FY24	FY25				Modified	Requested	Proposed	Prop. Vs FY24
Org Code	Title	Budget	Budget	VAC.	NEW	UNF.	Budget	Budget	Budget	Mod. Budget
	PROJECT MANAGER	1.00	1.00	0.00	0.00	0.00	110,126	110,126	110,126	0
	GRANT WRITER	2.00	2.00	1.00	0.00	0.00	140,822	153,880	153,880	-13,058
	ADMINISTRATIVE ASSISTANT*	1.00	0.00	0.00	0.00	1.00	47,588	0	0	47,588
	OPM POLICY ANALYST	1.00	1.00	0.00	0.00	0.00	73,383	73,383	73,383	0
01005000	ADMINISTRATIVE SECRETARY*	0.00	1.00	1.00	1.00	0.00	0	57,123	57,123	-57,123
CENTRAL	GRANTS OFFICE	5.00	5.00	2.00	1.00	1.00	371,919	394,512	394,512	-22,593

\* The Administrative Assistant position has been reclassified into an Administrative Secretary position to attract more qualified candidates and reduce the turnover rate in the position.

# FY 2024-2025 PROPOSED GENERAL BUDGET

CENTRAL GRANTS				PRO	GRAMI	HIGHLI	GHTS
	ACTUAL	ACTUAL	ACTUAL	ACTUAL	6 MONTH	ESTIMATED	ESTIMATED
SERVICE INDICATORS	2019-2020	2020-2021	2021-2022	2022-2023	2023-2024	2023-2024	2024-2025
CENTRAL GRANTS							
Number of Grant applications filed	49	53	59	72	26	52	60
Number of Grant Applications Funded	33	46	41	31	30	35	40
Number of Grant Applications Pending	4	3	9	31	19	15	20
Number of Grant Applications Denied	12	4	9	19	8	10	20
Total dollars awarded to the City of Bridgeport	\$6,788,913	\$16,970,164	\$14,796,651	\$20,714,465	\$34,648,136	\$40,000,000	N/A
Total Dollars Pending	\$5,813,698	\$4,967,534	\$17,305,214	\$55,341,443	\$68,801,669	\$25,000,000	N/A
Total dollars awarded to Community Organizations	N/A	N/A	N/A	N/A	N/A	N/A	N/A

## FY 2024 - 2025 SHORT TERM GOALS (To be achieved within one (1) year or less):

- 1. Strategically apply for formula and competitive funding for priority projects and programs with a focus on development, public safety, blight, and green initiatives. (MG3)
- 2. Strive to increase grant submittal rate by 20% through more proactive application efforts, partnerships, and collaborations. (MG1)
- 3. Continue to ensure that processes and procedures are in place and adhered to for compliance with Federal, State and local requirements. (MG1)

# FY 2023 – 2024 GOALS STATUS UPDATE:

- 1. Strategically apply for formula and competitive funding for city priority projects and programs with a focus on COVID-19 pandemic recovery funding, public safety, blight and green initiatives. *The Central Grants Department submitted 26 applications to support city projects and programs. In addition to the 26 applications submitted there were 31 pending applications from FY 2022-2023. Of these 31 pending applications, 14 were awarded, 12 remain pending, and 5 were denied. Of the 26 applications submitted 16 were awarded, 7 remain pending, and 3 were denied.*
- 2. Strive to improve grant submittal rate by 20% through more focused application efforts and collaborations. *Staff participated in numerous NOFO webinars and informational sessions provided by various federal and state stakeholders. The grant submittal rate did not increase as we decided to submit larger proposals which require much more effort and time.*
- 3. Continue to ensure that processes and procedures are in place to assure compliance with Federal, State and local requirements. *Staff routinely participated in training sessions and kept apprised of changes in legislation. There were zero grant compliance issues this fiscal year.*

## FY 2023 – 2024 ADDITIONAL TARGETED ACCOMPLISHMENTS:

 In FY 2024, we were one of 88 awardees nationwide to receive funding under the Environmental Protection Agency's Environmental Justice Government-to-Government grant program. The award, which totals \$1,000,000, will be used to implement a "Complete and Safe Streets" makeover of a 0.5-mile stretch of East Main Street which has seen a disproportionately high number of pedestrian/cyclist accidents and fatalities. New amenities on this section of East Main Street will include improved infrastructure for pedestrians and/or cyclists as well as "green infrastructure" including plantings and/or bioswales. The project will be implemented in partnership with Groundwork Bridgeport and the broader East Side community through a series of community-input sessions aimed at creating a resident-led process.

This project addresses several of the Mayor's Goals for 2023-2024, particularly his pledge to promote green initiatives and address quality-of-life concerns. The ultimate goals for this project are to increase safety, promote mode shifts to walking and cycling, improve the climate resiliency of the neighborhood, and address environmental justice concerns in a neighborhood that has been heavily overburdened by the effects of high-speed automobile traffic. It dovetails with several other recent grant awards including our \$800,000 CT DOT Community Connectivity grant to improve crosswalks in the East Side, and our \$250,000 CT DEEP Climate Resiliency planning grant.

2. Our largest award of the year was the \$22.5M award that we applied for during Round 3 of the CT DECD Community Investment Fund 2030 grant program. This grant will be used to fund the demolition of the decommissioned PSEG coal-burning power plant in the South End. The PSEG plant is a stark reminder of the numerous environmental injustices that Bridgeport residents have faced for decades. Demolishing and remediating the plant doesn't just address the Mayor's goal to reduce blight – it clears the way for new mixed-use, mixed-income, inclusive development that will promote economic growth and increase Bridgeport's housing stock. It will also reconnect South End residents with a huge swath of the neighborhood's waterfront, improving residents' quality-of-life and making the neighborhood greener and more climate resilient.

Applying for this grant was a collaborative effort bringing together internal staff from the Mayor's Office, the Office of Planning and Economic Development, and our team at Central Grants, along with our State legislative delegation and the Governor's Office. The success of this proposal gives us a blueprint to use when applying future economic development projects through the CT DECD, including future rounds of the ever-exciting Community Investment Fund.

3. We also received a \$2,255,000 grant from Round 3 of CT DECD's Connecticut Communities Challenge. This grant will be used to fund placemaking efforts at the "Post Office Square" site in Downtown Bridgeport. Funds will be used to cover the costs of hooking up the site to water and electricity, purchasing and installing pop-up storefronts, creating food truck hookups, and installing a restroom. The result will be a fully moveable outdoor community space and small business incubator, activating a disused section of City-owned land in the heart of Bridgeport's Downtown.

This project aligns with the Mayor's goal to foster a supportive environment for small and minority-owned businesses by creating a vibrant new hub for pop-ups, events, and food trucks in direct proximity to some of Downtown's most exciting new housing developments. The project also effectively creates a new park space in a neighborhood that is somewhat underserved when it comes to accessible public greenspace.

# FY 2024-2025 PROPOSED GENERAL BUDGET CENTRAL GRANTS PROGRAM HIGHLIGHTS

Goals	Original target percentage (%) of goals to be completed July - June (2023- 2024).	Actual or Estimated percentage (%) of goals achieved July- June (2023- 2024).	Reason for shortfall/success.
FY 2023-2024 Short-Term (ST) Goals (Less than 1 year).			
ST#1	N/A	N/A	
ST#2	20%	0	More focused on submittal of larger applications
ST#3	100%	100%	Daily monitoring and technical assistance to departments. Monthly monitoring meetings.

## APPROPRIATION SUPPLEMENT

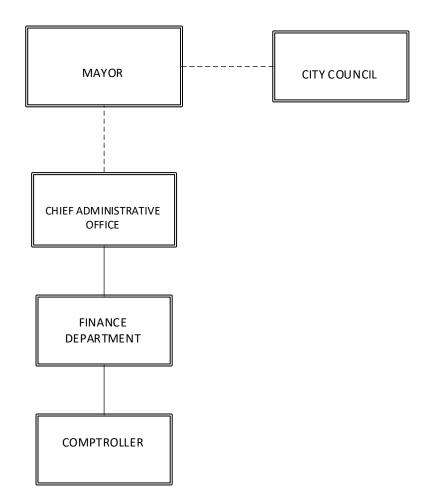
							FY 2025	
					FY 2024	FY 2025	Mayor	FY25 Mayor
			FY 2022	FY 2023	Modified	Requested	Proposed	Prop. Vs FY24
Org#	Object#	Object Description	Actuals	Actuals	Budget	Budget	Budget	Mod. Budget
01005	CENTRAL GRANTS OFFICE							
	51000	FULL TIME EARNED PAY	244,857	285,632	371,919	394,512	394,512	-22,593
01	PERSONNEL SERVICES		244,857	285,632	371,919	394,512	394,512	-22,593
	51140	LONGEVITY PAY	1,650	1,725	1,800	1,875	1,875	-75
	51156	UNUSED VACATION TIME PAYOU	0	1,665	0	0	0	0
02	OTHER PERSONNEL SERV		1,650	3,390	1,800	1,875	1,875	-75
	52360	MEDICARE	3,470	4,069	5,255	5,442	5,442	-187
	52385	SOCIAL SECURITY	3,651	1,781	4,365	7,615	7,615	-3,250
	52504	MERF PENSION EMPLOYER CONT	35,672	55,443	76,918	69,176	69,855	7,063
	52917	HEALTH INSURANCE CITY SHARE	85,003	69,885	32,095	68,786	68,786	-36,691
03	FRINGE BENEFITS		127,796	131,179	118,633	151,019	151,698	-33,065
	53605	MEMBERSHIP/REGISTRATION FEES	0	0	500	500	500	0
	53705	ADVERTISING SERVICES	0	0	1,000	1,000	1,000	0
	53750	TRAVEL EXPENSES	0	0	3,500	3,500	3,500	0
	53905	EMP TUITION AND/OR TRAVEL REIM	0	678	1,500	1,500	1,500	0
	54595	MEETING/WORKSHOP/CATERING FOOD	0	0	1,000	1,000	1,000	0
	54675	OFFICE SUPPLIES	4,020	4,471	4,550	3,500	3,500	1,050
	54700	PUBLICATIONS	0	0	0	200	200	-200
	54705	SUBSCRIPTIONS	0	0	0	850	850	-850
	55155	OFFICE EQUIPMENT RENTAL/LEAS	3,749	2,181	6,500	6,500	6,500	0
04	OPERATIONAL EXPENSES		7,769	7,330	18,550	18,550	18,550	0
	56085	FOOD SERVICES	0	0	500	500	500	0
	56165	MANAGEMENT SERVICES	0	0	2,000	2,000	2,000	0
	56175	OFFICE EQUIPMENT MAINT SRVCS	0	4,280	6,000	6,000	6,000	0
	56250	TRAVEL SERVICES	0	0	1,500	1,500	1,500	0
05	SPECIAL SERVICES		0	4,280	10,000	10,000	10,000	0
01005	CENTRAL GRANTS OFFICE		382,072	431,810	520,902	575,956	576,635	-55,733

This page left blank intentionally.

## FINANCE DIVISIONS COMPTROLLER'S OFFICE

#### MISSION STATEMENT

The mission of the Comptroller's Office is to prepare and maintain all financial records of the City of Bridgeport. The Department's objectives include receiving, accounting for and depositing all City revenues, completing all expenditure accounting transactions and producing all AP payments and journal entries. The Division monitors procedures for grant account activity and maintains the financial records and books of entry for all capital improvement projects. In addition, the Comptroller's Office analyzes and prepares monthly reconciliations of all bank and balance sheet accounts. All transactions are performed in accordance with local, state and federal accounting standards.



## FY 2024-2025 PROPOSED GENERAL FUND BUDGET COMPTROLLER'S OFFICE BUDGET DETAIL

		Kenneth Mana					
REVEN Org#	UE SUMMARY Object Description			FY 2024		FY 2025	FY25 Mayor
018"	object beschption	FY 2022	FY 2023	Modified	FY 2025		Prop. Vs FY24
		Actuals	Actuals	Budget	Requested	•	Mod. Budget
01010 COMP	TROLLER'S OFFICE						
41205	NIPS BOTTLE REDEMPTIONS	0	0	200,000	200,000	200,000	0
41277	RESTITUTION RECOVERY	5,401	123,162	5,000	5,000	5,000	0
41315	RENT CREDIT UNION 45 LYONS TER	0	5,000	0	0	30,000	30,000
41513	CANNABIS SALES TAX	0	0	350,000	200,000	200,000	-150,000
41514	LIBRARY OVERHEAD ADM COST	150,000	150,000	150,000	150,000	150,000	0
41538	COPIES	6,038	2,988	10,000	10,000	10,000	0
41551	O.T.B INCOME	79,774	0	0	0	0	0
41552	STATE BINGO	0	0	200	200	200	0
41553	BOOKS / MAP SALES	40	0	100	100	100	0
41555	CAPITAL FUND INTEREST TRANSFER	0	200,000	500,000	500,000	500,000	0
41559	COURT FINES	38,935	35,101	50,000	50,000	50,000	0
41560	PROPERTY RENTAL	6,240	6,240	7,000	7,000	7,000	0
41562	DEBTSERVICEINTERESTREIMBURSEME	5,403,988	0	0	0	0	0
41564	ADMINISTRATIVEFEE/OVERHEADALLO	16,000	16,000	15,000	15,000	15,000	0
41610	FREEDOM OF INFORMATION FEES	94	213	200	200	200	0
41639	PORT JEFFERSON STEAMBOAT RENT	110,000	0	82,500	0	0	-82,500
44550	TOWN AID	1,374,725	1,397,431	1,397,431	1,393,810	1,393,810	-3,621
45354	WPCACOLLECTIONSERVICEREIMBURSE	1,217,905	900,666	900,608	730,664	730,664	-169,944
01010 COMP	TROLLER'S OFFICE	8,409,139	2,836,801	3,668,039	3,261,974	3,291,974	-376,065

#### APPROPRIATION SUMMARY

Org#	<b>Object Description</b>					FY 2025	FY25 Mayor
				FY 2024	FY 2025	Mayor	Prop. Vs
		FY 2022	FY 2023	Modified	Requested	Proposed	FY24 Mod.
		Actuals	Actuals	Budget	Budget	Budget	Budget
01010 COMP	TROLLER'S OFFICE						
01	PERSONNEL SERVICES	788,560	826,449	846,744	890,804	890,804	-44,060
02	OTHER PERSONNEL SERV	10,427	11,959	4,375	5,425	5,425	-1,050
03	FRINGE BENEFITS	302,995	354,183	448,944	392,261	394,054	54,890
04	OPERATIONAL EXPENSES	8,179	7,364	14,994	14,994	14,994	0
05	SPECIAL SERVICES	301,660	306,056	309,000	312,000	312,000	-3,000
		1,411,820	1,506,011	1,624,057	1,615,484	1,617,277	6,780

# FY 2024-2025 PROPOSED GENERAL FUND BUDGETCOMPTROLLER'S OFFICEBUDGET DETAIL

## PERSONNEL SUMMARY

							FY24	FY25	FY25 Mayor	FY25 Mayor
		FY24	FY25				Modified	Requested	Proposed	Prop. Vs FY24
Org Code	Title	Budget	Budget	VAC.	NEW	UNF.	Budget	Budget	Budget	Mod. Budget
	ACCOUNTING CLERK I (35 HOURS)	4.00	4.00	0.00	0.00	0.00	181,681	198,527	198,527	-16,846
	ACCOUNTING CLERK II (35 HOURS)	2.00	2.00	0.00	0.00	0.00	126,150	137,846	137,846	-11,696
	FINANCIAL MANAGEMENT SUPERVIS	1.00	1.00	0.00	0.00	0.00	96,877	96,877	96,877	0
	ACCOUNTANT	3.00	3.00	0.00	0.00	0.00	258,286	263,070	263,070	-4,784
	CHIEF ACCOUNTANT	1.00	1.00	0.00	0.00	0.00	93,191	95,528	95,528	-2,337
01010000	CAPITOL PROJECTS FIXED ASSETS	1.00	1.00	0.00	0.00	0.00	90,559	98,956	98,956	-8,397
COMPTRO	OLLER'S OFFICE	12.00	12.00	0.00	0.00	0.00	846,744	890,804	890,804	-44,060

FY 2024-2025 PROPOSED GENERAL FUND BUDGET									
COMPTROLLER'S OFFICE PROGRAM HIGHLIGHTS									
	ACTUAL	ACTUAL	ACTUAL	ACTUAL	6 MONTH	ESTIMATED	ESTIMATED		
SERVICE INDICATORS	2019-2020	2020-2021	2021-2022	2022-2023	2023-2024	2023-2024	2024-2025		
COMPTROLLER'S OFFICE									

JERVICE INDICATORS	2013 2020	2020 2021	2021 2022	2022 2023	2023 2024	2023 2024	2024 2023
COMPTROLLER'S OFFICE							
Number of:							
Accounts Payable Checks Issued	13,570	13,050	16,200	17,992	9,485	19,000	18,500
Manual checks processed	6	5	5	6	1	4	5
ACH Vendor Payments processed	2,281	2,040	2,286	2,730	1,036	2,300	2,300
Manual checks processed payroll	189	175	184	212	39	120	120
Travel requests processed	54	7	25	21	9	20	20
Payment Vouchers processed	41,226	43,789	49,099	49,860	20,919	45,000	45,000
Capital Project checks processed	384	357	374	415	208	400	400
Capital Project wires processed	60	90	114	116	52	110	110
Cash Receipts processed	6,191	6,115	6,221	6,571	3,411	6,700	6,700
Federal 1099 Forms issued	670	685	674	896	0	900	900
W-2 Statements issued	5,294	5,046	5,633	5,527	0	5,550	5,550
Payroll Checks Issued (1)	15,456	15,032	5,429	6,222	3,916	6,800	6,850
Payroll Direct Deposit (1)	150,045	152,568	148,414	150,926	75,567	152,000	153,000
Payroll Vendor Checks Issued	2,496	2,857	1,822	1,857	1,077	2,100	2,100
Payroll Vendor Direct Deposit	2,280	2,486	2,290	2,271	1,231	2,400	2,400
Pension checks issued (Police, Fire, Janitor	7,614	7,456	6,761	6,986	3,149	6,550	6,450
Financial report delivery date	31-Dec	31-Jan	31-Dec	31-Dec	31-Dec	31-Dec	31-Dec
General ledger fiscal year end close	30-Jun						

(1) FY2021 decrease/increase in actual pay checks due to direct deposit.

## FY 2024 - 2025 SHORT TERM GOALS (To be achieved within one (1) year or less):

- 1. Perform all monthly transactions required on a timely basis, including JEs, AP and deposits.
- 2. Handle the annual audit and attain a clean opinion and CAFR report and annual GFOA award.
- 3. Manage finances to save on budgets and end the year with a solid surplus.

## FY 2024 – 2025 MEDIUM-TERM GOALS (To be achieved within 1-5 years):

- 1. Handle the annual audit and attain a clean opinion and CAFR report and annual GFOA award.
- 2. Implement annual MUNIS upgrade and new tax reporting requirements.

## FY 2024 - 2025 LONG-TERM GOALS (To be achieved in greater than 5 years):

- 1. Perform all pension accounting and reporting to ensure Plans remain properly funded.
- 2. Exceed and sustain fund balance surplus pursuant to City Ordinance.

## FY 2023 – 2024 GOALS STATUS UPDATE:

- 1. Audit obtained clean opinion and GFOA award.
- 2. Comptroller successfully handled all accounting of cash receipts and payments.
- 3. Pension funds sustained adequate balances.
- 4. Revenue collections exceeded budget and all software upgrades completed.

## FY 2024-2025 PROPOSED GENERAL FUND BUDGET COMPTROLLER'S OFFICE PROGRAM HIGHLIGHTS

#### FY 2023 – 2024 ADDITIONAL TARGETED ACCOMPLISHMENTS:

- 1. All reporting for federal grant ARPA programs were accomplished on time and awarded certificate.
- 2. Cash investment program expanded to earn the City millions in additional revenue over budget.

Goals	Original target percentage (%) of goals to be completed July - June (2023- 2024).	Actual or Estimated percentage (%) of goals achieved July-June (2023- 2024).	Reason for shortfall/success.
FY 2023-2024 Short-Term (ST)			
Goals (Less than 1 year).			
ST#1	100%	100%	
ST#2	100%	100%	
FY 2023-2024 Medium-Term			
(MT) Goals (1-5 Years).			
MT#1	100%	100%	
MT#2	100%	100%	
FY 2023-2024 Long-Term (LT)			
Goals (Greater than 5 years).			
LT#1	100%	100%	
LT#2	100%	100%	

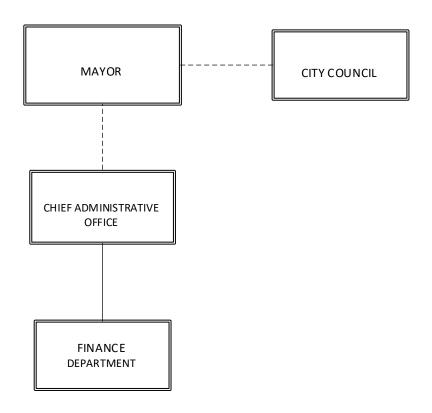
## FY 2024-2025 PROPOSED GENERAL FUND BUDGET COMPTROLLER'S OFFICE APPROPRIATION SUPPLEMENT

## APPROPRIATION SUPPLEMENT

							FY 2025	
					FY 2024	FY 2025	Mayor	FY25 Mayor
			FY 2022	FY 2023	Modified	Requested	Proposed	Prop. Vs FY24
Org#	Object#	Object Description	Actuals	Actuals	Budget	Budget	Budget	Mod. Budget
01010	COMPTROLLE	R'S OFFICE						
	51000	FULL TIME EARNED PAY	788,560	826,449	846,744	890,804	890,804	-44,060
01	PERSONNEL S	ERVICES	788,560	826,449	846,744	890,804	890,804	-44,060
	51140	LONGEVITY PAY	4,350	5,625	3,975	5,025	5,025	-1,050
	51156	UNUSED VACATION TIME PAYOU	6,077	6,334	400	400	400	0
02	OTHER PERSO	NNEL SERV	10,427	11,959	4,375	5,425	5,425	-1,050
	52360	MEDICARE	10,936	11,513	10,803	11,704	11,705	-902
	52385	SOCIAL SECURITY	936	1,094	11,005	0	0	11,005
	52504	MERF PENSION EMPLOYER CONT	148,715	178,620	215,742	182,657	184,449	31,293
	52917	HEALTH INSURANCE CITY SHARE	142,408	162,956	211,394	197,900	197,900	13,494
03	FRINGE BENEF	FITS	302,995	354,183	448,944	392,261	394,054	54,890
	53605	MEMBERSHIP/REGISTRATION FEES	0	0	1,000	1,000	1,000	0
	53705	ADVERTISING SERVICES	0	0	57	57	57	0
	53905	EMP TUITION AND/OR TRAVEL REIM	219	0	237	237	237	0
	54555	COMPUTER SUPPLIES	2,210	2,400	1,800	1,800	1,800	0
	54595	MEETING/WORKSHOP/CATERING FOOD	0	134	650	650	650	0
	54675	OFFICE SUPPLIES	5,409	4,191	6,000	6,000	6,000	0
	54700	PUBLICATIONS	0	0	250	250	250	0
	55155	OFFICE EQUIPMENT RENTAL/LEAS	342	639	5,000	5,000	5,000	0
04	OPERATIONAL	L EXPENSES	8,179	7,364	14,994	14,994	14,994	0
	56100	AUDITING SERVICES	290,000	301,513	300,000	305,000	305,000	-5,000
	56165	MANAGEMENT SERVICES	8,570	1,705	5,000	3,000	3,000	2,000
	56175	OFFICE EQUIPMENT MAINT SRVCS	3,090	2,838	4,000	4,000	4,000	0
05	SPECIAL SERV	ICES	301,660	306,056	309,000	312,000	312,000	-3,000
01010	COMPTROLLE	R'S OFFICE	1,411,820	1,506,011	1,624,057	1,615,484	1,617,277	6,780

#### MISSION STATEMENT

Effectively and responsibly manage six Divisions of the Finance Department and 51 employees. Produce the City's official monthly and annual financial statements, manage City bond offerings and all audit and pension reporting. Attain a healthy surplus and solid cash flow for the City, while achieving a clean audit opinion with the annual CAFR.



## FY 2024-2025 PROPOSED GENERAL FUND BUDGET FINANCE DEPARTMENT BUDGET DETAIL

## Kenneth Flatto Manager

#### REVENUE SUMMARY

Not Applicable

#### APPROPRIATION SUMMARY

Org#	<b>Object Description</b>					FY 2025	FY25 Mayor
				FY 2024	FY 2025	Mayor	Prop. Vs
		FY 2022	FY 2023	Modified	Requested	Proposed	FY24 Mod.
		Actuals	Actuals	Budget	Budget	Budget	Budget
01015 FINA	NCE ADMINISTRATION						
0	1 PERSONNEL SERVICES	514,425	511,364	527,801	528,424	528,424	-623
0	2 OTHER PERSONNEL SERV	18,016	13,672	4,800	5,025	5,025	-225
0	3 FRINGE BENEFITS	159,551	170,990	235,259	209,740	210,806	24,453
0	4 OPERATIONAL EXPENSES	3,739	4,306	7,150	7,400	7,400	-250
0	5 SPECIAL SERVICES	81	358	850	600	600	250
		695,812	700,689	775,860	751,189	752,255	23,605

PERSONNEL SUMMARY

							FY24	FY25	FY25 Mayor	FY25 Mayor
		FY24	FY25				Modified	Requested	Proposed	Prop. Vs FY24
Org Code	Title	Budget	Budget	VAC.	NEW	UNF.	Budget	Budget	Budget	Mod. Budget
	DIRECTOR OF FINANCE	1.00	1.00	0.00	0.00	0.00	146,904	146,904	146,904	0
	ADMINISTRATIVE ASSISTANT	1.00	1.00	0.00	0.00	0.00	71,410	78,032	78,032	-6,622
	ASSISTANT INTERNAL AUDITOR	1.00	1.00	0.00	0.00	0.00	87,507	81,508	81,508	5,999
	PROJECT MANAGER	1.00	1.00	0.00	0.00	0.00	110,990	110,990	110,990	0
01015000	PAYROLL MANAGER	1.00	1.00	0.00	0.00	0.00	110,990	110,990	110,990	0
FINANCE		5.00	5.00	0.00	0.00	0.00	527,801	528,424	528,424	-623

## FY 2024-2025 PROPOSED GENERAL FUND BUDGET FINANCE DEPARTMENT PROGRAM HIGHLIGHTS

	ACTUAL	ACTUAL	ACTUAL	ACTUAL	6 MONTH	ESTIMATED	ESTIMATED
SERVICE INDICATORS	2019-2020	2020-2021	2021-2022	2022-2023	2023-2024	2023-2024	2024-2025
FINANCE DEPARTMENT							
Annual CAFR Report	1	1	1	1	1	1	1
Unreserved Unassigned Fund Balance	\$27,643,194	\$36,704,618	\$39,958,348	\$45,612,483	\$45,612,483	\$48,000,000	\$50,000,000
Unreserved Fund Balance as % of General Fund							
Expenditures	4.52%	6.50%	6.60%	7.62%	7.62%	7.90%	8.10%
Fund Balance Appropriated	\$0	\$0	\$0				
Outstanding Debt	\$897,491,320	\$925,354,256	\$917,427,804	\$897,139,312	\$897,139,312	\$900,000,000	\$90,000,000
Debt per Capita	\$6,276	\$6,241	\$6,175	\$6,145	\$6,145	\$6,175	\$6,200
GFOA CAFR certificate for excellence	yes	yes	yes	yes	tbd	tbd	tbd
# of annual audit management letter comments	0	0	0	0	0	0	0
Governmental Activities Net Capital Assets	\$1,290,103,000	\$1,308,496,000	\$1,414,556,000	\$1,411,566,294	\$1,411,566,294	\$1,411,566,294	\$1,450,000,000
BOND AND CREDIT RATINGS							
Credit Rating: Fitch	A	A	A+	A+	A+	A+	A+
Standard & Poor's	A-	A	A	A	А	A	A
Moody's	Baa1	Baa1	A3	A3	A3	A3	A3

#### FY 2024 - 2025 SHORT TERM GOALS (To be achieved within one (1) year or less):

- 1. To issue annual bonds for key projects during FY2025.
- 2. To help adopt an efficient budget, achieve new revenues, and strengthen fund balance surpluses.

### FY 2024 - 2025 MEDIUM-TERM GOALS (To be achieved within 1-5 years):

- 1. To seek improvement in City pension funding levels, especially with Plan A.
- 2. To obtain another rating upgrade from one more national rating agency.

#### FY 2024 - 2025 LONG-TERM GOALS (To be achieved in greater than 5 years):

- 1. To ensure that all three long term Pension Plans remain adequately funded.
- 2. To receive further positive citations and awards recognition from GFOA.

## FY 2023 – 2024 GOAL STATUS UPDATE:

- 1. City issued successful bonds for all key school and city capital projects in November 2023.
- 2. The City adopted an efficient budget, with new revenues, and a positive fund balance surplus.

## FY 2023 - 2024 ADDITIONAL TARGETED ACCOMPLISHMENTS:

- 1. Implementation of a new cash investment approach to earn higher rates of return succeeded.
- 2. Audits of certain internal operations ensured that processes worked properly.

## FY 2024-2025 PROPOSED GENERAL FUND BUDGET FINANCE DEPARTMENT PROGRAM HIGHLIGHTS

Goals	Original target percentage (%) of goals to be completed July - June (2023- 2024).	Actual or Estimated percentage (%) of goals achieved July- June (2023- 2024).	Reason for shortfall/success.
FY 2023-2024 Short-Term (ST)			
Goals (Less than 1 year).			
ST#1	100%	100%	
ST#2	100%	100%	
FY 2023-2024 Medium-Term			
(MT) Goals (1-5 Years).			
MT#1	100%	100%	
FY 2023-2024 Long-Term (LT)			
Goals (Greater than 5 years).			
LT#1	100%	100%	
LT#2	100%	100%	

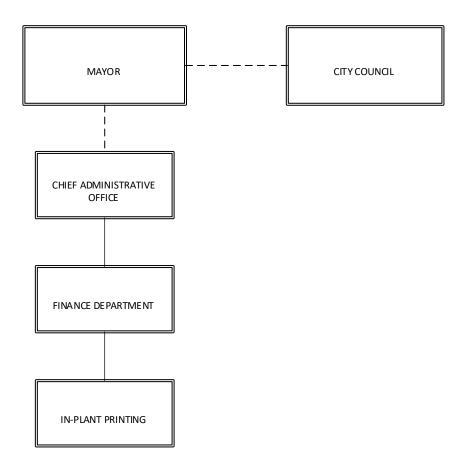
## APPROPRIATION SUPPLEMENT

							FY 2025	
					FY 2024	FY 2025	Mayor	FY25 Mayor
			FY 2022	FY 2023	Modified	Requested	Proposed	Prop. Vs FY24
Org#	Object	# Object Description	Actuals	Actuals	Budget	Budget	Budget	Mod. Budget
01015	FINANCE ADM	<b>/INISTRATION</b>						
	51000	FULL TIME EARNED PAY	514,425	511,364	527,801	528,424	528,424	-623
01	PERSONNEL S	ERVICES	514,425	511,364	527,801	528,424	528,424	-623
	51140	LONGEVITY PAY	4,350	4,575	4,800	5,025	5,025	-225
	51156	UNUSED VACATION TIME PAYOU	13,666	9,097	0	0	0	0
02	OTHER PERSO	NNEL SERV	18,016	13,672	4,800	5,025	5,025	-225
	52360	MEDICARE	7,533	7,391	7,172	7,168	7,168	4
	52385	SOCIAL SECURITY	0	0	3,109	3,109	3,109	0
	52504	MERF PENSION EMPLOYER CONT	99,126	113,257	135,067	108,770	109,836	25,231
	52917	HEALTH INSURANCE CITY SHARE	52,893	50,342	89,911	90,693	90,693	-782
03	FRINGE BENE	FITS	159,551	170,990	235,259	209,740	210,806	24,453
	53605	MEMBERSHIP/REGISTRATION FEES	939	760	1,100	1,100	1,100	0
	53610	TRAINING SERVICES	0	0	200	200	200	0
	54555	COMPUTER SUPPLIES	43	0	200	200	200	0
	54675	OFFICE SUPPLIES	2,556	3,152	5,000	5,000	5,000	0
	54705	SUBSCRIPTIONS	0	0	150	150	150	0
	55150	OFFICE EQUIPMENT	202	394	500	750	750	-250
04	OPERATIONA	L EXPENSES	3,739	4,306	7,150	7,400	7,400	-250
	56175	OFFICE EQUIPMENT MAINT SRVCS	81	244	250	0	0	250
	56250	TRAVEL SERVICES	0	114	600	600	600	0
05	SPECIAL SERV	ICES	81	358	850	600	600	250
01015	FINANCE ADM	/INISTRATION	695,812	700,689	775,860	751,189	752,255	23,605

CITY OF BRIDGEPORT, CONNECTICUT

## MISSION STATEMENT

In-Plant Printing strives to provide efficient and high-quality printing and mailing needs for the City of Bridgeport's departments, while constantly pursuing cost savings. We are dedicated to delivering timely, accurate, and cost-effective printing and sign services while continuing to strive for innovation and expansion of our services. In addition, we aim to streamline all mail processing, distribution, and delivery, contributing to the seamless operation of city departments and enhancing the overall effectiveness of municipal services in Bridgeport.



#### Brian McDevitt Manager

#### **REVENUE SUMMARY**

Not Applicable

#### APPROPRIATION SUMMARY

Org#	Object Description					FY 2025	FY25 Mayor
				FY 2024	FY 2025	Mayor	Prop. Vs
		FY 2022	FY 2023	Modified	Requested	Proposed	FY24 Mod.
		Actuals	Actuals	Budget	Budget	Budget	Budget
01030 IN-PL	ANT PRINTING						
01	PERSONNEL SERVICES	314,939	337,129	341,358	345,948	345,948	-4,590
02	OTHER PERSONNEL SERV	3,533	490	490	700	700	-210
03	FRINGE BENEFITS	155,919	154,287	174,741	159,602	160,296	14,445
04	OPERATIONAL EXPENSES	221,679	243,837	249,698	274,698	274,698	-25,000
05	SPECIAL SERVICES	37,966	42,082	57,611	57,611	57,611	0
		734,036	777,826	823,898	838,559	839,253	-15,355

#### PERSONNEL SUMMARY

							FY24	FY25	FY25 Mayor	FY25 Mayor
		FY24	FY25				Modified	Requested	Proposed	Prop. Vs FY24
Org Code	Title	Budget	Budget	VAC.	NEW	UNF.	Budget	Budget	Budget	Mod. Budget
	MESSENGER	1.00	1.00	0.00	0.00	0.00	48,900	48,900	48,900	0
	PRESSMAN	1.00	1.00	0.00	0.00	0.00	70,701	70,701	70,701	0
	PRINTER FOREMAN	1.00	1.00	0.00	0.00	0.00	87,804	90,331	90,331	-2,527
	PRINTER	1.00	1.00	0.00	0.00	0.00	70,701	70,701	70,701	0
	PRINT SHOP AIDE (PART-TIME)	0.50	0.50	0.00	0.00	0.00	23,539	24,010	24,010	-471
01030000	COURIER (35 HOURS)	1.00	1.00	0.00	0.00	0.00	39,713	41,305	41,305	-1,592
IN-PLANT	PRINTING	5.50	5.50	0.00	0.00	0.00	341,358	345,948	345,948	-4,590

### FY 2024-2025 PROPOSED GENERAL FUND BUDGET IN-PLANT PRINTING PROGRAM HIGHLIGHTS

	ACTUAL	ACTUAL	ACTUAL	ACTUAL	6 MONTH	ESTIMATED	ESTIMATED
SERVICE INDICATORS	2019-2020	2020-2021	2021-2022	2022-2023	2023-2024	2023-2024	2024-2025
IN-PLANT PRINTING							
8 1/2 x 11 forms & letterhead	1,400,000	1,600,000	1,350,000	1,400,000	700,000	1,400,000	1,400,000
Black & White Copying	700,000	800,000	850,000	850,000	425,000	900,000	900,000
Color Copying	900,000	950,000	925,000	925,000	475,000	950,000	905,000
Envelopes Printed	630,000	630,000	665,000	670,000	340,000	680,000	685,000
Index/cover/coated paper	675,000	680,000	650,000	625,000	325,000	650,000	650,000
BINDING SERVICES							
Folding	712,500	950,000	950,000	900,000	450,000	900,000	915,000
Stapling	48,750	65,000	67,000	60,000	32,500	65,000	67,000
Automatic bookletmaker	0	2,500	5,000	7,100	3,750	7,500	7,600
Numbering/Die-cutting	71,250	60,000	30,000	39,000	20,000	40,000	35,000
Scoring/perforation	33,750	40,000	45,000	43,000	22,500	45,000	45,000
Large format Poster Printing	3,750	4,500	4,300	5,100	2,700	5,400	5,500
Number of Departments Serviced	72	72	72	72	72	72	72
TOTAL IMPRESSIONS/PIECES HANDLED	870,072	1,122,000	1,232,000	1,300,000	675,000	1,350,000	1,400,000
MAIL DISTRIBUTION CENTER							
Mail run through postage machine	375,000	153,448	120,000	91,175	48,985	95,000	92,000
Amount Spent*	\$138,750	\$101,268	\$81,838	\$74,913	\$44,156	\$105,389	\$101,000

FY 2024 - 2025 SHORT TERM GOALS (To be achieved within one (1) year or less):

- 1. Continue to print all materials needed by the City, including material to help keep the public informed about improvements to constituents' needs (ST1).
- 2. Continue the pursuit of cost savings for printing and postage.

FY 2024 – 2025 MEDIUM-TERM GOALS (To be achieved within 1-5 years):

- 1. Continue to grow and expand our services offered to city departments.
- 2. Investigate potential cost savings with Pitney Bowes by exploring the option of having In-Plant Printing handle the mailing of all packages for city departments.

FY 2024 - 2025 LONG-TERM GOALS (To be achieved in greater than 5 years):

1. Work with Communications to create universal stationary and departmental media to create a more professional look for the City of Bridgeport.

## FY 2023 – 2024 GOALS STATUS UPDATE:

- 1. Upgrade the entrance to our shop with a drop off/pick up table, samples of work that we offer, forms required for ordering. *The front of the shop was painted and reorganized. Order forms are now available for all departments along with services listed.*
- 2. Continue to expand our services offered to the city. *In-Plant Printing took over all cutting of vinyl and select road signs for the city, saving on cost.*
- 3. Research the possible cost savings through Pitney Bowes if the mail room was to take on mailing all packages for the city departments. *Working with Pitney Bowes on options to implement program and hope to have in place in 2024.*
- 4. Work with Communications to create universal stationery and departmental media to create a more professional look for the City of Bridgeport. *Most stationery has standard template. Working with Communications to have future templates based on final decisions for City logo for the City.*

## FY 2024-2025 PROPOSED GENERAL FUND BUDGET IN-PLANT PRINTING PROGRAM HIGHLIGHTS

#### FY 2023 – 2024 ADDITIONAL TARGETED ACCOMPLISHMENTS:

- 1. Continuing to reduce printing that is being outsourced by city departments when this can be done in-house at a lower cost and a faster turnaround time.
- 2. New products have been purchased to test and offer to the city. (Vinyl, PVC Board, etc.)

Goals	Original target percentage (%) of goals to be completed July - June (2023- 2024).	Actual or Estimated percentage (%) of goals achieved July- June (2023-	Reason for shortfall/success.
FY 2023-2024 Short-Term (ST)		2024).	
Goals (Less than 1 year).			
ST#1	100%	80%	All necessities have been completed. We would like to improve the look of the entrance to complete the project but that is not a priority
ST#2	100%	100%	
ST#3	100%	100%	This is a continuous goal.
ST#4	100%	100%	
FY 2023-2024 Medium-Term (MT) Goals (1-5 Years).			
MT#1	80%	80%	Growth cannot be a goal that is completed. We look to continue growing the services we offer wherever there is a cost savings to the city.
MT#2	40%	40%	We have plenty of outdated technology and equipment and upgrade when possible.
MT#3	25%	50%	Talks have been initiated with Pitney Bowes about making this a possibility.
FY 2023-2024 Long-Term (LT)			
Goals (Greater than 5 years).			
LT#1	20%	20%	This process is on hold until a new city logo is selected.

# FY 2024-2025 PROPOSED GENERAL FUND BUDGETIN-PLANT PRINTINGAPPROPRIATION SUPPLEMENT

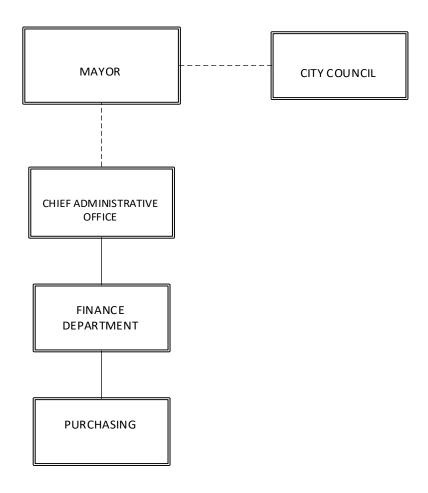
#### APPROPRIATION SUPPLEMENT

							FY 2025	
					FY 2024	FY 2025	Mayor	FY25 Mayor
			FY 2022	FY 2023	Modified	Requested	Proposed	Prop. Vs FY24
Org#	Object	# Object Description	Actuals	Actuals	Budget	Budget	Budget	Mod. Budget
01030	IN-PLANT PRI	NTING						
	51000	FULL TIME EARNED PAY	314,939	337,129	341,358	345,948	345,948	-4,590
01	PERSONNEL S	ERVICES	314,939	337,129	341,358	345,948	345,948	-4,590
	51140	LONGEVITY PAY	2,030	490	490	700	700	-210
	51156	UNUSED VACATION TIME PAYOU	1,503	0	0	0	0	0
02	OTHER PERSO	NNEL SERV	3,533	490	490	700	700	-210
	52360	MEDICARE	4,260	4,476	4,469	4,529	4,529	-60
	52385	SOCIAL SECURITY	2,121	0	2,072	2,072	2,072	0
	52504	MERF PENSION EMPLOYER CONT	54,165	72,782	86,568	70,681	71,375	15,193
	52917	HEALTH INSURANCE CITY SHARE	95,373	77,030	81,632	82,320	82,320	-688
03	FRINGE BENE	FITS	155,919	154,287	174,741	159,602	160,296	14,445
	53605	MEMBERSHIP/REGISTRATION FEES	325	350	450	450	450	0
	53750	TRAVEL EXPENSES	0	0	350	350	350	0
	53905	EMP TUITION AND/OR TRAVEL REIM	0	0	550	550	550	0
	54675	OFFICE SUPPLIES	9,400	20,776	21,348	21,348	21,348	0
	54725	POSTAGE	179,925	181,785	192,000	217,000	217,000	-25,000
	54730	PRINTING SUPPLIES	-50	4,792	5,000	5,000	5,000	0
	55155	OFFICE EQUIPMENT RENTAL/LEAS	32,079	36,135	30,000	30,000	30,000	0
04	OPERATIONA	L EXPENSES	221,679	243,837	249,698	274,698	274,698	-25,000
	56170	OTHER MAINTENANCE & REPAIR S	8,635	8,765	8,811	8,811	8,811	0
	56175	OFFICE EQUIPMENT MAINT SRVCS	73	2,606	6,000	6,000	6,000	0
	59010	MAILING SERVICES	9,719	9,724	12,300	12,300	12,300	0
	59015	PRINTING SERVICES	19,539	20,987	30,500	30,500	30,500	0
05	SPECIAL SERV	ICES	37,966	42,082	57,611	57,611	57,611	0
01030	IN-PLANT PRI	NTING	734,036	777,826	823,898	838,559	839,253	-15,355

This page left blank intentionally.

## MISSION STATEMENT

The Department maintains a high standard of performance by continuously developing knowledge and skills while training City personnel to properly utilize the Purchasing Ordinance to achieve the most cost-effective procurement of quality goods and services with integrity and transparency. The Purchasing Department strives to enhance the quality of life within the City of Bridgeport by providing courteous service to the public and City departments.



## Lisa Farlow Acting Manager

#### REVENUE SUMMARY

Not Applicable

#### APPROPRIATION SUMMARY

Org#	<b>Object Description</b>					FY 2025	FY25 Mayor
				FY 2024	FY 2025	Mayor	Prop. Vs
		FY 2022	FY 2023	Modified	Requested	Proposed	FY24 Mod.
		Actuals	Actuals	Budget	Budget	Budget	Budget
01035 PURC	HASING						
01	PERSONNEL SERVICES	402,422	392,142	412,705	429,471	429,471	-16,766
02	OTHER PERSONNEL SERV	7,825	10,516	3,300	6,300	6,300	-3,000
03	FRINGE BENEFITS	172,867	180,155	210,735	231,773	232,631	-21,896
04	OPERATIONAL EXPENSES	9,344	9,899	16,221	16,221	16,221	0
05	SPECIAL SERVICES	25,325	24,635	28,005	111,800	111,800	-83,795
		617,784	617,347	670,966	795,565	796,423	-125,457

#### PERSONNEL SUMMARY

							FY24	FY25	FY25 Mayor	FY25 Mayor
		FY24	FY25				Modified	Requested	Proposed	Prop. Vs FY24
Org Code	Title	Budget	Budget	VAC.	NEW	UNF.	Budget	Budget	Budget	Mod. Budget
	BUYER	3.00	3.00	0.00	0.00	0.00	199,908	214,345	214,345	-14,437
	ASSISTANT PURCHASING AGENT	1.00	1.00	0.00	0.00	0.00	84,514	86,843	86,843	-2,329
01035000	PURCHASING AGENT	1.00	1.00	1.00	0.00	0.00	128,283	128,283	128,283	0
PURCHAS	ING	5.00	5.00	1.00	0.00	0.00	412,705	429,471	429,471	-16,766

#### FY 2024-2025 PROPOSED GENERAL FUND BUDGET

PURCHASING PROGRAM HIGHLIGHTS									
	ACTUAL	ACTUAL	ACTUAL	ACTUAL	6 MONTH	ESTIMATED	ESTIMATED		
SERVICE INDICATORS	2019-2020	2020-2021	2021-2022	2022-2023	2023-2024	2023-2024	2024-2025		
PURCHASE ORDERS									
Total Purchase orders issued	14,594	16,096	17,846	16,496	8,131	16,258	16,258		
City Purchase orders	11,472	13,168	14,148	11,161	5,752	12,487	12,487		
Board of Education Purchase orders	3,122	2,928	3,698	3,252	1,736	3,250	3,250		
BOE Grant and Food & Nutrition Purchase orders **	1,385	1,302	1,657	2,083	643	1,607	1,607		
Total Board of Education Purchase orders	4,507	4,230	5,355	5,335	2,379	4,857	4,857		
Board of Education Purchase orders as a % of Total	31%	26%	30%	32%	29%	30%	30%		
PURCHASING MODIFICATIONS									
Total Purchase Modifications done	5,021	5,001	5,865	4,647	820	5,134	5,134		
Board of Education Purchase Modifications	1,768	1,939	2,525	1,887	306	2,030	2,030		
BOE Grant and Food & Nutrition Purchase Modifications ***	371	416	586	547	62	480	480		
Total Board of Education Modifications	2,139	2,355	3,111	2,434	368	2,510	2,510		
Board of Education Modifications as a % of Total	43%	47%	53%	52%	45%	49%	49%		
BIDS PROCESSED									
Total City and BOE Bids	99	91	94	90	44	94	94		
BID WAIVERS									
Exigent				9	9	14	14		
Single Source			346	283	204	352	327		
Sole Source	53	69	86	54	28	66	66		
State/Cooperatives	73	106	210	233	131	156	156		
Qualified ****	292	358	91	41	10	25	25		
Total Bid Waivers *****	418	533	733	620	382	612	587		

\*\*Prior to FY24, BOE Grant and Food & Nutrition Purchases were listed seperately

\*\*\*Prior to FY24, BOE Grant and Food & Nutrition Modifications were listed seperately

\*\*\*\*Prior to 2021, included Single Source

\*\*\*\*\* Restated actuals based on new info

FY 2024 - 2025 SHORT TERM GOALS (To be achieved within one (1) year or less):

- 1. Continuing training for Department Heads & Database Administrators relative to Purchasing Ordinance parameters. (MG1)
- 2. Create or employ bid tracking database software. (MG7)
- 3. Conduct RFP for city-wide disparity study in conjunction with SMBE Office. (MG5)

FY 2024 - 2025 MEDIUM-TERM GOALS (To be achieved within 1-5 years):

- 1. Continue revision/amendments to Purchasing Ordinance in collaboration with City Attorneys. (MG1)
- 2. Continue work on creation of Purchasing templates such as contracts with City Attorneys & Invitations to Bid. (MG7)

FY 2024 - 2025 LONG-TERM GOALS (To be achieved in greater than 5 years):

- 1. Leverage Technology to create a true E-procurement environment. (MG7)
- 2. Implement the MUNIS Contract Mgmt. & Bid Mgmt. in purchasing module in collaboration with ITS. (MG7)

## FY 2024-2025 PROPOSED GENERAL FUND BUDGET PURCHASING PROGRAM HIGHLIGHTS

#### FY 2023 – 2024 GOALS STATUS UPDATE:

- 1. Continued training occurs throughout each year, as policies & procedures are fluid and ever changing.
- 2. Finalizing research relative to Purchasing Ordinance parameters.
- 3. **RFP conducted; Contracting Officer's conducting final steps.**
- 4. Collaborating with City Attorney's.
- 5. Assignment of Purchasing templates has occurred. Ongoing.
- 6. TEAMS Purchasing Channel is up & running. Ever evolving.
- 7. Create purchasing information bulletin & Policies & Procedures Manual. Ongoing.
- 8. Conduct customer survey to analyze feedback & provide better service. *Ongoing*.
- 9. Increase vendor traffic in order to increase cost savings. Ongoing.
- 10. Leverage Technology to create a true E-Procurement environment. Ongoing
- 11. Implement the MUNIS Contract Mgmt. & Bid Mgmt. in purchasing module in collaboration with ITS. *Ongoing.*
- 12. Establish more of a purchasing risk management function for procurement insurance. *Ongoing*.
- 13. Implement a lean Six Sigma program. Ongoing.

#### FY 2023 – 2024 ADDITIONAL TARGETED ACCOMPLISHMENTS:

- 1. Collaborate with City Attorney's to streamline processes.
- 2. Continued use of TEAMS channels for routing QP & Change Note submissions/approvals electronically.
- 3. Continuous training for new Buyer and City personnel.

Goals	Original target percentage (%) of goals to be completed July - June (2023- 2024).	Actual or Estimated percentage (%) of goals achieved July- June (2023- 2024).	Reason for shortfall/success.
FY 2023-2024 Short-Term (ST)			
Goals (Less than 1 year).			
ST#1	100	100	Continued training occurs throughout each year, as policies & procedures are fluid and ever changing.
ST#2	100	100	Finalizing research.
ST#3	100	100	RFP conducted; Contracting Officer's conducting final steps.
FY 2023-2024 Medium-Term			
(MT) Goals (1-5 Years).			
MT#1	100	50	Collaborating with City Attorney's.
MT#2	100	50	Assignment of templates has occurred. Status – ongoing.
FY 2023-2024 Long-Term (LT) Goals (Greater than 5 years).			

## FY 2024-2025 PROPOSED GENERAL FUND BUDGET

PURCHASINGAPPROPRIATION SUPPLEMENTT#110080TEAMS Purchasing Channel is up & running.<br/>Ever evolving.LT#210020Ongoing.

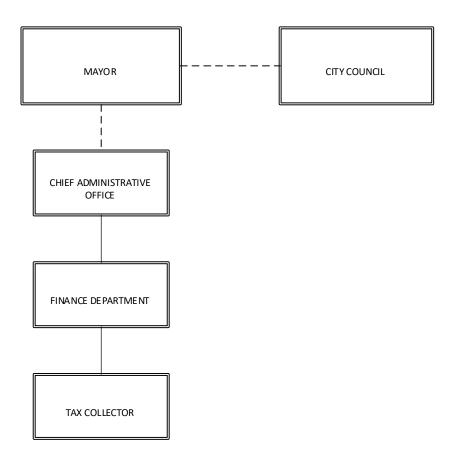
#### APPROPRIATION SUPPLEMENT

							FY 2025	
					FY 2024	FY 2025	Mayor	FY25 Mayor
			FY 2022	FY 2023	Modified	Requested	Proposed	Prop. Vs FY24
Org#	Object	# Object Description	Actuals	Actuals	Budget	Budget	Budget	Mod. Budget
01035	PURCHASING							
	51000	FULL TIME EARNED PAY	402,422	392,142	412,705	429,471	429,471	-16,766
01	PERSONNEL S	ERVICES	402,422	392,142	412,705	429,471	429,471	-16,766
	51106	REGULAR STRAIGHT OVERTIME	0	0	0	3,000	3,000	-3,000
	51140	LONGEVITY PAY	3,000	5,613	3,300	3,300	3,300	0
	51156	UNUSED VACATION TIME PAYOU	4,825	4,904	0	0	0	0
02	OTHER PERSO	NNEL SERV	7,825	10,516	3,300	6,300	6,300	-3,000
	52360	MEDICARE	5,422	5,389	5,377	5,471	5,471	-94
	52385	SOCIAL SECURITY	1,128	0	3,021	7,256	7,256	-4,235
	52504	MERF PENSION EMPLOYER CONT	73,313	86,947	105,499	87,570	88,428	17,071
	52917	HEALTH INSURANCE CITY SHARE	93,004	87,820	96,838	131,476	131,476	-34,638
03	FRINGE BENE	FITS	172,867	180,155	210,735	231,773	232,631	-21,896
	53605	MEMBERSHIP/REGISTRATION FEES	620	1,276	1,500	1,500	1,500	0
	53905	EMP TUITION AND/OR TRAVEL REIM	0	0	4,000	4,000	4,000	0
	54675	OFFICE SUPPLIES	4,711	3,981	5,000	5,000	5,000	0
	54705	SUBSCRIPTIONS	0	385	421	421	421	0
	55150	OFFICE EQUIPMENT	4,013	4,256	5,300	5,300	5,300	0
04	OPERATIONA	L EXPENSES	9,344	9,899	16,221	16,221	16,221	0
	56175	OFFICE EQUIPMENT MAINT SRVCS	0	1,143	1,800	1,800	1,800	0
	56180	OTHER SERVICES	25,325	23,492	26,205	110,000	110,000	-83,795
05	SPECIAL SERV	ICES	25,325	24,635	28,005	111,800	111,800	-83,795
01035	PURCHASING		617,784	617,347	670,966	795,565	796,423	-125,457

This page left blank intentionally.

#### MISSION STATEMENT

The Mission of the Tax Collector Office is to provide the constituent and business community of the City of Bridgeport with the highest level of efficient, courteous, and professional services while complying with all state and local laws. This office does not make laws nor sets policies. The office provides superior customer service to help facilitate the complexities of state and local law as it applies to the collection of taxes.



## FY 2024-2025 PROPOSED GENERAL FUND BUDGET TAX COLLECTOR BUDGET DETAIL

## Veronica Jones Tax Collector

#### REVENUE SUMMARY

Org#		Object Description			FY 2024		FY 2025	FY25 Mayor
			FY 2022	FY 2023	Modified	FY 2025	•	Prop. Vs FY24
			Actuals	Actuals	Budget	Requested	Proposed	Mod. Budget
1040 T	ГАХ СО	LLECTOR						
4	11346	MUNIC SHARE VEHICLE TAXES	8,389,556	7,069,461	9,912,574	10,309,279	10,309,279	396,705
4	11347	MUNIC SHARE LIEU OF TAXES	5,051,642	6,455,504	0	0	0	0
4	11348	MUNIC SHARE SALES TAXES FUND	1,610,430	1,031,564	1,031,564	1,031,564	1,031,564	0
4	1693	CURRENT TAXES: ALL PROPERTIES	318,785,032	315,928,627	316,133,592	316,290,805	316,590,526	456,934
4	11694	1.30 MILL TAX FOR LIBRARY SERV	9,814,545	9,928,669	9,987,641	9,981,082	9,990,326	2,685
4	11697	ARREARS TAXES	2,817,955	3,769,144	2,700,000	2,700,000	3,100,000	400,000
4	11702	PENALTIES: CURRENT TAXES	1,583,956	1,570,784	1,400,000	1,400,000	1,400,000	0
4	11703	PENALTIES: ARREARS TAXES	1,158,315	896,040	700,000	700,000	700,000	0
4	11704	LIEN FEES	80,611	169,864	85,000	85,000	85,000	0
4	14270	JEWISH CENTER REIMB - PILOT	50,000	50,000	50,000	50,000	50,000	0
4	14301	EVENT ADMISSIONS SURCHARGE	235,838	1,190,410	800,000	800,000	1,100,000	300,000
4	14320	BROAD STREET PILOT	36,179	0	0	0	0	0
4	14321	CITY TRUST PILOT	263,960	0	0	0	0	0
4	14324	CAPTAIN COVE PILOT	192,195	88,692	80,000	80,000	80,000	0
4	14325	CASA PILOT	17,003	17,513	0	18,580	18,580	18,580
4	14326	585 NORMAN ST - PILOT	163,758	168,670	173,730	178,942	178,942	5,212
4	14328	3336 FAIRFIELD AVE - PILOT	162,298	209,213	172,182	177,348	177,348	5,166
4	14329	525 PALISADE AVE - PILOT	275,512	280,745	275,512	275,512	275,512	C
4	14330	STEELPOINTE PILOT	400,000	400,000	400,000	650,000	650,000	250,000
4	14331	1103,1115,1135 MAIN ST PILOT	114,692	117,643	104,335	107,465	107,465	3,130
4	14332	515 WEST AVE GATEWAY BNT PILOT	0	0	78,676	81,036	81,036	2,360
4	14333	412 SUMMERFIELD PILOT	0	0	68,124	0	0	-68,124
4	14334	191-199CONGRESS PILOT 1269MAIN	0	0	138,000	138,000	138,000	. (
4	14335	306 CANFIELD PILOT	136,035	272,070	272,070	765,000	765,000	492,930
4	14336	72CHERRY1289RAILRD375HOW PILOT	35,000	36,050	38,245	39,393	39,393	1,148
4	14337	1162-1216STRATFD AVE-CIVIC BLK	0	0	34,200	34,200	34,200	Ċ
4	14344	CRESCENT CR1A PILOT 252 HALLET	73,271	75,469	75,468	77,733	77,733	2,265
4	14345	179 MIDDLE ST - JAYSON PILOT	6,000	6,000	24,000	36,000	36,000	12,000
	14346	UNITED CEREBRAL PALSY PILOT	28,702	0	0	0	0	(
	14348	GOODWILL-HELMS HOUSING PILOT	11,934	12,705	10,500	10,500	10,500	C
4	14349	PARK CITY RCH PILOT	50,000	46,450	0	0	0	(
4	14354	STEELPOINTE-HOUSING PILOT 55EM	0	, 0	0	0	23,900	23,900
4	14355	930 MAIN ST PILOT	49,625	0	108,453	117,707	117,707	9,254
		115 WASHINGTON AVE - PILOT	121,724	125,375	129,137	133,011	133,011	
		20 JOHNSON ST PILOT	0	90,000		95,481	95,481	
		SYCAMORE HOUSING ASSOC. PILOT	165,991	169,311		176,151	176,151	
		1795 STRATFORD AVE - PILOT	45,000	45,000	45,000	45,000	45,000	0,10
		DOMINION BPT FUEL CELL PILOT	250,000	250,000	250,000	250,000	250,000	
		PREMIUM ON LIEN SALE	0	231,552	100,000	100,000	150,000	50,000
		CLINTON COMMONS PILOT	33,924	34,942	35,990	37,070	37,070	1,080
		MISCELLANEOUS PILOTS	0	0,542		10,000	10,000	1,000
		TELECOMM. ACCESS INE TAXES	300,401	371,198		250,000	250,000	(
		HOUSING TAX PILOT OFFSET BILL	0	319,945		100,000	250,000	150,000
					346,039,390			

CITY OF BRIDGEPORT, CONNECTICUT

## FY 2024-2025 PROPOSED GENERAL FUND BUDGET TAX COLLECTOR BUDGET DETAIL

Org#	<b>Object Description</b>					FY 2025	FY25 Mayor
				FY 2024	FY 2025	Mayor	Prop. Vs
		FY 2022	FY 2023	Modified	Requested	Proposed	FY24 Mod.
		Actuals	Actuals	Budget	Budget	Budget	Budget
01040 TAX C	OLLECTOR						
01	PERSONNEL SERVICES	793,579	791,163	824,593	870,131	870,131	-45,538
02	OTHER PERSONNEL SERV	34,074	25,532	40,925	42,200	42,200	-1,275
03	FRINGE BENEFITS	356,525	374,253	432,706	390,635	392,403	40,303
04	OPERATIONAL EXPENSES	26,612	26,394	33,897	34,252	34,252	-355
05	SPECIAL SERVICES	110,001	137,749	196,970	197,810	197,810	-840
		1,320,791	1,355,090	1,529,091	1,535,028	1,536,796	-7,705

#### APPROPRIATION SUMMARY

#### PERSONNEL SUMMARY

							FY24	FY25	FY25 Mayor	FY25 Mayor
		FY24	FY25				Modified	Requested	Proposed	Prop. Vs FY24
Org Code	Title	Budget	Budget	VAC.	NEW	UNF.	Budget	Budget	Budget	Mod. Budget
	ACCOUNTING CLERK II (35 HOURS)	1.00	1.00	0.00	0.00	0.00	63,075	68,923	68,923	-5,848
	TAX COLLECTOR CLERK (35 HOURS	6.00	6.00	0.00	0.00	0.00	331,182	356,777	356,777	-25,595
	TAX COLL CLERK SPAN(35 HOURS)	2.00	2.00	0.00	0.00	0.00	108,535	112,494	112,494	-3,959
	SENIOR TAX COLL CLERK - 35HRS	1.00	1.00	0.00	0.00	0.00	63,075	68,923	68,923	-5,848
	ACCOUNTANT	1.00	1.00	0.00	0.00	0.00	91,339	91,339	91,339	0
	TAX COLLECTOR	1.00	1.00	0.00	0.00	0.00	121,138	121,138	121,138	0
01040000	DATA COORDINATOR	1.00	1.00	0.00	0.00	0.00	46,249	50,537	50,537	-4,288
TAX COLLE	ECTOR	13.00	13.00	0.00	0.00	0.00	824,593	870,131	870,131	-45,538

## FY 2024-2025 PROPOSED GENERAL FUND BUDGET TAX COLLECTOR PROGRAM HIGHLIGHTS

-						11(0					
ACTUAL		ACTUAL		ACTUAL		ACTUAL	6 MONTH	E.	STIMATED	E	STIMATED
2019-2020		2020-2021		2021-2022		2022-2023	2023-2024	2	2023-2024		2024-2025
343,246,435	\$	347,080,593	\$	350,825,846	\$	335,290,238 \$	339,399,664	\$ 3	339,399,664	\$	339,399,664
324,396,971	\$	339,396,855	\$	332,444,374	\$	333,715,435 \$	201,819,483	\$ 3	332,002,050	\$	332,002,050
5,070,884	\$	333,203,468	\$	332,444,374	\$	328,676,650 \$	198,798,565	\$ 3	328,676,650	\$	328,676,650
42,475,391	\$	4,844,263	\$	3,968,503	\$	35,325,352 \$	3,020,918	\$	35,325,352	\$	35,325,352
1,967,984	\$	1,317,339	\$	1,237,180	\$	1,657,807 \$	408,064	\$	1,657,807	\$	1,657,807
972,624	\$	1,795,090	\$	1,531,967	\$	1,586,345 \$	753,224	\$	1,586,348	\$	1,586,348
5,663,280	\$	7,581,119	\$	5,386,076	\$	5,141,718	n/a	\$	5,141,718	\$	5,141,718
N/A		N/A		N/A		N/A	n/a				
551,558	\$	530,487	\$	654,279	\$	650,529	N/A	\$	650,529	\$	650,529
N/A		N/A		N/A		N/A	N/A		N/A		N/A
97.139	6	98.18%		97.82%		98.03%	58.57%		98.00%		98.00%
1,001	\$	300	\$	35		0\$	-		0		0
554	0	15000		29000		30,450	15225		45,000		45,000
35	4	1800		1278		1370	650		1500		1500
2001	0	28014		25750		26,520	12260		28,200		28,200
2	8	34		34		34	17		34		34
5416	6	104433		148950		126,110	77271		148,900		148,900
93,135	\$	52,188	\$	81,686		38,676	N/A		50,000		50,000
226	2	2030		2270		1,342	N/A		2,500		2,500
8176	5	48348		55750		52,500	29541		5,300		5,300
	2019-2020 343,246,435 324,396,971 5,070,884 42,475,391 1,967,984 972,624 5,663,280 N/A 551,558 N/A 97.139 1,001 5544 355 20011 22 5446 93,135 226	2019-2020 343,246,435 \$ 324,396,971 \$ 5,070,884 \$ 42,475,391 \$ 1,967,984 \$ 972,624 \$ 5,663,280 \$ N/A 551,558 \$ N/A 97.13% 1,001 \$ 97.13% 1,001 \$ 2010 28 54166	2019-2020         2020-2021           343,246,435         \$         347,080,593           324,396,971         \$         339,396,855           5,070,884         \$         333,203,468           42,475,391         \$         4,844,263           1,967,984         \$         1,317,339           972,624         \$         1,795,090           5,663,280         \$         7,581,119           N/A         N/A         N/A           551,558         \$         530,487           N/A         N/A         N/A           97.13%         98.18%           1,001         \$         300           2010         28014         1800           20010         28014         34           54166         104433         93,135         \$           93,135         \$         52,188         2262         2030         300	2019-2020         2020-2021           343,246,435         \$         347,080,593         \$           324,396,971         \$         339,396,855         \$           5,070,884         \$         333,203,468         \$           42,475,391         \$         4,844,263         \$           1,967,984         \$         1,317,339         \$           972,624         \$         1,795,090         \$           5,663,280         \$         7,581,119         \$           N/A         N/A         N/A         \$           972,624         \$         530,487         \$           N/A         N/A         N/A         \$           97,13%         98.18%         \$         \$           1,001         \$         300         \$           97,13%         98.18%         \$         \$           1,001         \$         300         \$           92010         28014         1800         \$           20010         28014         \$         \$           93,135         \$         \$2,188         \$           93,135         \$2,188         \$	2019-2020         2020-2021         2021-2022           343,246,435         \$         347,080,593         \$         350,825,846           324,396,971         \$         339,396,855         \$         332,444,374           5,070,884         \$         333,203,468         \$         332,444,374           42,475,391         \$         4,844,263         \$         3,968,503           1,967,984         \$         1,317,339         \$         1,237,180           972,624         \$         1,795,090         \$         1,531,967           5,663,280         \$         7,581,119         \$         5,386,076           N/A         N/A         N/A         N/A           97,13%         \$         530,487         \$         654,279           N/A         N/A         N/A         N/A         N/A           97.13%         \$         98.18%         \$         355           97.13%         \$         \$         300         \$         355           97.13%         \$         \$         300         \$         355           97.13%         \$         \$         300         \$         355           97.13%         \$	2019-2020         2020-2021         2021-2022           343,246,435         \$         347,080,593         \$         350,825,846         \$           324,396,971         \$         339,396,855         \$         332,444,374         \$           5,070,884         \$         333,203,468         \$         332,2444,374         \$           42,475,391         \$         4,844,263         \$         3,968,503         \$           1,967,984         \$         1,317,339         \$         1,237,180         \$           972,624         \$         1,795,090         \$         1,531,967         \$           5,663,280         \$         7,581,119         \$         5,386,076         \$           N/A         N/A         N/A         N/A         N/A         \$           971,558         \$         530,487         \$         654,279         \$           N/A         N/A         N/A         N/A         N/A         \$           97.13%         98.18%         97.82%         \$         353           1,001         \$         300         \$         353           1,001         \$         300         \$         354	2019-2020         2020-2021         2021-2022         2022-2023           343,246,435         \$         347,080,593         \$         350,825,846         \$         335,290,238         \$           324,396,971         \$         339,396,855         \$         332,444,374         \$         333,715,435         \$           5,070,884         \$         333,203,468         \$         332,444,374         \$         328,676,650         \$           42,475,391         \$         4,844,263         \$         3,968,503         \$         35,325,352         \$           1,967,984         \$         1,317,339         \$         1,237,180         \$         1,586,345         \$           972,624         \$         1,795,090         \$         1,531,967         \$         1,586,345         \$           5,663,280         \$         7,581,119         \$         5,386,076         \$         5,141,718           N/A         N/A         N/A         N/A         N/A         N/A         N/A           97,13%         98.18%         97.82%         98.03%         \$         35         0         \$           97,13%         98.18%         97.82%         98.03%         20 <t< td=""><td>2019-2020         2020-2021         2021-2022         2022-2023         2023-2024           343,246,435         \$         347,080,593         \$         350,825,846         \$         335,290,238         \$         339,399,664           324,396,971         \$         339,396,855         \$         332,444,374         \$         333,715,435         \$         201,819,483           5,070,884         \$         333,203,468         \$         332,444,374         \$         328,676,650         \$         198,798,565           42,475,391         \$         4,844,263         \$         3,968,503         \$         35,325,352         \$         3,020,918           1,967,984         \$         1,317,339         \$         1,237,180         \$         1,657,807         \$         408,064           972,624         \$         1,795,090         \$         1,531,967         \$         1,586,345         \$         753,224           5,663,280         \$         7,581,119         \$         5,386,076         \$         5,141,718         n/a           N/A         N/A         N/A         N/A         N/A         N/A         N/A           N/A         N/A         N/A         N/A         1,657</td><td>2019-2020         2020-2021         2021-2022         2022-2023         2023-2024         2           343,246,435         \$         347,080,593         \$         350,825,846         \$         335,290,238         \$         339,399,664         \$           324,396,971         \$         339,399,685         \$         332,444,374         \$         333,715,435         \$         201,819,483         \$           5,070,884         \$         333,203,468         \$         332,444,374         \$         328,676,650         \$         198,798,565         \$           42,475,391         \$         4,844,263         \$         3,968,503         \$         35,325,352         \$         3,020,918         \$           1,967,984         \$         1,317,339         \$         1,237,180         \$         1,657,807         \$         408,064         \$           972,624         \$         1,795,090         \$         1,531,967         \$         5,141,718         n/a         \$           N/A         N/A         N/A         N/A         N/A         \$         753,224         \$           5,163,280         \$         7,581,119         \$         5,386,076         \$         5,141,718         n/a</td><td>2019-2020         2020-2021         2021-2022         2022-2023         2023-2024         2023-2024           343,246,435         \$         347,080,593         \$         350,825,846         \$         335,920,238         \$         339,399,664         \$         339,399,664         \$         339,399,664         \$         339,399,664         \$         339,399,664         \$         339,399,664         \$         339,399,664         \$         339,399,664         \$         339,399,664         \$         339,399,664         \$         339,399,664         \$         339,399,664         \$         339,399,664         \$         339,399,664         \$         339,399,664         \$         339,399,664         \$         332,040,050         \$         \$         332,444,374         \$         339,3715,435         \$         201,819,483         \$         332,002,050           42,475,391         \$         4,844,263         \$         3,968,503         \$         35,325,352         \$         3,020,918         \$         35,325,352           1,967,984         \$         1,717,399         \$         1,237,180         \$         1,586,348         \$         5,5141,718         m/a         \$         5,141,718           N/A         N/A         N/A</td><td>2019-2020         2020-2021         2021-2022         2022-2023         2023-2024         2023-2024         2           343,246,435         \$         347,080,593         \$         350,825,846         \$         335,290,238         \$         339,399,664         \$         339,399,664         \$         339,399,664         \$         339,399,664         \$         339,399,664         \$         339,399,664         \$         339,399,664         \$         339,399,664         \$         339,399,664         \$         339,399,664         \$         339,399,664         \$         339,399,664         \$         339,399,664         \$         339,399,664         \$         339,399,664         \$         339,399,664         \$         339,399,664         \$         339,399,664         \$         339,00,050         \$         <t< td=""></t<></td></t<>	2019-2020         2020-2021         2021-2022         2022-2023         2023-2024           343,246,435         \$         347,080,593         \$         350,825,846         \$         335,290,238         \$         339,399,664           324,396,971         \$         339,396,855         \$         332,444,374         \$         333,715,435         \$         201,819,483           5,070,884         \$         333,203,468         \$         332,444,374         \$         328,676,650         \$         198,798,565           42,475,391         \$         4,844,263         \$         3,968,503         \$         35,325,352         \$         3,020,918           1,967,984         \$         1,317,339         \$         1,237,180         \$         1,657,807         \$         408,064           972,624         \$         1,795,090         \$         1,531,967         \$         1,586,345         \$         753,224           5,663,280         \$         7,581,119         \$         5,386,076         \$         5,141,718         n/a           N/A         N/A         N/A         N/A         N/A         N/A         N/A           N/A         N/A         N/A         N/A         1,657	2019-2020         2020-2021         2021-2022         2022-2023         2023-2024         2           343,246,435         \$         347,080,593         \$         350,825,846         \$         335,290,238         \$         339,399,664         \$           324,396,971         \$         339,399,685         \$         332,444,374         \$         333,715,435         \$         201,819,483         \$           5,070,884         \$         333,203,468         \$         332,444,374         \$         328,676,650         \$         198,798,565         \$           42,475,391         \$         4,844,263         \$         3,968,503         \$         35,325,352         \$         3,020,918         \$           1,967,984         \$         1,317,339         \$         1,237,180         \$         1,657,807         \$         408,064         \$           972,624         \$         1,795,090         \$         1,531,967         \$         5,141,718         n/a         \$           N/A         N/A         N/A         N/A         N/A         \$         753,224         \$           5,163,280         \$         7,581,119         \$         5,386,076         \$         5,141,718         n/a	2019-2020         2020-2021         2021-2022         2022-2023         2023-2024         2023-2024           343,246,435         \$         347,080,593         \$         350,825,846         \$         335,920,238         \$         339,399,664         \$         339,399,664         \$         339,399,664         \$         339,399,664         \$         339,399,664         \$         339,399,664         \$         339,399,664         \$         339,399,664         \$         339,399,664         \$         339,399,664         \$         339,399,664         \$         339,399,664         \$         339,399,664         \$         339,399,664         \$         339,399,664         \$         339,399,664         \$         332,040,050         \$         \$         332,444,374         \$         339,3715,435         \$         201,819,483         \$         332,002,050           42,475,391         \$         4,844,263         \$         3,968,503         \$         35,325,352         \$         3,020,918         \$         35,325,352           1,967,984         \$         1,717,399         \$         1,237,180         \$         1,586,348         \$         5,5141,718         m/a         \$         5,141,718           N/A         N/A         N/A	2019-2020         2020-2021         2021-2022         2022-2023         2023-2024         2023-2024         2           343,246,435         \$         347,080,593         \$         350,825,846         \$         335,290,238         \$         339,399,664         \$         339,399,664         \$         339,399,664         \$         339,399,664         \$         339,399,664         \$         339,399,664         \$         339,399,664         \$         339,399,664         \$         339,399,664         \$         339,399,664         \$         339,399,664         \$         339,399,664         \$         339,399,664         \$         339,399,664         \$         339,399,664         \$         339,399,664         \$         339,399,664         \$         339,399,664         \$         339,00,050         \$ <t< td=""></t<>

(1) Not available at this time.

(2) Requests from Lawyers, mortgage companies, et cetera.

(3) With office upgrades, we anticipate fewer walk-in requests.

(4) Liens, Demands & Warrants information are an estimate.

FY 2024 - 2025 SHORT TERM GOALS (To be achieved within one (1) year or less):

1. Continue to cross train staff members.

2. Continue to clean up personal property accounts.

#### FY 2024 - 2025 MEDIUM-TERM GOALS (To be achieved within 1-5 years):

- 1. Integration of Quality Data Service (QDS) with Munis.
- 2. Easier pay by phone system.
- 3. Compare banks for new lockbox services.

#### FY 2024 - 2025 LONG-TERM GOALS (To be achieved in greater than 5 years):

- 1. Integration of Tax and Parking Tickets payment process.
- 2. Extend office hours all year round.
- 3. Paperless billing.

# FY 2024-2025 PROPOSED GENERAL FUND BUDGETTAX COLLECTORPROGRAM HIGHLIGHTS

#### FY 2023 – 2024 GOALS STATUS UPDATE:

- 1. Departmental classification upgrade successfully completed.
- 2. Positions filled.
- 3. Cross training ongoing-continuous process.

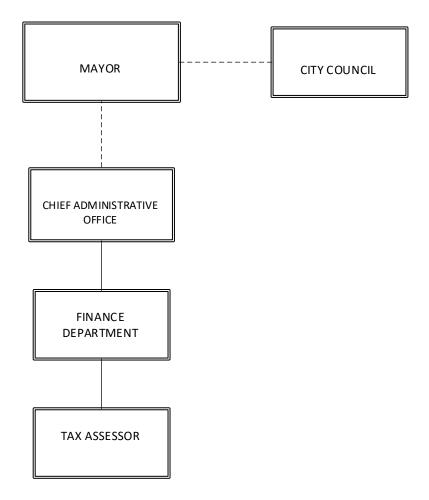
#### APPROPRIATION SUPPLEMENT

							FY 2025	
					FY 2024	FY 2025	Mayor	FY25 Mayor
			FY 2022	FY 2023	Modified	Requested	Proposed	Prop. Vs FY24
Org#	Object	# Object Description	Actuals	Actuals	Budget	Budget	Budget	Mod. Budget
01040	TAX COLLECTO	DR						
	51000	FULL TIME EARNED PAY	793,579	791,163	824,593	870,131	870,131	-45,538
01	PERSONNEL S	ERVICES	793,579	791,163	824,593	870,131	870,131	-45,538
	51106	REGULAR STRAIGHT OVERTIME	6,525	3,852	12,500	12,500	12,500	0
	51108	<b>REGULAR 1.5 OVERTIME PAY</b>	8,058	1,485	14,500	14,500	14,500	0
	51116	HOLIDAY 2X OVERTIME PAY	0	0	500	500	500	0
	51140	LONGEVITY PAY	12,375	12,900	13,425	14,700	14,700	-1,275
	51156	UNUSED VACATION TIME PAYOU	7,116	7,295	0	0	0	0
02	OTHER PERSO	NNEL SERV	34,074	25,532	40,925	42,200	42,200	-1,275
	52360	MEDICARE	11,263	11,470	11,077	11,940	11,940	-863
	52385	SOCIAL SECURITY	0	1,358	1,882	2,725	2,725	-843
	52504	MERF PENSION EMPLOYER CONT	156,768	173,340	212,520	180,418	182,186	30,334
	52917	HEALTH INSURANCE CITY SHARE	188,493	188,085	207,227	195,552	195,552	11,675
03	FRINGE BENE	FITS	356,525	374,253	432,706	390,635	392,403	40,303
	53430	OTHER INSURANCE	0	0	4,000	4,000	4,000	0
	53605	MEMBERSHIP/REGISTRATION FEES	500	205	537	537	537	0
	53610	TRAINING SERVICES	950	1,685	100	1,190	1,190	-1,090
	53705	ADVERTISING SERVICES	4,954	4,494	6,060	6,240	6,240	-180
	53710	OTHER COMMUNICATION SERVICES	626	642	740	760	760	-20
	53905	EMP TUITION AND/OR TRAVEL REIM	1,673	1,648	1,850	1,850	1,850	0
	54675	OFFICE SUPPLIES	15,135	15,097	16,485	15,425	15,425	1,060
	55145	EQUIPMENT RENTAL/LEASE	450	450	775	800	800	-25
	55155	OFFICE EQUIPMENT RENTAL/LEAS	2,324	2,173	3,350	3,450	3,450	-100
04	OPERATIONA	L EXPENSES	26,612	26,394	33,897	34,252	34,252	-355
	56040	BOOKBINDING SERVICES	0	0	214	214	214	0
	56045	BUILDING MAINTENANCE SERVICE	0	0	396	396	396	0
	56105	BANKING SERVICES	16,057	6,937	13,260	13,260	13,260	0
	56110	FINANCIAL SERVICES	1,758	1,957	8,000	8,000	8,000	0
	56130	LEGAL SERVICES	1,389	9,812	45,000	45,000	45,000	0
	56175	OFFICE EQUIPMENT MAINT SRVCS	29,250	30,713	34,000	34,000	34,000	0
	56225	SECURITY SERVICES	511	674	700	720	720	-20
	59015	PRINTING SERVICES	61,035	87,657	95,400	96,220	96,220	-820
05	SPECIAL SERV	ICES	110,001	137,749	196,970	197,810	197,810	-840
01040	TAX COLLECTO	OR	1,320,791	1,355,090	1,529,091	1,535,028	1,536,796	-7,705

This page left blank intentionally.

#### MISSION STATEMENT

Our mission is to discover, list and value all real and personal property for the City of Bridgeport. We value on a fair and equitable basis according to Connecticut General Statutes to ensure that each property owner realizes an appropriate share of property tax burden.



## FY 2024-2025 PROPOSED GENERAL FUND BUDGET

#### TAX ASSESSOR

BUDGET DETAIL

## VACANT

City Assessor

REVEN	UE SUMMARY	·					
Org#	<b>Object Description</b>			FY 2024		Mayor	FY25 Mayor
		FY 2022	FY 2023	Modified	FY 2025	Proposed	Prop. Vs FY24
		Actuals	Actuals	Budget	Requested	Budget	Mod. Budget
01041 TAX A	SSESSOR						
41538	3 COPIES	643	1,606	3,500	3,500	3,500	0
44302	PILOTS/ENTITLEMENTS STATE AID	7,967,874	0	12,000,000	0	17,000,000	5,000,000
44680	ELDERLY/DISABLEDFREEZETAXREIMB	0	0	2,000	2,000	2,000	0
44683	ELDERLYEXEMPTION-TOTALLYDISABL	15,100	14,786	15,000	15,000	15,000	0
44684	ELDERLYEXEMPTION-ADDITIONALVET	21,160	17,728	17,000	17,000	17,000	0
44686	5 TAX EXEMPT HOSPITALS	5,536,041	20,634,209	21,443,574	22,442,375	22,442,375	998,801
44687	STATE-OWNED PROPERTY PILOT	1,719,817	0	0	0	0	0
44690	DISTRESSEDMUNICIPALITYTAXEXEMP	2,133,984	421,823	0	0	450,000	450,000
44691	MANUFACTURINGMACHINERY&EQUIPM	0	1,503,495	0	0	0	0
44692	MASHANTUCKET PEQUOT/MOHEGAN FC	5,606,925	5,606,925	5,606,925	5,606,925	5,606,925	0
44695	SUPPLEMENTAL REVENUE SHARING	0	0	6,059,559	6,059,559	6,059,559	0
01041 TAX A	SSESSOR	23,001,543	28,200,572	45,147,558	34,146,359	51,596,359	6,448,801

## APPROPRIATION SUMMARY

Org#	<b>Object Description</b>					FY 2025	
				FY 2024	FY 2025	Mayor	FY25 Mayor
		FY 2022	FY 2023	Modified	Requested	Proposed	Prop. Vs FY24
		Actuals	Actuals	Budget	Budget	Budget	Mod. Budget
01041 TAX AS	SSESSOR						
01	PERSONNEL SERVICES	487,679	505,725	651,790	689,326	689,326	-37,536
02	OTHER PERSONNEL SERV	27,181	23,741	46,650	47,025	47,025	-375
03	FRINGE BENEFITS	217,988	212,916	314,176	238,723	240,066	74,110
04	OPERATIONAL EXPENSES	24,661	27,165	35,376	35,376	35,376	0
05	SPECIAL SERVICES	295,343	193,670	204,000	204,000	704,000	-500,000
		1,052,852	963,217	1,251,992	1,214,450	1,715,793	-463,801

#### PERSONNEL SUMMARY

							FY24	FY25	FY25 Mayor	FY25 Mayor
		FY24	FY25				Modified	Requested	Proposed	Prop. Vs FY24
Org Code	Title	Budget	Budget	VAC.	NEW	UNF.	Budget	Budget	Budget	Mod. Budget
	CLERICAL ASSISTANT (PART-TIME)	0.50	0.50	0.00	0.00	0.00	25,000	25,000	25,000	0
	TAX ASSESSMENT CLERK (35 HOURS	4.00	4.00	0.00	0.00	0.00	213,350	233,135	233,135	-19,785
	PROPERTY APPRAISER I (35 HOURS	2.00	2.00	0.00	0.00	0.00	122,478	127,233	127,233	-4,755
	PROPERTY APPRAISER II (35 HOUR	1.00	1.00	0.00	0.00	0.00	68,786	77,100	77,100	-8,314
	ASSISTANT TAX ASSESSOR	1.00	1.00	0.00	0.00	0.00	97,748	102,430	102,430	-4,682
01041000	TAX ASSESSOR	1.00	1.00	1.00	0.00	0.00	124,428	124,428	124,428	0
TAX ASSES	SOR	9.50	9.50	1.00	0.00	0.00	651,790	689,326	689,326	-37,536

CITY OF BRIDGEPORT, CONNECTICUT

## FY 2024-2025 PROPOSED GENERAL FUND BUDGET

TAX ASSESSOR				P	ROGRAN	<i>I</i> HIGHI	LIGHTS
	ACTUAL	ACTUAL	ACTUAL	ACTUAL	6 MONTH	ESTIMATED	ESTIMATED
SERVICE INDICATORS	2019-2020	2020-2021	2021-2022	2022-2023	2023-2024	2023-2024	2024-2025
TAX ASSESSOR							
Real estate parcels	34,350	34,347	34,357	34,374	34,319	34,319	34,312
Income and expense analysis	2,598	2,593	2,524	2,593	2,524	2,524	2,530
Real estate adjustments value adds	600	547	600	600	300	650	600
Real estate adjustments value deletes	150	130	150	150	75	150	150
Real estate adjustments changes	750	677	750	650	300	700	700
Deed transfers	7,500	7,600	8,000	7,500	3,000	8,000	7,500
Fire and demolition activity reviews	93	116	123	114	75	125	125
Tax map changes	57	75	80	119	60	120	100
New Building permits reviewed	1,200	1,100	937	1,000	500	1,200	1,200
Active Building permits (open)	600	941	950	800	500	600	500
Exempt applications	70	80	90	100	50	100	100
Certificates of occupancy/prorates	500	600	700	500	300	600	600
Personal Property Accounts	4,348	4,380	4,216	4,314	4,314	4,318	4,317
Pers. Prop. Accts. Staff Audit	600	600	500	300	150	400	500
Pers. Prop. Accts. Adds (Net Change)	600	600	400	400	200	500	500
Pers. Prop. Accts. Value Changes	4,348	4,380	4,216	4,314	4,314	4,318	4,317
Motor Vehicles	82,310	96,392	99,724	100,235	19,722	102,177	105,000
Motor vehicles add-ons - By Referrals	300	300	300	300	150	400	500
Motor vehicles add-ons - By Discovery	50	55	60	50	30	100	150
Motor vehicles deletes	3,000	3,500	4,000	5,000	2,000	3,000	4,000
Motor vehicles changes Pro-rates	8,500	9,000	10,000	12,000	6,000	13,000	14,000
Elderly tax relief # of annual apps	1,370	1,220	2,144	2,315	2,315	3,000	3,500
Economic development programs	61	49	56	57	57	55	60
Veteran exemptions, SS, & Blind	2,776	2,801	2,852	2,800	2,800	2,750	2,700
Information requests							
Telephone	80,000	80,000	75,000	77,000	35,000	76,000	80,000
Mail/fax/Email	10,000	20,000	21,000	25,000	10,000	30,000	30,000
Walk-in Requests for Information	20,000	15,000	10,000	9,000	4,500	10,000	10,000
GRAND LIST							
Assessor's Grand List Gross	\$8.868 Billion	\$8.982 Billion	\$9.269 Billion	\$9.269 Billion	%9.268 Billion	\$9.106 Billion	\$9.140 Billion
Exempt property activity	\$2.515 Billion	\$2.35 Billion	\$2.93 Billion	\$2.94 Billion	\$2.94 Billion	\$2.92 Billion	\$2.92 Billion
Exemptions (personal) activity	\$98 Million	\$96 Million	\$106 Million	\$106 Million	\$106 Million	\$110 Million	\$118 Million
Board of Assessment Appeal changes	\$14 Million	\$14 Million	\$15 Million	\$15 Million	\$15 Million	\$10 Million	\$10 Million
Increases in Grand List	\$15 Million	\$10 Million	\$10 Million				
Final net taxable Grand List	\$6.353 Billion	\$6.485 Billion	\$8.111 Billion	\$8.110 Billion	\$8.110 Billion	\$8.111 Billion	\$8.167 Billion

#### FY 2024 - 2025 SHORT TERM GOALS (To be achieved within one (1) year or less):

1. Maintain the Grand List of all real estate, personal property, and motor vehicle assessments.

- 2. Continue to review sales and update improvements made to real property.
- 3. Conduct personal property audits to make sure personal property values are being filed accurately by business owners.
- 4. Renew and accept Senior & Totally Disabled Homeowner Tax Relief applications and additional Veterans applications in person and by mail to ensure the comfort and safety of our constituents.

CITY OF BRIDGEPORT, CONNECTICUT

## FY 2024-2025 PROPOSED GENERAL FUND BUDGET TAX ASSESSOR PROGRAM HIGHLIGHTS

#### FY 2024 – 2025 MEDIUM-TERM GOALS (To be achieved within 1-5 years):

- 1. Continue and expand appraisal inspections and valuation efforts through field reviews and audits.
- 2. Offer continuing education and networking opportunities for staff members to obtain certification and enrich knowledge of assessment functions governed by state statute.

#### FY 2024 - 2025 LONG-TERM GOALS (To be achieved in greater than 5 years):

- 1. Cross-train staff to be familiar with all aspects of Assessor's office functions.
- 2. Promote education and training opportunities to have more staff members obtain their CCMA (Certified Connecticut Municipal Assessor) designation.

#### FY 2023 – 2024 GOALS STATUS UPDATE:

- 1. Grand List completed.
- 2. Personal property audits completed.
- 3. Senior tax relief applications completed.

#### FY 2023 - 2024 ADDITIONAL TARGETED ACCOMPLISHMENTS:

- 1. Increased revenue from personal property tax audits.
- 2. Received new applications for Senior tax relief.

Goals	Original target	Actual or	Reason for shortfall/success.
	percentage (%)	Estimated	
	of goals to be	percentage (%)	
	completed July	of goals achieved	
	- June (2023-	July-June (2023-	
	2024).	2024).	
FY 2023-2024 Short-Term (ST)			
Goals (Less than 1 year).			
ST#1	100%	100%	Grand List completed.
ST#2	100%	100%	Ongoing process.
ST#3	100%	100%	Ongoing process.
FY 2023-2024 Medium-Term			
(MT) Goals (1-5 Years).			
MT#1	100%	100%	Ongoing process.
MT#2	100%	100%	Ongoing process.
FY 2023-2024 Long-Term (LT)			
Goals (Greater than 5 years).			
LT#1	100%	100%	Ongoing process.
LT#2	100%	100%	Ongoing process.

#### TAX ASSESSOR

## FY 2024-2025 PROPOSED GENERAL FUND BUDGET OR APPROPRIATION SUPPLEMENT

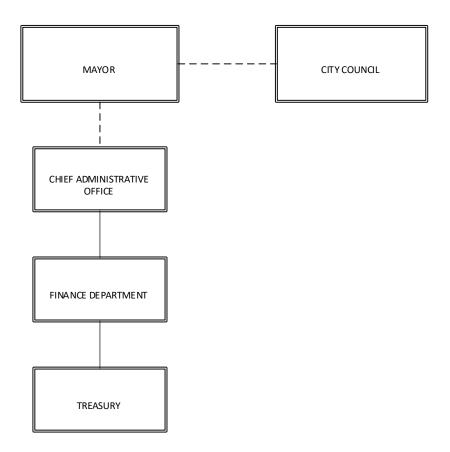
## APPROPRIATION SUPPLEMENT

							FY 2025	
					FY 2024	FY 2025	Mayor	FY25 Mayor
			FY 2022	FY 2023	Modified	Requested	Proposed	Prop. Vs FY24
Org#	Object#	Object Description	Actuals	Actuals	Budget	Budget	Budget	Mod. Budget
01041	TAX ASSESSOR	ł						
	51000	FULL TIME EARNED PAY	487,679	505,725	651,790	689,326	689,326	-37,536
01	PERSONNEL SE	RVICES	487,679	505,725	651,790	689,326	689,326	-37,536
	51106	REGULAR STRAIGHT OVERTIME	8,401	8,690	12,000	12,000	12,000	0
	51108	REGULAR 1.5 OVERTIME PAY	89	136	0	0	0	0
	51140	LONGEVITY PAY	9,819	8,119	6,525	6,900	6,900	-375
	51156	UNUSED VACATION TIME PAYOU	3,700	2,712	0	0	0	0
	51403	ASSESSMENT APPEALS STIPENDS	5,172	4,083	28,125	28,125	28,125	0
02	OTHER PERSO	NNEL SERV	27,181	23,741	46,650	47,025	47,025	-375
	52360	MEDICARE	7,086	7,597	8,600	9,726	9,726	-1,126
	52385	SOCIAL SECURITY	2,125	3,942	14,463	7,017	7,017	7,446
	52399	UNIFORM ALLOWANCE	400	400	600	900	900	-300
	52504	MERF PENSION EMPLOYER CONT	84,508	91,854	160,609	136,864	138,207	22,402
	52917	HEALTH INSURANCE CITY SHARE	123,869	109,123	129,905	84,216	84,216	45,689
03	FRINGE BENEF	ITS	217,988	212,916	314,176	238,723	240,066	74,110
	53605	MEMBERSHIP/REGISTRATION FEES	825	807	1,384	1,384	1,384	0
	53610	TRAINING SERVICES	1,045	1,679	4,000	4,000	4,000	0
	53705	ADVERTISING SERVICES	478	453	909	909	909	0
	53720	TELEPHONE SERVICES	0	0	194	194	194	0
	53905	EMP TUITION AND/OR TRAVEL REIM	540	453	1,126	1,126	1,126	0
	54555	COMPUTER SUPPLIES	436	920	1,080	1,080	1,080	0
	54595	MEETING/WORKSHOP/CATERING FOOD	822	790	700	700	700	0
	54675	OFFICE SUPPLIES	5,947	6,454	6,455	6,455	6,455	0
	54705	SUBSCRIPTIONS	1,115	1,714	1,615	1,615	1,615	0
	54725	POSTAGE	9,000	9,449	11,000	11,000	11,000	0
	55055	COMPUTER EQUIPMENT	1,104	1,084	1,100	1,100	1,100	0
	55145	EQUIPMENT RENTAL/LEASE	0	0	1,488	1,488	1,488	0
	55150	OFFICE EQUIPMENT	389	538	750	750	750	0
	55155	OFFICE EQUIPMENT RENTAL/LEAS	2,961	2,824	3,575	3,575	3,575	0
04	OPERATIONAL	. EXPENSES	24,661	27,165	35,376	35,376	35,376	0
	56040	BOOKBINDING SERVICES	8,826	10,669	11,000	11,000	11,000	0
	56055	COMPUTER SERVICES	42,927	46,339	53,000	53,000	53,000	0
	56095	APPRAISAL SERVICES	117,781	49,763	50,000	50,000	550,000	-500,000
	56100	AUDITING SERVICES	0	0	35,000	35,000	35,000	0
	56180	OTHER SERVICES	125,808	86,900	55,000	55,000	55,000	0
05	SPECIAL SERVI	CES	295,343	193,670	204,000	204,000	704,000	-500,000
01041	TAX ASSESSOR	1	1,052,852	963,217	1,251,992	1,214,450	1,715,793	-463,801

This page left blank intentionally.

#### MISSION STATEMENT

Our Mission is to act as the custodian of all funds belonging to the City of Bridgeport. Our objectives include maximizing on-line Banking Services from each Financial Institution; working with Financial Institutions to implement on-line investment practices, deposit and invest all funds in any national or state bank/trust company. We comply with all state and federal regulations along with orders and ordinances made by the City Council. The Department is responsible for tracking and repaying the City's debt as scheduled. Our functions include the distribution of payroll, pension and vendor checks and electronic fund transfers.



## Terri Coward Manager

#### **REVENUE SUMMARY**

Org#	<b>Object Description</b>			FY 2024		FY 2025	FY25 Mayor
		FY 2022	FY 2023	Modified	FY 2025	Mayor	Prop. Vs FY24
		Actuals	Actuals	Budget	Requested	Proposed	Mod. Budget
01045 TREASU	RY						
41246 I	EARNINGS ON INVESTMENTS	395,155	5,940,055	3,500,000	5,000,000	5,000,000	1,500,000
01045 TREASU	RY	395,155	5,940,055	3,500,000	5,000,000	5,000,000	1,500,000

#### APPROPRIATION SUMMARY

Org#	<b>Object Description</b>				FY 2025	FY25 Mayor	
				FY 2024	FY 2025	Mayor	Prop. Vs
		FY 2022	FY 2023	Modified	Requested	Proposed	FY24 Mod.
		Actuals	Actuals	Budget	Budget	Budget	Budget
01045 TREA	SURY						
0	1 PERSONNEL SERVICES	199,802	205,228	198,859	205,895	205,895	-7,036
0	2 OTHER PERSONNEL SERV	2,623	2,736	900	975	975	-75
0	3 FRINGE BENEFITS	69,900	69,676	41,059	54,558	54,927	-13,868
0	4 OPERATIONAL EXPENSES	9,305	14,302	26,800	27,100	27,100	-300
0	5 SPECIAL SERVICES	65,529	1,301	55,200	35,200	35,200	20,000
		347,159	293,242	322,818	323,728	324,097	-1,279

#### PERSONNEL SUMMARY

							FY24	FY25	FY25 Mayor	FY25 Mayor
		FY24	FY25				Modified	Requested	Proposed	Prop. Vs FY24
Org Code	Title	Budget	Budget	VAC.	NEW	UNF.	Budget	Budget	Budget	Mod. Budget
	CITY TREASURER	1.00	1.00	0.00	0.00	0.00	100,609	100,609	100,609	0
	PAYROLL PROCESSOR (PART-TIME)	0.50	0.50	0.00	0.00	0.00	22,373	22,373	22,373	0
01045000	FINANCIAL MANAGEMENT ASSOCIATE	1.00	1.00	0.00	0.00	0.00	75,877	82,913	82,913	-7,036
TREASURY	1	2.50	2.50	0.00	0.00	0.00	198,859	205,895	205,895	-7,036

#### FY 2024 -2025 PROPOSED GENERAL FUND BUDGET PROGRAM HIGHLIGHTS

	ACTUAL	ACTUAL	ACTUAL	ACTUAL	6 MONTH	ESTIMATED	ESTIMATED
SERVICE INDICATORS	2019-2020	2020-2021	2021-2022	2022-2023	2023-2024	2023-2024	2024-2025
TREASURER	2013 2020	2020 2021	2021 2022	LOLL LOLD	2023 2024	2023 2024	2024 2025
Pension Checks issued	8,026	6,960	6,761	6,551	3,149	6,298	6,048
Vendor Checks mailed	13,570	12,742	16,107	17,992	9,485	18,970	19,045
Payroll Checks distribute	150,045	167,419	157,955	161,276	78,479	159,005	161,005
DEBT ISSUANCES							
Total bank accounts	92	138	161	165	159	159	159
Checking	41	112	132	135	129	129	129
Savings	7	9	9	9	9	9	9
Investment	41	14	17	18	18	18	18
ZBA	3	3	3	3	3	3	3
R & T accounts	0	0	0	0	0	0	0
TOTAL BANK BALANCES							
Checking	\$ 182,870,714	\$ 208,199,572	\$ 313,257,021	\$ 229,629,213	\$ 209,875,131	\$ 220,368,888	\$ 226,979,954
MMM Savings	\$ 61,910,964	\$ 60,984,238	\$ 18,610,153	\$ 15,737,109	\$ 14,689,003	\$ 15,423,453	\$ 16,194,626
Investment	\$ 103,582,473	\$ 113,011,338	\$ 91,713,044	\$ 183,075,571	\$ 162,173,323	\$ 170,281,990	\$ 178,796,089

#### FY 2024 - 2025 SHORT TERM GOALS (To be achieved within one (1) year or less):

- 1. Maintain cashflow of general operating fund which provides a concise, informative, and adaptable format to the Chief Financial Officer in decision making.
- 2. Ensure all financial transactions are maintained with accuracy and conduct performance audits regularly.
- 3. Collect and safeguard all City monies using strong internal controls. Monitor and measure nonsufficient funds (NSF) receivables from customers and departments quarterly.
- 4. Ensure all Treasury deliverables are accurate and on time.

TREASURY

5. Promote the highest ethical standard and behavior among employees.

#### FY 2024 - 2025 MEDIUM-TERM GOALS (To be achieved within 1-5 years):

- 1. Continue to review and invest into financial vehicles to maximize interest income.
- 2. Continue to evaluate business processes to effectively manage resources.
- 3. Stay current in compliance with published notices of meetings and proposed ordinance changes as required by state and local law.

#### FY 2024 - 2025 LONG-TERM GOALS (To be achieved in greater than 5 years):

1. Continue to maintain excellent relationships with our banking partners to benefit the City of Bridgeport.

#### FY 2023 – 2024 GOALS STATUS UPDATE:

- 1. Cashflow position is updated and managed effectively to satisfy outstanding debts, payroll, vendors, and pension.
- 2. Attended quarterly Pension meetings with Chief Financial Officer and Trustees on financial movements.
- 3. Continued to evaluate and update business processes to improve and maintain effective resources.
- 4. All Treasury deliverables are met on time.
- 5. Continued collection on non-sufficient funds from customers and departments.

#### TREASURY

#### FY 2024 -2025 PROPOSED GENERAL FUND BUDGET PROGRAM HIGHLIGHTS

Goals	Original target	Actual or	Reason for shortfall/success.
	percentage (%)	Estimated	
	of goals to be	percentage	
	completed July	(%) of goals	
	- June (2023-	achieved July-	
	2024).	June (2023-	
		2024).	
FY 2023-2024 Short-Term (ST)			
Goals (Less than 1 year).			
ST#1	100%	100%	Effectively managed the city's cashflow
			position which provided a concise,
			informative, and adaptable format to the
			Chief Financial Officer.
ST#2	100%	100%	All financial transactions were audited and
			maintained and conducted performance
			audits regularly.
ST#3	100%	100%	City monies were collected and safeguarded
			using strong internal control processes.
FY 2023-2024 Medium-Term			
<u>(MT) Goals (1-5 Years).</u>			
MT#1	100%	100%	Continued quarterly discussions with
			Trustees and bank representatives to review
			financial vehicles on behalf of the City.
MT#2	100%	100%	Continued to evaluate business processes to
			effectively manage resources
MT#3	100%	100%	Treasury continued to be compliant with
			published notices and changes as required
			by federal, state, and local laws.
FY 2023-2024 Long-Term (LT)			
Goals (Greater than 5 years).			
LT#1	100%	100%	Increased and maintained relationship with
			banking partners to benefit the City of
			Bridgeport.
LT#2	100%	100%	Internal controls are maintained and
			updated regularly for efficiency in Treasury
			deliverables.

#### TREASURY

## FY 2024 -2025 PROPOSED GENERAL FUND BUDGET APPROPRIATION SUPPLEMENT

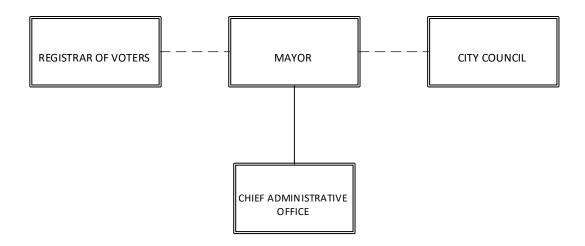
### APPROPRIATION SUPPLEMENT

							FY 2025	
					FY 2024	FY 2025	Mayor	FY25 Mayor
			FY 2022	FY 2023	Modified	Requested	Proposed	Prop. Vs FY24
Org#	Object#	# Object Description	Actuals	Actuals	Budget	Budget	Budget	Mod. Budget
01045	TREASURY							
	51000	FULL TIME EARNED PAY	199,802	205,228	198,859	205,895	205,895	-7,036
01	PERSONNEL S	ERVICES	199,802	205,228	198,859	205,895	205,895	-7,036
	51140	LONGEVITY PAY	750	825	900	975	975	-75
	51156	UNUSED VACATION TIME PAYOU	1,873	1,911	0	0	0	0
02	<b>OTHER PERSO</b>	NNEL SERV	2,623	2,736	900	975	975	-75
	52360	MEDICARE	2,727	2,861	1,712	2,911	2,911	-1,199
	52385	SOCIAL SECURITY	364	2,139	4,017	4,017	4,017	0
	52504	MERF PENSION EMPLOYER CONT	31,480	29,940	25,743	37,619	37,988	-12,245
	52917	HEALTH INSURANCE CITY SHARE	35,330	34,735	9,588	10,011	10,011	-423
03	FRINGE BENE	FITS	69,900	69,676	41,059	54,558	54,927	-13,868
	53605	MEMBERSHIP/REGISTRATION FEES	179	0	400	400	400	0
	53750	TRAVEL EXPENSES	0	0	400	400	400	0
	53905	EMP TUITION AND/OR TRAVEL REIM	0	0	100	100	100	0
	54555	COMPUTER SUPPLIES	4,201	8,643	12,000	12,000	12,000	0
	54595	MEETING/WORKSHOP/CATERING FOOD	0	0	200	200	200	0
	54675	OFFICE SUPPLIES	4,658	3,488	4,700	6,000	6,000	-1,300
	55150	OFFICE EQUIPMENT	266	2,170	9,000	8,000	8,000	1,000
04	OPERATIONA	L EXPENSES	9,305	14,302	26,800	27,100	27,100	-300
	56105	BANKING SERVICES	64,738	470	50,000	30,000	30,000	20,000
	56175	OFFICE EQUIPMENT MAINT SRVCS	791	831	2,500	2,500	2,500	0
	56205	PUBLIC SAFETY SERVICES	0	0	2,700	2,700	2,700	0
05	SPECIAL SERV	ICES	65,529	1,301	55,200	35,200	35,200	20,000
01045	TREASURY		347,159	293,242	322,818	323,728	324,097	-1,279

This page left blank intentionally.

#### MISSION STATEMENT

It is the mission of the Registrar of Voters to protect and promote public trust and confidence by conducting accurate and fair elections. The Registrar is responsible for the integrity of the process. The role demands that our principles must be placed above personal or partisan gain. The task requires strength and wisdom to maintain a vision of impartial elections despite society or legislative changes. It is our goal to educate our poll workers about statutory requirements and provide them with the knowledge necessary to complete all tasks accurately and to the best of their abilities.



### FY 2024-2025 PROPOSED GENERAL FUND BUDGET REGISTRAR OF VOTERS BUDGET DETAIL

#### Patricia Howard / Linda Grace *Registrars*

#### APPROPRIATION SUMMARY

Org#	<b>Object Description</b>					FY 2025	FY25 Mayor
				FY 2024	FY 2025	Mayor	Prop. Vs
		FY 2022	FY 2023	Modified	Requested	Proposed	FY24 Mod.
		Actuals	Actuals	Budget	Budget	Budget	Budget
01050 REGIS	TRAR OF VOTERS						
01	PERSONNEL SERVICES	590,377	589,193	588,822	716,728	651,728	-62,906
02	OTHER PERSONNEL SERV	32,935	32,475	36,650	36,800	36,800	-150
03	FRINGE BENEFITS	133,493	141,003	166,379	121,377	124,370	42,009
04	OPERATIONAL EXPENSES	10,486	55,938	84,424	86,797	86,797	-2,373
05	SPECIAL SERVICES	65,950	67,021	92,428	102,428	92,428	0
		833,241	885,630	968,703	1,064,130	992,123	-23,420

#### PERSONNEL SUMMARY

							FY24	FY25	FY25 Mayor	FY25 Mayor
		FY24	FY25				Modified	Requested	Proposed	Prop. Vs FY24
Org Code	Title	Budget	Budget	VAC.	NEW	UNF.	Budget	Budget	Budget	Mod. Budget
	<b>REGISTRAR OF VOTERS</b>	2.00	2.00	0.00	0.00	0.00	168,666	174,000	174,000	-5,334
	DEPUTY REGISTRAR OF VOTERS	2.00	2.00	0.00	0.00	0.00	127,280	127,280	137,280	-10,000
	CLERICAL ASSISTANT (40 HRS)	1.00	1.00	0.00	0.00	0.00	48,539	42,000	42,000	6,539
01050000	SECRETARIAL ASSISTANT	1.00	1.00	0.00	0.00	0.00	44,337	48,448	48,448	-4,111
REGISTRA	AR OF VOTERS	6.00	6.00	0.00	0.00	0.00	388,822	391,728	401,728	-12,906

#### FY 2024-2025 PROPOSED GENERAL FUND BUDGET REGISTRAR OF VOTERS PROGRAM HIGHLIGHTS

	ACTUAL	ACTUAL	ACTUAL	ACTUAL	6 MONTH	ESTIMATED	ESTIMATED
SERVICE INDICATORS	2019-2020	2020-2021	2021-2022	2022-2023	2023-2024	2023-2024	2024-2025
<b>Election Statistics</b>							
Registered Voters	74,478	77,560	69,335	69,542	70,205	71,000	74,000
Total Voters	16,836	55,551	6,729	20,263	13,923	14,000	21,000
Percentage turnout	22.61%	71.62%	9.71%	29.14%	19.83%	19.72%	28.38%

#### MANDATED SERVICES

The Registrar of Voters is responsible for registering voters and conducting Federal, State, Special and Local elections. The Registrar prepares the published notices of elections and lists of offices for which candidates are to be nominated. It is the Registrars' duty to accept and check the nominating petitions of candidates for office. The Registrar is also required to establish and revise voting precincts, provide for the tabulation of returns on election night and conduct the official canvass of votes cast. The Registrar is also responsible for the following:

- 1. Responsible for conducting hand count of machine read ballots after elections if jurisdiction is subject to audit.
- 2. Responsible for completing and filing audit paperwork with the Secretary of State.
- 3. Able to hire additional officials on Election Day and the day after the election if the need arises.
- 4. Mandated to electronically update voter file with information as to who voted after every election.
- 5. All challenge and provisional ballot supplies which used to be provided by the Town Clerk must now be provided by the Registrar.
- 6. Responsible for determining the number of ballots that will be ordered for use at each polling place (Registrar must now pay for the printing of the ballots).
- 7. Able to determine if two shifts of election officials will be used at an election without legislative body approval.
- 8. Assume the Town Clerk's responsibility for providing polling place supplies to moderators on the day before the election.
- 9. Responsible for training poll workers on following proper procedures, (procedure to accommodate an individual who is at the polls but is unable to enter the polling place, e.g., curb-side voting).
- 10. Responsible for storage of all voted ballots after the election and up until the 14-day lock-down period has expired or the audit is complete. After the 14-day lock-down the Registrar must (a) transmit the absentee ballots for long-term storage and (b) keep all voted ballots used at the polls for long term storage.
- 11. Responsible for providing supplies for a paper ballot election where no voting tabulators are used.
- 12. Responsible for assisting and ensuring that the Head Moderator completes and files the Head Moderator's Return with the Secretary of the State.

#### FY 2024-2025 PROPOSED GENERAL FUND BUDGET REGISTRAR OF VOTERS PROGRAM HIGHLIGHTS

FY 2024 - 2025 SHORT TERM GOALS (To be achieved within one (1) year or less):

- 1. Early voting will begin in April 2024 making it a goal of this department for a smooth and efficient transition by adapting a process to accommodate the registered voters in the City of Bridgeport.
- 2. Staff to complete the necessary training in the new CT voter registration system.
- 3. Process and complete the state mandated NCOA canvass, including the updating of registered voters.
- 4. Continue the filing and updating of all voter registration files.
- 5. Provide the administration with the information required to determine the financial support needed to implement early voting.
- 6. Provide an effective process for the poll workers who will be staffing the polling location for early voting.

FY 2024 - 2025 MEDIUM-TERM GOALS (To be achieved within 1-5 years):

- 1. Conversion of paper registration files to digital format.
- 2. Put together an effective system for the early voting process.
- 3. Master the new Connecticut voter registration system.
- 4. Provide effective training on the new tabulators expected to be provided within this year.

FY 2024 - 2025 LONG-TERM GOALS (To be achieved in greater than 5 years):

1. A successful upgrade of electronic voter registration files.

#### FY 2023 – 2024 GOALS STATUS UPDATE:

- 1. The paper registration files continue to be cleaned up but we have made excellent progress.
- 2. Voter registration files have been updated to reflect the annual canvass.
- 3. Our website has been updated to include many useful tools to our voters, including registering online, checking status of registration and updating of registration files.

## FY 2024-2025 PROPOSED GENERAL FUND BUDGETREGISTRAR OF VOTERSAPPROPRIATION SUPPLEMENT

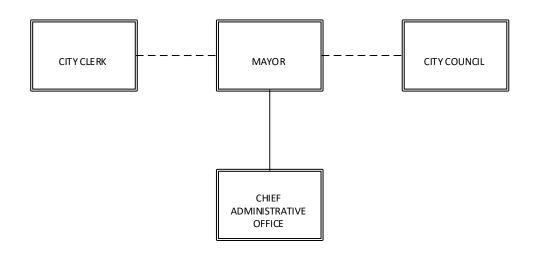
#### APPROPRIATION SUPPLEMENT

							FY 2025	
					FY 2024	FY 2025	Mayor	FY25 Mayor
			FY 2022	FY 2023	Modified	Requested	Proposed	Prop. Vs FY24
Org#	Object#	# Object Description	Actuals	Actuals	Budget	Budget	Budget	Mod. Budget
01050	<b>REGISTRAR O</b>	F VOTERS						
	51000	FULL TIME EARNED PAY	374,092	350,667	388,822	391,728	401,728	-12,906
	51100	PT TEMP/SEASONAL EARNED PA	216,285	238,526	200,000	325,000	250,000	-50,000
01	PERSONNEL S	ERVICES	590,377	589,193	588,822	716,728	651,728	-62,906
	51106	REGULAR STRAIGHT OVERTIME	138	12	8,800	8,800	8,800	0
	51108	REGULAR 1.5 OVERTIME PAY	11,326	10,928	25,000	25,000	25,000	0
	51122	SHIFT 2 - 1.5X OVERTIME	8,032	9,970	0	0	0	0
	51140	LONGEVITY PAY	4,725	2,700	2,850	3,000	3,000	-150
	51156	UNUSED VACATION TIME PAYOU	8,714	8,865	0	0	0	0
02	OTHER PERSO	NNEL SERV	32,935	32,475	36,650	36,800	36,800	-150
	52360	MEDICARE	6,847	6,877	5,142	5,493	5,637	-495
	52385	SOCIAL SECURITY	5,348	7,304	1,763	1,763	1,763	0
	52504	MERF PENSION EMPLOYER CONT	75,391	78,224	88,085	80,484	83,333	4,752
	52917	HEALTH INSURANCE CITY SHARE	45,908	48,598	71,389	33,637	33,637	37,752
03	FRINGE BENEI	FITS	133,493	141,003	166,379	121,377	124,370	42,009
	53050	PROPERTY RENTAL/LEASE	0	0	2,200	2,200	2,200	0
	53605	MEMBERSHIP/REGISTRATION FEES	160	160	550	550	550	0
	53705	ADVERTISING SERVICES	0	0	1,100	1,100	1,100	0
	53750	TRAVEL EXPENSES	253	0	578	1,000	1,000	-423
	53905	EMP TUITION AND/OR TRAVEL REIM	679	1,632	2,100	2,100	2,100	0
	54675	OFFICE SUPPLIES	5,949	5,422	6,050	8,000	8,000	-1,950
	55090	ELECTION EQUIPMENT	1,082	46,361	67,800	67,800	67,800	0
	55155	OFFICE EQUIPMENT RENTAL/LEAS	2,363	2,363	4,047	4,047	4,047	0
04	OPERATIONA	L EXPENSES	10,486	55,938	84,424	86,797	86,797	-2,373
	56170	OTHER MAINTENANCE & REPAIR S	705	1,361	2,428	2,428	2,428	0
	56180	OTHER SERVICES	65,245	65,660	90,000	100,000	90,000	0
05	SPECIAL SERV	ICES	65,950	67,021	92,428	102,428	92,428	0
01050	<b>REGISTRAR O</b>	F VOTERS	833,241	885,630	968,703	1,064,130	992,123	-23,420

This page left blank intentionally.

#### MISSION STATEMENT

The City Clerk's Office preserves and protects official city records and provides a variety of information, services, and support to City Staff, elected officials and the public in a timely, courteous, and responsible manner.



#### Lydia Martinez *City Clerk*

#### **REVENUE SUMMARY**

Not Applicable

#### APPROPRIATION SUMMARY

Org#	<b>Object Description</b>					FY 2025	FY25 Mayor
				FY 2024	FY 2025	Mayor	Prop. Vs
		FY 2022	FY 2023	Modified	Requested	Proposed	FY24 Mod.
		Actuals	Actuals	Budget	Budget	Budget	Budget
01055 CITY C	CLERK						
01	PERSONNEL SERVICES	308,575	312,503	320,943	332,639	332,639	-11,696
02	OTHER PERSONNEL SERV	7,756	9,101	5,850	6,150	6,150	-300
03	FRINGE BENEFITS	118,419	132,285	148,929	136,052	136,730	12,199
04	OPERATIONAL EXPENSES	18,033	21,089	30,434	30,434	30,434	0
05	SPECIAL SERVICES	20,876	24,392	39,340	39,340	39,340	0
		473,660	499,370	545,496	544,615	545,293	203

#### PERSONNEL SUMMARY

							FY24	FY25	FY25 Mayor	FY25 Mayor
		FY24	FY25				Modified	Requested	Proposed	Prop. Vs FY24
Org Code	Title	Budget	Budget	VAC.	NEW	UNF.	Budget	Budget	Budget	Mod. Budget
	CITY CLERK	1.00	1.00	0.00	0.00	0.00	40,868	40,868	40,868	0
	ASSISTANT CITY CLERK	1.00	1.00	0.00	0.00	0.00	101,899	101,899	101,899	0
	TYPIST III (35 HRS)	2.00	2.00	0.00	0.00	0.00	126,150	137,846	137,846	-11,696
01055000	LEGISLATIVE LIAISON	1.00	1.00	0.00	0.00	0.00	52,026	52,026	52,026	0
CITY CLER	K	5.00	5.00	0.00	0.00	0.00	320,943	332,639	332,639	-11,696

#### FY 2024-2025 PROPOSED GENERAL FUND BUDGET

CITY CLERK

# PROGRAM HIGHLIGHTS ACTUAL ACTUAL ACTUAL ACTUAL 6 MONTH ESTIMATED ESTIMATED

	ACTUAL	ACTUAL	ACTUAL	ACTUAL	6 MONTH	ESTIMATED	ESTIMATED
SERVICE INDICATORS	2019-2020	2020-2021	2021-2022	2022-2023	2023-2024	2023-2024	2024-2025
CITY CLERK							
Incoming files processed	188	160	153	136	76	190	200
Finalized/Outgoing files Processed	114	145	141	121	58	170	150
Council/Committee Agendas Processed	224	208	197	194	52	200	230
Council/Committee Minutes Processed	135	143	164	140	33	150	200
INTERDEPARTMENTAL SERVICES							
Requests for records research fulfilled	1,341	1,087	1,165	1,120	719	1,400	1,500
Requests for certifications fulfilled	377	251	105	125	50	150	200
CONSTITUENT SERVICES							
Records research requests pursuant to FOIA	268	410	511	329	276	193	500
Certified record requests	17	13	8	11	1	5	10
Filings/Postings pursuant to FOIA	1,179	1,508	1,426	1,086	618	1,300	1,400
Claims/Summonses/Writs against the City Processed	306	494	401	411	171	400	450

### FY 2024 - 2025 SHORT TERM GOALS (To be achieved within one (1) year or less):

- 1. Continue to work with the City Council to ensure all records as approved by the committees are accurate and information is provided to the City Clerk's Office in a timely manner.
- 2. Ensure all required legal postings, including agendas and minutes, are posted in compliance with state law.
- 3. Continue to enter all City Council & Committee meeting events on the City of Bridgeport's website to keep the public informed. This is an added feature to inform constituents on meetings taking place.

#### FY 2024 - 2025 MEDIUM-TERM GOALS (To be achieved within 1-5 years):

- 1. Continue to provide legislative/administrative support to City Council and City Departments.
- 2. Continue to train staff on the new City's website for uploading and creating.

## FY 2024 - 2025 LONG-TERM GOALS (To be achieved in greater than 5 years):

1. Continue to archive, remove, and purge the City Council records in accordance with the retention schedule and permission provided by the Office of Public Records Administrator.

## FY 2023 – 2024 GOALS STATUS UPDATE:

- 1. Purchase additional filing cabinets to meet State guidelines for storing and archiving records. We are almost at full capacity and need additional cabinets for storing files. (*Completed*).
- 2. Replace the existing agenda organizer inside the City Council Room in the City Clerk's Office. The current organizer doesn't have the capacity to hold bulk copies of agenda items. (*Completed*).
- 3. Implement a form on the City Clerk's page for speakers to fill out electronically and submit to the City Clerk's Office to allow public speakers to sign up and speak online. (*Completed*).
- 4. Upgrade office printers in the main office. (**Ongoing and continuous**).

#### FY 2023 - 2024 ADDITIONAL TARGETED ACCOMPLISHMENTS:

### 1. Ensure a high level of integrity and honesty in the performance of work duties.

Goals	Original target percentage (%) of goals to be completed July - June (2023- 2024).	Actual or Estimated percentage (%) of goals achieved July-June (2023- 2024).	Reason for shortfall/success.
FY 2023-2024 Short-Term (ST)			
Goals (Less than 1 year).			
ST#1	100%	100%	Ongoing and Continuous.
ST#2	100%	100%	Ongoing and Continuous.
FY 2023-2024 Medium-Term (MT) Goals (1-5 Years).			
MT#1	100%	100%	Completed.
MT#2	100%	100%	Completed.

#### CITY CLERK

### FY 2024-2025 PROPOSED GENERAL FUND BUDGET APPROPRIATION SUPPLEMENT

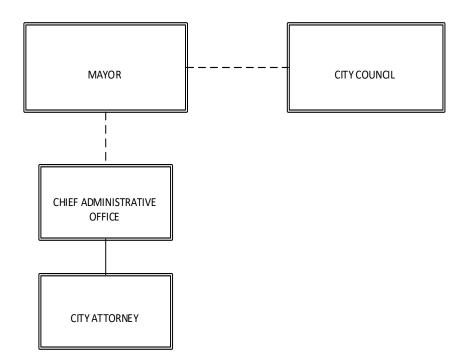
## APPROPRIATION SUPPLEMENT

							FY 2025	
					FY 2024	FY 2025	Mayor	FY25 Mayor
			FY 2022	FY 2023	Modified	Requested	Proposed	Prop. Vs FY24
Org#	Object#	Object Description	Actuals	Actuals	Budget	Budget	Budget	Mod. Budget
01055	CITY CLERK							
	51000	FULL TIME EARNED PAY	308,575	312,503	320,943	332,639	332,639	-11,696
01	PERSONNEL S	ERVICES	308,575	312,503	320,943	332,639	332,639	-11,696
	51140	LONGEVITY PAY	5,250	5,550	5,850	6,150	6,150	-300
	51156	UNUSED VACATION TIME PAYOU	2,506	3,551	0	0	0	0
02	OTHER PERSO	NNEL SERV	7,756	9,101	5,850	6,150	6,150	-300
	52360	MEDICARE	4,421	4,527	4,470	4,639	4,639	-169
	52385	SOCIAL SECURITY	0	0	2,186	2,186	2,186	0
	52504	MERF PENSION EMPLOYER CONT	59,963	69,304	82,875	69,078	69,756	13,119
	52917	HEALTH INSURANCE CITY SHARE	54,036	58,454	59,398	60,149	60,149	-751
03	FRINGE BENER	FITS	118,419	132,285	148,929	136,052	136,730	12,199
	53605	MEMBERSHIP/REGISTRATION FEES	430	340	550	550	550	0
	53705	ADVERTISING SERVICES	5,951	6,472	10,500	10,500	10,500	0
	53750	TRAVEL EXPENSES	2,363	3,583	5,500	5,500	5,500	0
	54675	OFFICE SUPPLIES	4,082	5,020	5,500	5,500	5,500	0
	54700	PUBLICATIONS	0	0	24	24	24	0
	55055	COMPUTER EQUIPMENT	0	0	1,000	1,000	1,000	0
	55150	OFFICE EQUIPMENT	1,717	1,603	2,360	2,360	2,360	0
	55155	OFFICE EQUIPMENT RENTAL/LEAS	3,490	4,072	5,000	5,000	5,000	0
04	OPERATIONAL	L EXPENSES	18,033	21,089	30,434	30,434	30,434	0
	56055	COMPUTER SERVICES	998	998	2,000	2,000	2,000	0
	56085	FOOD SERVICES	270	92	340	340	340	0
	56175	OFFICE EQUIPMENT MAINT SRVCS	0	26	3,000	3,000	3,000	0
	56180	OTHER SERVICES	19,608	23,276	34,000	34,000	34,000	0
05	SPECIAL SERV	CES	20,876	24,392	39,340	39,340	39,340	0
01055	CITY CLERK		473,660	499,370	545,496	544,615	545,293	203

This page left blank intentionally.

#### MISSION STATEMENT

The City Attorney's Office provides legal representation in accordance with the City Charter to the City, its officers and employees, the City Council, and its agencies, boards, commissions, and departments. The Office prosecutes and defends civil actions brought against such parties in any state or federal court or before any administrative body. The Office reviews all legal claims of personal injury, premises liability or property damage against the City, adjusts and investigates those claims and provides the City's defense when necessary. The Office also reviews or drafts all City contracts, delivers legal advice, counsel, and drafting assistance to such parties.



#### Tyisha Toms Manager

#### **REVENUE SUMMARY**

Not Applicable

#### APPROPRIATION SUMMARY

Org#	<b>Object Description</b>					FY 2025	FY25 Mayor
				FY 2024	FY 2025	Mayor	Prop. Vs
		FY 2022	FY 2023	Modified	Requested	Proposed	FY24 Mod.
		Actuals	Actuals	Budget	Budget	Budget	Budget
01060 CITY A	ATTORNEY						
01	PERSONNEL SERVICES	2,181,620	2,236,015	2,391,387	2,510,724	2,510,724	-119,337
02	OTHER PERSONNEL SERV	34,895	31,827	8,925	10,350	10,350	-1,425
03	FRINGE BENEFITS	633,211	724,794	829,148	788,320	792,665	36,483
04	OPERATIONAL EXPENSES	1,400,428	2,224,374	1,537,000	1,537,000	1,542,000	-5,000
05	SPECIAL SERVICES	629,510	677,940	756,000	756,000	756,000	0
		4,879,664	5,894,950	5,522,460	5,602,394	5,611,739	-89,279

#### PERSONNEL SUMMARY

							FY24	FY25	FY25 Mayor	FY25 Mayor
		FY24	FY25				Modified	Requested	Proposed	Prop. Vs FY24
Org Code	Title	Budget	Budget	VAC.	NEW	UNF.	Budget	Budget	Budget	Mod. Budget
	CITY ATTORNEY	1.00	1.00	0.00	0.00	0.00	126,507	152,610	152,610	-26,103
	LEGAL ASSISTANT TO CITY ATTNY	1.00	1.00	1.00	0.00	0.00	71,766	78,421	78,421	-6,655
	COLLECTION AIDE (35 HRS)*	2.00	0.00	0.00	0.00	2.00	102,890	0	0	102,890
	PARALEGAL	5.00	5.00	1.00	0.00	0.00	302,675	325,240	325,240	-22,565
	ASSOCIATE CITY ATTORNEY	10.00	10.00	0.00	0.00	0.00	1,466,299	1,628,450	1,628,450	-162,151
01060000	SECRETARIAL ASSISTANT	1.00	1.00	0.00	0.00	0.00	51,250	56,003	56,003	-4,753
CITY ATTO	ORNEY	20.00	18.00	2.00	0.00	2.00	2,121,387	2,240,724	2,240,724	-119,337

\* The two Collection Aide positions have been transferred to Water Pollution Control Authority (WPCA) in FY25 because all their duties relate to WPCA.

In prior years these two employees were paid from the City Attorney budget and WPCA reimbursed the City the costs associated with their employment in the general fund account # 01010000-45354 (Comptroller Department). The indicated revenue account has been adjusted accordingly in the Comptroller Department revenue account number in FY25 due to the transfer of these two employees to WPCA.

#### FY 2024-2025 PROPOSED GENERAL FUND BUDGET CITY ATTORNEY PROGRAM HIGHLIGHTS

#### FY 2024 - 2025 SHORT TERM GOALS (To be achieved within one (1) year or less):

- 1. Continue to provide ongoing legal representation, advice and counsel to the City of Bridgeport, its officers, employees, the City Council and its committees, and all agencies, boards, commissions, and departments.
- 2. Continue to support major infrastructure projects that the office is partnering on with other departments (i.e., Airport sale/lease/management agreement, WPCA facilities upgrade, and Schools Building Committee construction-SBC). The review of the Airport's future operating structure is an ongoing project. The WPCA has executed a new 10½ year O&M agreement effective January 1, 2024; however, its facilities upgrade work will be ongoing for several decades. The SBC, while having completed many construction projects, is still active with new BOE facility replacements. (MG1, MG2, MG3)
- 3. Continue to reduce the number and dollar amounts of payouts for claims and lawsuits filed against the City, its officers, and employees; and to record in the City Attorney's lawsuit settlement reports those cases with favorable financial outcomes (*aka* disposed of without any payout by the City (i.e., trials resulting in a defendant's verdict, summary judgements entered for the City, withdrawal of actions, etc.).
- 4. Continuing to strategically rely on outside legal counsel when doing so reduces overall net City operating costs and is in the City's best legal and financial interest.
- 5. Continue to proactively review pending caseload in order to maximize outcomes and minimize resource expenditures by determining litigation strategy & tactics, by appropriately determining liability exposure, and by timely securing evidence, experts, and other resources for effective case defense.
- 6. Continue to prioritize the transition of the City's substantive response to Freedom of Information Act (FOIA) requests from the City Attorney's Office to the City departments actually maintaining custody of the requested public records, by providing training and legal support to the various City departments and their respective FOIA liaisons. The purpose of this initiative is to materially reduce the FOIA request backlog and to document the City's demonstrable success in enhancing the City's status as one of the most open and transparent municipal governments in Connecticut. (MG7)
- 7. Continue to provide professional training support at the Bridgeport Police Training Academy to improve uniformed police personnel state-of-the-art public safety service delivery in accordance with new state statutory mandates concerning legal and proper use of justifiable force. (MG3)
- 8. Continue to provide ongoing training and support to the City's Purchasing Department staff, as well as to key departments heads and select employees regarding adherence to the City's procurement ordinance and regulations. (MG1)
- 9. Continue to provide legal support for OPED's economic development initiatives, particularly by revising the contracting approval process and the methodology for delivery of supportive legal documentation. (MG1, MG2, MG3)
- 10. Continue to spearhead with the CT Attorney General's Office litigation to hold corporations financially accountable for the harm to the public from opioid manufacture, distribution, & addiction; and to examine the possibility of expanding that approach to include potential environmental injustice claims. (MG3, MG5)
- 11. Continue to coordinate with the Administration and other governmental agencies innovative use of the City's legal resources to reduce the prevalence in our community of products harmful to the health, welfare, and safety of the public (i.e., tobacco, drugs, firearms, etc.). (MG3)

## FY 2024-2025 PROPOSED GENERAL FUND BUDGET CITY ATTORNEY PROGRAM HIGHLIGHTS

- Reorganize office table of organization as appropriate and amend staff job descriptions and compensation plans as appropriate with the goal of attracting and retaining high-performers. (MG1)
- 13. Revise procedures for processing transactional matters (e.g. property sales, leases, grant applications, service contracts, construction agreements, etc.) to increase operational efficiency. (MG1)
- 14. Coordinate (with the Administration, the City Council, and all impacted City departments) a comprehensive legal review of the current City Charter, in support of a Charter Revision Commission, and submit substantive recommendations and provide legal staff to, such project with the goal of drafting a comprehensive rewrite and modernization of such Charter.
- 15. Provide orientation training and legal support services to the City's newly created Fair Rent Commission and Fair Housing Commission to support the Administration's mission goal of increasing the quality and affordability of the local housing stock. (MG1, MG3, MG4)
- 16. Partner with relevant City departments to develop an FOIA and procurement procedures training program to be used in the new employee onboarding process. (MG1)

#### FY 2024 - 2025 MEDIUM-TERM GOALS (To be achieved within 1-5 years):

- 1. In furtherance of risk management, continue to conduct on-site inspection city-wide to prevent dangerous conditions. (MG3)
- 2. Reorganize and improve the support staff of the Office of the City Attorney to provide enhanced case administration and reporting to maximize litigation outcomes. (MG1)
- 3. Retain a claim adjuster as necessary to review and investigate claims and lawsuits filed against the City (particularly in light of police staffing constraints that challenge their ability to continue to perform civil investigatory services) and to provide necessary insurance adjustment, and risk management services. (MG1)
- 4. Facilitate and manage operational, procurement, personnel and budgetary interactions with Bridgeport Library Board of Directors. (MG1)
- 5. Deliver ongoing legal support to Labor Relations regarding Collective Bargaining interest and grievance arbitrations and other contested labor matters. (MG1)
- 6. Initiate and oversee a comprehensive rewrite of the City's Purchasing Ordinance to streamline its provisions to optimize City procurement practices. (MG1)

#### FY 2023 – 2024 GOALS STATUS UPDATE:

- 1. Provide ongoing legal representation, advice and counsel to the City of Bridgeport, its officers, employees, the City Council and its committees, and all boards and departments. **Continuous.**
- 2. Support major infrastructure projects that the office is partnering with other departments (i.e., Airport sale/lease/management agreement, WPCA facilities upgrade, and Schools Building Committee construction). **Continuous.**
- 3. Reduce the number and dollar amounts of payouts for claims and lawsuits filed against the City, its officers, and employees; and expand the City Attorney's lawsuit settlement reports to include cases disposed of without any payout from the City (i.e., trials with a defendant's verdict, summary judgements entered for the City, withdrawal of actions, etc.). **Continuous.**
- 4. Reduce reliance on outside legal counsel by supplementing in-house personnel capability and resources as a means of reducing overall net City operating costs. *Continuous*.

#### FY 2024-2025 PROPOSED GENERAL FUND BUDGET CITY ATTORNEY PROGRAM HIGHLIGHTS

- 5. Refine pending case review procedures to maximize outcomes and minimize resource expenditures by determining litigation strategy & tactics, by appropriately determining liability exposure, and by timely securing evidence, experts and other requirements for effective case defense. *Completed*.
- 6. Continue to provide training and legal support to the various City departments and their respective FOIA liaisons as the City prioritizes the reduction of its FOIA request backlog through transition to each City department as records keepers being assigned to respond directly to FOIA requests from the public. We will document and report the City's progress in reducing the FOIA backlog for purposes of maintaining our status as the most open and transparent municipal government in Ct. *Continuous.*
- 7. Continue to provide professional training support at the Bridgeport Training Academy to improve uniformed police personnel performance in accordance with the new state statutory mandates concerning use of force. *Continuous.*
- 8. Coordinate a detailed and total legal review of the City Charter in anticipation of the formation of a Charter Revision Commission and the opportunity to submit substantive recommendations to such Commission. *Continuous*.
- 9. Train and support the City's Purchasing Department personnel, as well as key departments heads and select employees regarding the City's procurement ordinance. *Completed.*
- 10. Provide legal support for OPED's initiatives for supporting strategic plans for the reuse of vacant / abandoned properties. *Completed*.
- 11. Continue to spearhead with the CT Attorney General's Office litigation to hold corporations financially accountable for the harm to the public from opioid manufacture, distribution, & addiction. *Continuous*.
- 12. Coordinate with the Administration and other governmental agencies innovative use of the City's legal resources to reduce the prevalence in our community of products harmful to the health, welfare, and safety of the public (i.e., tobacco, drugs, weapons, etc.). **Continuous.**
- 13. In furtherance of risk management, conduct on-site inspection city-wide to prevent dangerous conditions. *Continuous.*
- 14. Continue to reorganize and improve the support staff of the Office of the City Attorney to ensure the ability to provide statistical data and information upon demand to promote open and transparent government; and enhanced case administration and reporting to maximize outcomes. *Continuous.*
- 15. Attending City of Bridgeport Safety Meetings and provide input on safety and liability issues relating to city-owned buildings and properties. *Completed.*
- 16. Facilitate and manage operational, procurement, personnel and budgetary interactions with Bridgeport Library Board of Directors. *Continuous.*
- 17. Deliver legal support to Labor Relations regarding Collective Bargaining matters. *Continuous*.
- 18. Initiate and oversee a comprehensive rewrite of the City's Purchasing Ordinance to streamline its provisions and to ensure it is more user friendly. *Continuous.*

## FY 2024-2025 PROPOSED GENERAL FUND BUDGET CITY ATTORNEY PROGRAM HIGHLIGHTS

Goals	Original target percentage (%) of goals to be completed July - June (2023- 2024).	Actual or Estimated percentage (%) of goals achieved July-June (2023- 2024).	Reason for shortfall/success.
FY 2023-2024 Short-Term (ST)	N/A		
Goals (Less than 1 year).			
ST#1			Continuous Project
ST#2			Continuous Project
ST#3			Continuous Project
ST#4			Continuous Project
ST#5	100%	100%	
ST#6			Continuous Project
ST#9 and #10 All others (ST#7, 8, 11,12)	100%	100%	Continuous Projects
FY 2023-2024 Medium-Term (MT) Goals (1-5 Years).			
MT#1 (aka #13)			Continuous Project
MT#2 (aka #14)			Continuous Project
MT#3 (aka #15)	100%	100%	
MT#4 (aka #16)			Continuous Project
MT#5 (aka #17			Continuous Project
MT#6 (aka #18)			Continuous Project

## FY 2024-2025 PROPOSED GENERAL FUND BUDGETCITY ATTORNEYAPPROPRIATION SUPPLEMENT

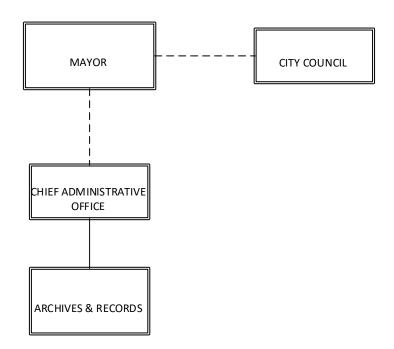
### APPROPRIATION SUPPLEMENT

							FY 2025	
					FY 2024	FY 2025	Mayor	FY25 Mayor
			FY 2022	FY 2023	Modified	Requested	Proposed	Prop. Vs FY24
Org#	Object	# Object Description	Actuals	Actuals	Budget	Budget	Budget	Mod. Budget
01060	CITY ATTORN	EY						
	51000	FULL TIME EARNED PAY	1,928,127	2,028,535	2,121,387	2,240,724	2,240,724	-119,337
	51099	CONTRACTED SALARIES	253,493	207,480	270,000	270,000	270,000	0
01	PERSONNEL S	ERVICES	2,181,620	2,236,015	2,391,387	2,510,724	2,510,724	-119,337
	51106	REGULAR STRAIGHT OVERTIME	1,291	0	0	0	0	0
	51108	REGULAR 1.5 OVERTIME PAY	135	0	0	0	0	0
	51140	LONGEVITY PAY	12,581	8,550	8,925	10,350	10,350	-1,425
	51156	UNUSED VACATION TIME PAYOU	20,888	23,277	0	0	0	0
02	OTHER PERSO	NNEL SERV	34,895	31,827	8,925	10,350	10,350	-1,425
	52360	MEDICARE	27,442	29,351	28,683	30,412	30,412	-1,729
	52385	SOCIAL SECURITY	3,953	12,497	6,776	11,747	11,747	-4,971
	52504	MERF PENSION EMPLOYER CONT	358,233	374,368	522,049	443,005	447,350	74,699
	52917	HEALTH INSURANCE CITY SHARE	243,583	308,577	271,641	303,156	303,156	-31,515
03	FRINGE BENE	FITS	633,211	724,794	829,148	788,320	792,665	36,483
	53005	PERSONAL PROPERTY CLAIMS AWARD	83,545	73,342	125,000	125,000	125,000	0
	53010	PERSONAL PROPERTY CLAIMS ATTY	1,198,505	2,008,607	1,250,000	1,250,000	1,250,000	0
	53605	MEMBERSHIP/REGISTRATION FEES	4,038	4,675	5,000	5,000	5,000	0
	53610	TRAINING SERVICES	0	0	1,000	1,000	1,000	0
	53905	EMP TUITION AND/OR TRAVEL REIM	2,037	4,456	7,000	7,000	7,000	0
	54675	OFFICE SUPPLIES	15,230	17,458	17,000	17,000	17,000	0
	54700	PUBLICATIONS	0	584	2,000	2,000	2,000	0
	54705	SUBSCRIPTIONS	57,107	75,147	85,000	85,000	90,000	-5,000
	55155	OFFICE EQUIPMENT RENTAL/LEAS	39,967	40,105	45,000	45,000	45,000	0
04	OPERATIONA	L EXPENSES	1,400,428	2,224,374	1,537,000	1,537,000	1,542,000	-5,000
	56130	LEGAL SERVICES	508,372	577,776	600,000	600,000	600,000	0
	56131	LITIGATION SERVICES	120,166	98,099	150,000	150,000	150,000	0
	56175	OFFICE EQUIPMENT MAINT SRVCS	972	2,065	5,000	5,000	5,000	0
	56180	OTHER SERVICES	0	0	1,000	1,000	1,000	0
05	SPECIAL SERV		629,510	677,940	756,000	756,000	756,000	0
04000	<b>CITY ATTORN</b>	FY	4,879,664	5,894,950	5,522,460	5,602,394	5,611,739	-89,279

This page left blank intentionally.

#### MISSION STATEMENT

This department directs the orderly and systematic maintenance, preservation, and disposition of the records of the City of Bridgeport in compliance with State and Federal laws. It operates a record center for the storage of non-current records, and an archive for the City's permanent and historical documents. The program encourages the efficient, economical organization and retrieval of information. The manager assists other departments in solving records and filing problems and arranges for the destruction of obsolete materials.



#### Vacant Manager

#### REVENUE SUMMARY

Not Applicable

### APPROPRIATION SUMMARY

Org#	<b>Object Description</b>					FY 2025	FY25 Mayor
				FY 2024	FY 2025	Mayor	Prop. Vs
		FY 2022	FY 2023	Modified	Requested	Proposed	FY24 Mod.
		Actuals	Actuals	Budget	Budget	Budget	Budget
01065 ARCH	IVES						
04	OPERATIONAL EXPENSES	5,800	2,898	5,800	5,800	5,800	0
05	SPECIAL SERVICES	8,768	4,824	71,527	10,300	73,047	-1,520
		14,568	7,722	77,327	16,100	78,847	-1,520

#### PERSONNEL SUMMARY

Not Applicable

	ACTUAL	ACTUAL	ACTUAL	ACTUAL	6 MONTH	ESTIMATED	ESTIMATED
SERVICE INDICATORS	2019-2020	2020-2021	2021-2022	2022-2023	2023-2024	2023-2024	2024-2025
ARCHIVES AND RECORDS CENTER							
Full box	250	100	60	10	5	10	10
Original	275	270	180	130	95	130	130
Folder	130	80	45	0	0	0	0
Microcopy	75	50	48	30	0	0	0
Photocopy	280	300	210	180	90	180	180
Other Expenses	200	200	200	200	200	200	200
Total Requests	1,210	1,200	743	550	250	500	500
BOXES				1100	640	1020	1020
Received	150	150	75	90	125	130	130
Destroyed	200	0	110	50	4,166	4,300	125
Total Boxes as of end of period	16,911	17,061	17,026	17,066	12,895	13,025	13,025
Total internal requests	60	35	5	15	58	100	100
Total requests by the public	2	1	0	2	3	5	5

#### FY 2024-2025 PROPOSED GENERAL FUND BUDGET ARCHIVES & RECORDS PROGRAM HIGHLIGHTS

FY 2024 - 2025 SHORT TERM GOALS (To be achieved within one (1) year or less):

- 1. Ongoing update of Record Center database. (MG1.)
- 2. Ongoing records' purge as retention period is legally satisfied. (MG1,6.)
- 3. Study of software transfer in consultation with city's IT Director. (MG1.)

FY 2024 - 2025 MEDIUM-TERM GOALS (To be achieved within 1-5 years):

- 1. Ongoing reorganization of Record Center storage space.
- 2. Continue to archive departments' in-active records.

FY 2024 - 2025 LONG-TERM GOALS (To be achieved in greater than 5 years):

- 1. Develop a written-procedural process for Records Center operation. (MG1.)
- 2. Inventory center's departmental archival map inventory. MG1.)

#### FY 2023 – 2024 GOALS STATUS UPDATE:

- 1. Reorganize Record Center storage space. Ongoing.
- 2. Study of software transfer in consultation with city's IT Director. Scheduled for January 2024.
- 3. Develop a written procedural process for Records Center. *Ongoing.*

#### FY 2023 – 2024 ADDITIONAL TARGETED ACCOMPLISHMENTS:

- 1. Proposal to restore City's Historical records was completed and presented to administration.
- 2. Management of Center on a part-time work schedule.
- 3. Provides Notary Services to the public.

## FY 2024-2025 PROPOSED GENERAL FUND BUDGET ARCHIVES & RECORDS APPROPRIATION SUPPLEMENT

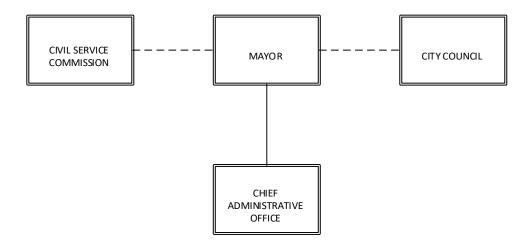
Goals	Original target percentage (%) of goals to be completed July - June (2023-2024).	Actual or Estimated percentage (%) of goals achieved July- June (2023- 2024).	Reason for shortfall/success.
FY 2023-2024 Short-Term			
(ST) Goals (Less than 1 year).			
ST#1	100%	100%	Dedication to the Center.
ST#2	100%	100%	Dedication to the Center.
FY 2023-2024 Medium-Term			
(MT) Goals (1-5 Years).			
MT#1	50%	50%	Dedication to Records Department.
MT#2	100%	100%	Dedication to Records Department.
FY 2023-2024 Long-Term (LT)			
Goals (Greater than 5 years).			
LT#1	100%	100%	Plan submitted to administration.
LT#2	50%	25%	Time-restraints.

### APPROPRIATION SUPPLEMENT

							FY 2025	
					FY 2024	FY 2025	Mayor	FY25 Mayor
			FY 2022	FY 2023	Modified	Requested	Proposed	Prop. Vs FY24
Org#	Object#	Object Description	Actuals	Actuals	Budget	Budget	Budget	Mod. Budget
01065	ARCHIVES							
	53710	OTHER COMMUNICATION SERVICES	2,000	1,405	2,000	2,000	2,000	0
	54660	LIBRARY SUPPLIES	500	500	500	500	500	0
	54675	OFFICE SUPPLIES	1,500	993	1,500	1,500	1,500	0
	55150	OFFICE EQUIPMENT	1,800	0	1,800	1,800	1,800	0
04	OPERATIONAL	EXPENSES	5,800	2,898	5,800	5,800	5,800	0
	56055	COMPUTER SERVICES	1,658	-1,500	62,547	1,800	64,547	-2,000
	56175	OFFICE EQUIPMENT MAINT SRVCS	2,635	0	2,500	2,500	2,500	0
	56210	RECYCLING SERVICES	4,475	6,324	6,480	6,000	6,000	480
05	SPECIAL SERVI	CES	8,768	4,824	71,527	10,300	73,047	-1,520
01065	ARCHIVES		14,568	7,722	77,327	16,100	78,847	-1,520

#### MISSION STATEMENT

As prescribed by City Charter and through strategic partnerships, the Office of the Civil Service Commission serves as the central personnel office for the City of Bridgeport by providing services to the public and to government employees. These services include the administration of Municipal Charter Chapter 17, the oversight of City payroll, the processing of City employee participation in the Bridgeport Connecticut Municipal Employee Retirement System plan and providing timely entry level and promotional merit-based examinations for hiring within the classified service. The Civil Service Office strives to attract, develop, and retain a high performing, inclusive and diverse workforce and fosters a healthy, safe, and productive work environment for employees, departments, and the public to maximize individual potential, expand organizational capacity and position the City of Bridgeport as an employer of choice. We endeavor to honor our commitment to conducting business in a manner that promotes integrity, fairness, respect, honesty, and trust.



## FY 2024-2025 PROPOSED GENERAL FUND BUDGET CIVIL SERVICE BUDGET DETAIL

#### Eric Amado Manager

#### **REVENUE SUMMARY**

Org#	Object Description			FY 2024		FY 2025	FY25 Mayor
-		FY 2022	FY 2023	Modified	FY 2025	Mayor	Prop. Vs FY24
		Actuals	Actuals	Budget	Requested	Proposed	Mod. Budget
01070 CIVIL SE	RVICE						
41538	COPIES	15	80	100	100	100	0
41547	RESIDENTAPPLICATION/ADMINISTRA	0	0	2,100	2,100	2,100	0
41548	NON-RESIDENTAPPLICATION/ADMINI	100,900	14,730	5,000	5,000	5,000	0
01070 CIVIL SE	ERVICE	100,915	14,810	7,200	7,200	7,200	0

#### APPROPRIATION SUMMARY

Org#	<b>Object Description</b>					FY 2025	FY25 Mayor
				FY 2024	FY 2025	Mayor	Prop. Vs
		FY 2022	FY 2023	Modified	Requested	Proposed	FY24 Mod.
		Actuals	Actuals	Budget	Budget	Budget	Budget
01070 CIVIL	SERVICE						
01	PERSONNEL SERVICES	564,923	636,548	621,144	632,298	632,298	-11,154
02	OTHER PERSONNEL SERV	26,360	82,765	73,075	73,300	73,300	-225
03	FRINGE BENEFITS	300,195	294,849	322,074	343,456	344,726	-22,652
04	OPERATIONAL EXPENSES	51,036	44,184	50,777	67,177	91,177	-40,400
05	SPECIAL SERVICES	396,806	431,478	438,587	468,587	468,587	-30,000
		1,339,319	1,489,824	1,505,657	1,584,818	1,610,088	-104,431

#### PERSONNEL SUMMARY

							FY24	FY25	FY25 Mayor	FY25 Mayor
		FY24	FY25				Modified	Requested	Proposed	Prop. Vs FY24
Org Code	Title	Budget	Budget	VAC.	NEW	UNF.	Budget	Budget	Budget	Mod. Budget
	ADMINISTRATIVE ASSISTANT	1.00	1.00	0.00	0.00	0.00	91,899	91,899	91,899	0
	RETIREMENT ADMINISTRATOR	1.00	1.00	0.00	0.00	0.00	72,165	71,210	71,210	955
	CLERICAL ASSISTANT	1.00	1.00	0.00	0.00	0.00	42,575	46,523	46,523	-3,948
	PERSONNEL ASSISTANT I	1.00	1.00	0.00	0.00	0.00	72,545	79,272	79,272	-6,727
	ASSISTANT PERSONNEL DIRECTOR*	0.00	1.00	0.00	1.00	0.00	0	100,846	100,846	-100,846
	PERSONNEL EXAMINER (40 HRS)*	1.00	0.00	0.00	0.00	1.00	87,517	0	0	87,517
	PERSONNEL TRAINEE	1.00	1.00	0.00	0.00	0.00	54,012	59,020	59,020	-5,008
	PERSONNEL DIRECTOR	1.00	1.00	0.00	0.00	0.00	146,772	146,772	146,772	0
01070000	CLERICAL/DATA CLERK	1.00	1.00	0.00	0.00	0.00	53,659	36,756	36,756	16,903
CIVIL SERV	/ICE	8.00	8.00	0.00	1.00	1.00	621,144	632,298	632,298	-11,154

\* The Personnel Examiner position has been reclassified into the Assistant Personnel Director position in FY25 based on increased duties and better department operational efficiency.

CITY OF BRIDGEPORT, CONNECTICUT

### FY 2024-2025 PROPOSED GENERAL FUND BUDGET CIVIL SERVICE PROGRAM HIGHLIGHTS

	ACTUAL	ACTUAL	ACTUAL	ACTUAL	6 MONTH	ESTIMATED	ESTIMATED
SERVICE INDICATORS	2019-2020	2020-2021	2021-2022	2022-2023	2023-2024	2023-2024	2024-2025
CIVIL SERVICE							
Retirement Processing MERS and Plan A	850	1945	2500	2,100	1,100	2,200	2,600
Library candidates processed	3	3	18	20	10	35	50
Candidates tested for positions	800	700	1,000	1,100	350	1,100	800
Positions & Classifications Administered							
Clerical, Admin, Supervisory & Technical Applications	2,000	2,010	2,200	2,300	1,100	2,300	2,500
Seasonal, Crossing Guard & Custodial Applications	2,500	2,000	2,100	2,150	700	2,200	2,200
Total Applications Processed/Administered	4,500	4,010	4,300	4,450	1,800	4,500	4,700

## FY 2024 - 2025 SHORT TERM GOALS (To be achieved within one (1) year or less):

- 1. Submit revision proposals for chapter 17 of the City's charter for consideration to assist in charter language updates which conform to modern personnel practices and procedures.
- 2. Collaborate with the City Attorney's office to submit revisions to the Civil Service Commission for consideration to revise the Rules of the Civil Service Commission, to streamline and modernize Civil Service policies, processes, and procedures.
- 3. Review and administer Connecticut Municipal Employee Retirement System changes enacted by State of Connecticut legislative body.
- 4. Successfully and safely conduct an entry level Police Officer examination.
- 5. Continuous recruitment and hire of lateral ("certified") Police Officers.
- 6. Successfully and safely conduct a Police Lieutenant examination.
- 7. Successfully and safely conduct a Public Safety Telecommunicator examination.
- 8. Successfully and safely conduct a Firefighter examination.
- 9. Successfully and safely conduct a Custodian IV examination.
- 10. Procure "green" products and office supplies whenever possible.

#### FY 2024 - 2025 MEDIUM-TERM GOALS (To be achieved within 1-5 years):

- 1. Successfully and safely conduct a Police Detective examination.
- 2. Successfully and safely conduct Fire Chief examination.
- 3. Successfully and safely conduct Fire Equipment Mechanic Examination.
- 4. Successfully and safely conduct Public Safety Supervisor examination.
- 5. Successfully and safely conduct Tax Assessor examination.
- 6. Successfully and safely conduct a Police Lieutenant examination, contingent on police staffing study results.
- 7. Continue to assist the Administration's efforts to expand second chance hiring where legally allowed and appropriate.
- 8. Reduce the number of provisional employees by holding exams and using the structured oral interview process before a panel of assessors.
- 9. Establish a Civil Service Center for entry level and promotional examinations, interviews, and training sessions, which will eliminate the need to rent outside space or infringe on other departments' space for our frequent use.

#### FY 2024-2025 PROPOSED GENERAL FUND BUDGET CIVIL SERVICE PROGRAM HIGHLIGHTS

FY 2024 - 2025 LONG-TERM GOALS (To be achieved in greater than 5 years):

- 1. Creation of grass roots workforce development program by collaborating with local community organizations, Bridgeport Board of Education, Bridgeport Youth Service Bureau, etc.
- 2. Continue the successful use of traditional and non-traditional testing services to comply with the Administration's diversity and demographic goals.
- 3. Continue to successfully restructure competitive and non-competitive positions throughout the City.
- 4. Succession planning and promotions from within.
- 5. Ongoing review and modernization of Civil Service Rules, as well as office policies and procedures.

#### FY 2023 – 2024 GOALS STATUS UPDATE:

- 1. Established and initiated the recruitment/hiring into the position of lateral ("certified") Police Officer.
- 2. Successfully and safely conducted an entry-level Police Officer examination.
- 3. Successfully and safely conducted 2 Public Safety Telecommunicator examinations.
- 4. Successfully and safely conducted non-competitive Assistant Chief of Police examination.
- 5. Successfully and safely conducted a Fire Lieutenant examination.
- 6. Successfully and safely conducted Deputy Fire Chief examination.
- 7. Successfully and safely conducted Fire Inspector examination.
- 8. Successfully and safely conducted Purchasing Agent examination.

#### FY 2023 - 2024 ADDITIONAL TARGETED ACCOMPLISHMENTS:

- 1. Fully executed the establishment and adoption of lateral ("certified") Police Officer position. Bridgeport now recruits and hires lateral Police Officers for the first time in City history.
- 2. Hired a class of 20 Police Officer recruits for the Bridgeport Police Training Academy (October 2023).
- 3. Hired a class of 18 Firefighter recruits for the Bridgeport Fire Training Academy (September 2023).
- 4. Hired a class of 6 Public Safety Telecommunicators for the Emergency Communications Center (March 2024).

Goals	Original target percentage (%) of goals to be completed July - June (2023- 2024).	Actual or Estimated percentage (%) of goals achieved July-June (2023- 2024).	Reason for shortfall/success.			
FY 2023-2024 Short-Term (ST)						
Goals (Less than 1 year).						
ST#1	100%	100%	Administered entry-level Police Officer examination.			
CT#2	100%	100%				
ST#2	100%	100%	Administered Public Safety			
			Telecommunicator examination.			
ST#3	50% 0%		Fire Chief examination not administered			
			due to other staffing commitments.			

## FY 2024-2025 PROPOSED GENERAL FUND BUDGET CIVIL SERVICE PROGRAM HIGHLIGHTS

ST#4	100%	25%	In-progress. Fire Deputy Chief examination not administered due to need to conduct full job analysis and job description re-write.
ST#5	100%	100%	Administered non-competitive Assistant Chief of Police examination.
ST #6	100%	100%	Civil Service Commission transitioned to digital document platform.
ST #7	100%	100%	Continuous.
<u>FY 2023-2024 Medium-Term</u> (MT) Goals (1-5 Years).			
MT#1	100%	25%	Plan to administer Fire Inspector examination in 2024.
MT#2	100%	100%	Administered Fire Lieutenant examination.
MT#3	100%	0%	No examination needed. Vacancy was eliminated in FY 23 -24.
MT#4	50%	25%	Plan to administer Police Sergeant examination 2024.
MT#5	25%	0%	Plan to administer Police Detective examination 2024/2025 contingent upon Police Staffing Study.
MT#6	100%	100%	Administered Civilian Detention Officer examination.
MT#7	100%	25%	Plan to administer Custodian IV examination 2024.
MT#8	100%	100%	Continuous.
MT#9	100%	100%	Continuous.
MT#10	100%	100%	Adoption of lateral ("certified") Police Officers complete.
MT#11	50%	25%	On-going collaboration with Public Facilities Construction office.
FY 2023-2024 Long-Term (LT)			
Goals (Greater than 5 years).			
LT#1	100%	100%	Continuous.
LT#2	100%	100%	On-going collaboration with City officials and administration.
LT#3	100%	100%	On-going collaboration with City officials and administration.
LT#4	50%	50%	On-going collaboration with City officials and administration.

## CIVIL SERVICE

## FY 2024-2025 PROPOSED GENERAL FUND BUDGET CE APPROPRIATION SUPPLEMENT

## APPROPRIATION SUPPLEMENT

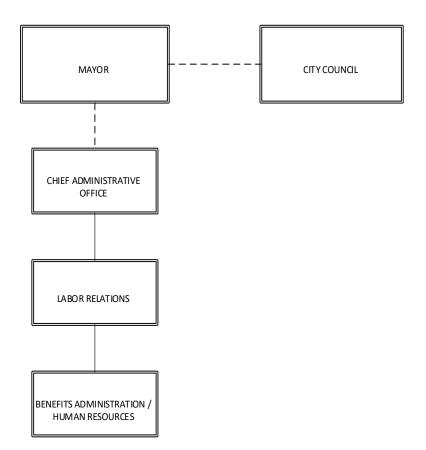
							FY 2025	
					FY 2024	FY 2025	Mayor	FY25 Mayor
			FY 2022	FY 2023	Modified	Requested	Proposed	Prop. Vs FY24
Org#	Object#	Object Description	Actuals	Actuals	Budget	Budget	Budget	Mod. Budget
01070	CIVIL SERVICE							
	51000	FULL TIME EARNED PAY	564,923	636,548	621,144	632,298	632,298	-11,154
01	PERSONNEL S	ERVICES	564,923	636,548	621,144	632,298	632,298	-11,154
	51108	REGULAR 1.5 OVERTIME PAY	3,192	1,355	0	0	0	0
	51140	LONGEVITY PAY	2,625	2,850	3,075	3,300	3,300	-225
	51146	PROCTOR PAY	11,750	69,604	70,000	70,000	70,000	0
	51156	UNUSED VACATION TIME PAYOU	8,793	8,956	0	0	0	0
02	OTHER PERSO	NNEL SERV	26,360	82,765	73,075	73,300	73,300	-225
	52360	MEDICARE	7,846	8,807	8,063	8,094	8,094	-31
	52385	SOCIAL SECURITY	1,577	508	3,495	0	0	3,495
	52504	MERF PENSION EMPLOYER CONT	103,948	137,488	158,302	129,599	130,869	27,433
	52917	HEALTH INSURANCE CITY SHARE	186,824	148,047	152,214	205,763	205,763	-53,549
03	FRINGE BENER	FITS	300,195	294,849	322,074	343,456	344,726	-22,652
	53050	PROPERTY RENTAL/LEASE	3,789	7,560	6,000	16,000	16,000	-10,000
	53605	MEMBERSHIP/REGISTRATION FEES	0	167	400	400	400	0
	53705	ADVERTISING SERVICES	41,111	27,774	28,600	35,000	35,000	-6,400
	53905	EMP TUITION AND/OR TRAVEL REIM	0	83	461	461	461	0
	54560	COMMUNICATION SUPPLIES	0	0	1,000	1,000	1,000	0
	54640	HARDWARE/TOOLS	0	0	3,200	3,200	3,200	0
	54675	OFFICE SUPPLIES	3,481	3,231	4,000	4,000	4,000	0
	54700	PUBLICATIONS	20	0	100	100	100	0
	54725	POSTAGE	0	0	16	16	16	0
	55155	OFFICE EQUIPMENT RENTAL/LEAS	2,635	4,873	6,000	6,000	6,000	0
	55530	OFFICE FURNITURE	0	497	1,000	1,000	25,000	-24,000
04	OPERATIONAL	EXPENSES	51,036	44,184	50,777	67,177	91,177	-40,400
	56085	FOOD SERVICES	4,268	7,459	7,500	7,500	7,500	C
	56110	FINANCIAL SERVICES	0	0	87	87	87	C
	56155	MEDICAL SERVICES	159,862	155,374	160,000	175,000	175,000	-15,000
	56165	MANAGEMENT SERVICES	223,569	234,746	235,000	250,000	250,000	-15,000
	56175	OFFICE EQUIPMENT MAINT SRVCS	1,917	2,475	4,000	4,000	4,000	C
	56180	OTHER SERVICES	7,190	30,434	31,000	31,000	31,000	C
	59015	PRINTING SERVICES	0	990	1,000	1,000	1,000	C
05	SPECIAL SERV	CES	396,806	431,478	438,587	468,587	468,587	-30,000
01070	CIVIL SERVICE		1,339,319	1,489,824	1,505,657	1,584,818	1,610,088	-104,431

## GENERAL GOVERNMENT DIVISIONS BENEFITS ADMINISTRATION/HUMAN RESOURCES

### MISSION STATEMENT

The office of **Benefits Administration** manages the Health Benefits, Workers Compensation, and Safety Programs for employees, retirees, and dependents of the City. These benefits are negotiated in the Collective Bargaining agreements. Our primary objective is to provide quality service and competitive benefits to our employees, retirees, and their dependents. This helps to improve their health and overall well-being while maximizing the cost-effectiveness for the City taxpayers.

The office of **Human Resources** serves to maintain productivity and teamwork by building positive city morale; recruit, select, train, and retain a high performing and diverse workforce; provide planning in areas of employee development and training; provide value-added benefits for our employees; develop and implement policies; develop systems to ensure standard rules and practices while maintaining compliance with State and Federal laws and regulations.



#### FY 2024-2025 PROPOSED GENERAL FUND BUDGET BENEFITS/HUMAN RESOURCES BUDGET DETAIL

#### Monquencelo Miles/Sandra Ferreira Managers

#### **REVENUE SUMMARY**

Not applicable.

#### APPROPRIATION SUMMARY

Org#		<b>Object Description</b>					FY 2025	FY25 Mayor
					FY 2024	FY 2025	Mayor	Prop. Vs
			FY 2022	FY 2023	Modified	Requested	Proposed	FY24 Mod.
_			Actuals	Actuals	Budget	Budget	Budget	Budget
01075 B	BENEFI	T ADMINISTRATION/HR						
	01	PERSONNEL SERVICES	699,145	797,863	845,719	904,489	904,489	-58,770
	02	OTHER PERSONNEL SERV	22,885	22,305	11,625	12,000	12,000	-375
	03	FRINGE BENEFITS	18,517,863	19,110,968	20,428,685	20,439,706	21,091,011	-662,326
	04	OPERATIONAL EXPENSES	7,490	7,857	11,950	11,950	11,950	0
	05	SPECIAL SERVICES	101,376	104,879	97,750	97,750	97,750	0
			19,348,757	20,043,872	21,395,729	21,465,895	22,117,200	-721,471
01080 E	MPLO	YEE & ORGNZTNL DVLPMN	Г					
	04	OPERATIONAL EXPENSES	2,700	48,633	50,000	90,000	70,000	-20,000
	05	SPECIAL SERVICES	0	1,277	3,500	3,500	3,500	0
			2,700	49,911	53,500	93,500	73,500	-20,000

#### PERSONNEL SUMMARY

							FY24	FY25	FY25 Mayor	FY25 Mayor
		FY24	FY25				Modified	Requested	Proposed	Prop. Vs FY24
Org Code	Title	Budget	Budget	VAC.	NEW	UNF.	Budget	Budget	Budget	Mod. Budge
	BENEFITS MANAGER	1.00	1.00	0.00	0.00	0.00	110,991	110,991	110,991	(
	PAYROLL CLERK II	2.00	2.00	0.00	0.00	0.00	162,587	177,662	177,662	-15,075
	ADMINISTRATIVE ASSISTANT	1.00	1.00	0.00	0.00	0.00	49,225	53,789	53,789	-4,564
	CLERK I (35 HOURS)	0.00	1.00	0.00	1.00	0.00	0	41,150	41,150	-41,150
	HUMAN RESOURCES MANAGER	1.00	1.00	0.00	0.00	0.00	107,034	110,991	110,991	-3,957
	CLERK A - PART TIME ( 2 POSITIONS)	1.00	1.00	0.00	0.00	0.00	35,568	35,568	35,568	(
	CLERK A	1.00	0.00	0.00	0.00	1.00	30,490	0	0	30,490
	BENEFITS COORDINATOR	1.00	1.00	1.00	0.00	0.00	65,344	71,403	71,403	-6,059
	HUMAN RESOURCES GENERALIST	1.00	1.00	0.00	0.00	0.00	73,343	77,809	77,809	-4,466
	HUMAN RESOURCES COORDINATOR	1.00	1.00	1.00	0.00	0.00	41,965	40,807	40,807	1,158
	EMPLOYEE BENEFITS COORDINATOR	1.00	1.00	0.00	0.00	0.00	78,704	86,002	86,002	-7,298
01075000	SENIOR PAYROLL ADMINISTRATOR	1.00	1.00	0.00	0.00	0.00	90,468	98,317	98,317	-7,849
BENEFITS	ADMINISTRATION/HUMAN RESOURCE	12.00	12.00	2.00	1.00	1.00	845,719	904,489	904,489	-58,770

## FY 2024-2025 PROPOSED GENERAL FUND BUDGET BENEFITS/HUMAN RESOURCES PROGRAM HIGHLIGHTS

	ACTUAL	ACTUAL	ACTUAL	ACTUAL	6 MONTH	ESTIMATED	ESTIMATED
SERVICE INDICATORS	2019-2020	2020-2021	2021-2022	2022-2023	2023-2024	2023-2024	2024-2025
BENEFITS OFFICE							
Number of plans managed	18	17	17	17	17	17	17
Annual Expenditure City and BOE, Active & Retired, Group & WC	\$127,543,209	\$145,798,761	\$132,656,255	\$124,353,982	\$59,419,514	\$118,839,026	\$128,346,148
Annual Expenditure City and BOE, Active & Retired, Group Only	\$122,800,160	\$127,720,518	\$123,485,690	\$117,540,151	\$54,982,553	\$109,965,106	\$118,762,314
Annual Expenditure City and BOE, Active & Retired, WC Only	\$7,229,244	\$6,346,489	\$9,160,565	\$6,813,831	\$4,436,961	\$8,873,922	\$9,406,357
Annual group benefit expenses for City & BOE Employees Only	\$82,022,410	\$68,658,525	\$68,830,594	\$71,704,752	\$31,196,984	\$62,393,968	\$66,137,606
Number of City and BOE Employees under administration	3,222	3,223	3,434	3,698	3,868	3,893	3,933
Annual benefit cost per active employee	\$25,732	\$31,377	\$29,967	\$28,998	\$31,066	\$31,066	\$32,619
Annual group benefit expenses for Non-Medicare retired employ	\$25,031,708	\$23,954,293	\$27,141,770	\$17,468,428	\$12,324,809	\$24,649,618	\$24,882,099
Annual benefit cost per Medicare-eligible retired employee	\$5,360	\$4,835	\$5,355	\$2,789	\$2,789	\$4,109	\$4,794
Annual benefit cost per non-Medicare retired employee	\$30,089	\$31,872	\$34,184	\$35,428	\$37,148	\$37,148	\$39,005
Medicare-Eligible Retirees	2,511	2,483	2,442	2,422	2,403	2,459	2,516
Non-Medicare Eligible Retirees	1,000	761	943	936	956	985	1,025
Retirees Receiving Medicare-B reimbursements	836	922	954	916	634	938	964
Retiree Drug Subsidy Payments Received	\$183,000	\$112,479	\$26,914	\$30,415	\$0	\$0	\$0
Employer Group Waiver Plan Subsidy	\$5,373,373	\$4,331,328	\$4,344,317	\$3,375,738	\$1,659,627	\$3,275,306	\$2,525,306
Worker's Compensation Open Claims: start of year	335	324	349	367	339	372	377
Worker's Compensation Open Claims: end of year	328	350	367	339	333	373	393
WC Indemnity claims active at start of year	242	260	267	290	288	292	292
WC Indemnity claims filed (new)	123	145	121	122	69	126	141
WC Indemnity claims active at year end	262	275	287	288	267	299	311
WC Medical claims active at start of year	93	64	82	77	51	79	68
WC Medical claims filed (new)	333	270	356	279	176	272	180
WC Medical claims active at year end	66	75	80	51	66	73	81
WC Indemnity payments	\$3,711,796	\$3,914,894	\$4,058,098	\$3,593,268	\$859,012	\$1,718,024	\$1,855,466
WC Medical payments	\$3,134,448	\$2,816,593	\$2,474,537	\$2,584,224	\$1,458,583	\$2,917,166	\$3,150,539
H & H Medical claims active at start of year	33	33	34	25	24	26	28
H&H Medical claims filed (new)	3	9	1	3	0	2	5
H&H Medical claims active at year end	30	32	24	24	23	25	38
H&H Indemnity claims active at start of year	186	197	185	174	166	168	171
H&H Indemnity claims filed (new)	6	3	1	0	1	3	5
H&H Indemnity claims active at year end	196	186	175	166	163	165	170
Heart & Hypertension Payments	\$2,883,624	\$2,971,865	\$2,627,930	\$2,685,539	\$1,310,353	\$2,620,706	\$2,830,362

# CITY OF BRIDGEPORT, CONNECTICUT

## FY 2024-2025 PROPOSED GENERAL FUND BUDGET BENEFITS/HUMAN RESOURCES PROGRAM HIGHLIGHTS

	ACTUAL	ACTUAL	ACTUAL	ACTUAL	6 MONTH	ESTIMATED	ESTIMATED
SERVICE INDICATORS	2019-2020	2020-2021	2021-2022	2022-2023	2023-2024	2023-2024	2024-2025
HUMAN RESOURCES OFFICE							
FMLA Family Medical Leave	36	38	70	75	40	50	50
ADA American with Disabilities	6	6	13	10	3	5	5
LOA Leave of Absence	5	8	20	8	5	10	10
COVID Pay (FFCRA & Relief Programs)	13	36	0	0	0	0	0
Telework Applications (COVID-19 Period Mar 20 - Jun 21) Employee Development Training, Sexual Harrassment, EAP Wellness	157	18	0	0	0	0	0
Webinars & Orientation	16	18	25	180	50	200	200
457 Deferred Compensation Activity	94	105	200	250	100	250	250
On-Boarding Employees (Non-uniformed & Seasonal) Off-Boarding Employees - Exit Interviews (All Employees)(Resignations, Terminations, Retirements & End of	121	606	690	740	300	750	750
Assignment)	98	403	520	515	527	625	625
Policy Administration	4	7	5	0	0	3	3
EEO Workforce Reporting (Quarterly, Monthly & Annual)	15	15	18	18	10	20	20
Public Service Loan Forgiveness (PSLF) Application	0	0	6	40	15	50	50

FY 2024 - 2025 SHORT TERM GOALS (To be achieved within one (1) year or less):

## **Benefits Administration**

## Health Benefits for Active Employees & Pre-Medicare Retirees

- 1. Issue an RFP to hire a Health Benefits Consultant who will work with City/BOE Benefits, Labor/Management, and Union participation to draft health benefits plan options and facilitate the RFP process.
- 2. Complete the RFP process for a Short-Term and Long-Term Disability Carrier.
- 3. Reviving the Employee Wellness Program creates a healthier and happier workplace that promotes healthy choices, activities, and behaviors that support our mental and physical well-being and a more productive future. Rewarding and incentivizing participation is key to a successful Wellness program. (MG1, MG3)

### **Medicare Retiree Benefits**

- 1. Complete the RFP process for the following Medicare Retiree coverage.
  - a. Medicare Broker.
  - b. Medicare Medical Benefits Carrier.
  - c. Medicare Prescription Benefit Carrier.
    - i. The current Medicare contracts have two one-year extensions, however, due to upcoming Centers for Medicare and Medicaid Services (CMS) changes in 2025 specifically the prescription coverage copayment, out of pocket maximums and subsidy/rebate reimbursements, we must lock in a rate before the changes go into effect.

## **Workers Compensation Benefits**

1. Complete the RFP for the Workers' Compensation Carrier (TPA)

#### Human Resources

- Increase employee development training and learning opportunities with access to a wealth of courses, wellness programs and other tools to close the skill gap of our employees. To boost our customer service skills to better serve the public, constituents, and internal customers (coworkers). (MG1, MG3)
- 2. Issue RFP/Q for an Employee Assistance Program (EAP) Services. The current contract term agreement will expire July 30, 2024.
- 3. Implement an online Learning Management System (LMS) that will administer, document, track, report and automate the delivery of unlimited number of educational courses, training courses, learning and development programs to employees. Continue to partner with various corporate training companies, local universities, and our EAP provider to provide employee development, continuing education, wellness workshops to create annual training schedule. (MG1)
- Increase our efforts of communication by creating essential tools such as operating procedural manuals and policies to better support communications throughout City leaders and employees. (MG1)
- 5. Reinstate our Total Quality Management (TQM) committee to work together to scope, develop and implement employee initiatives and employee recognition programs. Enhance the Employee Morale Committee's efforts by collaborating with City Department Heads and City Administration to maintain, motivate, support, and build positive morale for employees; develop employee incentives that will build confidence and encouragement for work performance and to create a healthy work balance.
- 6. Develop and propose an "Appraisal of Performance" program that will provide ongoing feedback to employees and managers in keeping the lines of communication open while allowing employees an opportunity for improvement and or advancement. Develop and implement a "360 Review" to gather feedback from employee's subordinates, peers, and supervisor, as well as a self-evaluation by the employee.
- Improve employee retention to improve employee turnover. With CMERS reforms effective July 2025, the vast amount of vacancies of critical positions can cost the city money and our focus to keep top talent is important.

## FY 2024 - 2025 MEDIUM-TERM GOALS (To be achieved within 1-5 years):

### **Benefits Administration**

 Continue to work with ITS to build out the Retiree Benefits database to automate the new hire Health Benefits enrollment process in the Munis HRIS (Human Resources Information System) Software and Management systems.

#### Human Resources

- 1. Prepare an awareness Fragrance-Free Zone program throughout City buildings.
- Continue to add and offer value-added voluntary and fringe benefits to employees at no cost. Items such as Retirement account options, Education Reduction and Employee discounts. This will aid in building employee retention and perks and in recruitment efforts. (MG3)

# FY 2024-2025 PROPOSED GENERAL FUND BUDGETBENEFITS/HUMAN RESOURCESPROGRAM HIGHLIGHTS

- 3. Continue to update and modernize municipal policies and procedures at the direction of Labor Relations and the City Attorney's Office to ensure we meet Federal and State guidelines and fulfill our duties as mandated by Municipal charter. (MG1)
- 4. Continue to collaborate with department heads to conduct job analysis, job description updates and development and more, as needed.
- 5. Implement and release a digital Human Resources notification system for on and off boarding employees through our VEOCI platform <u>HR Notification System</u> for efficient workflow and communication.
- 6. In collaboration with the ITS department, build an internal platform *(intranet)* on Microsoft Teams to host all employee resources, forms, and information.
- 7. Continue to enhance the Employee Morale Committee's efforts by collaborating more with City Department Heads and City Administration to develop a more stable environment; maintain, motivate, support, and build positive morale for employees; develop employee incentives that will build confidence and encouragement for work performance and create a healthy work balance.

## FY 2024 - 2025 LONG-TERM GOALS (To be achieved in greater than 5 years):

- 1. Create and implement an internal employee advancement career plan.
- 2. Work-Life balance -- Propose options that promote organizational flexibility.
- 3. Be voted "Best Place to Work For" in Bridgeport, Connecticut.
- 4. Work with outside entities that offer benefits to create a healthy workplace.

## FY 2023 – 2024 GOALS STATUS UPDATE:

### **Benefits Administration**

- 1. **RFP** completed and Dental Plan Carrier selected as of 9/1/2023.
- 2. Market Rate Analysis was completed, and RFP is being released 2/2024 for completion for 8/1/2024 effective date.
- 3. **RFP Completed and New Vision Carrier selected as of 1/1/2024.**

### Human Resources

- 1. *RFP/Q for an Employee Assistance Program for EAP services is complete.*
- 2. MUNIS Recruiting, Applicant tracking, and on-boarding modules are 80% built.
- 3. Reinstated employee and supervisor training and development.
- 4. Audited internal processes and tracking system for employee leave programs.

## FY 2023 - 2024 ADDITIONAL TARGETED ACCOMPLISHMENTS:

### **Benefits Administration**

1. HEP penalties are still being collected from employees and retirees who are non-compliant with the Health Enhancement Program. The Partnership Plan has revised the requirements for 2024 which removed and or extended some requirements allowing for fewer annual appointments.

### Human Resources

1. Partnered with ITS and Civil Service to implement MUNIS (HRIS) Human Resources Information system, an automotive HR/Benefits software & management software, that will reduce the administrative burden and increase the HR/Benefit/Payroll departments' effectiveness. In the final build stages to go live.

# FY 2024-2025 PROPOSED GENERAL FUND BUDGETBENEFITS/HUMAN RESOURCESPROGRAM HIGHLIGHTS

- 2. Analyzed turnover reports to recommend effective employee retention strategies.
- 3. Added offer value-added voluntary and fringe benefits to employees at no cost. Items such as Retirement account options, Education Reduction and Employee discounts. This aids in building employee retention and perks.
- 4. Increased training efforts with education and wellness training and other tools to close the skill gap of our employees. Successfully completed city-wide employee training to boost our customer service skill level to better serve the public, constituents, and internal customers (co-workers).
- 5. Put forth efforts in being a municipal leader in workforce diversity, inclusion, and acceptance. We Increased outreach efforts to attract, develop, and retain diverse talent pools and heighten the cultural competencies of city leadership and workforce.
- 6. HR has assisted with hiring approximately one hundred and twenty (120) non-competitive vacant classifications, not including seasonal hiring.
- 7. Collaborated with department heads and collective bargaining units to conduct job analysis, job description updates and development and more, as needed.
- 8. Reinstated an Internship Program and placed students within city departments to assist with operations workload where students gain exposure to government setting and experience.
- 9. Remain as a centralized support and engagement with City of Bridgeport departments with employee matters, enforce policies and procedures. Continue to engage with all employees regarding leave benefits.

Goals	Original target percentage (%) of goals to be completed July - June (2023- 2024).	Actual or Estimated percentage (%) of goals achieved July- June (2023- 2024).	Reason for shortfall/success.
FY 2023-2024 Short-Term (ST)			
Goals (Less than 1 year). Benefits Administration			
	100	70	
ST #1	100	70	Ongoing – staff shortage.
ST #2	100	70	Ongoing – staff shortage.
ST #3	100	40	Ongoing – staff shortage.
ST #4	100	50	Ongoing – The benefits division will be built after the HR/Payroll divisions.
ST#5	100	40	Ongoing – staff shortage.
Human Resources			
ST#1	100	100	Ongoing goal projection and achievement.
ST#2	100	100	Ongoing goal projection and achievement.
ST#3	85	85	Worked with ITS to research and identify vendor that will provide an online Learning Management System (LMS).
ST#4	75	95	Identified HRIS software and in final build stages to go live.
ST#5	50	50	A list has been developed and shared with the Mayor's Office. This initiative will be processed through TQM (Total Quality Management).

## FY 2024-2025 PROPOSED GENERAL FUND BUDGET BENEFITS/HUMAN RESOURCES PROGRAM HIGHLIGHTS

,			
ST#6	100	50	Awareness program has been proposed. Pending policy approval from Labor Relations.
ST#7	95	95	Ongoing goal projection and achievement.
FY 2023-2024 Medium-Term (MT) Goals (1-5 Years).			
MT#1	95	50	Bid proposed is drafted for review and submission.
MT#2	0	50	Proposals are being developed for review and consideration.
MT#3	100	100	Ongoing goal projection and achievement.
MT#4	100	100	Ongoing goal projection and achievement.
MT#5	50	50	Modernized various internal procedurals and operations.
MT#6	75	75	Ongoing goal projection and achievement.
MT#7	50	75	Ongoing goal projection and achievement. Working with CBA's daily.

#### FY 2024-2025 PROPOSED GENERAL FUND BUDGET **BENEFITS/HUMAN RESOURCES** APPROPRIATION SUPPLEMENT

#### APPROPRIATION SUPPLEMENT

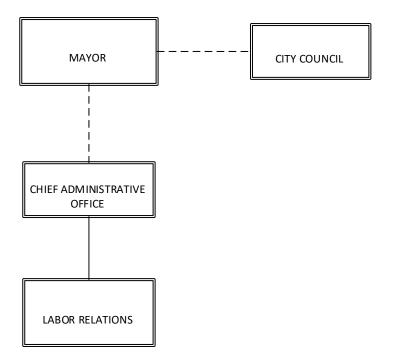
1 PERS 12 OTH 13 FRIN	51000 SONNEL S 51140 51156 HER PERSO 52008 52024 52129 52166 52258 52260 52262 52270 52286 52360 52385 52504 52888 52891 52892 52899 52916 52917	INISTRATION /HR FULL TIME EARNED PAY	Actuals 699,145 699,145 10,725 12,160 22,885 10,000 4,000 6,700 80,000 165,200 130,000 260,000 41,000 75,000 10,607 1,526 130,016 11,729,245 1,300,000 4,300,000 69,400 55,000	1,100,000 4,000,000 75,000	Budget 845,719 845,719 11,625 0 11,625 10,500 25,585 7,000 55,000 170,155 110,000 250,000 41,000 75,000 11,539 3,110 200,670 13,500,437 1,250,000 4,425,000 75,000	Budget 904,489 904,489 12,000 0 12,000 10,500 25,585 7,000 55,000 170,155 110,000 250,000 41,000 75,000 11,609 11,896 132,479 13,500,437 1,250,000 4,425,000 75,000	904,489 904,489 12,000 0 12,000 10,500 25,585 7,000 55,000 170,155 110,000 250,000 41,000 75,000 11,609 11,896 133,784 14,150,437 1,250,000 4,425,000	Add. Budget
1 PERS 12 OTH 13 FRIN	51000 SONNEL S 51140 51156 HER PERSO 52008 52024 52129 52166 52258 52260 52262 52270 52286 52360 52385 52504 52888 52891 52892 52899 52916 52917	FULL TIME EARNED PAY ERVICES LONGEVITY PAY UNUSED VACATION TIME PAYOU NNEL SERV DENTAL HMO - COBRA/RETIREE DENTAL PPO - COBRA/RETIREE VISION CLMS-CITY RETIREES CLMS DNTL- CITY RETIREES STATE OF CT ANNUAL ASMT FEE CT 2ND INJURY FUND ASSESSM WORKERS' COMP ADM FEE WORKERS' COMP MED - GEN GO MEDICARE SOCIAL SECURITY MERF PENSION EMPLOYER CONT CT PARTNERSHIP CITY RETIREES MEDICAL MEDICARE RETIREES F/P MEDICAL MEDICARE CSG ASO FEES:MEDICAL MEDICARE CSG EMPLOYEE ASSISTANCE PROGRAM	699,145 10,725 12,160 22,885 10,000 4,000 6,700 80,000 165,200 130,000 41,000 75,000 10,607 1,526 130,016 11,729,245 1,300,000 4,300,000 69,400 55,000	797,863 11,175 11,130 22,305 10,500 25,585 7,000 82,400 178,450 139,000 275,000 41,000 75,000 12,113 1,495 170,476 12,735,437 1,100,000 4,000,000 75,000	845,719 11,625 0 11,625 10,500 25,585 7,000 55,000 170,155 110,000 250,000 41,000 75,000 11,539 3,110 200,670 13,500,437 1,250,000 4,425,000	904,489 12,000 0 12,000 25,585 7,000 55,000 170,155 110,000 250,000 41,000 75,000 11,609 11,896 132,479 13,500,437 1,250,000 4,425,000	904,489 12,000 12,000 10,500 25,585 7,000 55,000 170,155 110,000 250,000 41,000 75,000 11,609 11,896 133,784 14,150,437 1,250,000 4,425,000	-58,770 -375 0 -375 0 0 0 0 0 0 0 0 0 0 0 0 0 0 0 0 0 0 0
)2 OTH	RSONNEL S 51140 51156 HER PERSO 52008 52008 52008 52129 52166 52258 52260 52262 52270 52286 52260 52286 52360 52385 52504 52385 52504 52888 52891 52892 52899 52916 52917	ERVICES LONGEVITY PAY UNUSED VACATION TIME PAYOU NNEL SERV DENTAL HMO - COBRA/RETIREE DENTAL PPO - COBRA/RETIREE VISION CLMS-CITY RETIREES CLMS DNTL- CITY RETIREES STATE OF CT ANNUAL ASMT FEE CT 2ND INJURY FUND ASSESSM WORKERS' COMP ADM FEE WORKERS' COMP ADM FEE WORKERS' COMP MED - GEN GO MEDICARE SOCIAL SECURITY MERF PENSION EMPLOYER CONT CT PARTNERSHIP CITY RETIREES MEDICAL MEDICARE RETIREES F/P MEDICAL MEDICARE CSG ASO FEES:MEDICAL MEDICARE CSG EMPLOYEE ASSISTANCE PROGRAM	699,145 10,725 12,160 22,885 10,000 4,000 6,700 80,000 165,200 130,000 41,000 75,000 10,607 1,526 130,016 11,729,245 1,300,000 4,300,000 69,400 55,000	797,863 11,175 11,130 22,305 10,500 25,585 7,000 82,400 178,450 139,000 275,000 41,000 75,000 12,113 1,495 170,476 12,735,437 1,100,000 4,000,000 75,000	845,719 11,625 0 11,625 10,500 25,585 7,000 55,000 170,155 110,000 250,000 41,000 75,000 11,539 3,110 200,670 13,500,437 1,250,000 4,425,000	904,489 12,000 0 12,000 25,585 7,000 55,000 170,155 110,000 250,000 41,000 75,000 11,609 11,896 132,479 13,500,437 1,250,000 4,425,000	904,489 12,000 12,000 10,500 25,585 7,000 55,000 170,155 110,000 250,000 41,000 75,000 11,609 11,896 133,784 14,150,437 1,250,000 4,425,000	-58,770 -375 0 -375 0 0 0 0 0 0 0 0 0 0 0 0 0 0 0 0 0 0 0
)2 OTH	51140 51156 HER PERSO 52024 52129 52166 52258 52260 52262 52270 52286 52360 52385 52504 52385 52504 52888 52891 52891 52892 52899 52916 52917	LONGEVITY PAY UNUSED VACATION TIME PAYOU NNEL SERV DENTAL HMO - COBRA/RETIREE DENTAL PPO - COBRA/RETIREE VISION CLMS-CITY RETIREES CLMS DNTL- CITY RETIREES STATE OF CT ANNUAL ASMT FEE CT 2ND INJURY FUND ASSESSM WORKERS' COMP ADM FEE WORKERS' COMP INDM - GEN G WORKERS' COMP MED - GEN GO MEDICARE SOCIAL SECURITY MERF PENSION EMPLOYER CONT CT PARTNERSHIP CITY RETIREES MEDICAL MEDICARE RETIREES F/P MEDICAL MEDICARE CSG ASO FEES:MEDICAL MEDICARE CSG EMPLOYEE ASSISTANCE PROGRAM	10,725 12,160 22,885 10,000 4,000 6,700 80,000 165,200 130,000 260,000 41,000 75,000 10,607 1,526 130,016 11,729,245 1,300,000 4,300,000 69,400 55,000	11,175 11,130 22,305 10,500 25,585 7,000 82,400 178,450 139,000 275,000 41,000 75,000 12,113 1,495 170,476 12,735,437 1,100,000 4,000,000 75,000	11,625 0 11,625 10,500 25,585 7,000 55,000 170,155 110,000 250,000 41,000 75,000 11,539 3,110 200,670 13,500,437 1,250,000 4,425,000	12,000 0 12,000 25,585 7,000 55,000 170,155 110,000 250,000 41,000 75,000 11,609 11,896 132,479 13,500,437 1,250,000 4,425,000	12,000 0 12,000 25,585 7,000 55,000 170,155 110,000 250,000 41,000 75,000 11,609 11,896 133,784 14,150,437 1,250,000 4,425,000	-375 0 -375 0 0 0 0 0 0 0 0 0 0 0 0 0 0 -70 -8,786 66,886 -650,000 0 0
)3 FRIN	51156 HER PERSO 52008 52129 52166 52258 52260 52262 52270 52286 52360 52385 52360 52385 52504 52888 52891 52892 52899 52916 52917	UNUSED VACATION TIME PAYOU NNEL SERV DENTAL HMO - COBRA/RETIREE DENTAL PPO - COBRA/RETIREE VISION CLMS-CITY RETIREES CLMS DNTL- CITY RETIREES STATE OF CT ANNUAL ASMT FEE CT 2ND INJURY FUND ASSESSM WORKERS' COMP ADM FEE WORKERS' COMP INDM - GEN G WORKERS' COMP MED - GEN GO MEDICARE SOCIAL SECURITY MERF PENSION EMPLOYER CONT CT PARTNERSHIP CITY RETIREES MEDICAL MEDICARE RETIREES F/P MEDICAL MEDICARE CSG ASO FEES:MEDICAL MEDICARE CSG EMPLOYEE ASSISTANCE PROGRAM	12,160 22,885 10,000 4,000 6,700 80,000 165,200 130,000 260,000 41,000 75,000 10,607 1,526 130,016 11,729,245 1,300,000 4,300,000 69,400 55,000	11,130 22,305 10,500 25,585 7,000 82,400 178,450 139,000 275,000 41,000 75,000 12,113 1,495 170,476 12,735,437 1,100,000 4,000,000 75,000	0 11,625 10,500 25,585 7,000 55,000 170,155 110,000 250,000 41,000 75,000 11,539 3,110 200,670 13,500,437 1,250,000 4,425,000	0 12,000 25,585 7,000 55,000 170,155 110,000 250,000 41,000 75,000 11,609 11,896 132,479 13,500,437 1,250,000 4,425,000	0 12,000 25,585 7,000 55,000 170,155 110,000 250,000 41,000 75,000 11,609 11,896 133,784 14,150,437 1,250,000 4,425,000	0 -375 0 0 0 0 0 0 0 0 0 0 0 0 0 0 -70 -8,786 66,886 -650,000 0 0
13 FRIN	HER PERSO 52008 52024 52129 52166 52258 52260 52262 52270 52286 52360 52385 52504 52385 52504 52888 52891 52892 52899 52916 52917	NNEL SERV DENTAL HMO - COBRA/RETIREE DENTAL PPO - COBRA/RETIREE VISION CLMS-CITY RETIREES CLMS DNTL- CITY RETIREES STATE OF CT ANNUAL ASMT FEE CT 2ND INJURY FUND ASSESSM WORKERS' COMP ADM FEE WORKERS' COMP INDM - GEN G WORKERS' COMP MED - GEN GO MEDICARE SOCIAL SECURITY MERF PENSION EMPLOYER CONT CT PARTNERSHIP CITY RETIREES MEDICAL MEDICARE RETIREES F/P MEDICAL MEDICARE CSG ASO FEES:MEDICAL MEDICARE CSG EMPLOYEE ASSISTANCE PROGRAM	22,885 10,000 4,000 6,700 80,000 165,200 130,000 260,000 41,000 75,000 10,607 1,526 130,016 11,729,245 1,300,000 4,300,000 69,400 55,000	22,305 10,500 25,585 7,000 82,400 178,450 139,000 275,000 41,000 12,113 1,495 170,476 12,735,437 1,100,000 4,000,000 75,000	11,625 10,500 25,585 7,000 55,000 170,155 110,000 250,000 41,000 75,000 11,539 3,110 200,670 13,500,437 1,250,000 4,425,000	12,000 10,500 25,585 7,000 55,000 170,155 110,000 250,000 41,000 75,000 11,609 11,896 132,479 13,500,437 1,250,000 4,425,000	12,000 10,500 25,585 7,000 55,000 170,155 110,000 250,000 41,000 75,000 11,609 11,896 133,784 14,150,437 1,250,000 4,425,000	-375 0 0 0 0 0 0 0 0 0 0 -70 -8,786 66,886 -650,000 0 0
13 FRIN	52008 52024 52129 52166 52258 52260 52262 52270 52286 52360 52385 52504 52888 52891 52892 52899 52916 52917	DENTAL HMO - COBRA/RETIREE DENTAL PPO - COBRA/RETIREE VISION CLMS-CITY RETIREES CLMS DNTL- CITY RETIREES STATE OF CT ANNUAL ASMT FEE CT 2ND INJURY FUND ASSESSM WORKERS' COMP ADM FEE WORKERS' COMP INDM - GEN G WORKERS' COMP MED - GEN GO MEDICARE SOCIAL SECURITY MERF PENSION EMPLOYER CONT CT PARTNERSHIP CITY RETIREES MEDICAL MEDICARE RETIREES F/P MEDICAL MEDICARE CSG ASO FEES:MEDICAL MEDICARE CSG EMPLOYEE ASSISTANCE PROGRAM	10,000 4,000 6,700 80,000 165,200 130,000 41,000 75,000 10,607 1,526 130,016 11,729,245 1,300,000 4,300,000 69,400 55,000	10,500 25,585 7,000 82,400 178,450 139,000 275,000 41,000 12,113 1,495 170,476 12,735,437 1,100,000 4,000,000 75,000	10,500 25,585 7,000 55,000 170,155 110,000 250,000 41,000 75,000 11,539 3,110 200,670 13,500,437 1,250,000 4,425,000	10,500 25,585 7,000 55,000 170,155 110,000 250,000 41,000 75,000 11,609 11,896 132,479 13,500,437 1,250,000 4,425,000	10,500 25,585 7,000 55,000 170,155 110,000 250,000 41,000 75,000 11,609 11,896 133,784 14,150,437 1,250,000 4,425,000	0 0 0 0 0 0 0 -70 -8,786 66,886 -650,000 0 0
	52024 52129 52166 52258 52260 52262 52270 52286 52380 52385 52504 52888 52891 52892 52899 52916 52917	DENTAL PPO - COBRA/RETIREE VISION CLMS-CITY RETIREES CLMS DNTL- CITY RETIREES STATE OF CT ANNUAL ASMT FEE CT 2ND INJURY FUND ASSESSM WORKERS' COMP ADM FEE WORKERS' COMP INDM - GEN G WORKERS' COMP MED - GEN GO MEDICARE SOCIAL SECURITY MERF PENSION EMPLOYER CONT CT PARTNERSHIP CITY RETIREES MEDICAL MEDICARE RETIREES F/P MEDICAL MEDICARE CSG ASO FEES:MEDICAL MEDICARE CSG EMPLOYEE ASSISTANCE PROGRAM	4,000 6,700 80,000 165,200 130,000 260,000 41,000 75,000 10,607 1,526 130,016 11,729,245 1,300,000 4,300,000 69,400 55,000	25,585 7,000 82,400 178,450 139,000 275,000 41,000 12,113 1,495 170,476 12,735,437 1,100,000 4,000,000 75,000	25,585 7,000 55,000 170,155 110,000 250,000 41,000 75,000 11,539 3,110 200,670 13,500,437 1,250,000 4,425,000	25,585 7,000 55,000 170,155 110,000 250,000 41,000 75,000 11,609 11,896 132,479 13,500,437 1,250,000 4,425,000	25,585 7,000 55,000 170,155 110,000 250,000 41,000 75,000 11,609 11,896 133,784 14,150,437 1,250,000 4,425,000	0 0 0 0 0 0 0 -70 -8,786 66,886 -650,000 0 0
	52129 52166 52258 52260 52262 52270 52286 52360 52385 52504 52888 52891 52891 52892 52899 52916 52917	VISION CLMS-CITY RETIREES CLMS DNTL- CITY RETIREES STATE OF CT ANNUAL ASMT FEE CT 2ND INJURY FUND ASSESSM WORKERS' COMP ADM FEE WORKERS' COMP INDM - GEN G WORKERS' COMP INDM - GEN G WORKERS' COMP MED - GEN GO MEDICARE SOCIAL SECURITY MERF PENSION EMPLOYER CONT CT PARTNERSHIP CITY RETIREES MEDICAL MEDICARE RETIREES F/P MEDICAL MEDICARE CSG ASO FEES:MEDICAL MEDICARE CSG EMPLOYEE ASSISTANCE PROGRAM	6,700 80,000 165,200 130,000 260,000 41,000 75,000 10,607 1,526 130,016 11,729,245 1,300,000 4,300,000 69,400 55,000	7,000 82,400 178,450 139,000 275,000 41,000 12,113 1,495 170,476 12,735,437 1,100,000 4,000,000 75,000	7,000 55,000 170,155 110,000 250,000 41,000 75,000 11,539 3,110 200,670 13,500,437 1,250,000 4,425,000	7,000 55,000 170,155 110,000 250,000 41,000 11,609 11,896 132,479 13,500,437 1,250,000 4,425,000	7,000 55,000 170,155 110,000 250,000 41,000 75,000 11,609 11,896 133,784 14,150,437 1,250,000 4,425,000	0 0 0 0 0 0 -70 -8,786 66,886 -650,000 0 0
	52166 52258 52260 52270 52286 52360 52385 52504 52888 52891 52891 52892 52899 52916 52917	CLMS DNTL- CITY RETIREES STATE OF CT ANNUAL ASMT FEE CT 2ND INJURY FUND ASSESSM WORKERS' COMP ADM FEE WORKERS' COMP INDM - GEN G WORKERS' COMP MED - GEN GO MEDICARE SOCIAL SECURITY MERF PENSION EMPLOYER CONT CT PARTNERSHIP CITY RETIREES MEDICAL MEDICARE RETIREES F/P MEDICAL MEDICARE CSG ASO FEES:MEDICAL MEDICARE CSG EMPLOYEE ASSISTANCE PROGRAM	80,000 165,200 130,000 260,000 41,000 75,000 10,607 1,526 130,016 11,729,245 1,300,000 4,300,000 69,400 55,000	82,400 178,450 139,000 275,000 41,000 75,000 12,113 1,495 170,476 12,735,437 1,100,000 4,000,000 75,000	55,000 170,155 110,000 250,000 41,000 75,000 11,539 3,110 200,670 13,500,437 1,250,000 4,425,000	55,000 170,155 110,000 250,000 41,000 75,000 11,609 11,896 132,479 13,500,437 1,250,000 4,425,000	55,000 170,155 110,000 250,000 41,000 75,000 11,609 11,896 133,784 14,150,437 1,250,000 4,425,000	0 0 0 0 -70 -8,786 66,886 -650,000 0 0
	52258 52260 52262 52270 52380 52385 52504 52888 52891 52892 52899 52916 52917	STATE OF CT ANNUAL ASMT FEE CT 2ND INJURY FUND ASSESSM WORKERS' COMP ADM FEE WORKERS' COMP INDM - GEN G WORKERS' COMP MED - GEN GO MEDICARE SOCIAL SECURITY MERF PENSION EMPLOYER CONT CT PARTNERSHIP CITY RETIREES MEDICAL MEDICARE RETIREES F/P MEDICAL MEDICARE CSG ASO FEES:MEDICAL MEDICARE CSG EMPLOYEE ASSISTANCE PROGRAM	165,200 130,000 260,000 41,000 75,000 10,607 1,526 130,016 11,729,245 1,300,000 4,300,000 69,400 55,000	178,450 139,000 275,000 41,000 75,000 12,113 1,495 170,476 12,735,437 1,100,000 4,000,000 75,000	170,155 110,000 250,000 41,000 75,000 11,539 3,110 200,670 13,500,437 1,250,000 4,425,000	170,155 110,000 250,000 41,000 75,000 11,609 11,896 132,479 13,500,437 1,250,000 4,425,000	170,155 110,000 250,000 41,000 75,000 11,609 11,896 133,784 14,150,437 1,250,000 4,425,000	0 0 0 -70 -8,786 66,886 -650,000 0 0
	52260 52262 52270 52286 52360 52385 52504 52888 52891 52892 52899 52916 52917	CT 2ND INJURY FUND ASSESSM WORKERS' COMP ADM FEE WORKERS' COMP INDM - GEN G WORKERS' COMP MED - GEN GO MEDICARE SOCIAL SECURITY MERF PENSION EMPLOYER CONT CT PARTNERSHIP CITY RETIREES MEDICAL MEDICARE RETIREES F/P MEDICAL MEDICARE CSG ASO FEES:MEDICAL MEDICARE CSG EMPLOYEE ASSISTANCE PROGRAM	130,000 260,000 41,000 75,000 10,607 1,526 130,016 11,729,245 1,300,000 4,300,000 69,400 55,000	139,000 275,000 41,000 75,000 12,113 1,495 170,476 12,735,437 1,100,000 4,000,000 75,000	110,000 250,000 41,000 75,000 11,539 3,110 200,670 13,500,437 1,250,000 4,425,000	110,000 250,000 41,000 75,000 11,609 11,896 132,479 13,500,437 1,250,000 4,425,000	110,000 250,000 41,000 75,000 11,609 11,896 133,784 14,150,437 1,250,000 4,425,000	0 0 -70 -8,786 66,886 -650,000 0 0
	52262 52270 52286 52360 52385 52504 52888 52891 52892 52899 52916 52917	WORKERS' COMP ADM FEE WORKERS' COMP INDM - GEN G WORKERS' COMP MED - GEN GO MEDICARE SOCIAL SECURITY MERF PENSION EMPLOYER CONT CT PARTNERSHIP CITY RETIREES MEDICAL MEDICARE RETIREES F/P MEDICAL MEDICARE CSG ASO FEES:MEDICAL MEDICARE CSG EMPLOYEE ASSISTANCE PROGRAM	260,000 41,000 75,000 10,607 1,526 130,016 11,729,245 1,300,000 4,300,000 69,400 55,000	275,000 41,000 75,000 12,113 1,495 170,476 12,735,437 1,100,000 4,000,000 75,000	250,000 41,000 75,000 11,539 3,110 200,670 13,500,437 1,250,000 4,425,000	250,000 41,000 75,000 11,609 11,896 132,479 13,500,437 1,250,000 4,425,000	250,000 41,000 75,000 11,609 11,896 133,784 14,150,437 1,250,000 4,425,000	0 -70 -8,786 66,886 -650,000 0 0
	52270 52286 52360 52385 52504 52888 52891 52892 52899 52916 52917	WORKERS' COMP MED - GEN GO MEDICARE SOCIAL SECURITY MERF PENSION EMPLOYER CONT CT PARTNERSHIP CITY RETIREES MEDICAL MEDICARE RETIREES F/P MEDICAL MEDICARE CSG ASO FEES:MEDICAL MEDICARE CSG EMPLOYEE ASSISTANCE PROGRAM	41,000 75,000 10,607 1,526 130,016 11,729,245 1,300,000 4,300,000 69,400 55,000	41,000 75,000 12,113 1,495 170,476 12,735,437 1,100,000 4,000,000 75,000	41,000 75,000 11,539 3,110 200,670 13,500,437 1,250,000 4,425,000	41,000 75,000 11,609 11,896 132,479 13,500,437 1,250,000 4,425,000	41,000 75,000 11,609 11,896 133,784 14,150,437 1,250,000 4,425,000	0 -70 -8,786 66,886 -650,000 0 0
	52286 52360 52385 52504 52888 52891 52892 52899 52916 52917	WORKERS' COMP MED - GEN GO MEDICARE SOCIAL SECURITY MERF PENSION EMPLOYER CONT CT PARTNERSHIP CITY RETIREES MEDICAL MEDICARE RETIREES F/P MEDICAL MEDICARE CSG ASO FEES:MEDICAL MEDICARE CSG EMPLOYEE ASSISTANCE PROGRAM	75,000 10,607 1,526 130,016 11,729,245 1,300,000 4,300,000 69,400 55,000	75,000 12,113 1,495 170,476 12,735,437 1,100,000 4,000,000 75,000	75,000 11,539 3,110 200,670 13,500,437 1,250,000 4,425,000	75,000 11,609 11,896 132,479 13,500,437 1,250,000 4,425,000	75,000 11,609 11,896 133,784 14,150,437 1,250,000 4,425,000	-70 -8,786 66,886 -650,000 0 0
	52360 52385 52504 52888 52891 52892 52899 52916 52917	MEDICARE SOCIAL SECURITY MERF PENSION EMPLOYER CONT CT PARTNERSHIP CITY RETIREES MEDICAL MEDICARE RETIREES F/P MEDICAL MEDICARE CSG ASO FEES:MEDICAL MEDICARE CSG EMPLOYEE ASSISTANCE PROGRAM	10,607 1,526 130,016 11,729,245 1,300,000 4,300,000 69,400 55,000	12,113 1,495 170,476 12,735,437 1,100,000 4,000,000 75,000	11,539 3,110 200,670 13,500,437 1,250,000 4,425,000	11,609 11,896 132,479 13,500,437 1,250,000 4,425,000	11,609 11,896 133,784 14,150,437 1,250,000 4,425,000	-8,786 66,886 -650,000 0 0
	52385 52504 52888 52891 52892 52899 52916 52917	SOCIAL SECURITY MERF PENSION EMPLOYER CONT CT PARTNERSHIP CITY RETIREES MEDICAL MEDICARE RETIREES F/P MEDICAL MEDICARE CSG ASO FEES:MEDICAL MEDICARE CSG EMPLOYEE ASSISTANCE PROGRAM	1,526 130,016 11,729,245 1,300,000 4,300,000 69,400 55,000	1,495 170,476 12,735,437 1,100,000 4,000,000 75,000	3,110 200,670 13,500,437 1,250,000 4,425,000	11,896 132,479 13,500,437 1,250,000 4,425,000	11,896 133,784 14,150,437 1,250,000 4,425,000	66,886 -650,000 0 0
	52504 52888 52891 52892 52899 52916 52917	MERF PENSION EMPLOYER CONT CT PARTNERSHIP CITY RETIREES MEDICAL MEDICARE RETIREES F/P MEDICAL MEDICARE CSG ASO FEES:MEDICAL MEDICARE CSG EMPLOYEE ASSISTANCE PROGRAM	130,016 11,729,245 1,300,000 4,300,000 69,400 55,000	170,476 12,735,437 1,100,000 4,000,000 75,000	200,670 13,500,437 1,250,000 4,425,000	132,479 13,500,437 1,250,000 4,425,000	133,784 14,150,437 1,250,000 4,425,000	66,886 -650,000 0 0
	52888 52891 52892 52899 52916 52917	CT PARTNERSHIP CITY RETIREES MEDICAL MEDICARE RETIREES F/P MEDICAL MEDICARE CSG ASO FEES:MEDICAL MEDICARE CSG EMPLOYEE ASSISTANCE PROGRAM	11,729,245 1,300,000 4,300,000 69,400 55,000	12,735,437 1,100,000 4,000,000 75,000	13,500,437 1,250,000 4,425,000	13,500,437 1,250,000 4,425,000	14,150,437 1,250,000 4,425,000	-650,000 0 0
	52891 52892 52899 52916 52917	MEDICAL MEDICARE RETIREES F/P MEDICAL MEDICARE CSG ASO FEES:MEDICAL MEDICARE CSG EMPLOYEE ASSISTANCE PROGRAM	1,300,000 4,300,000 69,400 55,000	1,100,000 4,000,000 75,000	1,250,000 4,425,000	1,250,000 4,425,000	1,250,000 4,425,000	0 0
	52899 52916 52917	ASO FEES:MEDICAL MEDICARE CSG EMPLOYEE ASSISTANCE PROGRAM	4,300,000 69,400 55,000	4,000,000 75,000	4,425,000	4,425,000	4,425,000	
	52916 52917	EMPLOYEE ASSISTANCE PROGRAM	69,400 55,000	75,000				0
	52917	EMPLOYEE ASSISTANCE PROGRAM				75,000	75,000	0
		HEALTH INSURANCE CITY SHARE		55,000	55,000	55,000	55,000	0
			150,169	127,512	163,688	234,045	234,045	-70,357
4 OPE	NGE BENE	ITS	18,517,863	19,110,968	20,428,685	20,439,706	21,091,011	-662,326
4 OPE	53605	MEMBERSHIP/REGISTRATION FEES	334	229	500	500	500	0
4 OPE	53705	ADVERTISING SERVICES	1,657	2,453	2,500	2,500	2,500	0
4 OPE	53905	EMP TUITION AND/OR TRAVEL REIM	0	0	450	450	450	0
4 OPE	54595	MEETING/WORKSHOP/CATERING FOOD	0	130	1,500	1,500	1,500	0
4 OPE	54675	OFFICE SUPPLIES	2,258	1,733	3,000	3,000	3,000	0
4 OPE	55155	OFFICE EQUIPMENT RENTAL/LEAS	3,241	3,312	4,000	4,000	4,000	0
	ERATIONA	L EXPENSES	7,490	7,857	11,950	11,950	11,950	0
	56090	ACTUARIAL SERVICES	20,000	20,000	10,000	10,000	10,000	0
	56115	HUMAN SERVICES	6,271	9,764	10,000	10,000	10,000	0
	56165	MANAGEMENT SERVICES	75,000	75,000	75,000	75,000	75,000	0
	56175	OFFICE EQUIPMENT MAINT SRVCS	105	115	2,750	2,750	2,750	0
5 SPEC	ECIAL SERV	ICES	101,376	104,879	97,750	97,750	97,750	0
1075 BEN	NEFIT ADM	INISTRATION /HR	19,348,757	20,043,872	21,395,729	21,465,895	22,117,200	-721,471
1080 EMP	IPLOYEE &	ORGNZTNL DVLPMNT						
	53610	TRAINING SERVICES	2,700	48,633	50,000	90,000	70,00	0 -20,00
4 OPE		L EXPENSES	2,700			90,000		
	LINATIONA							
5 SPEC	56085	FOOD SERVICES	0	1,277	3,500	3,500	,	•

CITY OF BRIDGEPORT, CONNECTICUT

This page left blank intentionally.

## MISSION STATEMENT

The mission of the Labor Relations Department is to serve as a resource to the City of Bridgeport by providing support, guidance and interpretation on all matters concerning Human Resources, Collective Bargaining and Benefits Administration. In addition, the Labor Relations Department is responsible for the negotiation and administration of all municipal Collective Bargaining Agreements (CBA), managing employee & union dispute resolution and disciplinary processes. The Labor Relations Department provides guidance to City Departments ensuring compliance with the Municipal Charter, Union Contracts, Connecticut State Statutes and Federal Regulations. This Department works to effectively manage, facilitate, and centralize human resources and personnel functions for the City of Bridgeport's employees and 60+ departments/subdivisions. The Department of Labor Relations is responsible for all Human Resources related matters concerning employee development, conflict management, performance management, benefits administration and the development and implementation of policies within the City of Bridgeport. It is our goal to prevent and resolve all labor and employment matters for the City of Bridgeport.



## Eroll V. Skyers Manager

## **REVENUE SUMMARY**

Not Applicable

#### APPROPRIATION SUMMARY

Org#	<b>Object Description</b>					FY 2025	FY25 Mayor
				FY 2024	FY 2025	Mayor	Prop. Vs
		FY 2022	FY 2023	Modified	Requested	Proposed	FY24 Mod.
		Actuals	Actuals	Budget	Budget	Budget	Budget
01085 LABO	R RELATIONS						
01	PERSONNEL SERVICES	319,647	333,700	542,293	549,986	549,986	-7,693
02	OTHER PERSONNEL SERV	5,190	900	975	1,050	1,050	-75
03	FRINGE BENEFITS	159,544	123,953	239,279	232,093	233,195	6,084
04	OPERATIONAL EXPENSES	5,821	3,925	11,561	11,561	11,561	0
05	SPECIAL SERVICES	230,375	293,446	220,434	220,434	220,434	0
		720,576	755,924	1,014,542	1,015,124	1,016,226	-1,684

#### PERSONNEL SUMMARY

							FY24	FY25	FY25 Mayor	FY25 Mayor
		FY24	FY25				Modified	Requested	Proposed	Prop. Vs FY24
Org Code	Title	Budget	Budget	VAC.	NEW	UNF.	Budget	Budget	Budget	Mod. Budget
	DIRECTOR LABOR RELATIONS	1.00	1.00	1.00	0.00	0.00	147,000	147,000	147,000	0
	ADMINISTRATIVE ASSISTANT	1.00	1.00	0.00	0.00	0.00	81,612	89,179	89,179	-7,567
	LABOR RELATIONS OFFICER	0.00	0.00	0.00	0.00	0.00	0	0	0	0
	DEPUTY LABOR RELATIONS DIRECTOR	1.00	1.00	0.00	0.00	0.00	122,911	122,911	122,911	0
01085000	SENIOR LABOR RELATIONS OFFICER	2.00	2.00	0.00	0.00	0.00	190,770	190,896	190,896	-126
LABOR REI	LATIONS	5.00	5.00	1.00	0.00	0.00	542,293	549,986	549,986	-7,693

## FY 2024-2025 PROPOSED GENERAL FUND BUDGET

			•
LABOR	REL	ATI	ONS

PROGRAM HIGHLIGHTS

	ACTUAL	ACTUAL	ACTUAL	ACTUAL	6 MONTH	ESTIMATED	ESTIMATED
SERVICE INDICATORS	2019-2020	2020-2021	2021-2022	2022-2023	2023-2024	2023-2024	2024-2025
LABOR RELATIONS							
Total contracts processed	12	12	12	12	12	12	12
Open	6	4	6	6	2	4	3
Settled	6	8	6	4	1	4	3
Average length of time to settle							
Total grievances processed	221	238	182	171	80	160	
# of State Labor Relations Board Complaints	76	102	98	104	43	85	
# of other Complaints/Investigations	68	72	64	58	25	50	
# of Disciplinary Hearings	119	189	98	103	45	90	
# of Unemployment Claim Investigations/Hearings	268	635	302	304	157	314	

## FY 2024 - 2025 SHORT TERM GOALS (To be achieved within one (1) year or less):

- 1. Continue to nurture and promote relationships with Bridgeport Boards and Commissions including the Bridgeport City Council. (MG1)
- 2. Negotiate open collective bargaining contracts and issues. Resolve contracts/issues in a manner consistent with the goals and objectives of the City of Bridgeport. (MG1)
- 3. Maintain and improve relationships with municipal unions, attempting to work together so as to resolve grievances at the lowest level possible to preserve municipal resources.
- 4. Successfully represent the City's interests in arbitrations and Connecticut State Board of Labor Relations hearings. Continue to aggressively handle grievances, complaints, investigations and disciplinary hearings. (MG1)
- 5. Direct and assist Human Resources to develop City-wide training for Supervisors to support compliance with City Work Rules and Regulations. (MG1)

## FY 2024 - 2025 MEDIUM-TERM GOALS (To be achieved within 1-5 years):

- 1. Collaborate with municipal departments in the development and implementation of innovative management strategies, staff relations, and optimized organization efficiencies. (MG1)
- 2. Oversee the Benefits Administration office in managing Workers' Compensation expenses. Increase participation in department workplace safety meetings and training. (MG1)
- 3. Direct the Human Resources office to develop the City of Bridgeport's workforce by emphasizing the recruitment of Bridgeport residents and fostering relationships with Bridgeport based businesses to develop discount programs and benefits for City employees. (MG1, MG2, MG3)
- 4. Oversee the modernization of all municipal policies and procedures to ensure compliance with Federal and State guidelines as mandated by the Municipal Charter. (MG1)
- 5. Create and manage an Americans with Disabilities Act (ADA) Standards for Accessible Design Compliance initiative in order to address recurring ADA issues. (MG3)

## FY 2024 - 2025 LONG-TERM GOALS (To be achieved in greater than 5 years):

- Continue to improve and increase the productivity of the Labor Relations Department and its divisions. Direct Human Resources' efforts to provide employee trainings. Direct the Benefits Administration's efforts to maximize costs effectiveness of employee benefits. (MG1)
- 2. Collaborate with City departments, managers and personnel to ensure compliance with Collective Bargaining Agreements, policies and regulations; ensuring the City of Bridgeport is operating at its highest capacity. (MG1)

## FY 2024-2025 PROPOSED GENERAL FUND BUDGET LABOR RELATIONS PROGRAM HIGHLIGHTS

- 3. Elimination of obsolete collective bargaining agreement language and the continued development of modern and innovative labor relations strategies. (MG1)
- 4. Oversee the negotiation and introduction of richer employee benefits packages at reduced costs. Integration of employee benefits (i.e. reduced tuition at local universities for municipal employees) via partnerships with local providers at a discounted cost. (MG1, MG2)

### FY 2023 – 2024 GOALS STATUS UPDATE:

- 1. Sustained positive and open relationships with members of various Boards, Commissions and the City Council.
- 2. Successfully negotiated Collective Bargaining Agreements in a manner consistent with the goals of the City of Bridgeport.
- 3. Created an open-door culture with various union representatives and employees in order to foster positive relationships and in an attempt to preserve City resources by resolving matters at the lowest possible level.
- 4. Effectively settled and/or obtained multiple adjudicated decisions that preserve municipal resources and promote the goals and objectives of the City of Bridgeport.

## FY 2023 - 2024 ADDITIONAL TARGETED ACCOMPLISHMENTS:

- 1. Continued significant reduction of Municipal costs and liability of unemployment benefits.
- 2. Finalized overdue Collective Bargaining Agreements without resorting to arbitration.
- 3. Continued to be a consistent presence at all City Council meetings as well as Civil Service, Police and Fire Commission meetings.
- 4. Continued to provide support and advice to City departments regarding personnel issues including FMLA, ADA and disciplinary matters.

Goals	Original target percentage (%) of goals to be completed July - June (2023- 2024).	Actual or Estimated percentage (%) of goals achieved July-June (2023- 2024).	Reason for shortfall/success.
FY 2023-2024 Short-Term (ST) Goals (Less than 1 year).	,	,	
ST#1	100 %	100 %	Continue compliance with City Council Resolution 16-19.
ST#2	100 %	90 %	11 of 12 contracts negotiated and/or current.
ST#3	100 %	100 %	Created open-door culture.
ST#4	100 %	100 %	Representation in labor-related administrative matters.
ST#5	100 %	100 %	City-wide training for managers and supervisors.
FY 2023-2024 Medium-Term (MT) Goals (1-5 Years).			
MT#1	100 %	60 %	City-wide management strategies.

# FY 2024-2025 PROPOSED GENERAL FUND BUDGET

LABOR RELATIONS			PROGRAM HIGHLIGHTS
MT#2	100 %	60 %	Managing W/C expenses and holding safety trainings.
MT#3	100 %	70 %	Fostering relationships with local residents and businesses.
MT#4	100 %	60 %	Modernization of municipal policies and procedures.
MT#5	100 %	100 %	City-wide training for managers and supervisors.
FY 2023-2024 Long-Term (LT)			
Goals (Greater than 5 years).			
LT#1	100 %	100 %	Continuous training for managers and supervisors.
LT#2	100 %	60 %	Continuous management training on municipal policies and CBA terms.
LT#3	100 %	70 %	Successfully eliminated obsolete CBA language through negotiations.
LT#4	100 %	50 %	Working to partnership with local universities to reduce employee tuition costs.

## APPROPRIATION SUPPLEMENT

							FY 2025	
					FY 2024	FY 2025	Mayor	FY25 Mayor
			FY 2022	FY 2023	Modified	Requested	Proposed	Prop. Vs FY24
Org#	Object	# Object Description	Actuals	Actuals	Budget	Budget	Budget	Mod. Budget
01085	LABOR RELAT	IONS						
	51000	FULL TIME EARNED PAY	319,647	333,700	542,293	549,986	549,986	-7,693
01	PERSONNEL S	ERVICES	319,647	333,700	542,293	549,986	549,986	-7,693
	51140	LONGEVITY PAY	1,875	900	975	1,050	1,050	-75
	51156	UNUSED VACATION TIME PAYOU	3,315	0	0	0	0	0
02	OTHER PERSO	ONNEL SERV	5,190	900	975	1,050	1,050	-75
	52360	MEDICARE	4,336	4,661	7,247	7,530	7,530	-283
	52385	SOCIAL SECURITY	2,232	5,391	9,692	13,637	13,637	-3,945
	52504	MERF PENSION EMPLOYER CONT	54,595	41,165	137,773	112,356	113,458	24,315
	52917	HEALTH INSURANCE CITY SHARE	98,381	72,736	84,567	98,570	98,570	-14,003
03	FRINGE BENE	FITS	159,544	123,953	239,279	232,093	233,195	6,084
	53605	MEMBERSHIP/REGISTRATION FEES	680	0	2,000	2,000	2,000	0
	53905	EMP TUITION AND/OR TRAVEL REIM	1,220	225	3,000	3,000	3,000	0
	54675	OFFICE SUPPLIES	3,920	3,700	5,500	5,500	5,500	0
	54705	SUBSCRIPTIONS	0	0	1,061	1,061	1,061	0
04	OPERATIONA	L EXPENSES	5,821	3,925	11,561	11,561	11,561	0
	56055	COMPUTER SERVICES	1,124	6,209	15,000	15,000	15,000	0
	56175	OFFICE EQUIPMENT MAINT SRVCS	4,667	4,979	5,434	5,434	5,434	0
	56180	OTHER SERVICES	224,584	282,258	200,000	200,000	200,000	0
05	SPECIAL SERV	ICES	230,375	293,446	220,434	220,434	220,434	0
01085	LABOR RELAT	IONS	720,576	755,924	1,014,542	1,015,124	1,016,226	-1,684

This page left blank intentionally.

## GENERAL GOVERNMENT DIVISIONS PENSIONS/BENEFITS BUDGET DETAIL

## Ken Flatto Manager

## **REVENUE SUMMARY**

Not Applicable

### APPROPRIATION SUMMARY

Org#	<b>Object Description</b>					FY 2025	FY25 Mayor
				FY 2024	FY 2025	Mayor	Prop. Vs
		FY 2022	FY 2023	Modified	Requested	Proposed	FY24 Mod.
		Actuals	Actuals	Budget	Budget	Budget	Budget
01086 PENSIC	INS						
03	FRINGE BENEFITS	74,014	70,712	110,000	110,000	110,000	0
05	SPECIAL SERVICES	0	21,000	30,000	30,000	30,000	0
		74,014	91,712	140,000	140,000	140,000	0
01088 OTHER	FRINGE BENEFITS						
02	OTHER PERSONNEL SERV	1,892,733	1,699,655	2,045,000	2,045,000	2,045,000	0
03	FRINGE BENEFITS	1,787,923	169,109	1,427,500	1,427,500	1,238,000	189,500
05	SPECIAL SERVICES	0	0	3,000	3,000	3,000	0
		3,680,656	1,868,764	3,475,500	3,475,500	3,286,000	189,500

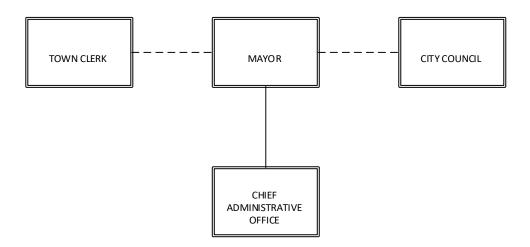
## FY 2024-2025 PROPOSED GENERAL FUND BUDGET PENSIONS & BENEFITS APPROPRIATION SUPPLEMENT

## APPROPRIATION SUPPLEMENT

							FY 2025	
					FY 2024	FY 2025	Mayor	FY25 Mayor
			FY 2022	FY 2023	Modified	Requested	Proposed	Prop. Vs FY24
Org#	Object	# Object Description	Actuals	Actuals	Budget	Budget	Budget	Mod. Budget
01086	PENSIONS							
	52515	LIUNA PENSION	74,014	70,712	70,000	70,000	70,000	0
	52519	ICMA PENSION EMPLOYER CONTRIBU	0	0	40,000	40,000	40,000	0
03	FRINGE BENE	FITS	74,014	70,712	110,000	110,000	110,000	0
	56090	ACTUARIAL SERVICES	0	21,000	30,000	30,000	30,000	0
05	SPECIAL SERV	ICES	0	21,000	30,000	30,000	30,000	0
01086	PENSIONS		74,014	91,712	140,000	140,000	140,000	0
01088	OTHER FRING	E BENEFITS						
	51154	UNUSED SICK TIME PAYOUT	1,111,021	989,915	850,000	850,000	850,000	0
	51156	UNUSED VACATION TIME PAYOU	0	0	600,000	600,000	600,000	0
	51314	UNUSED VACATION PAY RETIREMENT	696,298	620,035	500,000	500,000	500,000	0
	51318	PERSONAL DAY PAYOUT RETIREMENT	85,414	89,704	95,000	95,000	95,000	0
02	OTHER PERSO	NNEL SERV	1,892,733	1,699,655	2,045,000	2,045,000	2,045,000	0
	52360	MEDICARE	22,686	22,762	0	0	0	0
	52385	SOCIAL SECURITY	543	396	0	0	0	0
	52397	UNEMPLOYMENT	656,607	264,956	700,000	700,000	500,000	200,000
	52504	MERF PENSION EMPLOYER CONT	400,000	-30,430	375,000	375,000	375,000	0
	52522	OPEB TRUST FUND	700,000	300,000	300,000	300,000	300,000	0
	52602	TUITION:SUPERVISORS	2,335	1,800	10,000	10,000	10,000	0
	52604	TUITION:LIUNA	1,250	2,800	12,500	12,500	18,000	-5,500
	52606	TUITION:NURSES	1,200	0	10,000	10,000	10,000	0
	52608	TUITION:OTHER UNIONS	1,200	1,800	10,000	10,000	15,000	-5,000
	52610	TUITION:AFSCME	1,800	5,025	10,000	10,000	10,000	0
	52917	HEALTH INSURANCE CITY SHARE	301	-400,000	0	0	0	0
03	FRINGE BENE	FITS	1,787,923	169,109	1,427,500	1,427,500	1,238,000	189,500
	56180	OTHER SERVICES	0	0	3,000	3,000	3,000	0
05	SPECIAL SERV	ICES	0	0	3,000	3,000	3,000	0
01088	OTHER FRING	E BENEFITS	3,680,656	1,868,764	3,475,500	3,475,500	3,286,000	189,500

## MISSION STATEMENT

To protect the interests of the City and its citizens by acting as a Registrar for the recording and or filing of documents, collecting conveyance taxes, collecting dog licensing funds, and administration of election duties in accordance with State Statutes and the City Charter.



FY 2024-2025 PROPOSED GENERAL FUND BUDGET

TOWN CLERK

BUDGET DETAIL

## Charlie Stallworth Town Clerk

#### REVENUE SUMMARY

Org#	Object Description			FY 2024		FY 2025	FY25 Mayor
		FY 2022	FY 2023	Modified	FY 2025	Mayor	Prop. Vs FY24
		Actuals	Actuals	Budget	Requested	Proposed	Mod. Budget
01090 TOV	/N CLERK						
4120	08 DEEDS/CERTIFICATIONS	754,607	578,389	600,000	600,000	575,000	-25,000
4120	9 CERTIFIED COPIES	127,635	58,776	135,000	65,000	65,000	-70,000
4121	0 LIQUOR APPLICATION/PERMIT	2,000	3,180	3,000	3,000	3,000	0
4121	1 DOG LICENSES	529	1,455	1,600	1,600	1,600	0
4122	25 CONVEYANCE TAX ASSIGNMENT	4,240,990	3,194,574	2,525,987	2,800,000	2,800,000	274,013
4123	37 TRADE NAMES	3,880	4,330	5,000	5,000	5,000	0
4124	2 TOWN FUND	0	-4	0	0	0	0
4124	4 NOTARY COMMISSION	5,595	5,031	4,000	4,000	4,000	0
4124	5 POLITICALCOMMITTEELATEFILINGFE	0	0	100	100	100	0
4130	06 CITY FARM FUND	44,313	24,084	30,000	30,000	30,000	0
01090 TOV	090 TOWN CLERK		3,869,815	3,304,687	3,508,700	3,483,700	179,013

## APPROPRIATION SUMMARY

Org#	<b>Object Description</b>					FY 2025	FY25 Mayor
				FY 2024	FY 2025	Mayor	Prop. Vs
		FY 2022	FY 2023	Modified	Requested	Proposed	FY24 Mod.
		Actuals	Actuals	Budget	Budget	Budget	Budget
01090 TOV	VN CLERK						
	01 PERSONNEL SERVICES	465,972	458,022	530,024	551,909	551,909	-21,885
	02 OTHER PERSONNEL SERV	6,900	9,399	8,025	8,325	8,325	-300
	03 FRINGE BENEFITS	197,369	236,036	234,176	197,758	198,762	35,414
	04 OPERATIONAL EXPENSES	28,248	32,290	39,930	39,930	39,930	0
	05 SPECIAL SERVICES	11,102	3,266	223,000	223,000	223,000	0
		709,589	739,012	1,035,155	1,020,922	1,021,926	13,229

## PERSONNEL SUMMARY

							FY24	FY25	FY25 Mayor	FY25 Mayor
		FY24	FY25				Modified	Requested	Proposed	Prop. Vs FY24
Org Code	Title	Budget	Budget	VAC.	NEW	UNF.	Budget	Budget	Budget	Mod. Budget
	TOWN CLERK	1.00	1.00	0.00	0.00	0.00	40,868	40,868	40,868	0
	CLERICAL ASSISTANT (PART-TIME)	0.50	0.50	0.00	0.00	0.00	25,000	25,000	25,000	0
	ASSISTANT TOWN CLERK I	1.00	1.00	0.00	0.00	0.00	91,640	91,640	91,640	0
	ASSISTANT TOWN CLERK II	1.00	1.00	0.00	0.00	0.00	62,448	64,323	64,323	-1,875
	TYPIST I (35 HOURS)	5.00	5.00	0.00	0.00	0.00	230,871	239,762	239,762	-8,891
	DATA ANALYST	1.00	1.00	0.00	0.00	0.00	55,197	60,316	60,316	-5,119
01090000	SEASONAL EMPLOYEES UNDER GRANT	0.00	0.00	0.00	0.00	0.00	24,000	30,000	30,000	-6,000
TOWN CL	ERK	9.50	9.50	0.00	0.00	0.00	530,024	551,909	551,909	-21,885

CITY OF BRIDGEPORT, CONNECTICUT

#### FY 2024-2025 PROPOSED GENERAL FUND BUDGET TOWN CLERK PROGRAM HIGHLIGHTS

	ACTUAL	ACTUAL	ACTUAL	ACTUAL	6 MONTH	ESTIMATED	ESTIMATED			
SERVICE INDICATORS	2019-2020	2020-2021	2021-2022	2022-2023	2023-2024	2023-2024	2024-2025			
TOWN CLERK										
Total documents (1)	24,617	28,889	46,138	30,328	12,390	25,000	35,000			
Copies (2)	114,400	107,650	140,300	69,150	21,728	43,400	59,900			
Certifications	2,640	2,240	3,060	3,230	1,660	3,300	5,200			
Dog licenses (including transfers & duplicates)	480	657	772	852	261	520	720			
Liquor Licenses	145	65	122	181	85	170	230			
Sportsmen Licenses (3)										
Notary Public Services (4)	260	365	428	409	144	280	380			
Trade Names	400	504	517	496	222	440	600			

(1) Includes the recording of all documents pertaining to land records (i.e. warranties, mortgages, liens, releases, judgements)

(2) Copies of any documents filed in the Town Clerk's Office.

(3) We no longer sell sportsman's licenses; they are available online from the CT Departmentof Environmental Protection.

(4) Includes change of address & name change.

## FY 2024 - 2025 SHORT TERM GOALS (To be achieved within one (1) year or less):

- 1. Successfully complete Court ordered Election, Town Committee Primary, Presidential preference, and Presidential Election scheduled for the 2024 Election year. (MG1)
- 2. Continue to process land records, copy requests, dog licenses, tradename filings, candidate filings, and assisting voters with voting inquiries as needed. (MG1)

## FY 2024 – 2025 MEDIUM-TERM GOALS (To be achieved within 1-5 years):

- 1. Continue ongoing scanning, digitizing, and microfilming of old records for accessibility in conjunction with the 20/20 land record system. (MG1)
- 2. Ongoing scanning of maps and digitizing to 20/20 land record system.
- 3. In collaboration with the ITS department, update department software for our indices for military discharges, tradenames, maps, notary publics and dog licenses. (MG1)
- 4. Explore possible renovation for the Town Clerk's Office. (MG1)

FY 2024 - 2025 LONG-TERM GOALS (To be achieved in greater than 5 years):

- 1. Conversion of military records to the land record system. (MG1)
- 2. Renovation and reconfiguring of the land record vault. (MG1)

## FY 2023 – 2024 GOALS STATUS UPDATE:

- 1. Successfully completed the Municipal Primary and Election for the 2023 calendar year. Court ordered Special Mayoral Primary successfully completed for January 2024.
- 2. Acquired additional shelving for the land record vault and conversion of shelving.
- 3. Partial book conversion complete.
- 4. Microfilming of old books and uploading of images ongoing.

## FY 2023 - 2024 ADDITIONAL TARGETED ACCOMPLISHMENTS:

- 1. Cross-training of staff in department applications such as Land records and Voter Registration System.
- 2. Continue to follow retention schedule and plan for removal of records approved by the State.
- 3. Effectively print and verify land record books.
- 4. Continue providing customer service for our internal customers, voters, and constituents of the City of Bridgeport.

## TOWN CLERK

## FY 2024-2025 PROPOSED GENERAL FUND BUDGET K APPROPRIATION SUPPLEMENT

## APPROPRIATION SUPPLEMENT

							FY 2025	
					FY 2024	FY 2025	Mayor	FY25 Mayor
			FY 2022	FY 2023	Modified	Requested	Proposed	Prop. Vs FY24
Org#	Object#	Object Description	Actuals	Actuals	Budget	Budget	Budget	Mod. Budget
01090	TOWN CLERK							
	51000	FULL TIME EARNED PAY	465,972	458,022	530,024	551,909	551,909	-21,885
01	PERSONNEL S	ERVICES	465,972	458,022	530,024	551,909	551,909	-21,885
	51106	REGULAR STRAIGHT OVERTIME	0	0	1,100	1,100	1,100	0
	51108	<b>REGULAR 1.5 OVERTIME PAY</b>	0	0	1,900	1,900	1,900	0
	51140	LONGEVITY PAY	6,900	6,638	5,025	5,325	5,325	-300
	51156	UNUSED VACATION TIME PAYOU	0	2,761	0	0	0	0
02	OTHER PERSO	NNEL SERV	6,900	9,399	8,025	8,325	8,325	-300
	52360	MEDICARE	6,450	6,604	7,127	7,694	7,694	-567
	52385	SOCIAL SECURITY	1,866	1,382	5,010	3,410	3,410	1,600
	52504	MERF PENSION EMPLOYER CONT	84,594	96,826	111,164	102,405	103,409	7,755
	52917	HEALTH INSURANCE CITY SHARE	104,459	131,223	110,874	84,249	84,249	26,625
03	FRINGE BENEF	ITS	197,369	236,036	234,176	197,758	198,762	35,414
	53605	MEMBERSHIP/REGISTRATION FEES	2,474	1,885	3,300	2,500	2,500	800
	53705	ADVERTISING SERVICES	5,449	4,539	8,500	8,500	8,500	0
	53725	TELEVISION SERVICES	1,055	979	1,000	1,000	1,000	0
	54555	COMPUTER SUPPLIES	973	777	810	810	810	0
	54675	OFFICE SUPPLIES	3,932	4,204	3,720	4,520	4,520	-800
	54680	OTHER SUPPLIES	2,787	3,955	4,000	4,000	4,000	0
	55090	ELECTION EQUIPMENT	11,132	15,207	18,000	18,000	18,000	0
	55155	OFFICE EQUIPMENT RENTAL/LEAS	446	744	600	600	600	0
04	OPERATIONAL	L EXPENSES	28,248	32,290	39,930	39,930	39,930	0
	56055	COMPUTER SERVICES	7,766	0	219,750	219,750	219,750	0
	56175	OFFICE EQUIPMENT MAINT SRVCS	3,335	3,266	3,250	3,250	3,250	0
05	SPECIAL SERV	ICES	11,102	3,266	223,000	223,000	223,000	0
01090	TOWN CLERK		709,589	739,012	1,035,155	1,020,922	1,021,926	13,229

## GENERAL GOVERNMENT DIVISIONS LEGISLATIVE DEPARTMENT BUDGET DETAIL

## Aidee Nieves City Council President

## **REVENUE SUMMARY**

## Not Applicable

#### APPROPRIATION SUMMARY

Org#	<b>Object Description</b>					FY 2025	FY25 Mayor
				FY 2024	FY 2025	Mayor	Prop. Vs
		FY 2022	FY 2023	Modified	Requested	Proposed	FY24 Mod.
		Actuals	Actuals	Budget	Budget	Budget	Budget
01095 LEGIS	ATIVE DEPARTMENT						
01	PERSONNEL SERVICES	0	4,900	78,967	84,167	84,167	-5,200
02	OTHER PERSONNEL SERV	140,828	158,823	220,000	220,000	300,000	-80,000
03	FRINGE BENEFITS	0	0	4,511	4,908	4,908	-397
04	OPERATIONAL EXPENSES	4,960	4,869	9,577	9,577	9,577	0
05	SPECIAL SERVICES	42,552	62,569	85,044	85,044	85,044	0
		188,341	231,162	398,099	403,696	483,696	-85,597

### PERSONNEL SUMMARY

							FY24	FY25	FY25 Mayor	FY25 Mayor
		FY24	FY25				Modified	Requested	Proposed	Prop. Vs FY24
Org Code	Title	Budget	Budget	VAC.	NEW	UNF.	Budget	Budget	Budget	Mod. Budget
	LEGISLATIVE COMMUNICATIONS DIRECTOR*	0.00	1.00	0.00	1.00	0.00	0	64,167	64,167	-64,167
01095000	<b>OPERATION SPECIALIST*</b>	1.00	0.00	0.00	0.00	1.00	58,967	0	0	58,967
LEGISLATIVE DEPARTMENT		1.00	1.00	0.00	1.00	1.00	58,967	64,167	64,167	-5,200

\* The Operation Specialist position has been reclassified to Legislative Communications Director position in FY25 based on the duties and responsibilities of the position.

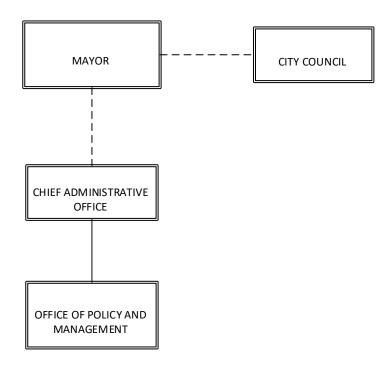
# FY 2024-2025 PROPOSED GENERAL FUND BUDGETLEGISLATIVE DEPARTMENTAPPROPRIATION SUPPLEMENT

## APPROPRIATION SUPPLEMENT

							FY 2025	
					FY 2024	FY 2025	Mayor	FY25 Mayor
			FY 2022	FY 2023	Modified	Requested	Proposed	Prop. Vs FY24
Org#	Object#	# Object Description	Actuals	Actuals	Budget	Budget	Budget	Mod. Budget
01095	LEGISLATIVE D	DEPARTMENT						
	51000	FULL TIME EARNED PAY	0	0	68,967	64,167	64,167	4,800
	51099	CONTRACTED SALARIES	0	4,900	10,000	20,000	20,000	-10,000
01	PERSONNEL S	ERVICES	0	4,900	78,967	84,167	84,167	-5,200
	51402	CITY COUNCIL STIPENDS	140,828	158,823	220,000	220,000	300,000	-80,000
02	OTHER PERSO	NNEL SERV	140,828	158,823	220,000	220,000	300,000	-80,000
	52360	MEDICARE	0	0	855	930	930	-75
	52385	SOCIAL SECURITY	0	0	3,656	3,978	3,978	-322
03	FRINGE BENE	FITS	0	0	4,511	4,908	4,908	-397
	53605	MEMBERSHIP/REGISTRATION FEES	0	0	188	188	188	0
	53610	TRAINING SERVICES	0	0	113	113	113	0
	53705	ADVERTISING SERVICES	126	76	188	188	188	0
	53905	EMP TUITION AND/OR TRAVEL REIM	0	0	1,000	1,000	1,000	0
	54650	LANDSCAPING SUPPLIES	683	627	750	750	750	0
	54675	OFFICE SUPPLIES	1,087	1,097	1,100	1,100	1,100	0
	54705	SUBSCRIPTIONS	0	0	650	650	650	0
	54725	POSTAGE	0	0	38	38	38	0
	55155	OFFICE EQUIPMENT RENTAL/LEAS	3,064	3,069	5,550	5,550	5,550	0
04	OPERATIONA	L EXPENSES	4,960	4,869	9,577	9,577	9,577	0
	56085	FOOD SERVICES	1,441	1,861	2,000	2,000	2,000	0
	56165	MANAGEMENT SERVICES	0	0	1,813	1,813	1,813	0
	56175	OFFICE EQUIPMENT MAINT SRVCS	0	0	231	231	231	0
	56180	OTHER SERVICES	40,258	59,429	80,000	80,000	80,000	0
	56250	TRAVEL SERVICES	0	824	0	0	0	0
	59015	PRINTING SERVICES	854	456	1,000	1,000	1,000	0
05	SPECIAL SERV	ICES	42,552	62,569	85,044	85,044	85,044	0
01095	LEGISLATIVE D	DEPARTMENT	188,341	231,162	398,099	403,696	483,696	-85,597

## MISSION STATEMENT

To integrate financial and operational planning and control; to relate dollars to results and to insure the cost effectiveness of City services. This office prepares and reviews the City's budget, guides the System for Performance Management and oversees the implementation of Management Improvement Projects. OPM is the focus for management, policy and program analysis for the City. The office is the liaison between all City departments, the Mayor, and the City Council.



## Nestor Nkwo Manager

## **REVENUE SUMMARY**

Not Applicable

## APPROPRIATION SUMMARY

Org#	<b>Object Description</b>					FY 2025	FY25 Mayor
				FY 2024	FY 2025	Mayor	Prop. Vs
		FY 2022	FY 2023	Modified	Requested	Proposed	FY24 Mod.
		Actuals	Actuals	Budget	Budget	Budget	Budget
01100 OFFIC	E OF POLICY & MANAGEMEN	Т					
01	PERSONNEL SERVICES	513,980	450,576	632,469	640,886	640,886	-8,417
02	OTHER PERSONNEL SERV	14,206	13,307	4,650	1,200	1,200	3,450
03	FRINGE BENEFITS	249,786	243,711	309,894	288,227	289,277	20,617
04	OPERATIONAL EXPENSES	6,278	7,795	11,077	11,077	11,077	0
05	SPECIAL SERVICES	252	585	2,651	2,651	2,651	0
		784,502	715,975	960,741	944,041	945,091	15,650

#### PERSONNEL SUMMARY

							FY24	FY25	FY25 Mayor	FY25 Mayor
		FY24	FY25				Modified	Requested	Proposed	Prop. Vs FY24
Org Code	Title	Budget	Budget	VAC.	NEW	UNF.	Budget	Budget	Budget	Mod. Budget
	CLERICAL ASSISTANT (PART-TIME)	0.50	0.50	0.00	0.00	0.00	29,640	29,640	29,640	0
	EXECUTIVE ASSISTANT OPM	1.00	1.00	1.00	0.00	0.00	79,000	86,540	86,540	-7,540
	BUDGET/POLICY ANALYST	3.00	3.00	1.00	0.00	0.00	269,988	257,444	257,444	12,544
	PROJECT MANAGER OPM MANAGEMENT	1.00	1.00	0.00	0.00	0.00	106,937	120,358	120,358	-13,421
01100000	DIRECTOR OPM	1.00	1.00	1.00	0.00	0.00	146,904	146,904	146,904	0
OFFICE OF POLICY & MANAGEMENT		6.50	6.50	3.00	0.00	0.00	632,469	640,886	640,886	-8,417

-----

-----

-----

## FY 2024-2025 PROPOSED GENERAL FUND BUDGET POLICY AND MANAGEMENT PROGRAM HIGHLIGHTS

### FY 2024 - 2025 SHORT TERM GOALS (To be achieved within one (1) year or less):

- 1. Assist in implementing policies and initiatives throughout City government that improve the City's response to constituent needs and requests and increase the level of customer service to those who interact with the Office of Policy and Management (OPM) on a daily basis. (MG1)
- 2. Maintain balanced budgets and strong credit rating resulting in holding the line on taxes; assist in streamlining city services while maintaining effectiveness and efficiency. (MG7)
- 3. Continue to maintain the process of alignment for all City departments' fiscal year goals and objectives with the Mayor's overall goals as required by the Government Finance Officers Association (GFOA). (MG1)
- 4. Provide ongoing support to properly review and expedite Grants and other budget commitments for all departments servicing the public including Emergency, Economic, Public Safety, Health Services and Public Facilities. (MG1)
- 5. Ensure conformance to all State and Federal guidelines for funding elements relating to all Projects and Grant programs. (MG1, MG7)

## FY 2024 - 2025 LONG-TERM GOALS (To be achieved in greater than 5 years):

- 1. To prepare a City General Fund Budget and a Capital Budget that each connects the missions, goals and objectives for all City departments and divisions to the service and performance of their work.
- 2. To collect data reflecting performance levels for service of all City departments. To analyze department performance levels using history, benchmarking and other comparative analysis methods and integrate these measures into the City budget.
- 3. Continue to support City departments financially and operationally in providing necessary services to their customers.
- 4. To maintain and control throughout the fiscal year, the City-wide and department budgets.
- 5. To develop, maintain, and produce monthly reports throughout the fiscal year detailing justifications and documentation for all City expenditures.
- 6. To provide support and guidance in budgeting and financial management decision making to all City departments.
- 7. To provide budgeting support to all grants received by the City of Bridgeport.
- 8. To support the payroll system and their team.

## FY 2023-2024 SHORT TERM GOALS STATUS UPDATE:

- 1. Continue to maintain the process of alignment for all City departments' fiscal year goals and objectives with the Mayor's overall goals as required by the Government Finance Officers Association (GFOA). Successfully completed budget process achieving alignment among departments to Mayor's overall goals and achieved Distinguished Budget award from the Government Finance Officers Association (GFOA) for 16 straight years.
- 2. Provide ongoing support to properly review and expedite Grants and other budget commitments for all departments servicing the public including Emergency, Economic, Public Safety, Health Services and Public Facilities. **Ongoing.**
- 3. Ensure conformance to all State and Federal guidelines for funding elements relating to all projects and Grant programs. *Ongoing. All Grants reviewed and approved as per OPM policy.*

## FY 2024-2025 PROPOSED GENERAL FUND BUDGET POLICY AND MANAGEMENT PROGRAM HIGHLIGHTS

### FY 2023 – 2024 LONG-TERM GOALS STATUS UPDATE:

- 1. To prepare a City General Fund Budget and a Capital Budget that each connects the missions, goals and objectives for all City departments and divisions to the service and performance of their work. *Ongoing*.
- 2. To collect data reflecting service performance levels of all City departments. To analyze department performance levels using history, benchmarking and other comparative analysis methods and integrate these measures into the City budget. *Ongoing. All departments factored in data collection and measurements to reflect operating efficiencies.*
- 3. Continue to support City departments financially and operationally in providing necessary services to their customers. *Ongoing.*
- 4. To maintain and control throughout the fiscal year, the City-wide and department budgets. *Ongoing.*
- 5. To develop, maintain, and produce monthly reports throughout the fiscal year detailing justifications and documentation for all City expenditures. *Ongoing.*
- 6. To provide support and guidance in budgeting and financial management decision making to all City departments. *Ongoing.*
- 7. To provide budgeting support to all grants received by the City of Bridgeport. Ongoing.
- 8. To support the payroll system and their team. *Ongoing.*

Goals	Original target percentage (%) of goals to be completed July - June (2023-2024).	Actual or Estimated percentage (%) of goals achieved July-June (2023- 2024).	Reason for shortfall/success.
FY 2023-2024 Short-Term			
Goals (Less than 1 year).			
ST1	100%	100%	Ongoing.
ST2	100%	100%	Ongoing.
ST3	100%	100%	Ongoing.
FY 2023-2024 Long-Term			
Goals (Greater than 5 years).			
LT1	100%	100%	Continuous.
LT2	100%	100%	Continuous.
LT3	100%	100%	Continuous.
LT4	100%	100%	Continuous.
LT5	100%	100%	Continuous.
LT6	100%	100%	Continuous.
LT7	100%	100%	Continuous.
LT8	100%	100%	Continuous.

## FY 2024-2025 PROPOSED GENERAL FUND BUDGET POLICY AND MANAGEMENT APPROPRIATION SUPPLEMENT

### APPROPRIATION SUPPLEMENT

							FY 2025	
					FY 2024	FY 2025	Mayor	FY25 Mayor
			FY 2022	FY 2023	Modified	Requested	Proposed	Prop. Vs FY24
Org#	Object#	Object Description	Actuals	Actuals	Budget	Budget	Budget	Mod. Budget
01100	OFFICE OF PO	LICY & MANAGEMENT						
	51000	FULL TIME EARNED PAY	513,980	450,576	632,469	640,886	640,886	-8,417
01	PERSONNEL SE	ERVICES	513,980	450,576	632,469	640,886	640,886	-8,417
	51140	LONGEVITY PAY	8,250	7,800	4,650	1,200	1,200	3,450
	51156	UNUSED VACATION TIME PAYOU	5,956	5,507	0	0	0	0
02	OTHER PERSO	NNEL SERV	14,206	13,307	4,650	1,200	1,200	3,450
	52360	MEDICARE	5,813	6,167	8,150	8,418	8,418	-268
	52385	SOCIAL SECURITY	0	0	8,046	17,704	17,704	-9,658
	52504	MERF PENSION EMPLOYER CONT	99,769	93,290	134,022	107,233	108,283	25,739
	52917	HEALTH INSURANCE CITY SHARE	144,204	144,253	159,675	154,872	154,872	4,803
03	FRINGE BENEF	ITS	249,786	243,711	309,894	288,227	289,277	20,617
	53605	MEMBERSHIP/REGISTRATION FEES	200	0	722	722	722	0
	53610	TRAINING SERVICES	0	0	150	150	150	0
	53750	TRAVEL EXPENSES	0	0	300	300	300	0
	53905	EMP TUITION AND/OR TRAVEL REIM	0	0	175	175	175	0
	54555	COMPUTER SUPPLIES	0	398	600	600	600	0
	54595	MEETING/WORKSHOP/CATERING FOOD	0	458	505	505	505	0
	54675	OFFICE SUPPLIES	1,143	1,300	1,980	1,980	1,980	0
	54700	PUBLICATIONS	0	0	225	225	225	0
	54705	SUBSCRIPTIONS	0	0	300	300	300	0
	55095	FOOD SERVICE EQUIPMENT	0	0	135	135	135	0
	55150	OFFICE EQUIPMENT	795	1,085	975	975	975	0
	55155	OFFICE EQUIPMENT RENTAL/LEAS	4,140	4,175	4,610	4,610	4,610	0
	55530	OFFICE FURNITURE	0	380	400	400	400	0
04	OPERATIONAL	EXPENSES	6,278	7,795	11,077	11,077	11,077	0
	56175	OFFICE EQUIPMENT MAINT SRVCS	252	585	2,600	1,900	1,900	700
	56240	TRANSPORTATION SERVICES	0	0	1	151	151	-150
	56250	TRAVEL SERVICES	0	0	50	600	600	-550
05	SPECIAL SERVI	CES	252	585	2,651	2,651	2,651	0
01100	OFFICE OF PO	LICY & MANAGEMENT	784,502	715,975	960,741	944,041	945,091	15,650

This page left blank intentionally.

## GENERAL GOVERNMENT DIVISIONS ETHICS COMMISSION BUDGET DETAIL

## **REVENUE SUMMARY**

## Not Applicable

#### APPROPRIATION SUMMARY

Org#	<b>Object Description</b>					FY 2025	FY25 Mayor
				FY 2024	FY 2025	Mayor	Prop. Vs
		FY 2022	FY 2023	Modified	Requested	Proposed	FY24 Mod.
		Actuals	Actuals	Budget	Budget	Budget	Budget
01105 ETHICS	COMMISSION						
04	OPERATIONAL EXPENSES	0	0	214	214	214	0
05	SPECIAL SERVICES	0	0	1,475	1,475	1,475	0
		0	0	1,689	1,689	1,689	0

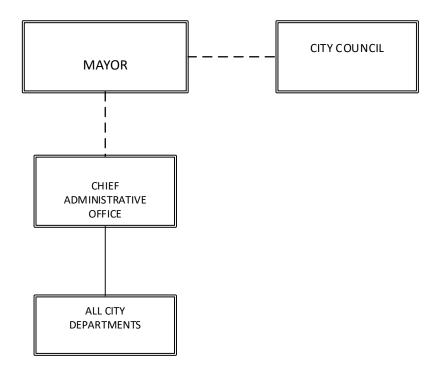
## APPROPRIATION SUPPLEMENT

							FY 2025	
					FY 2024	FY 2025	Mayor	FY25 Mayor
			FY 2022	FY 2023	Modified	Requested	Proposed	Prop. Vs FY24
Org#	Object#	<b>Object Description</b>	Actuals	Actuals	Budget	Budget	Budget	Mod. Budget
01105	ETHICS COMM	ISSION						
	54725	POSTAGE	0	0	214	214	214	0
04	OPERATIONAL	EXPENSES	0	0	214	214	214	0
	56180	OTHER SERVICES	0	0	1,475	1,475	1,475	0
05	SPECIAL SERVI	CES	0	0	1,475	1,475	1,475	0
01105	ETHICS COMM	ISSION	0	0	1,689	1,689	1,689	0

This page left blank intentionally.

## MISSION STATEMENT

The Office of the Chief Administrative Officer is responsible for the coordination of all department management and operational policies and practices for the Mayor. The Chief Administrative Officer is positioned between the Mayor and department heads and reports directly to the Mayor. This office has the responsibility of running daily business activities as well as ensuring that the citizens of Bridgeport receive effective public service expeditiously and courteously.



## Thomas Gaudett Chief Administrative Officer

## **REVENUE SUMMARY**

Not Applicable

## APPROPRIATION SUMMARY

Org#	<b>Object Description</b>					FY 2025	FY25 Mayor
				FY 2024	FY 2025	Mayor	Prop. Vs
		FY 2022	FY 2023	Modified	Requested	Proposed	FY24 Mod.
		Actuals	Actuals	Budget	Budget	Budget	Budget
01106 CHIEF	ADMINISTRATIVE OFFICE						
01	PERSONNEL SERVICES	590,670	491,028	457,540	464,865	478,774	-21,234
02	OTHER PERSONNEL SERV	15,813	8,034	2,175	2,250	2,250	-75
03	FRINGE BENEFITS	175,595	165,818	172,962	113,246	160,763	12,199
04	OPERATIONAL EXPENSES	198,972	130,772	132,298	132,298	132,298	0
05	SPECIAL SERVICES	60,000	45,000	60,034	60,034	60,034	0
		1,041,050	840,652	825,009	772,693	834,119	-9,110

#### PERSONNEL SUMMARY

Org		FY24	FY25				FY24 Modified	FY25 Reguested	FY25 Mayor Proposed F	FY25 Mayor Proposed Vs FY24
Code	Title	Budget	Budget	VAC.	NEW	UNF.	Budget	Budget	•	Mod. Budget
	DEPUTY CHIEF ADMINISTRATIVE OFFICER	0.00	2.00	0.00	2.00	0.00	0	0	240,000	-240,000
	SPECIAL PROJECT COORDINATOR	1.00	0.00	0.00	0.00	1.00	83,500	83,500	0	83,500
	ADMINISTRATIVE ASSISTANT CAO	1.00	1.00	0.00	0.00	0.00	79,000	86,325	86,325	-7,325
	CHIEF ADMINISTRATIVE OFFICER	1.00	1.00	0.00	0.00	0.00	152,449	152,449	152,449	0
0110600	0 ASSISTANT CHIEF ADMIN OFFICER	1.00	0.00	0.00	0.00	1.00	142,591	142,591	0	142,591
CHIEF AI	DMINISTRATIVE OFFICE	4.00	4.00	0.00	2.00	2.00	457,540	464,865	478,774	-21,234

# FY 2024-2025 PROPOSED GENERAL FUND BUDGETCHIEF ADMINISTRATIVE OFFICEPROGRAM HIGHLIGHTS

#### FY 2024 - 2025 SHORT TERM GOALS (To be achieved within one (1) year or less):

- 1. Oversee all departmental management and operational policies and practices. (MG1)
- 2. Aid departments in identifying and complying with executive priorities, goals, policies, and procedures. (MG1)
- 3. Work with individuals, community groups, institutions, and agencies to ascertain concerns to be addressed through administrative remedies. (MG1, MG3)

### FY 2023 – 2024 GOALS STATUS UPDATE:

- 1. Oversee all departmental management and operational policies and practices. Ongoing meetings and discussions with department heads and managers to ensure that City services run smoothly and efficiently.
- 2. Aid departments in identifying and complying with executive priorities, goals, policies, and procedures.

The CAO's office coordinates the Mayor's Department Head, Executive Team, and Leadership meetings. These meetings allow the Mayor to relay his priorities and pressing concerns and receive the necessary feedback to develop action plans.

3. Work with individuals, community groups, institutions, and agencies to ascertain concerns to be addressed through administrative remedies.

The CAO addresses complaints received from constituents by facilitating meetings and conversations with all appropriate department managers and staff until an amicable solution is obtained.

4. Create and maintain continuity among municipal services and strategic planning, budgeting, and capital project programs.

The CAO continues to collaborate with the Mayor's Office to plan and executive reorganizational strategies.

### FY 2023 – 2024 ADDITIONAL TARGETED ACCOMPLISHMENTS:

- Family Health & Wellness Clinic relocated downtown, 99 Middle Street.
- > New Health & Social Services Director hired.
- > Director of Health Equity and Human Services hired.
- > Blight reduction by installing cameras in "hot spots" and through educational campaigns.
- Removal of homeless encampments placement of homeless; cleaned locations.
- State Properties on/off ramps maintained, East Side Clean-up last summer.

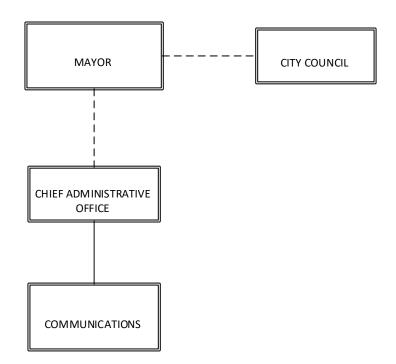
# FY 2024-2025 PROPOSED GENERAL FUND BUDGETCHIEF ADMINISTRATIVE OFFICEAPPROPRIATION SUPPLEMENT

## APPROPRIATION SUPPLEMENT

							FY 2025	
					FY 2024	FY 2025	Mayor	FY25 Mayor
			FY 2022	FY 2023	Modified	Requested	Proposed	Prop. Vs FY24
Org#	Object#	# Object Description	Actuals	Actuals	Budget	Budget	Budget	Mod. Budget
01106	CHIEF ADMIN	ISTRATIVE OFFICE						0
	51000	FULL TIME EARNED PAY	590,670	491,028	457,540	464,865	478,774	-21,234
01	PERSONNEL S	ERVICES	590,670	491,028	457,540	464,865	478,774	-21,234
	51140	LONGEVITY PAY	2,025	2,100	2,175	2,250	2,250	-75
	51156	UNUSED VACATION TIME PAYOU	13,788	5,934	0	0	0	0
02	OTHER PERSO	NNEL SERV	15,813	8,034	2,175	2,250	2,250	-75
	52360	MEDICARE	8,426	6,871	6,278	6,458	6,659	-381
	52385	SOCIAL SECURITY	1,040	1,067	0	0	14,880	-14,880
	52504	MERF PENSION EMPLOYER CONT	110,052	102,581	116,583	66,172	99,042	17,541
	52917	HEALTH INSURANCE CITY SHARE	56,078	55,299	50,101	40,616	40,182	9,919
03	FRINGE BENE	FITS	175,595	165,818	172,962	113,246	160,763	12,199
	53605	MEMBERSHIP/REGISTRATION FEES	187,692	119,056	115,000	115,000	115,000	0
	53705	ADVERTISING SERVICES	0	0	87	87	87	0
	53750	TRAVEL EXPENSES	1,566	2,147	3,000	3,000	3,000	0
	53905	EMP TUITION AND/OR TRAVEL REIM	0	910	4,000	4,000	4,000	0
	54580	SCHOOL SUPPLIES	0	0	30	30	30	0
	54595	MEETING/WORKSHOP/CATERING FOOD	2,652	2,000	2,000	2,000	2,000	0
	54675	OFFICE SUPPLIES	3,826	2,086	2,210	2,210	2,210	0
	54705	SUBSCRIPTIONS	0	294	598	598	598	0
	55155	OFFICE EQUIPMENT RENTAL/LEAS	3,236	4,278	5,373	5,373	5,373	0
04	OPERATIONA	L EXPENSES	198,972	130,772	132,298	132,298	132,298	0
	56180	OTHER SERVICES	60,000	45,000	60,000	60,000	60,000	0
	56240	TRANSPORTATION SERVICES	0	0	34	34	34	0
05	SPECIAL SERV	ICES	60,000	45,000	60,034	60,034	60,034	0
01106	CHIEF ADMIN	ISTRATIVE OFFICE	1,041,050	840,652	825,009	772,693	834,119	-9,110

## MISSION STATEMENT

The Communications Department handles all media relations within the City of Bridgeport. We are committed to reporting on significant events and affairs that occur throughout our city departments, as well as communities in Bridgeport.



## FY 2024-2025 PROPOSED GENERAL FUND BUDGET COMMUNICATIONS BUDGET DETAIL

## Tiadora Josef Manager

### APPROPRIATION SUMMARY

Org#	<b>Object Description</b>					FY 2025	FY25 Mayor
				FY 2024	FY 2025	Mayor	Prop. Vs
		FY 2022	FY 2023	Modified	Requested	Proposed	FY24 Mod.
		Actuals	Actuals	Budget	Budget	Budget	Budget
01107 COMN	IUNICATIONS OFFICE						
01	PERSONNEL SERVICES	0	236,461	244,399	254,894	257,894	-13,495
02	OTHER PERSONNEL SERV	0	2,330	0	0	0	0
03	FRINGE BENEFITS	0	88,051	94,487	86,104	87,274	7,213
05	SPECIAL SERVICES	0	280,856	300,000	375,000	375,000	-75,000
		0	607,697	638,886	715,998	720,168	-81,282

#### PERSONNEL SUMMARY

							FY24	FY25	FY25 Mayor	FY25 Mayor
		FY24	FY25				Modified	Requested	Proposed	Prop. Vs FY24
Org Code	Title	Budget	Budget	VAC.	NEW	UNF.	Budget	Budget	Budget	Mod. Budget
	COMMUNICATIONS DIRECTOR	1.00	1.00	0.00	0.00	0.00	121,139	121,139	121,139	0
	PRESS SECRETARY	1.00	1.00	0.00	0.00	0.00	58,967	63,500	66,500	-7,533
01107000	ASSISTANT SPECIAL PROJECT MANAGER	1.00	1.00	0.00	0.00	0.00	64,293	70,255	70,255	-5,962
COMMUN	ICATIONS OFFICE	3.00	3.00	0.00	0.00	0.00	244,399	254,894	257,894	-13,495

## FY 2024-2025 PROPOSED GENERAL FUND BUDGET COMMUNICATIONS PROGRAM HIGHLIGHTS

#### FY 2024 - 2025 SHORT TERM GOALS (To be achieved within one (1) year or less):

- 1. Continuing a city-wide marketing campaign to highlight all departments, entertainment venues, small businesses, development projects, arts & culture, and education throughout our city.
- 2. Marketing campaigns that include television, radio, digital marketing, social media, and website.
- 3. Finalize the new city logo, which does not replace the city seal, but offers a consistent logo and more modern appearance.
- 4. Work with all departments to help with marketing needs: flyers, social media, website, and videos.

#### FY 2023 – 2024 Highlights

- 1. New city website.
- 2. Multiple city-wide marketing campaigns.
- 3. Health Department campaigns.
- 4. Police Department campaigns.
- 5. Sound on Sound Music Festival.
- 6. Manage the following Facebook accounts: Joe Ganim, City of Bridgeport, Small Minority Business, Fire Department, Police Department, EOC, Health Department, Public Facilities, Animal Control.
- 7. Manage the following Instagram accounts: Joe Ganim, City of Bridgeport, Fire Department, Police Department, Public Facilities.
- 8. Manage Twitter Accounts: Joe Ganim, City of Bridgeport, EOC, Police Department, Fire Department, Public Facilities.
- 9. Manage YouTube Joe Ganim Account.
- 10. Manage HOOTSUITE, Critical Mention, Zoom.

## FY 2024-2025 PROPOSED GENERAL FUND BUDGET COMMUNICATIONS APPROPRIATION SUPPLEMENT

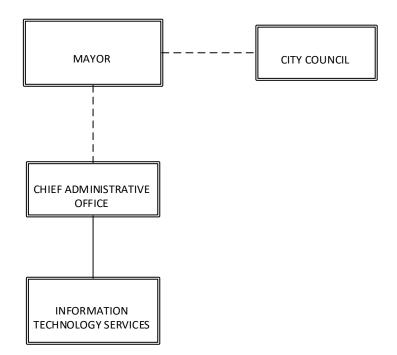
#### APPROPRIATION SUPPLEMENT

							FY 2025	
					FY 2024	FY 2025	Mayor	FY25 Mayor
			FY 2022	FY 2023	Modified	Requested	Proposed	Prop. Vs FY24
Org#	Object	# Object Description	Actuals	Actuals	Budget	Budget	Budget	Mod. Budget
01107	COMMUNICA	TIONS OFFICE						
	51000	FULL TIME EARNED PAY	0	236,461	244,399	254,894	257,894	-13,495
01	PERSONNEL S	ERVICES	0	236,461	244,399	254,894	257,894	-13,495
	51156	UNUSED VACATION TIME PAYOU	0	2,330	0	0	0	0
02	OTHER PERSO	NNEL SERV	0	2,330	0	0	0	0
	52360	MEDICARE	0	3,280	3,297	3,460	3,503	-206
	52385	SOCIAL SECURITY	0	3,590	0	0	0	0
	52504	MERF PENSION EMPLOYER CONT	0	37,734	61,980	51,973	53,100	8,880
	52917	HEALTH INSURANCE CITY SHARE	0	43,447	29,210	30,671	30,671	-1,461
03	FRINGE BENE	FITS	0	88,051	94,487	86,104	87,274	7,213
	56160	MARKETING SERVICES	0	280,856	300,000	375,000	375,000	-75,000
05	SPECIAL SERV	ICES	0	280,856	300,000	375,000	375,000	-75,000
01107	COMMUNICA	TIONS OFFICE	0	607,697	638,886	715,998	720,168	-81,282

## GENERAL GOVERNMENT DIVISIONS INFORMATION TECHNOLOGY SERVICES

## MISSION STATEMENT

The City's Information Technology Services department provides both a strategic IT vision and enterprise solutions for all departments, so they may be able to meet their goals, deliver results, and enhance the quality of life for all in Bridgeport.



## FY 2024-2025 PROPOSED GENERAL FUND BUDGET INFORMATION TECHNOLOGY SERVICES BUDGET DETAIL

#### Curtis Denton Manager

#### REVENUE SUMMARY

Not Applicable

#### APPROPRIATION SUMMARY

Org#		<b>Object Description</b>					FY 2025	FY25 Mayor
					FY 2024	FY 2025	Mayor	Prop. Vs
			FY 2022	FY 2023	Modified	Requested	Proposed	FY24 Mod.
			Actuals	Actuals	Budget	Budget	Budget	Budget
01108	INFOR	VIATION TECHNOLOGY SERV	ICE					
	01	PERSONNEL SERVICES	938,632	1,114,062	1,286,561	1,361,948	1,361,948	-75,387
	02	OTHER PERSONNEL SERV	40,101	32,889	16,225	17,200	17,200	-975
	03	FRINGE BENEFITS	411,757	497,372	497,849	491,413	493,780	4,069
	04	OPERATIONAL EXPENSES	1,433,612	1,399,052	1,404,700	1,404,700	1,404,700	0
	05	SPECIAL SERVICES	2,324,042	1,981,780	1,791,000	1,963,000	2,053,000	-262,000
	06	OTHER FINANCING USES	307,877	387,151	395,000	395,000	395,000	0
			5,456,021	5,412,307	5,391,335	5,633,261	5,725,628	-334,293

#### PERSONNEL SUMMARY

							FY24	FY25	FY25 Mayor	FY25 Mayor
		FY24	FY25				Modified	Requested	Proposed	Prop. Vs FY24
Org Code	Title	Budget	Budget	VAC.	NEW	UNF.	Budget	Budget	Budget	Mod. Budget
	ITS DIRECTOR	1.00	1.00	0.00	0.00	0.00	149,144	152,612	152,612	-3,468
	PROJECT MANAGER	1.00	1.00	0.00	0.00	0.00	95,385	95,385	95,385	0
	NETWORK ARCHITECT	1.00	1.00	0.00	0.00	0.00	98,416	107,541	107,541	-9,125
	SERVER SPECIALIST	1.00	1.00	0.00	0.00	0.00	82,445	90,090	90,090	-7,645
	INFORMATION TECH SECURITY SPECIAL.	1.00	1.00	1.00	0.00	0.00	75,000	75,000	75,000	0
	APPLICATION SPECIALIST	1.00	1.00	0.00	0.00	0.00	69,668	76,128	76,128	-6,460
	GIS TECHNICIAN	1.00	1.00	0.00	0.00	0.00	55,276	60,401	60,401	-5,125
	SPECIAL PROJECT MGR GIS	1.00	1.00	0.00	0.00	0.00	76,372	77,900	77,900	-1,528
	COMPUTER SYSTEMS ANALYST	1.00	1.00	0.00	0.00	0.00	94,487	94,487	94,487	0
	DATA ARCHITECT	1.00	1.00	0.00	0.00	0.00	98,416	107,542	107,542	-9,126
	SUPPORT SPECIALIST I (35 HRS)	1.00	1.00	0.00	0.00	0.00	60,022	65,588	65,588	-5,566
01108000	SUPPORT SPECIALIST II (35 HRS)	5.00	5.00	1.00	0.00	0.00	281,930	309,274	309,274	-27,344
INFO TECH	NOLOGY SERVICES	16.00	16.00	2.00	0.00	0.00	1,236,561	1,311,948	1,311,948	-75,387

	ACTUAL	ACTUAL	ACTUAL	ACTUAL	6 MONTH	ESTIMATED	ESTIMATED
SERVICE INDICATORS	2019-2020	2020-2021	2021-2022	2022-2023	2023-2024	2023-2024	2024-2025
INFORMATION TECHNOLOGY SERVICES							
Software Implementations or Upgrades	8	8	13	18	7	20	15
COMPUTER PURCHASES/DEPLOYMENTS							
Laptops and Tablets	242	141	87	105	78	140	225
Desktops	121	138	141	60	32	100	150
No. of new servers (Physical and VM)	14	8	21	16	7	15	20
Service requests	4,710	9,136	8,743	8,646	3,568	8,200	8,500
Completed	4,674	9,087	8,708	8,639	3,526	-	-
Completed as % of requests	99.2%	99.5%	99.6%	99.9%	98.8%	-	-
Completed within 24 hours of request	4658	8861	7837	7343	2997	-	-
Outstanding	52	49	35	7	42	-	-
Help desk calls	3,405	3,749	3,359	3436	1,781	3,500	3,600
AMAC PCs (1)	492	504	340	165	110	240	375

(1) AMACs are requests filed when workers need their computers added, moved or changed.

## FY 2024 - 2025 SHORT TERM GOALS (To be achieved within one (1) year or less):

- 1. Continue to promote new uses of technology to streamline business processes in the city to better serve residents and businesses. MG1, MG3, MG7
- 2. Upgrade key applications to the latest build and facilitate training of key staff throughout the city to improve the use of existing technology.
- 3. Continue to upgrade server operating systems (OS) and databases (SQL) to the latest versions to improve performance and security.
- 4. Continue to develop and implement additional computer literacy and information security trainings for the workforce to minimize risk.
- 5. Continue to improve and monitor the City's information technology infrastructure security to protect against cyber-attacks through the implementation of threat intelligence.
- 6. Update all technology related policies and procedures.
- 7. Implement an enterprise workforce management platform to streamline time and attendance.

FY 2024 - 2025 MEDIUM-TERM GOALS (To be achieved within 1-5 years):

- 1. Refresh the citywide network hardware that will hit end of support (EOS) in the next 3 years.
- 2. Continue to advise and support new technologies for the Public Safety Departments. MG3
- 3. Continue the assessment and development of a Key Performance Indicator (KPI) dashboard in collaboration with the CAO's office to expand and improve the City's capability to analyze issues and make data driven decisions. MG1, MG2, MG3, MG7
- 4. Continue to expand the rollout of Tyler Content Management across departments.

#### FY 2024 - 2025 LONG-TERM GOALS (To be achieved in greater than 5 years):

1. Work with stakeholders to expand and increase broadband access in the City. MG2.

#### FY 2023 – 2024 GOALS STATUS UPDATE:

- 1. Complete upgrade of the City Hall and ECC datacenter hardware and software. Additionally, implement the failover ISP connection at ECC. *Replaced end of life (EOL) hardware with a hyperconverged infrastructure (HCI) environment and upgraded the VM environment. Anticipate the completion of the ISP failover in the next 2 months.*
- 2. Upgrade the Window Servers from Server 2016 to Server 2019/2022 as the enterprise applications allow. *We continue to upgrade enterprise applications as they support Windows Server 2019 or Windows Server 2022 OS. This is critical to strengthening our overall security posture.*
- 3. Upgrade the SQL databases from SQL 2016 to SQL 2019/2022 as the enterprise applications allow. *We continue to upgrade enterprise applications as they support SQL 2019. Started the process of upgrading to SQL 2022 as applications allowed.*
- 4. Continue to develop and implement additional computer literacy and information security trainings for the workforce to minimize risk. *Implemented phishing testing and exploring with HR educational opportunities for cybersecurity as part of the overall workplace development programs.*
- 5. Continue to improve and monitor the City's information technology infrastructure security to protect against cyber-attacks. *Implemented a vulnerability management tool and implemented SSO on any application that provides this feature.*
- 6. Continue to advise and support new technologies for the Public Safety Departments. *Working closely with the Police Department to modernize their dashcam technology and PD MDTs, upgrading Nexgen to the latest application, and implementing LexisNexis to name a few.*
- 7. Review, assess, and support the City's and departmental needs as it relates to technology and enterprise solutions needs. *Ongoing*.
- 8. Continue the assessment and development of a Key Performance Indicator (KPI) dashboard in collaboration with the CAO's Office to expand and improve the City's capability to analyze issues and make data driven decisions. *Piloting Power BI dashboards to show proof of concept of a KPI.*
- 9. Continue to expand the rollout of Tyler Content Management across departments. Ongoing
- 10. Develop a plan to implement an enterprise workforce management platform to streamline time and attendance. *Proposing the procurement of a workforce management platform in FY 2025.*
- 11. Work with stakeholders to expand and increase broadband access in the City. Ongoing. In the next 3-5 years multiple vendors will be able to provide access to 1gb internet to all homes and businesses in the City.

## FY 2023 – 2024 ADDITIONAL TARGETED ACCOMPLISHMENTS:

- 1. Implemented vulnerability management tool across the environment for comprehensive vulnerability scanning and identity security to reduce risk.
- 2. Implemented HRSA grant for the Family Health & Wellness Clinic.
- 3. Upgrade City Council Chambers and Wheeler Room A & B audio visual (AV).
- 4. Collaborating with Civil Service, Labor Relations, HR, and Benefits to fully implement the HR module in Munis (ERP) to provide an online application process to applicants and streamline the recruitment process.
- 5. Implemented a documentation and change management tracker in ITS to improve information sharing and reduce the risk of knowledge loss.

Goals FY 2023-2024 Short-Term (ST) Goals (Less than 1 year). ST#1 Complete upgrade of the City Hall and ECC datacenter hardware and software. Additionally, implement the failover ISP connection at ECC.	Original target percentage (%) of goals to be completed July - June (2023- 2024). 100%	Actual or Estimated percentage (%) of goals achieved July-June (2023- 2024). 100%	Reason for shortfall/success. This was a success because of skilled staff and spending the time to plan the project.
ST#2 Upgrade the Window Servers from Server 2016 to Server 2019/2022 as the enterprise applications allow.	100%	100%	This was a success because of skilled staff who understand the need to be proactive in enhancing the overall stability of the environment and the city's security exposure.
ST#3 Upgrade the SQL databases from SQL 2016 to SQL 2019/2022 as the enterprise applications allow.	100%	100%	This was a success because of skilled staff who understand the need to be proactive in enhancing the overall stability of the environment and the city's security exposure.
ST#4 Upgrade key applications to the latest build and facilitate training of key staff throughout the city.	100%	100%	A strong team to ensure applications are tested and upgraded in a timely manner. This ensures we have the latest enhancements in those applications. Additionally, a workforce that does understand the need to keep applications upgraded.
ST#5 Continue to develop and implement additional computer literacy and information security trainings for the workforce to minimize risk.	100%	100%	Implementing phishing testing allows us to test employees in one of the key risk areas to compromise a network.
<u>FY 2023-2024 Medium-Term</u> (MT) Goals (1-5 Years).			
MT#1 Continue to improve and monitor the City's information technology infrastructure security to protect against cyber-attacks.	100%	100%	ITS staff who understand the need for a strong security posture and the funding provided by the Mayor and City Council has allowed the department to have the resources to strengthen the city's security posture.

MT#2 Review, assess, and support the City's and departmental needs as it relates to technology and enterprise solutions needs.	100%	100%	Close collaboration and support with key players in each of the departments has ensured that there is a cohesive team, which leads to the success of ITS projects. Additionally, leadership that understands ITS being involved at the first stage is key to a successful project.
MT#3 Continue the assessment and development of a Key Performance Indicator (KPI) dashboard in collaboration with the CAO's Office to expand and improve the City's capability to analyze issues and make data driven decisions.	60%	40%	Pilot Power BI dashboards have been created to showcase the potential of a KPI. The next step of working with departments to capture data (metrics) not being collected in an enterprise system and ensuring the dashboards are showing the key performance indicators.
MT#4 Continue to expand the rollout of Tyler Content Management across departments.	50%	50%	This is an ongoing project. The biggest challenge is staff time to create metadata and scan historical documents.
MT#5 Develop a plan to implement an enterprise workforce management platform to streamline time and attendance.	30%	30%	Requesting the funds to purchase an enterprise application to streamline the process. A successful implementation will allow the restructuring of numerous payroll position into other areas to service the residents and business.
FY 2023-2024 Long-Term (LT) Goals (Greater than 5 years).			
LT#1 Work with stakeholders to expand and increase broadband access in the city.	30%	30%	In the next 3-5 years all areas of the city will have access to purchase 1gb internet speeds from multiple providers.

# FY 2024-2025 PROPOSED GENERAL FUND BUDGETINFORMATION TECHNOLOGY SERVICESAPPROPRIATION SUPP

#### APPROPRIATION SUPPLEMENT

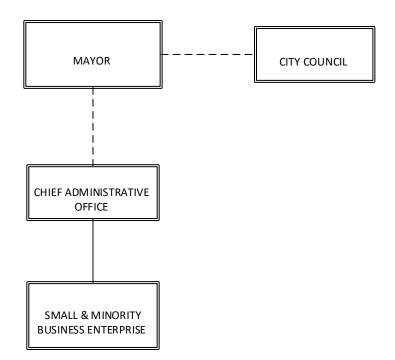
							FY 2025	
					FY 2024	FY 2025	Mayor	FY25 Mayor
			FY 2022	FY 2023	Modified	Requested	Proposed	Prop. Vs FY24
Org#	Object	# Object Description	Actuals	Actuals	Budget	Budget	Budget	Mod. Budget
01108	INFORMATIO	N TECHNOLOGY SERVICE						
	51000	FULL TIME EARNED PAY	914,632	1,097,262	1,236,561	1,311,948	1,311,948	-75,387
	51099	CONTRACTED SALARIES	24,000	16,800	50,000	50,000	50,000	0
01	PERSONNEL S	ERVICES	938,632	1,114,062	1,286,561	1,361,948	1,361,948	-75,387
	51106	REGULAR STRAIGHT OVERTIME	3,596	5,253	6,000	6,000	6,000	0
	51108	<b>REGULAR 1.5 OVERTIME PAY</b>	2,740	1,762	3,000	3,000	3,000	0
	51116	HOLIDAY 2X OVERTIME PAY	121	372	1,000	1,000	1,000	0
	51140	LONGEVITY PAY	6,413	5,325	6,225	7,200	7,200	-975
	51156	UNUSED VACATION TIME PAYOU	16,951	9,577	0	0	0	0
	51400	GENERAL STIPENDS	10,280	10,600	0	0	0	0
02	OTHER PERSO	NNEL SERV	40,101	32,889	16,225	17,200	17,200	-975
	52360	MEDICARE	12,309	14,673	14,766	16,105	16,105	-1,339
	52385	SOCIAL SECURITY	2,622	5,682	2,455	3,122	3,122	-667
	52504	MERF PENSION EMPLOYER CONT	168,802	218,286	281,853	241,118	243,485	38,368
	52917	HEALTH INSURANCE CITY SHARE	228,024	258,730	198,775	231,068	231,068	-32,293
03	FRINGE BENE	FITS	411,757	497,372	497,849	491,413	493,780	4,069
	53720	TELEPHONE SERVICES	1,210,829	1,210,919	1,200,000	1,200,000	1,200,000	0
	53905	EMP TUITION AND/OR TRAVEL REIM	1,505	4,159	6,000	6,000	6,000	0
	54555	COMPUTER SUPPLIES	12,700	12,590	13,000	13,000	13,000	0
	54675	OFFICE SUPPLIES	4,074	2,935	4,200	4,200	4,200	0
	55055	COMPUTER EQUIPMENT	204,504	168,449	181,500	181,500	181,500	0
04	OPERATIONA	L EXPENSES	1,433,612	1,399,052	1,404,700	1,404,700	1,404,700	0
	56050	COMPUTER EQUIP MAINT SERVICE	348,265	350,551	340,000	400,000	400,000	-60,000
	56055	COMPUTER SERVICES	1,895,777	1,551,229	1,371,000	1,483,000	1,573,000	-202,000
	56165	MANAGEMENT SERVICES	80,000	80,000	80,000	80,000	80,000	0
05	SPECIAL SERV	ICES	2,324,042	1,981,780	1,791,000	1,963,000	2,053,000	-262,000
	53200	PRINCIPAL & INTEREST DEBT SERV	307,877	387,151	395,000	395,000	395,000	0
06	OTHER FINAN		307,877	387,151	395,000	395,000	395,000	0
01108	INFORMATIO	N TECHNOLOGY SERVICE	5,456,021	5,412,307	5,391,335	5,633,261	5,725,628	-334,293

This page left blank intentionally.

## GENERAL GOVERNMENT DIVISIONS SMALL & MINORITY BUSINESS ENTERPRISE

## MISSION STATEMENT

Small & Minority Business Enterprise's (SMBE) priority is developing and enhancing the expansion of small businesses in the City of Bridgeport through reliable and proven programs that educate, expand, and expose SMBE's that are active in the city. SMBE also focuses on developing new businesses (startups) by assisting with the tools necessary to become legal entities. SMBE's goals are to provide support and advantages to local business owners. The department has targeted focus areas based on interaction with business owners, stakeholders, and local organizations.



## Vacant

Manager

### REVENUE SUMMARY

Not Applicable

#### APPROPRIATION SUMMARY

Org#	<b>Object Description</b>					FY 2025	FY25 Mayor
				FY 2024	FY 2025	Mayor	Prop. Vs
		FY 2022	FY 2023	Modified	Requested	Proposed	FY24 Mod.
		Actuals	Actuals	Budget	Budget	Budget	Budget
01112 SMAI	L & MINORITY BUSINESS ENT.						
01	L PERSONNEL SERVICES	197,668	188,784	209,317	209,317	198,711	10,606
02	2 OTHER PERSONNEL SERV	4,521	0	900	900	900	0
03	3 FRINGE BENEFITS	56,210	62,422	76,583	65,561	112,197	-35,614
04	4 OPERATIONAL EXPENSES	4,866	6,586	10,500	10,500	10,500	0
05	5 SPECIAL SERVICES	-2,611	76,985	151,200	171,200	171,200	-20,000
		260,654	334,777	448,500	457,478	493,508	-45,008

#### PERSONNEL SUMMARY

							FY24	FY25	FY25 Mayor	FY25 Mayor
		FY24	FY25				Modified	Requested	Proposed	Prop. Vs FY24
Org Code	Title	Budget	Budget	VAC.	NEW	UNF.	Budget	Budget	Budget	Mod. Budget
	SPECIAL PROJECT COORDINATOR	0.00	2.00	0.00	2.00	0.00	0	0	146,686	-146,686
	PROJECT MANAGER	1.00	0.00	0.00	0.00	1.00	95,385	95,385	0	95,385
	ASSISTANT SPECIAL PROJECT MNGR	1.00	0.00	0.00	0.00	1.00	61,907	61,907	0	61,907
01112000	ADMINISTRATIVE ASSISTANT	1.00	1.00	0.00	0.00	0.00	52,025	52,025	52,025	0
SMALL & N	/INORITY BUSINESS ENTERPRISE	3.00	3.00	0.00	2.00	2.00	209,317	209,317	198,711	10,606

#### FY 2024-2025 PROPOSED GENERAL FUND BUDGET SMALL & MINORITY BUSINESS ENTERPRISE PROGRAM HIGHLIGHTS

	ACTUAL	ACTUAL	ACTUAL	ACTUAL	6 MONTH	ESTIMATED	ESTIMATED
SERVICE INDICATORS	2019-2020	2020-2021	2021-2022	2022-2023	2023-2024	2023-2024	2024-2025
SMALL & MINORITY BUSINESS ENTERPRISE							
Public Awareness Events	8	25	51	4	4	8	16
Attendance at Public Awareness Events	200	535	1000	111	200	432	400
Total Number of people impacted by programming	100	300	500	150	200	500	600
New Businesses Registered	43	47	304	91	24	44	50
African American Businesses	43	47	289	33	11	29	35
Hispanic Businesses	26	10	67	12	5	8	20
Causian Businesses	7	6	10	4	0	1	5
Other Businesses		4	5	5	3	6	10

## FY 2024 - 2025 SHORT TERM GOALS (To be achieved within one (1) year or less):

- 1. Engage downtown merchants in developing methods to increase traffic to downtown businesses. (MG5)
- 2. Continued support for businesses with access to capital and procurement opportunities. (MG2, MG5)
- 3. Providing MBEs opportunities to assist in anti-blight efforts. (MG3)
- 4. Continue to promote and engage business owners on Working Wheels. (MG5)

## FY 2024 - 2025 MEDIUM-TERM GOALS (To be achieved within 1-5 years):

- 1. Completing the city-wide Disparity Study. The law firm that will conduct the study has been selected. (MG5)
- 2. Hosting a variety of small business networking events. (MG5)
- 3. Small business access to capital partnership with Community Economic Development Fund. (MG2, MG5)
- 4. Continued support for the Employment Opportunities Ordinance. Assisting new developers with satisfying the set-aside goal for local recruitment. (MG2, MG5)

FY 2024 - 2025 LONG-TERM GOALS (To be achieved in greater than 5 years):

- 1. Workforce development through partnerships with local and statewide organizations. (MG2, MG5)
- 2. Increase Hispanic participation in city procurement. (MG5)
- 3. Double the capacity of our outreach efforts. (MG5)

## FY 2023 – 2024 GOALS STATUS UPDATE:

- 1. 8 networking events in 2023.
- 2. Partnered with Downtown Special Services District (DSSD) and Bridgeport Regional Business Council (BRBC) on outreach events this year.
- 3. Implemented New Loan Fund Program.
- 4. Creation of workforce development initiative with a partnership with Emerge & MIRA, sponsored by ARPA funds.

## FY 2023 - 2024 ADDITIONAL TARGETED ACCOMPLISHMENTS:

1. Registered 44 new small businesses.

## FY 2024-2025 PROPOSED GENERAL FUND BUDGETSMALL & MINORITY BUSINESS ENTERPRISEPROGRAM HIGHLIGHTS

Goals	Original target percentage (%) of goals to be completed July - June (2023- 2024).	Actual or Estimated percentage (%) of goals achieved July- June (2023- 2024).	Reason for shortfall/success.
FY 2023-2024 Short-Term (ST) Goals (Less than 1 year).			
ST#1	100%	100%	Closed out ARPA grants.
ST#2	100%	50%	Missed our target by half (20).
ST#3	100%	100%	Programs working in favor of SMBEs.
FY 2023-2024 Medium-Term (MT) Goals (1-5 Years).			
MT#1	100%	100%	Projects exceeded goals for EOE.
MT#2	100%	100%	Eight events, each event over capacity.
MT#3	100%	10%	Projects were not readily available.

## APPROPRIATION SUPPLEMENT

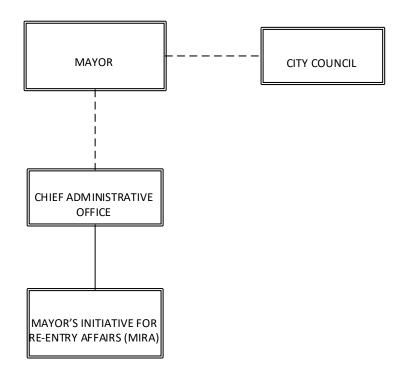
							FY 2025	
					FY 2024	FY 2025	Mayor	FY25 Mayor
			FY 2022	FY 2023	Modified	Requested	Proposed	Prop. Vs FY24
Org#	Object	# Object Description	Actuals	Actuals	Budget	Budget	Budget	Mod. Budget
01112	SMALL & MIN	IORITY BUSINESS ENT.						
	51000	FULL TIME EARNED PAY	197,668	188,784	209,317	209,317	198,711	10,606
01	PERSONNEL S	ERVICES	197,668	188,784	209,317	209,317	198,711	10,606
	51140	LONGEVITY PAY	0	0	900	900	900	0
	51156	UNUSED VACATION TIME PAYOU	4,521	0	0	0	0	0
02	OTHER PERSC	ONNEL SERV	4,521	0	900	900	900	0
	52360	MEDICARE	2,833	2,634	2,866	2,859	2,352	514
	52385	SOCIAL SECURITY	1,567	0	0	0	7,212	-7,212
	52504	MERF PENSION EMPLOYER CONT	32,563	40,705	53,083	42,680	40,914	12,169
	52917	HEALTH INSURANCE CITY SHARE	19,248	19,082	20,634	20,022	61,719	-41,085
03	FRINGE BENE	FITS	56,210	62,422	76,583	65,561	112,197	-35,614
	53605	MEMBERSHIP/REGISTRATION FEES	500	500	600	600	600	0
	53705	ADVERTISING SERVICES	0	500	3,000	3,000	3,000	0
	53750	TRAVEL EXPENSES	0	0	900	900	900	0
	54595	MEETING/WORKSHOP/CATERING FOOD	0	808	1,000	1,000	1,000	0
	54675	OFFICE SUPPLIES	2,398	2,833	3,000	3,000	3,000	0
	55150	OFFICE EQUIPMENT	1,968	1,945	2,000	2,000	2,000	0
04	OPERATIONA	L EXPENSES	4,866	6,586	10,500	10,500	10,500	0
	56180	OTHER SERVICES	2,647	76,985	150,000	170,000	170,000	-20,000
	59015	PRINTING SERVICES	-5,258	0	1,200	1,200	1,200	0
05	SPECIAL SERV	ICES	-2,611	76,985	151,200	171,200	171,200	-20,000
01112	SMALL & MIN	IORITY BUSINESS ENT.	260,654	334,777	448,500	457,478	493,508	-45,008

## HEALTH DIVISIONS: HEALTH & SOCIAL SERVICES MAYOR'S INITIATIVE FOR RE-ENTRY AFFAIRS (MIRA)

## MISSION STATEMENT

During the earliest stage possible in the supervision/incarceration process we will provide the highest quality of service, while enhancing public safety in the community and the lives of those we serve. To reduce recidivism and lessen the burden on government by helping ex-offenders through personal development, career readiness, and strategies for success.

Our primary goal is to help integrate individuals back into the community by providing necessary tools, support and resources for their success. Our aim is to have a positive impact on individuals' lives and assist in their transformation to becoming productive citizens who are healthy mentally and physically, employed, financially literate, and involved in positive, healthy lifestyles.



#### Elizabeth Rivera-Rodriguez Manager

#### **REVENUE SUMMARY**

Not Applicable

#### APPROPRIATION SUMMARY

Org#	<b>Object Description</b>					FY 2025	FY25 Mayor
				FY 2024	FY 2025	Mayor	Prop. Vs
		FY 2022	FY 2023	Modified	Requested	Proposed	FY24 Mod.
		Actuals	Actuals	Budget	Budget	Budget	Budget
01113 CITIST	AT / MIRA PROGRAM						
01	PERSONNEL SERVICES	109,454	102,621	164,296	164,296	164,296	0
03	FRINGE BENEFITS	52,228	29,049	70,096	36,381	36,609	33,487
04	OPERATIONAL EXPENSES	2,149	5,245	9,400	9,400	9,400	0
05	SPECIAL SERVICES	4,458	18,774	26,000	26,000	26,000	0
		168,290	155,690	269,792	236,077	236,305	33,487

### PERSONNEL SUMMARY

							FY24	FY25	FY25 Mayor	FY25 Mayor
		FY24	FY25				Modified	Requested	Proposed	Prop. Vs FY24
Org Code	Title	Budget	Budget	VAC.	NEW	UNF.	Budget	Budget	Budget	Mod. Budget
	ASSISTANT SPECIAL PROJECT MNGR	1.00	1.00	0.00	0.00	0.00	65,757	65,757	65,757	0
01113000	CLERICAL ASSISTANT (40 HRS)	1.00	1.00	0.00	0.00	0.00	48,539	48,539	48,539	0
CITISTAT/ MIRA PROGRAM		2.00	2.00	0.00	0.00	0.00	114,296	114,296	114,296	0

#### FY 2024-2025 PROPOSED GENERAL FUND BUDGET MAYOR'S INITIATIVE FOR RE-ENTRY AFFAIRS PROGRAM HIGHLIGHTS

	ACTUAL	ACTUAL	ACTUAL	ACTUAL	6 MONTH	ESTIMATED	ESTIMATED
SERVICE INDICATORS	2019-2020	2020-2021	2021-2022	2022-2023	2023-2024	2023-2024	2024-2025
Mayor's Initative For Reentry Affairs							
Public Awareness/ Community Events	8	25	51	46	23	49	53
Attendance at Public Awareness Events	200	535	1000	1380	690	1446	1518
Total Number of people impacted by programming	100	300	500	1104	552	1159	1235
New MIRA Participants Registered	43	47	304	278	139	292	307
Participant Referrals	43	47	289	139	69	146	153
Participant Employment Placement	26	10	67	38	19	40	42
Participant Housing Placement	7	6	10	25	12	27	29
Participant Health & Education Placement		4	5	13	7	14	15

## FY 2024 - 2025 SHORT TERM GOALS (To be achieved within one (1) year or less):

- 1. Create wrap around services in partnership with University of Bridgeport's (UB) COB ARPA Funded Reentry. (MG1, 2, 3, 5)
- 2. Entrepreneurial Reentry program. (MG1, 2, 3, 5)
- 3. Financial literacy program and curriculum at HomeBridge with Connecticut Association for Human Services (CAHS). (MG2, 3)
- 4. Anti-violence and intervention programming with credible messengers. (MG3)
- 5. Resupply emergency back-packs and duffel bags for men and women returning home. (MG3)
- 6. Partner with Housatonic Community College (HCC) for human services/peer support intern program. (MG3)
- 7. Expungement and Clean Slate programming. (MG3)
- 8. Find additional funding for housing and other needed resources for the reentry population. (MG1, 2, 3, 4)

## FY 2024 - 2025 MEDIUM-TERM GOALS (To be achieved within 1-5 years):

- 1. Digitize MIRA physical records.
- 2. Update CT DMV MIRA Memorandum of Understanding (MOU) for long term partnership.
- 3. Create Saturday Academy academic and social emotional programming for kids with justice impacted or currently incarcerated parents.
- 4. Work with BPT public library to create entrepreneurial hub space in library on Broad St.

## FY 2024 - 2025 LONG-TERM GOALS (To be achieved in greater than 5 years):

1. Produce a research white paper on public safety impact and reduction in recidivism based on MIRA services since inception of program.

## FY 2023 – 2024 GOALS STATUS UPDATE:

- 1. Create wrap around services in partnership with University of Bridgeport's COB ARPA Funded Reentry. *This goal is ongoing and discussions with UB continue*.
- 2. Entrepreneurial Reentry Program (ERP). *The ERP continues in partnership with Barry Diamond and the P.R.I.D.E. (People Reentering Into Doing Entrepreneurship) program.*
- 3. Summer youth program for Bridgeport Families and Friends programming. *This program remains in the planning process but is being piloted in the form of academic Saturday programming.*

- 4. Financial literacy program and curriculum at HomeBridge with Connecticut Association for Human Services (CAHS). *This programming is ongoing and takes place weekly*.
- 5. Anti-violence and intervention programming with credible messengers. *There are no current updates regarding this initiative, momentum has stalled due to lack of funding*.
- 6. Resupply emergency back-packs and duffel bags for men and women returning home. *This process is ongoing and should be completed once budget revision is done for Bridgeport Families First 2<sup>nd</sup> chance funding.*
- 7. Partner with Housatonic Community College (HCC) for human services/peer support intern program. *This goal is ongoing, and discussions continue with HCC. Execution has been delayed due to administrative changes and public college/university unification*.
- 8. Expungement and Clean Slate programming. *This programming remains in flux due to delays* occurring on the state level. There has been one informational presentation program held in partnership with Congregations Organized for a New Connecticut (CONECT).
- 9. Digitize MIRA physical records. *This process has been stalled but will be getting a much-needed jump start with the addition of a couple college interns from the University of New Haven and the University of Bridgeport.*
- 10. Update CT DMV MIRA MOU for long term partnership. Long term partnership with CT DMV has been stalled due to needed updates to the Memorandum of Agreement (MOA) and administrative and leadership changes on the DMV side.
- 11. Produce a research white paper on public safety impact and reduction in recidivism based on MIRA services since inception of program. *University partner has left the state and has been integrating into a new environment. Once they have fully acclimated, immediate renewal of research project will resume.*

Goals	Original target percentage (%) of goals to be completed July - June (2023- 2024).	Actual or Estimated percentage (%) of goals achieved July-June (2023- 2024).	Reason for shortfall/success.
FY 2023-2024 Short-Term (ST)			
Goals (Less than 1 year).			
ST#1	50	50	More partnership with SMBE
			department.
ST#2	100	100	Established partnership and funding
			for program at University of BPT.
			More funding was procured from
			United Way Social Equity Fund.
ST#3	50	0	Not enough funding or properly
			trained staff.
ST#4	100	100	In partnership with CHAS,
			programming is running smoothly.
ST#5	50	0	Anti-violence and intervention
			programming with credible
			messengers has not taken off. Need
			more coordination with BPT PD and
			affiliated community organizations.

## FY 2024-2025 PROPOSED GENERAL FUND BUDGET MAYOR'S INITIATIVE FOR RE-ENTRY AFFAIRS PROGRAM HIGHLIGHTS

ST #6	65	0	Need to finish budget revision and modification for grant funding to resupply back packs and duffel bags.
ST #7	100	0	Clean Slate legislation although passed was delayed due to technical issues on the state level.
FY 2023-2024 Medium-Term (MT) Goals (1-5 Years).			
MT#1	50	50	Need to connect with interns to complete digitization of MIRA records.
MT#2	65	45	Following up with DMV and BPT City Attorney's Office.
FY 2023-2024 Long-Term (LT) Goals (Greater than 5 years).			
LT#1	25	25	PhD Professor transferred to different university outside of the state which has made connection difficult. We foresee that changing this semester once he has better acclimated in the new role and environment.

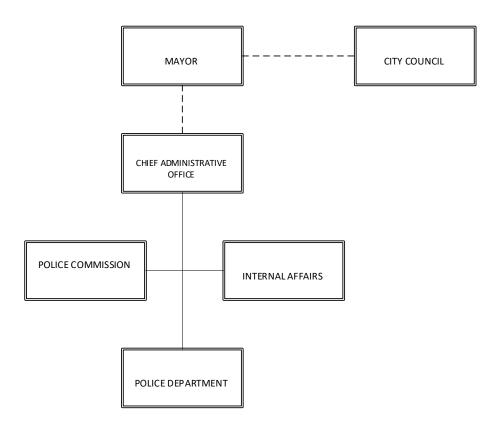
#### APPROPRIATION SUPPLEMENT

							FY 2025	
					FY 2024	FY 2025	Mayor	FY25 Mayor
			FY 2022	FY 2023	Modified	Requested	Proposed	Prop. Vs FY24
Org#	Object	# Object Description	Actuals	Actuals	Budget	Budget	Budget	Mod. Budget
01113	CITISTAT / MI	RA PROGRAM						
	51000	FULL TIME EARNED PAY	100,729	87,141	114,296	114,296	114,296	0
	51099	CONTRACTED SALARIES	8,725	15,480	50,000	50,000	50,000	0
01	PERSONNEL S	ERVICES	109,454	102,621	164,296	164,296	164,296	0
	52360	MEDICARE	1,413	1,194	1,323	1,569	1,569	-246
	52385	SOCIAL SECURITY	1,244	58	1,942	1,942	1,942	0
	52504	MERF PENSION EMPLOYER CONT	15,561	18,577	28,985	23,305	23,533	5,452
	52917	HEALTH INSURANCE CITY SHARE	34,011	9,221	37,846	9,565	9,565	28,281
03	FRINGE BENE	FITS	52,228	29,049	70,096	36,381	36,609	33,487
	53605	MEMBERSHIP/REGISTRATION FEES	0	0	500	500	500	0
	53705	ADVERTISING SERVICES	0	75	1,300	1,300	1,300	0
	53750	TRAVEL EXPENSES	0	810	1,000	1,000	1,000	0
	54595	MEETING/WORKSHOP/CATERING FOOD	648	1,051	2,000	2,000	2,000	0
	54675	OFFICE SUPPLIES	1,000	792	1,000	1,000	1,000	0
	54705	SUBSCRIPTIONS	0	493	500	500	500	0
	54725	POSTAGE	0	0	300	300	300	0
	55150	OFFICE EQUIPMENT	501	2,024	0	2,800	2,800	-2,800
	55155	OFFICE EQUIPMENT RENTAL/LEAS	0	0	2,800	0	0	2,800
04	OPERATIONA	L EXPENSES	2,149	5,245	9,400	9,400	9,400	0
	56180	OTHER SERVICES	4,458	18,774	25,000	25,000	25,000	0
	59015	PRINTING SERVICES	0	0	1,000	1,000	1,000	0
05	SPECIAL SERV	ICES	4,458	18,774	26,000	26,000	26,000	0
01113	CITISTAT / MI	RA PROGRAM	168,290	155,690	269,792	236,077	236,305	33,487

This page left blank intentionally.

### MISSION STATEMENT

The Bridgeport Police Department is committed to partnering with the community to provide quality police services and to create a safe environment through fair and impartial enforcement of the law. We promote dignity and respect while recognizing the needs of our diverse community in our responsibility to maintain order and protect individual rights.



#### **Core Values**

**Professionalism** - We are committed to excellence in policing by recognizing the importance of training, personal effort, teamwork, technology and strong professional standards.

**Leadership** - We recognize that without leadership there is no direction. We are dedicated to promoting and mentoring leaders so that our community has the highest respect for our officers.

**Accountability** - We empower our employees to act with confidence and hold them responsible for their actions as well as their inactions.

**Transparency** – We are committed to being open and honest with the public at all times. We will also have a duty to protect informants and confidential information.

**Ethics** - We are committed to performing our work and engaging the community with the highest degree of honesty, integrity and professionalism.

Roderick Porter Chief of Police

#### **REVENUE SUMMARY**

Org#	<b>Object Description</b>			FY 2024		FY 2025	FY25 Mayor
		FY 2022	FY 2023	Modified	FY 2025	Mayor	Prop. Vs FY24
		Actuals	Actuals	Budget	Requested	Proposed	Mod. Budget
01250 PO	LICE ADMINISTRATION						
413	45 ATV / DIRT BIKE FEES	500	3,500	0	0	0	0
413	62 JUNK DEALER PERMIT	1,400	700	2,000	2,000	2,000	0
413	63 AUCTIONEER LICENSE	0	0	150	150	150	0
413	64 OUTDOOR EXHIBITION LICENSE	0	0	1,000	1,000	1,000	0
413	65 ACCIDENT TOWERS LIST PERMIT	0	0	15,000	15,000	15,000	0
413	66 REDEEMED VEHICLES SURCHARGE	10,500	0	125,000	125,000	125,000	0
413	67 ABANDONED VEHICLES SURCHARGE	2,000	900	17,000	17,000	17,000	0
413	73 POLICE CERTIFICATION REIMBURSE	0	43,777	0	0	0	0
413	74 VEHICLE SURCHARGE	0	0	8,000	8,000	8,000	0
413	80 POLICE DEPT TELEPHONE COMMISSI	0	0	500	500	500	0
415	12 RECLAIMED DOG	9,785	12,753	14,000	14,000	14,000	0
415	38 COPIES	0	0	16,500	16,500	16,500	0
415	93 PUBLIC HALL PERMIT	818	1,000	2,000	2,000	2,000	0
416	42 PERMITS	114,752	78,209	85,000	85,000	85,000	0
416	43 SPECIAL EVENTS OT REIMBURSEMNT	0	0	350,000	350,000	350,000	0
416	44 OUTSIDE OVERTIME REIMBURSEMENT	6,546,524	5,986,420	4,800,000	5,200,000	5,200,000	400,000
416	45 OUTSIDE OVERTIME SURCHARGE	577,959	307,071	535,000	600,000	600,000	65,000
416	46 TOWING FINES	10,875	0	60,000	60,000	60,000	0
416	47 VENDORANNUALREGISTRATIONFEES	24,030	31,285	21,000	21,000	21,000	0
416	49 POLICE REPORTS	49,972	44,834	50,000	50,000	50,000	0
416	50 PARKING VIOLATIONS	945,328	1,093,189	0	0	0	0
416	51 COMMERCIAL ALARMS 54%	13,535	-496	14,000	14,000	14,000	0
416	52 RESIDENTIAL ALARMS 46%	0	0	200	200	200	0
416	83 SCHOOL BUS VIOLATION FINES	0	0	250,000	250,000	50,000	-200,000
416	84 CITY FINGER PRINT FEE	0	0	0	0	0	0
01250 PO	LICE ADMINISTRATION	8,307,979	7,603,142	6,366,350	6,831,350	6,631,350	265,000

#### APPROPRIATION SUMMARY

Org#		<b>Object Description</b>					FY 2025	
					FY 2024	FY 2025	Mayor	FY25 Mayor
			FY 2022	FY 2023	Modified	Requested	Proposed	Prop. Vs FY24
			Actuals	Actuals	Budget	Budget	Budget	Mod. Budget
01250	POLICE	ADMINISTRATION						
	01	PERSONNEL SERVICES	11,558	11,421	94,120	94,120	94,120	0
	02	OTHER PERSONNEL SERV	-261,828	-706,485	14,019,750	14,419,750	14,419,750	-400,000
	03	FRINGE BENEFITS	11,651,480	9,937,944	11,897,222	12,337,417	12,407,417	-510,195
	04	OPERATIONAL EXPENSES	3,194,767	2,199,597	2,437,829	2,449,829	2,469,829	-32,000
	05	SPECIAL SERVICES	1,192,553	1,328,563	1,801,853	1,801,853	1,816,853	-15,000
	06	OTHER FINANCING USES	20,821,072	20,684,010	21,616,620	22,797,163	22,797,163	-1,180,543
			36,609,601	33,455,050	51,867,394	53,900,132	54,005,132	-2,137,738

BUDGET DETAIL

#### APPROPRIATION SUMMARY

Org#		Object Description					FY 2025	
					FY 2024	FY 2025	Mayor	FY25 Mayor
			FY 2022	FY 2023	Modified	Requested	Proposed	Prop. Vs FY24
			Actuals	Actuals	Budget	Budget	Budget	Mod. Budget
01251	POLICE	PATROL						
	01	PERSONNEL SERVICES	18,765,895	16,829,134	17,446,053	19,154,177	19,154,177	-1,708,124
	02	OTHER PERSONNEL SERV	12,560,711	12,190,960	227,500	195,475	195,475	32,025
	03	FRINGE BENEFITS	13,221,673	11,436,705	11,599,779	10,650,412	10,970,597	629,182
			44,548,280	40,456,800	29,273,332	30,000,064	30,320,249	-1,046,917
01252	POLICE	DETECTIVE						
	01	PERSONNEL SERVICES	3,315,984	3,563,158	4,000,886	4,472,286	4,472,286	-471,400
	02	OTHER PERSONNEL SERV	1,734,085	2,212,125	71,025	58,275	58,275	12,750
	03	FRINGE BENEFITS	2,426,767	2,671,728	2,457,610	2,289,737	2,354,000	103,610
			7,476,835	8,447,011	6,529,521	6,820,298	6,884,561	-355,040
01253	POLICE	TRAFFIC						
	01	PERSONNEL SERVICES	623,687	638,378	767,014	859,869	859,869	-92,855
	02	OTHER PERSONNEL SERV	320,032	362,809	2,625	3,000	3,000	-375
	03	FRINGE BENEFITS	437,697	452,811	404,996	410,301	424,704	-19,708
			1,381,417	1,453,997	1,174,635	1,273,170	1,287,573	-112,938
01254	POLICE	NARCOTICS & VICE						
	01	PERSONNEL SERVICES	802,357	606,286	953,692	1,051,994	1,051,994	-98,302
	02	OTHER PERSONNEL SERV	549,730	544,136	9,525	7,575	7,575	1,950
	03	FRINGE BENEFITS	771,398	646,653	577,549	616,976	632,084	-54,535
			2,123,485	1,797,075	1,540,766	1,676,545	1,691,653	-150,887
01255	POLICE	TRAINING						
	01	PERSONNEL SERVICES	59,257	63,356	70,467	79,311	79,311	-8,844
	02	OTHER PERSONNEL SERV	24,114	32,990	2,550	2,550	2,550	0
	03	FRINGE BENEFITS	46,703	28,992	23,530	33,374	34,770	-11,240
			130,074	125,338	96,547	115,235	116,631	-20,084
01256	POLICE	RECORDS						
	01	PERSONNEL SERVICES	358,319	317,474	477,566	521,535	521,535	-43,969
	02	OTHER PERSONNEL SERV	43,051	11,116	5,654	5,804	5,804	-150
	03	FRINGE BENEFITS	217,137	155,591	203,663	193,738	194,514	9,149
			618,508	484,181	686,883	721,077	721,853	
01257	POLICE	COMMUNICATIONS	-		-	-	-	-
	01	PERSONNEL SERVICES	634,533	529,485	691,480	773,696	773,696	-82,216
	02	OTHER PERSONNEL SERV	303,431	390,771	10,425	8,475	8,475	
	03	FRINGE BENEFITS	453,216	433,674	379,709	379,588	388,384	
		-	1,391,179	1,353,930	1,081,614	1,161,759	1,170,555	
01258	POLICE	AUXILIARY	, , -	, .,	, ,	, ,	, -,-30	,
	01	PERSONNEL SERVICES	3,342,022	3,178,208	4,211,808	4,626,787	4,631,594	-419,786
	02	OTHER PERSONNEL SERV	1,864,849	2,098,976	25,350	20,250	20,250	
	03	FRINGE BENEFITS	2,461,230	2,493,890	2,559,822		2,578,924	
	05							

Org#	<b>Object Description</b>					FY 2025	
				FY 2024	FY 2025	Mayor	FY25 Mayor
		FY 2022	FY 2023	Modified	Requested	Proposed	Prop. Vs FY24
		Actuals	Actuals	Budget	Budget	Budget	Mod. Budget
01259 POLICE	UNASSIGNED						
01	PERSONNEL SERVICES	3,214,315	2,881,936	3,787,997	3,935,836	3,966,756	-178,759
02	OTHER PERSONNEL SERV	1,480,568	1,479,961	31,402	24,352	24,352	7,050
03	FRINGE BENEFITS	1,717,079	1,708,115	1,539,407	1,425,234	1,451,226	88,181
		6,411,962	6,070,012	5,358,806	5,385,422	5,442,334	-83,528
0125A POLICE	SPECIAL EVENTS OVERTIME						
02	OTHER PERSONNEL SERV	0	0	1,300,000	1,300,000	1,300,000	0
03	FRINGE BENEFITS	0	0	0	0	0	0
		0	0	1,300,000	1,300,000	1,300,000	0

#### PERSONNEL SUMMARY

							FY24	FY25	FY25 Mayor	FY25 Mayor
		FY24	FY25				Modified	Requested	Proposed	Prop. Vs FY24
Org Code	Title	Budget	Budget	VAC.	NEW	UNF.	Budget	Budget	Budget	Mod. Budget
	POLICE OFFICER	169.00	169.00	24.00	0.00	0.00	12,551,537	13,599,154	13,599,154	-1,047,617
	POLICE DETECTIVE	11.00	11.00	0.00	0.00	0.00	934,296	1,060,160	1,060,160	-125,864
	POLICE SERGEANT	28.00	28.00	9.00	0.00	0.00	2,420,180	2,714,116	2,714,116	-293,936
	POLICE LIEUTENANT	8.00	8.00	0.00	0.00	0.00	789,616	901,706	901,706	-112,090
	POLICE CAPTAIN	5.00	5.00	1.00	0.00	0.00	571,555	637,230	637,230	-65,675
	<b>DETENTION OFFICER PRE 6/09</b>	6.00	6.00	0.00	0.00	0.00	268,038	292,890	292,890	-24,852
	DETENTION OFFICER	10.00	10.00	6.00	0.00	0.00	410,831	448,920	448,920	-38,089
01251000	ATTRITION	-7.00	-7.00	0.00	0.00	0.00	-500,000	-500,000	-500,000	0
POLICE PA	TROL	230.00	230.00	40.00	0.00	0.00	17,446,053	19,154,177	19,154,177	-1,708,124
	TYPIST I (35 HOURS)	1.00	1.00	0.00	0.00	0.00	47,701	52,124	52,124	-4,423
	POLICE DETECTIVE	36.00	36.00	5.00	0.00	0.00	3,057,696	3,439,377	3,439,377	-381,681
	POLICE SERGEANT	6.00	6.00	1.00	0.00	0.00	518,610	585,422	585,422	-66,812
	POLICE LIEUTENANT	1.00	1.00	0.00	0.00	0.00	99,399	112,993	112,993	-13,594
01252000	ASSISTANT CHIEF OF POLICE	2.00	2.00	2.00	0.00	0.00	277,480	282,370	282,370	-4,890
POLICE DE	<b>TECTIVE UNIT</b>	46.00	46.00	8.00	0.00	0.00	4,000,886	4,472,286	4,472,286	-471,400
	DATA ANALYST	1.00	1.00	0.00	0.00	0.00	46,074	50,346	50,346	-4,272
01253000	POLICE OFFICER	10.00	10.00	1.00	0.00	0.00	720,940	809,523	-	-88,583
POLICE TR/	AFFIC	11.00	11.00	1.00	0.00	0.00	767,014	859,869	859,869	-92,855
	DATA ANALYST	1.00	1.00	0.00	0.00	0.00	55,197	60,316	60,316	-5,119
	POLICE OFFICER	8.00	8.00	5.00	0.00	0.00	589,400	646,754	-	-57,354
	POLICE DETECTIVE	2.00	2.00	0.00	0.00	0.00	169,872	193,104		-23,232
	POLICE SERGEANT	1.00	1.00	1.00	0.00	0.00	86,435	94,137	-	-7,702
01254000	ADMINISTRATIVE SECRETARY	1.00	1.00	0.00	0.00	0.00	52,788	57,683	57,683	-4,895
POLICE NA	RCOTICS & VICE	13.00	13.00	6.00	0.00	0.00	953,692	1,051,994		-98,302
01255000	POLICE OFFICER	1.00	1.00	0.00	0.00	0.00	70,467	79,311	79,311	-8,844
POLICE TR/		1.00		0.00			70,467	79,311		-8,844
	TYPIST I (35 HOURS)	9.00	9.00	1.00	0.00	0.00	391,131	427,398	427,398	-36,267
01256000	POLICE SERGEANT	1.00	1.00		0.00		86,435	94,137		-7,702
POLICE REC		10.00	10.00		0.00		477,566	521,535		-43,969
01257000	POLICE SERGEANT	8.00	8.00	3.00	0.00	0.00	691,480	773,696	773,696	-82,216
	MMUNICATIONS	8.00	8.00		0.00		691,480	773,696		-82,216
								,	,	,

							FY24	FY25	FY25 Mayor	FY25 Mayor
		FY24	FY25				Modified	Requested	Proposed	Prop. Vs FY24
Org Code	Title	Budget	Budget	VAC.	NEW	UNF.	Budget	Budget	Budget	Mod. Budget
	GARAGE CLERK	1.00	1.00	0.00	0.00	0.00	60,289	65,880	65,880	-5,591
	ADMINISTRATIVE ASSISTANT	1.00	1.00	0.00	0.00	0.00	37,349	38,469	38,469	-1,120
	POLICE OFFICER	41.00	41.00	12.00	0.00	0.00	3,029,718	3,358,173	3,358,173	-328,455
	POLICE SERGEANT	2.00	2.00	1.00	0.00	0.00	172,870	192,394	192,394	-19,524
	POLICE LIEUTENANT	2.00	2.00	0.00	0.00	0.00	198,798	225,986	225,986	-27,188
	ASSISTANT ANIMAL CONTROL OFFICER	4.00	4.00	2.00	0.00	0.00	197,481	202,848	202,848	-5,367
	EQUIPMENT MECHANIC FOREMAN*	1.00	0.00	0.00	0.00	1.00	74,099	0	0	74,099
	MANAGER MUNICIPAL GARAGE*	0.00	1.00	0.00	1.00	0.00	0	92,166	96,973	-96,973
	ANIMAL CONTROL OFFICER	1.00	1.00	0.00	0.00	0.00	64,872	64,872	64,872	0
	KENNELPERSON	3.00	3.00	0.00	0.00	0.00	121,271	121,271	121,271	0
	MAINTAINER I (GRADE I)	1.00	1.00	1.00	0.00	0.00	32,580	35,963	35,963	-3,383
	FLEET MECHANIC	2.00	2.00	0.00	0.00	0.00	154,708	154,708	154,708	0
01258000	VICTIM ASSISTANCE COORDINATOR	1.00	1.00	0.00	0.00	0.00	67,773	74,057	74,057	-6,284
POLICE AU	POLICE AUXILLIARY SERVICE		60.00	16.00	1.00	1.00	4,211,808	4,626,787	4,631,594	-419,786

\* The Equipment Mechanic Foreman position has been upgraded to Manager Municipal Garage in FY25 because the two Fleet Mechanics that report to the Equipment Mechanic Foreman are currently earning more than their supervisor.

							FY24	FY25	FY25 Mayor	FY25 Mayo
		FY24	FY25				Modified	Requested	Proposed	Prop. Vs FY24
Org Code	Title	Budget	Budget	VAC.	NEW	UNF.	Budget	Budget	Budget	Mod. Budge
	CONSTITUENT SERVICES	1.00	1.00	0.00	0.00	0.00	47,321	51,709	51,709	-4,388
	PROJECT MANAGER (ITS PROGRAMMER)	1.00	1.00	1.00	0.00	0.00	97,000	97,000	97,000	(
	SPECIAL PROJ. COORDINATOR(KRONOS)*	2.00	2.00	2.00	0.00	0.00	163,000	163,000	163,000	
	ASSISTANT SPECIAL PROJECT MNGR***	7.00	6.00	4.00	0.00	1.00	430,130	370,130	370,130	60,00
	CLERICAL ASSIST/(P/T)(POLICE COMMISSION)	0.00	0.00	0.00	0.00	0.00	0	34,580	0	
	EXECUTIVE SECRETARY	1.00	1.00	0.00	0.00	0.00	71,749	75,215	75,215	-3,46
	ADMIN ASST TO BPD DEP CHF	1.00	1.00	1.00	0.00	0.00	63,337	65,237	65,237	-1,90
	PAYROLL CLERK POLICE(35 HOURS)***	0.00	1.00	0.00	1.00	0.00	0	68,513	68,513	-68,51
	TYPIST I (35 HOURS)	2.00	2.00	0.00	0.00	0.00	95,402	104,248	104,248	-8,84
	ACCOUNTING CLERK II (35 HOURS)	1.00	1.00	0.00	0.00	0.00	57,522	62,856	62,856	-5,33
	PAYROLL CLERK (35 HOURS)	2.00	2.00	1.00	0.00	0.00	118,092	109,302	109,302	8,79
	POLICE OFFICER	4.00	4.00	2.00	0.00	0.00	295,959	315,258	315,258	-19,29
	POLICE DETECTIVE	1.00	1.00	0.00	0.00	0.00	84,936	96,552	96,552	-11,61
	POLICE SERGEANT	6.00	6.00	2.00	0.00	0.00	518,610	581,302	581,302	-62,69
	POLICE LIEUTENANT	3.00	2.00	0.00	0.00	1.00	298,197	225,986	225,986	72,21
	POLICE DEPUTY CHIEF	1.00	1.00	0.00	0.00	0.00	131,460	149,440	149,440	-17,98
	CHIEF OF POLICE	1.00	1.00	0.00	0.00	0.00	159,385	159,385	159,385	
	SCHOOL CROSSING GUARD	0.00	0.00	0.00	0.00	0.00	965,000	985,000	985,000	-20,00
	PRESS SECRETARY(POLICE DEPT.)****	0.00	1.00	1.00	1.00	0.00	0	0	65,500	-65,50
	ALARM ADMINISTRATOR	1.00	1.00	1.00	0.00	0.00	46,563	49,884	49,884	-3,32
	CRIME ANALYST	1.00	1.00	0.00	0.00	0.00	47,010	64,890	64,890	-17,88
01259000	SECRETARIAL ASSISTANT	2.00	2.00	0.00	0.00	0.00	97,324	106,349	106,349	-9,02
<b>OLICE UN</b>	ASSIGNED	38.00	38.00	15.00	2.00	2.00	3,787,997	3,935,836	3,966,756	-178,75

\* The Project Manager (ITS Programmer) will be responsible for all Police Department software related programming, NexGen software Dash and Body camera repairs, etc. It is is a civilian position and the employee will be supervised by the ITS Director.

\*\* The two funded Special Project Coordinator positions will be civilians and they will be responsible for Police Department Kronos payroll system configuration and management.

\*\*\* Two(2) of the four(4) funded Assistant Special Project Manager positions in this department will be assigned to the police Fusion Center to execute the division functions.

\*\*\* One(1) of the funded and vacant Assistant Special Project Manager positions will be assigned and responsible for the department payroll data entry in the Police Outside Overtime office.

Please note that the unfunded Assistant Special Project Manager positions has been reclassified into the newly funded Payroll Clerk position and the position is currently filled. The newly filled Payroll Clerk position executes outside overtime payroll functions in the department.

\*\*\* One of the funded vacant Assistant Special Project Manager(Budget) positions will be responsible for all financial analysis in the Police Department and work with Central Grants department on all police related grant applications and monitoring.

\*\*\*\* The newly funded Press Secretary position will be responsible for all Police Department related communications. The employee will report directly to the Police Chief, as well as work in conjunction with the City Communications department.

							FY24	FY25	FY25 Mayor	FY25 Mayor
		FY24	FY25				Modified	Requested	Proposed	Prop. Vs
Org Code	Title	Budget	Budget	VAC.	NEW	UNF.	Budget	Budget	Budget	FY24 Mod
	SUMMARY ALL POLICE DIVISIONS									
	CONSTITUENT SERVICES	1.00	1.00	0.00	0.00	0.00	47,321	51,709	51,709	-4,388
	PROJECT MANAGER (ITS PROGRAMMER)	1.00	1.00	1.00	0.00	0.00	97,000	97,000	97,000	0
	SPECIAL PROJ. COORDINATOR(KRONOS)	2.00	2.00	2.00	0.00	0.00	163,000	163,000	163,000	0
	ASSISTANT SPECIAL PROJECT MNGR***	7.00	6.00	4.00	0.00	1.00	430,130	370,130	370,130	60,000
	CLERICAL ASSIST/(P/T)(POLICE COMMISSION)	0.00	0.00	0.00	0.00	0.00	0	34,580	0	0
	EXECUTIVE SECRETARY	1.00	1.00	0.00	0.00	0.00	71,749	75,215	75,215	-3,466
	GARAGE CLERK	1.00	1.00	0.00	0.00	0.00	60,289	65,880	65,880	-5,591
	ADMINISTRATIVE ASSISTANT	1.00	1.00	0.00	0.00	0.00	37,349	38,469	38,469	-1,120
	ADMIN ASST TO BPD DEP CHF	1.00	1.00	1.00	0.00	0.00	63,337	65,237	65,237	-1,900
	PAYROLL CLERK POLICE(35 HOURS)	0.00	1.00	0.00	1.00	0.00	0	68,513	68,513	-68,513
	DATA ANALYST	1.00	1.00	0.00	0.00	0.00	46,074	50,346	50,346	-4,272
	TYPIST I (35 HOURS)	12.00	12.00	1.00	0.00	0.00	534,234	583,770	583,770	-49,536
	DATA ANALYST	1.00	1.00	0.00	0.00	0.00	55,197	60,316	60,316	-5,119
	ACCOUNTING CLERK II (35 HOURS)	1.00	1.00	0.00	0.00	0.00	57,522	62,856	62,856	-5,334
	PAYROLL CLERK (35 HOURS)	2.00	2.00	1.00	0.00	0.00	118,092	109,302	109,302	8,790
	ASSISTANT CHIEF OF POLICE	2.00	2.00	2.00	0.00	0.00	277,480	282,370	282,370	-4,890
	CHIEF OF POLICE	1.00	1.00	0.00	0.00	0.00	159,385	159,385	159,385	0
	SCHOOL CROSSING GUARD	0.00	0.00	0.00	0.00	0.00	965,000	985,000	985,000	-20,000
	<b>DETENTION OFFICER PRE 6/09</b>	6.00	6.00	0.00	0.00	0.00	268,038	292,890	292,890	-24,852
	DETENTION OFFICER	10.00	10.00	6.00	0.00	0.00	410,831	448,920	448,920	-38,089
	ASSISTANT ANIMAL CONTROL OFFIC	4.00	4.00	2.00	0.00	0.00	197,481	202,848	202,848	-5,367
	EQUIPMENT MECHANIC FOREMAN****	1.00	0.00	0.00	0.00	1.00	74,099	0	0	74,099
	MANAGER MUNICIPAL GARAGE****	0.00	1.00	0.00	1.00	0.00	0	92,166	96,973	-96,973
	ANIMAL CONTROL OFFICER	1.00	1.00	0.00	0.00	0.00	64,872	64,872	64,872	0
	KENNELPERSON	3.00	3.00	0.00	0.00	0.00	121,271	121,271	121,271	0
	MAINTAINER I (GRADE I)	1.00	1.00	1.00	0.00	0.00	32,580	35,963	35,963	-3,383
	FLEET MECHANIC	2.00	2.00	0.00	0.00	0.00	154,708	154,708	154,708	0
	ATTRITION	-7.00	-7.00	0.00	0.00	0.00	-500,000	-500,000	-500,000	0
	PRESS SECRETARY(POLICE DEPT.)*****	0.00	1.00	1.00	1.00	0.00	0	0	65,500	-65,500
	VICTIM ASSISTANCE COORDINATOR	1.00	1.00	0.00	0.00	0.00	67,773	74,057	74,057	-6,284
	ALARM ADMINISTRATOR	1.00	1.00	1.00	0.00	0.00	46,563	49,884	49,884	-3,321
	CRIME ANALYST	1.00	1.00	0.00	0.00	0.00	47,010	64,890	64,890	-17,880
	ADMINISTRATIVE SECRETARY	1.00	1.00	0.00	0.00	0.00	52,788	57,683	57,683	-4,895
	SECRETARIAL ASSISTANT	2.00	2.00	0.00	0.00	0.00	97,324	106,349	106,349	-9,025
	POLICE OFFICER	233.00	233.00	44.00	0.00	0.00	17,258,021	18,808,173	18,808,173	-1,550,152
	POLICE DETECTIVE	50.00	50.00		0.00		4,246,800			
	POLICE SERGEANT	52.00	52.00	18.00	0.00	0.00	4,494,620			
	POLICE LIEUTENANT	14.00	13.00		0.00		1,386,010			
	POLICE CAPTAIN	5.00	5.00	1.00	0.00	0.00	571,555			
	POLICE DEPUTY CHIEF	1.00	1.00	0.00	0.00	0.00	131,460	149,440	149,440	-17,980
012500000-		417.00	417.00	01 00	2.00	2.00	22 400 002	25 475 404	25 544 340	2 104 255
012599999	TOTAL POLICE DEPTS. PERSONNEL	41/.00	41/.00	<b>31.00</b>	5.00	5.00	52,400,903	<b>3</b> 3,4/3,491	35,511,218	-3,104,255

## FY 2024-2025 PROPOSED GENERAL FUND BUDGET POLICE DEPARTMENT PROGRAM HIGHLIGHTS

	ACTUAL	ACTUAL	ACTUAL	ACTUAL	6 MONTH	ESTIMATED	ESTIMATED
SERVICE INDICATORS	2019-2020	2020-2021	2021-2022	2022-2023	2023-2024	2023-2024	2024-2025
POLICE DEPARTMENT							
911 calls received in Comm. Center (1)	102,044	110,783	107,785	107,156	57,011	114,000	115,000
Non-911 calls received in Comm. Center	129,147	108,117	165,620	73,961	46,457	95,000	110,000
Police Calls	110,948	106,238	99,956	75,158	39,125	80,000	90,000
Total call volume	342,139	325,138	373,361	181,117	103,468	209,000	225,000
VIOLENT CRIME INDICATORS							
Violent Crimes Reported	775	1,687	625	596	305	632	670
Violent Crimes Cleared	465	1,839	131	123	59	130	137
Property Crimes Reported	823	4,019	1,795	2,074	1,021	2,198	2,330
Property Crimes Cleared	551	2,987	133	235	117	249	264
ARREST INDICATORS							
Violent Crime Arrests (Adults)	400	144	128	105	50	98	103
Violent Crime Arrests (Juvenile)	79	23	23	20	7	23	24
Violent Crime Arrests (Total)	479	167	151	125	57	122	127
Property Crime Arrests (Adults)	415	236	229	105	43	110	116
Property Crime Arrests (Juvenile)	136	24	23	16	7	17	18
Property Crime Arrests (Total)	551	124	252	121	50	127	134
Drug Offenses (Adults)	374	204	237	187	62	197	208
Drug Offenses (Juvenile)	15	2	6	1	0	1	1
Drug Offenses (Total)	389	206	243	188	62	198	209
All Other Crimes (Adults)	4,271	3,911	4,071	2,150	982	2,273	2,402
All Other Crimes (Juvenile)	324	120	124	99	56	105	111
All Other Crimes (Total)	4,474	4,031	4,195	2,249	1,038	2,378	2,513
Total Arrests (Adult)	3,280	4,495	4,665	2,547	1,137	2,678	2,829
Total Arrests (Juvenile)	122	169	176	136	70	146	154
Total Arrests (Comprehensive)	3,396	4,664	4,841	2,683	1,207	2,825	2,983
TOTAL CRIME INDICATORS							
Total Violent & Property Crimes Reported	1,265	5,706	2,420	2,580	1,326	2,830	3,000
Total Violent & Property Crimes Cleared	810	4,826	264	237	176	379	401
TRAFFIC INCIDENT INDICATORS							
Total Traffic Fatalities	10	6	12	10	5	11	12
Number of Moving Violations Issued	2,247	1,806	2,153	2,581	980	2,728	2,883
Number of DUI arrests	35	39	5	51	37	54	57
POLICE INDICATORS							
Complaints against sworn personnel	88	114	103	111	N/A	113	115

# FY 2024-2025 PROPOSED GENERAL FUND BUDGETPOLICE DEPARTMENTPROGRAM HIGHLIGHTS

#### FY 2024 - 2025 SHORT TERM GOALS (To be achieved within one (1) year or less):

- 1. Transparency and Accountability.
- 2. Emergency Preparedness.
- 3. On-going recruitment / hiring/ retention.
- 4. Assemble a committee to explore a new police building.
- 5. Discover ways to improve the quality of life for all residents and visitors.

#### FY 2024 - 2025 MEDIUM-TERM GOALS (To be achieved within 1-5 years):

- 1. Community Policing.
- 2. Budget Efficiency.
- 3. Continue to improve and enhance storage locations for property/evidence to bolster efficiency.
- 4. Continued process to Tier III Accreditation status.
- 5. Traffic calming through use of red lights, speed cameras, and other traffic enforcement methods.

#### FY 2024 - 2025 LONG-TERM GOALS (To be achieved in greater than 5 years):

- 1. Crime Reduction.
- 2. Education and Outreach.
- 3. Citywide coverage of video surveillance in crime "hotspots" and other identified areas.
- 4. View sites and opportunities to establish/open a new and efficient police headquarters building.

#### FY 2023 – 2024 GOALS STATUS UPDATE:

- 1. Hiring to restore staffing level. *In 2023, 43 officers were hired. Currently we are processing 200 applicants*.
- 2. Continued partnership with Houses of Worship, local NRZ's and DSSD.
- 3. Midnight Basketball and Gifted Hands programs continue.

## FY 2023 - 2024 ADDITIONAL TARGETED ACCOMPLISHMENTS:

- 1. The Detective Bureau has far surpassed the national average for solving violent crimes.
- 2. Rolling out of LexisNexis to the City website for Crime stats offering better transparency.
- 3. Significant training opportunities are being presented to Command Staff.
- 4. National Integrated Ballistic Information Network (NIBIN) Program in the BPD was awarded a Gold Status by the State of CT.
- 5. Project Lifesaver was rolled out.
- 6. On-going Wingspan Operations.
- 7. On-going social media outreach to the public.
- 8. Several fundraising programs for local charities to include Autism Awareness, Children's Cancer, and Multiple Sclerosis.
- 9. On-going integration of social workers with police personnel and into the community.
- 10. On-going partnership with surrounding agencies to address violent crimes: State Violent Crimes Task Force.

## FY 2024-2025 PROPOSED GENERAL FUND BUDGET POLICE DEPARTMENT PROGRAM HIGHLIGHTS

Goals	Original target percentage (%) of goals to be completed July - June (2023- 2024).	Actual or Estimated percentage (%) of goals achieved July- June (2023- 2024).	Reason for shortfall/success.
FY 2023-2024 Short-Term (ST) Goals (Less than 1 year).			
ST#1 Transparency and Accountability	Ongoing	Ongoing	
ST#2 Emergency Preparedness	Ongoing	Ongoing	
FY 2023-2024 Medium-Term			
(MT) Goals (1-5 Years).			
MT#1 Community Policing	Ongoing	Ongoing	
MT#2 Budget Efficiency	Ongoing	Ongoing	
MT#3 Technology Integration	Ongoing	Ongoing	
MT#4 Training and Professional Development	Ongoing	Ongoing	
FY 2023-2024 Long-Term (LT) Goals (Greater than 5 years).			
LT#1 Crime Reduction	Ongoing	Ongoing	
LT#2 Education and Outreach	Ongoing	Ongoing	
LT#3 Diversity and Inclusion	Ongoing	Ongoing	
LT#4 Mental Health and Wellness	Ongoing	Ongoing	

# FY 2024-2025 PROPOSED GENERAL FUND BUDGETPOLICE DEPARTMENTAPPROPRIATION SUPPLEMENT

							FY 2025	
Org#	Object	# Object Description	FY 2022 Actuals	FY 2023 Actuals	FY 2024 Modified Budget	FY 2025 Requested Budget	-	FY25 Mayor Prop. Vs FY24 Mod. Budget
-	POLICE ADMI		Actuals	Actuals	Duuger	Duuger	Duuger	Wou. Duuget
01230	51000	FULL TIME EARNED PAY	11,558	11,421	0	0	0	0
	51099	CONTRACTED SALARIES	0	0	85,000	85,000	85,000	0
	51100	PT TEMP/SEASONAL EARNED PA	0	0	9,120	9,120	9,120	0
01	PERSONNEL S		11,558	11,421	94,120	94,120	94,120	0
	51102	ACTING PAY	0	0	30,000	30,000	30,000	0
	51106	REGULAR STRAIGHT OVERTIME	0	0	125,000	125,000	125,000	0
	51108	<b>REGULAR 1.5 OVERTIME PAY</b>	-262,184	-706,485	4,021,959	4,021,959	4,021,959	0
	51110	TEMP ACTING 1.5X OVERTIME	0	0	2,368	2,368	2,368	0
	51112	OUTSIDE PAY	0	0	3,895,000	3,895,000	4,095,000	-200,000
	51114	OUTSIDE OVERTIME 1.5X PAY	0	0	400,000	800,000	600,000	-200,000
	51116	HOLIDAY 2X OVERTIME PAY	0	0	41,949	41,949	41,949	0
	51122	SHIFT 2 - 1.5X OVERTIME	355	0	1,421,932	1,421,932	1,421,932	0
	51124	SHIFT 2 - 2X OVERTIME	0	0	29,302	29,302	29,302	0
	51128	SHIFT 3 - 1.5X OVERTIME	0	0	1,359,082	1,359,082	1,359,082	0
	51130	SHIFT 3 - 2X OVERTIME	0	0	23,408	23,408	23,408	0
	51134	TEMP SHIFT 2 DIFFERENTIAL	0	0	335,485	335,485	335,485	0
	51136	TEMP SHIFT 3 DIFFERENTIAL	0	0	135,000	135,000	135,000	0
	51138	NORMAL STNDRD SHIFT DIFFER	0	0	66,680	66,680	66,680	0
	51318	PERSONAL DAY PAYOUT RETIREMENT	0	0	775,040	775,040	775,040	0
	51320	COMP TIME PAYOUT RETIREMENT	0	0	350,000	350,000	350,000	0
	51322	HOLIDAY PAYOUT RETIREMENT	0	0	950,000	950,000	950,000	0
	51324	LONGEVITY RETIREMENT	0	0	57,545	57,545	57,545	0
02	OTHER PERSO		-261,828	-706,485	14,019,750	14,419,750	14,419,750	-400,000
	52254	H & H INDEMNITY - POLICE	695,000	710,000	710,000	710,000	710,000	0
	52274	WORKERS' COMP INDM - POLIC	2,285,839	1,285,839	1,285,839	1,285,839	1,285,839	0
	52290	WORKERS' COMP MED - POLICE	1,075,000	1,100,000	1,100,000	1,100,000	1,100,000	0
	52360		2,545	166	0	0	0	
	52385	SOCIAL SECURITY	717	708	0	0	0	0
	52504		88,679	600,000	662,816	662,816	662,816	0
	52508	POLICE RELIEF PENSION FUND	1,550,000 5,953,360	1,099,963	1,099,963	1,057,503	1,057,503	42,460
	52512 52917	NORMAL COST- PENSION PLAN	5,953,360 340	5,072,475 23	7,038,604	7,521,259	7,521,259 0	-482,655
	52917	HEALTH INSURANCE CITY SHARE MERS PENSION AMORTIZATION	540 0	23 68,770	0	0	70,000	0 -70,000
03	FRINGE BENE		11,651,480	9,937,944	0 11,897,222	12,337,417	12,407,417	-510,195
05	53050	PROPERTY RENTAL/LEASE	96,867	40,250	235,200	235,200	235,200	-510,195
	53605	MEMBERSHIP/REGISTRATION FEES	4,724	3,403	4,000	4,000	4,000	0
	53610	TRAINING SERVICES	42,308	30,618	45,000	45,000	45,000	
	53705	ADVERTISING SERVICES	4,965	5,462	6,000	6,000	6,000	
	53705	TELEPHONE SERVICES	1,415	1,914	3,000	3,000	3,000	
	53750	TRAVEL EXPENSES	1,216	549	3,000	3,000	3,000	
	53905	EMP TUITION AND/OR TRAVEL REIM	91,207	96,323	110,000	110,000	100,000	
	54010	AUTOMOTIVE PARTS	303,728	393,625	340,000	340,000	340,000	
	54020	COMPUTER PARTS	0	2,352	5,000	5,000	5,000	
	54510	AGRICULTURAL SUPPLIES	0	0	304	304	304	
	54515	ANIMAL SUPPLIES	31,684	29,342	30,000	33,000	33,000	
	54520	ANIMALS	2,171	2,393	5,500	2,500	2,500	
	54530	AUTOMOTIVE SUPPLIES	10,098	9,907	10,000	12,000	12,000	
	54535	TIRES & TUBES	68,333	45,921	70,000	70,000	70,000	
	54540	BUILDING MATERIALS & SUPPLIE	5,692	4,377	6,451	6,451	6,451	
	54545	CLEANING SUPPLIES	1,494	3,568	3,700	3,700	3,700	
	54550	COMPUTER SOFTWARE	116,310	203,528	242,000	242,000	242,000	
	54555	COMPUTER SUPPLIES	8,087	6,763	10,750	10,750	10,750	
	54560	COMMUNICATION SUPPLIES	962	24,500	24,500	24,500	24,500	

## FY 2024-2025 PROPOSED GENERAL FUND BUDGET POLICE DEPARTMENT APPROPRIATION SUPPLEMENT

							FY 2025	
					FY 2024	FY 2025	Mayor	FY25 Mayor
			FY 2022	FY 2023	Modified	Requested	Proposed	Prop. Vs FY24
Org#	Object#	# Object Description	Actuals	Actuals	Budget	Budget	Budget	Mod. Budget
	54595	MEETING/WORKSHOP/CATERING FOOD	5,986	5,917	7,500	7,500	7,500	0
	54615	GASOLINE	660,237	663,435	600,000	600,000	635,000	-35,000
	54635	GASES AND EQUIPMENT	1,902	1,739	1,739	1,739	1,739	0
	54640	HARDWARE/TOOLS	16,891	15,500	15,500	15,500	15,500	0
	54655	LEATHER SUPPLIES	0	0	315	315	315	0
	54670	MEDICAL SUPPLIES	3,750	720	4,000	4,000	4,000	0
	54675	OFFICE SUPPLIES	76,596	74,820	75,000	85,000	80,000	-5,000
	54685	PERSONAL PRODUCTS	87	0	153	153	153	0
	54695	PHOTOGRAPHIC SUPPLIES	421	200	1,767	1,767	1,767	0
	54700	PUBLICATIONS	7,000	0	8,500	8,500	8,500	0
	54705	SUBSCRIPTIONS	0	1,640	2,500	2,500	2,500	
	54720	PAPER AND PLASTIC SUPPLIES	749	719	750	750	750	0
	54745	UNIFORMS	30,953	43,997	48,000	48,000	48,000	0
	54755	TRAFFIC CONTROL PRODUCTS	946	1,430	1,500	1,500	1,500	
	55035	AUTOMOTIVE SHOP EQUIPMENT	70,134	10,076	10,000	10,000	10,000	
	55045	VEHICLES	394,137	210,000	210,000	210,000	210,000	
	55055	COMPUTER EQUIPMENT	3,147	9,952	10,000	10,000	10,000	
	55150	OFFICE EQUIPMENT	2,454	14,264	5,500	5,500	5,500	
	55155	OFFICE EQUIPMENT RENTAL/LEAS	15,381	16,724	32,000	32,000	32,000	
	55160	PHOTOGRAPHIC EQUIPMENT	0	3,795	3,800	3,800	3,800	
	55175	PUBLIC SAFETY EQUIPMENT	1,102,865	203,006	235,000	235,000	235,000	
	55205	TRANSPORTATION EQUIPMENT	2,238	6,400	6,400	6,400	6,400	
	55530	OFFICE FURNITURE	7,636	10,469	3,500	3,500	3,500	
04	OPERATIONAL		3,194,767	2,199,597	2,437,829	2,449,829	2,469,829	
•••	56030	VETERINARY SERVICES	35,043	70,651	66,000	60,000	75,000	
	56035	TOWING SERVICES	14,058	23,474	17,000	17,000	17,000	
	56045	BUILDING MAINTENANCE SERVICE	4,955	4,819	10,000	10,000	10,000	
	56055	COMPUTER SERVICES	6,826	11,548	11,000	11,000	11,000	
	56065	COMMUNICATION EQ MAINT SVCS	602,441	572,117	871,853	871,853	871,853	
	56075	EDUCATIONAL SERVICES	1,206	0	1,500	1,500	1,500	
	56115	HUMAN SERVICES	33,574	30,500	30,500	30,500	30,500	
	56130	LEGAL SERVICES	6,135	1,950	4,000	10,000	10,000	
	56155	MEDICAL SERVICES	67,374	22,205	76,000	76,000	76,000	,
	56165	MANAGEMENT SERVICES	07,374	22,205	250,000	250,000	250,000	
	56170	OTHER MAINTENANCE & REPAIR S		28,552		,	25,000	
		OFFICE EQUIPMENT MAINT SRVCS	25,454		25,000	25,000		
	56175		28,537	23,000	23,000	23,000	23,000	
	56180		56,055	182,444	56,926	56,926	56,926	
	56190		0	0	2,000	2,000	2,000	
	56200	PRINTING/GRAPHIC SERVICES	1,510	2,275	5,000	5,000	5,000	
	56205	PUBLIC SAFETY SERVICES	5,304	10,100	10,000	10,000	10,000	
	56215	REFUSE SERVICES	1,456	3,882	3,000	3,000	3,000	
	56225	SECURITY SERVICES	99,870	98,525	100,000	100,000	100,000	
	56240	TRANSPORTATION SERVICES	920	4,817	5,000	5,000	5,000	
	56245	TESTING SERVICES	50,650	52,500	54,074	54,074	54,074	
	59005	VEHICLE MAINTENANCE SERVICES	151,186	185,204	180,000	180,000	180,000	
05	SPECIAL SERV		1,192,553	1,328,563	1,801,853	1,801,853	1,816,853	
	53200	PRINCIPAL & INTEREST DEBT SERV	1,197,301	1,228,263	1,225,000	1,225,000	1,225,000	
	53201	PRIN / INTEREST PENSION A		16,951,200		17,858,076		
	53202	PRINCIPAL /INT PENSION MERS	2,473,771	2,504,547	2,532,320	3,714,087	3,714,087	
06	OTHER FINAN			20,684,010		22,797,163		
01250	POLICE ADMI	NISTRATION	36,609,601	33,455,050	51,867,394	53,900,132	54,005,132	-2,137,738

## FY 2024-2025 PROPOSED GENERAL FUND BUDGET POLICE DEPARTMENT APPROPRIATION SUPPLEMENT

					51/ 2024	51/ 2025	FY 2025	
Ora#	Object#	Object Description	FY 2022 Actuals	FY 2023 Actuals	FY 2024 Modified	FY 2025 Requested	•	FY25 Mayor Prop. Vs FY24 Mod. Budget
Org#	POLICE PATRO		Actuals	Actuals	Budget	Budget	Duugei	wou. Duugei
01251		FULL TIME EARNED PAY	10 765 005	16,829,134	17,446,053	10 154 177	19,154,177	1 700 104
01	51000 PERSONNEL SI		18,765,895	, ,		19,154,177 19,154,177	, ,	-1,708,124
01	51102	ACTING PAY	18,765,895 2,504	16,829,134 0	17,446,053 0	19,154,177	19,154,177 0	-1,708,124
	51102	REGULAR STRAIGHT OVERTIME		2,411	0	0	0	0
	51108	REGULAR 1.5 OVERTIME PAY	3,135 2,358,846	2,411 2,884,051	0	0	0	0
	51108	OUTSIDE PAY	2,358,846		0	0	0	0
	51112	OUTSIDE OVERTIME 1.5X PAY	471,858	2,723,368 358,873	0	0	0	0
	51114	HOLIDAY 2X OVERTIME PAY	13,213	12,110	0	0	0	0
	51110	SHIFT 2 - 1.5X OVERTIME	2,724,093	,	0	0	0	0
	51122	SHIFT 2 - 2X OVERTIME	2,724,095	3,013,374	0	0	0	0
	51124	SHIFT 3 - 1.5X OVERTIME	1,443,717	12,623	0	0	0	0
	51128	SHIFT 3 - 2X OVERTIME		1,854,911	0	0	0	0
	51130	TEMP SHIFT 2 DIFFERENTIAL	10,518 112,203	10,606 104,704	0	0	0	0
	51134	TEMP SHIFT 3 DIFFERENTIAL	82,307	71,627	0	0	0	0
	51130	NORMAL STNDRD SHIFT DIFFER		,	25,000	25,000	25,000	0
	51158	LONGEVITY PAY	17,599 279,435	17,170 215,730	202,500	170,475	23,000 170,475	32,025
	51140	UNUSED VACATION TIME PAYOU	77,538	59,160	202,500	170,473	170,473	52,025
	51318	PERSONAL DAY PAYOUT RETIREMENT	323,011	262,165	0	0	0	0
	51318	COMP TIME PAYOUT RETIREMENT	335,011	117,423	0	0	0	0
	51320	HOLIDAY PAYOUT RETIREMENT	904,423	470,654	0	0	0	0
02	OTHER PERSO			12,190,960	227,500	195,475	195,475	32,025
02	52360	MEDICARE	401,548	371,378	227,500	264,336	264,336	-32,907
	52385	SOCIAL SECURITY	401,548	371,378 0	231,429 9,579	12,180	12,180	-32,907 -2,601
	52385	UNIFORMALLOWANCE	202,275	188,350	351,500	234,000	234,000	117,500
	52504	MERF PENSION EMPLOYER CONT	6,608,250	5,784,453	5,355,627	4,622,351	4,942,536	413,091
	52917	HEALTH INSURANCE CITY SHARE	6,009,601	5,092,523	5,651,643	5,517,545	4,942,930 5,517,545	134,098
03	FRINGE BENEF		13,221,673	11,436,705	11,599,779	10,650,412	10,970,597	
	POLICE PATRO		44,548,280	40,456,800	29,273,332	<b>30,000,064</b>	<b>30,320,24</b> 9	-1,046,917
	POLICE PATRO		44, 340, 200	40,430,800	23,213,332	30,000,004	30,320,243	-1,040,317
01252	51000	FULL TIME EARNED PAY	3,315,984	3,563,158	4,000,886	4,472,286	4,472,286	-471,400
01	PERSONNEL SI		3,315,984	3,563,158	4,000,886	4,472,286	4,472,286	-471,400
01	51108	REGULAR 1.5 OVERTIME PAY	461,155	647,607	4,000,880	4,472,280	4,472,200	-+/1,+00 0
	51108	OUTSIDE PAY	106,740	126,841	0	0	0	0
	51112	OUTSIDE OVERTIME 1.5X PAY	100,740	120,841	0	0	0	0
	51114	SHIFT 2 - 1.5X OVERTIME	424,779	670,262	0	0	0	0
	51122	SHIFT 3 - 1.5X OVERTIME	217,883	273,535	0	0	0	0
	51128	TEMP SHIFT 2 DIFFERENTIAL	9,262	16,971	0	0	0	0
	51134	TEMP SHIFT 3 DIFFERENTIAL	9,202 3,137	2,280	0	0	0	0
	51136	LONGEVITY PAY						
			71,794	76,003	71,025	58,275	58,275	12,750
	51156 51218	UNUSED VACATION TIME PAYOU	33,263	24,274	0	0	0	0
	51318	PERSONAL DAY PAYOUT RETIREMENT	59,529	74,609	0	0	0	0
	51320	COMP TIME PAYOUT RETIREMENT	118,711	63,571	0	0	0	0
	51322	HOLIDAY PAYOUT RETIREMENT	212,013	217,435	0	0	0	0

## FY 2024-2025 PROPOSED GENERAL FUND BUDGET POLICE DEPARTMENT APPROPRIATION SUPPLEMENT

							FY 2025	
					FY 2024	FY 2025	Mayor	FY25 Mayor
			FY 2022	FY 2023	Modified	Requested	Proposed	Prop. Vs FY24
Org#	Object	· · ·	Actuals	Actuals	Budget	Budget		Mod. Budget
02	OTHER PERSO		1,734,085	2,212,125	71,025	58,275	58,275	12,750
	52360	MEDICARE	69,684	77,825	48,436	55,056	55,056	-6,620
	52385	SOCIAL SECURITY	0	8	1,620	1,620	1,620	0
	52399	UNIFORM ALLOWANCE	35,275	35,475	63,825	44,000	44,000	19,825
	52504	MERF PENSION EMPLOYER CONT	1,106,195	1,360,005	1,107,258	910,457	974,720	132,538
~~	52917		1,215,612	1,198,416	1,236,471	1,278,604	1,278,604	-42,133
03	FRINGE BENE		2,426,767	2,671,728	2,457,610 6,529,521	2,289,737	2,354,000 6,884,561	103,610
	POLICE DETEC		7,476,835	8,447,011	0,529,521	6,820,298	0,004,301	-355,040
01255	51000	FULL TIME EARNED PAY	623,687	638,378	767,014	859,869	859,869	-92,855
01	PERSONNEL S		623,687	638,378	767,014	859,869	859,869	-92,855
,1	51106	REGULAR STRAIGHT OVERTIME	023,087	038,378	707,014 0	0	0	-92,833
	51100	REGULAR 1.5 OVERTIME PAY	40,555	59,868	0	0	0	0
	51108	OUTSIDE PAY	140,228	134,303	0	0	0	0
	51112	OUTSIDE OVERTIME 1.5X PAY	21,601	17,089	0	0	0	C
	51122	SHIFT 2 - 1.5X OVERTIME	51,828	83,874	0	0	0	C
	51122	SHIFT 3 - 1.5X OVERTIME	31,351	52,060	0	0	0	C
	51134	TEMP SHIFT 2 DIFFERENTIAL	8,460	8,993	0	0	0	C
	51136	TEMP SHIFT 3 DIFFERENTIAL	3,522	4,672	0	0	0	C
	51140	LONGEVITY PAY	5,025	1,950	2,625	3,000	3,000	-375
	51156	UNUSED VACATION TIME PAYOU	966	0	_,=_0	0	0	C
	51318	PERSONAL DAY PAYOUT RETIREMENT	0	0	0	0	0	C
	51320	COMP TIME PAYOUT RETIREMENT	1,518	0	0	0	0	C
	51322	HOLIDAY PAYOUT RETIREMENT	14,980	0	0	0	0	C
02	OTHER PERSO	NNEL SERV	320,032	362,809	2,625	3,000	3,000	-375
	52360	MEDICARE	13,158	13,873	10,146	11,778	11,778	-1,632
	52385	SOCIAL SECURITY	0	1,427	1,878	1,878	1,878	C
	52399	UNIFORM ALLOWANCE	7,900	8,325	12,950	10,000	10,000	2,950
	52504	MERF PENSION EMPLOYER CONT	216,783	242,537	228,173	210,795	225,198	2,975
	52917	HEALTH INSURANCE CITY SHARE	199,857	186,649	151,848	175,850	175,850	-24,002
03	FRINGE BENE	FITS	437,697	452,811	404,996	410,301	424,704	-19,708
01253	POLICE TRAFF	IC	1,381,417	1,453,997	1,174,635	1,273,170	1,287,573	-112,938
01254	POLICE NARC	OTICS & VICE						
	51000	FULL TIME EARNED PAY	802,357	606,286	953,692	1,051,994	1,051,994	-98,302
01	PERSONNEL S	ERVICES	802,357	606,286	953,692	1,051,994	1,051,994	-98,302
	51108	<b>REGULAR 1.5 OVERTIME PAY</b>	111,052	103,749	0	0	0	C
	51112	OUTSIDE PAY	125,454	45,948	0	0	0	C
	51114	OUTSIDE OVERTIME 1.5X PAY	16,737	9,947	0	0	0	(
	51122	SHIFT 2 - 1.5X OVERTIME	136,395	94,238	0	0	0	C
	51128	SHIFT 3 - 1.5X OVERTIME	103,208	55,768	0	0	0	C
	51134	TEMP SHIFT 2 DIFFERENTIAL	4,873	3,107	0	0	0	(
	51136	TEMP SHIFT 3 DIFFERENTIAL	4,596	2,407	0	0	0	(
	51140	LONGEVITY PAY	15,600	14,238	9,525	7,575	7,575	1,950
	51156	UNUSED VACATION TIME PAYOU	9,605	2,891	0	0	0	C
	51318	PERSONAL DAY PAYOUT RETIREMENT	22,211	20,443	0	0	0	C
	51320	COMP TIME PAYOUT RETIREMENT	0	92,602	0	0	0	C
	51322	HOLIDAY PAYOUT RETIREMENT	0	98,798	0	0	0	C
)2	OTHER PERSO	INNEL SERV	549,730	544,136	9,525	7,575	7,575	1,950
	52360	MEDICARE	16,613	15,417	12,160	13,795	13,795	-1,635
	52385	SOCIAL SECURITY	0	0	114	114	114	(
	52399	UNIFORM ALLOWANCE	7,900	6,475	20,350	11,000	11,000	9,350
	52504	MERF PENSION EMPLOYER CONT	312,304	234,570	257,292	233,092	248,200	9,092
	52917	HEALTH INSURANCE CITY SHARE	434,581	390,190	287,632	358,975	358,975	-71,343
03	FRINGE BENE		771,398	646,653	577,549	616,976	632,084	-54,535
04 35 4	DOLICE NARC	OTICS & VICE	2,123,485	1,797,075	1,540,766	1,676,545	1,691,653	-150,887

# FY 2024-2025 PROPOSED GENERAL FUND BUDGETPOLICE DEPARTMENTAPPROPRIATION SUPPLEMENT

Org#	Object#	Object Description	FY 2022 Actuals	FY 2023 Actuals	FY 2024 Modified Budget	FY 2025 Requested Budget	•	FY25 Mayor Prop. Vs FY24 Mod. Budget
	POLICE TRAIN				Ű			
	51000	FULL TIME EARNED PAY	59,257	63,356	70,467	79,311	79,311	-8,844
01	PERSONNEL SI		59,257	63,356	70,467	79,311	79,311	-8,844
	51108	REGULAR 1.5 OVERTIME PAY	2,712	3,457	0	0	0	0
	51112	OUTSIDE PAY	8,743	11,581	0	0	0	0
	51114	OUTSIDE OVERTIME 1.5X PAY	1,077	1,686	0	0	0	0
	51122	SHIFT 2 - 1.5X OVERTIME	2,574	1,167	0	0	0	0
	51128	SHIFT 3 - 1.5X OVERTIME	6,809	13,070	0	0	0	0
	51134	TEMP SHIFT 2 DIFFERENTIAL	1,309	2,029	0	0	0	0
	51136	TEMP SHIFT 3 DIFFERENTIAL	890	0	0	0	0	0
	51140	LONGEVITY PAY	0	0	2,550	2,550	2,550	0
02	OTHER PERSO		24,114	32,990	2,550	2,550	2,550	0
	52360	MEDICARE	1,252	1,440	1,035	1,107	1,107	-72
	52399	UNIFORM ALLOWANCE	925	925	925	1,000	1,000	-75
	52504	MERF PENSION EMPLOYER CONT	19,716	23,909	21,083	19,574	20,970	113
	52917	HEALTH INSURANCE CITY SHARE	24,811	2,718	487	11,693	11,693	-11,206
03	FRINGE BENEF		46,703	28,992	23,530	33,374	34,770	-11,240
	POLICE TRAIN		130,074	125,338	96,547	115,235	116,631	-20,084
01256	POLICE RECOR	DS		-,	/ -	-,	.,	-,
	51000	FULL TIME EARNED PAY	358,319	317,474	477,566	521,535	521,535	-43,969
01	PERSONNEL SI		358,319	317,474	477,566	521,535	521,535	-43,969
	51106	REGULAR STRAIGHT OVERTIME	401	1,737	0	00	0	0
	51108	<b>REGULAR 1.5 OVERTIME PAY</b>	1,436	2,665	0	0	0	0
	51116	HOLIDAY 2X OVERTIME PAY	4,085	5,889	0	0	0	0
	51122	SHIFT 2 - 1.5X OVERTIME	3,763	0	0	0	0	0
	51128	SHIFT 3 - 1.5X OVERTIME	366	0	0	0	0	0
	51138	NORMAL STNDRD SHIFT DIFFER	0	0	4,004	4,004	4,004	0
	51140	LONGEVITY PAY	3,450	825	1,650	1,800	1,800	-150
	51322	HOLIDAY PAYOUT RETIREMENT	29,550	0	0	0	, 0	0
02	OTHER PERSO		43,051	11,116	5,654	5,804	5,804	-150
	52360	MEDICARE	4,818	4,875	6,074	7,078	7,078	-1,004
	52385	SOCIAL SECURITY	3,426	2,076	2,760	1,832	1,832	928
	52399	UNIFORM ALLOWANCE	925	0	1,850	1,000	1,000	850
	52504	MERF PENSION EMPLOYER CONT	61,523	62,508	70,094	79,011	79,787	
	52917	HEALTH INSURANCE CITY SHARE	146,446	86,131	122,884	104,817	104,817	
03	FRINGE BENEF		217,137	155,591	203,663	193,738	194,514	9,149
	POLICE RECOR		618,508	484,181	686,883	721,077	721,853	-34,970
	POLICE COMM		,		,			
	51000	FULL TIME EARNED PAY	634,533	529,485	691,480	773,696	773,696	-82,216
01	PERSONNEL S		634,533	529,485	691,480	773,696	773,696	
	51108	REGULAR 1.5 OVERTIME PAY	118,166	184,882	0	0	0	
	51112	OUTSIDE PAY	43,940	10,714	0	0	0	0
	51114	OUTSIDE OVERTIME 1.5X PAY	2,797	974	0	0	0	0
		SHIFT 2 - 1.5X OVERTIME	87,212	125,212	0	0	0	0
	51122		07.217	120.217				

### FY 2024-2025 PROPOSED GENERAL FUND BUDGET POLICE DEPARTMENT APPROPRIATION SUPPLEMENT

							FY 2025	
					FY 2024	FY 2025	Mayor	FY25 Mayor
			FY 2022	FY 2023	Modified	Requested	Proposed	Prop. Vs FY24
Org#	Object#	Object Description	Actuals	Actuals	Budget	Budget	Budget	Mod. Budget
	51134	TEMP SHIFT 2 DIFFERENTIAL	889	93	0	0	0	0
	51140	LONGEVITY PAY	12,525	9,975	10,425	8,475	8,475	1,950
	51318	PERSONAL DAY PAYOUT RETIREMENT	8,335	4,925	0	0	0	0
	51322	HOLIDAY PAYOUT RETIREMENT	0	0	0	0	0	0
02	OTHER PERSO	NNEL SERV	303,431	390,771	10,425	8,475	8,475	1,950
	52360	MEDICARE	12,994	12,826	9,186	10,326	10,326	-1,141
	52399	UNIFORM ALLOWANCE	7,400	5,550	9,250	8,000	8,000	1,250
	52504	MERF PENSION EMPLOYER CONT	221,657	227,642	158,287	123,340	132,136	26,151
	52917	HEALTH INSURANCE CITY SHARE	211,165	187,656	202,986	237,922	237,922	-34,936
03	FRINGE BENEF	ITS	453,216	433,674	379,709	379,588	388,384	-8,675
01257	POLICE COMM	IUNICATIONS	1,391,179	1,353,930	1,081,614	1,161,759	1,170,555	-88,941
01258	POLICE AUXILI	ARY						
	51000	FULL TIME EARNED PAY	3,342,022	3,178,208	4,211,808	4,626,787	4,631,594	-419,786
01	PERSONNEL SE	ERVICES	3,342,022	3,178,208	4,211,808	4,626,787	4,631,594	-419,786
	51102	ACTING PAY	169	133	0	0	0	0
	51106	REGULAR STRAIGHT OVERTIME	2,643	2,447	0	0	0	0
	51108	REGULAR 1.5 OVERTIME PAY	321,880	451,836	0	0	0	0
	51112	OUTSIDE PAY	729,799	688,115	0	0	0	0
	51114	OUTSIDE OVERTIME 1.5X PAY	108,362	97,623	0	0	0	0
	51116	HOLIDAY 2X OVERTIME PAY	7,872	10,399	0	0	0	0
	51122	SHIFT 2 - 1.5X OVERTIME	231,741	352,800	0	0	0	0
	51128	SHIFT 3 - 1.5X OVERTIME	177,058	219,682	0	0	0	0
	51134	TEMP SHIFT 2 DIFFERENTIAL	14,889	14,068	0	0	0	0
	51136	TEMP SHIFT 3 DIFFERENTIAL	25,710	26,942	0	0	0	0
	51140	LONGEVITY PAY	29,031	26,988	25,350	20,250	20,250	5,100
	51156	UNUSED VACATION TIME PAYOU	9,518	5,683	0	0	0	
	51318	PERSONAL DAY PAYOUT RETIREMENT	26,642	28,412	0	0	0	
	51320	COMP TIME PAYOUT RETIREMENT	37,249	35,480	0	0	0	0
	51322	HOLIDAY PAYOUT RETIREMENT	142,287	138,369	0	0	0	
02	OTHER PERSOI		1,864,849	2,098,976	25,350	20,250	20,250	
	52360	MEDICARE	71,810	72,967	54,007	61,759	61,829	
	52385	SOCIAL SECURITY	8,836	2,273	4,626	11,767	12,065	
	52399	UNIFORM ALLOWANCE	36,650	35,300	61,200	46,000	46,000	
	52504	MERF PENSION EMPLOYER CONT	1,128,181	1,229,029	1,196,434	1,079,800	1,147,562	
	52917	HEALTH INSURANCE CITY SHARE	1,215,754	1,154,320	1,243,555	1,311,468	1,311,468	
03	FRINGE BENEF		2,461,230	2,493,890	2,559,822	2,510,794	2,578,924	
	POLICE AUXILI		7,668,101	7,771,075	6,796,980	7,157,831	7,230,768	
	POLICE UNAS		,,,	.,,	0,100,000	.,,	.,,	,
	51000	FULL TIME EARNED PAY	3,211,115	2,877,736	3,787,997	3,935,836	3,966,756	-178,759
	51034	FT BONUS - CONTRACTUAL PAY	3,200	4,200	0	0	0	
01	PERSONNEL SE		3,214,315	2,881,936	3,787,997	3,935,836	3,966,756	
	51102	ACTING PAY	1,915	2,001,000	0	0	0	
	51102	REGULAR STRAIGHT OVERTIME	94,744	96,246	0	0	0	
	51100	REGULAR 1.5 OVERTIME PAY	235,226	226,853	0	0	0	
	51100	OUTSIDE PAY	197,563	203,284	0	0	0	
	51112	OUTSIDE OVERTIME 1.5X PAY	33,448	203,284	0	0	0	
	51116	HOLIDAY 2X OVERTIME PAY	4,006	749	0	0	0	

CITY OF BRIDGEPORT, CONNECTICUT

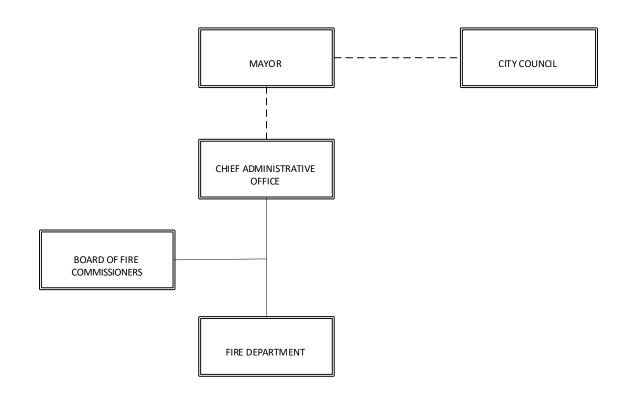
### FY 2024-2025 PROPOSED GENERAL FUND BUDGET POLICE DEPARTMENT APPROPRIATION SUPPLEMENT

							FY 2025	
					FY 2024	FY 2025	Mayor	FY25 Mayor
			FY 2022	FY 2023	Modified	Requested	Proposed	Prop. Vs FY24
Org#	Object#	Object Description	Actuals	Actuals	Budget	Budget	Budget	Mod. Budget
	51122	SHIFT 2 - 1.5X OVERTIME	379,210	321,239	0	0	0	0
	51124	SHIFT 2 - 2X OVERTIME	694	0	0	0	0	0
	51128	SHIFT 3 - 1.5X OVERTIME	165,836	239,013	0	0	0	0
	51134	TEMP SHIFT 2 DIFFERENTIAL	8,636	9,200	0	0	0	0
	51136	TEMP SHIFT 3 DIFFERENTIAL	4,614	3,904	0	0	0	0
	51138	NORMAL STNDRD SHIFT DIFFER	0	0	2,002	2,002	2,002	0
	51140	LONGEVITY PAY	45,169	33,900	29,400	22,350	22,350	7,050
	51156	UNUSED VACATION TIME PAYOU	36,676	26,266	0	0	0	0
	51318	PERSONAL DAY PAYOUT RETIREMENT	58,491	40,285	0	0	0	0
	51320	COMP TIME PAYOUT RETIREMENT	55,866	86,394	0	0	0	0
	51322	HOLIDAY PAYOUT RETIREMENT	158,474	163,709	0	0	0	0
02 (	OTHER PERSO	NNEL SERV	1,480,568	1,479,961	31,402	24,352	24,352	7,050
	52360	MEDICARE	62,155	60,921	49,414	52,233	52,682	-3,268
	52385	SOCIAL SECURITY	51,664	57,100	42,021	41,560	43,477	-1,456
	52399	UNIFORM ALLOWANCE	34,975	27,400	28,600	16,175	16,175	12,425
	52504	MERF PENSION EMPLOYER CONT	805,888	854,634	648,513	557,797	581,423	67,090
	52917	HEALTH INSURANCE CITY SHARE	762,396	708,060	770,859	757,469	757,469	13,390
03 I	FRINGE BENEF	ITS	1,717,079	1,708,115	1,539,407	1,425,234	1,451,226	88,181
01259 H	POLICE UNAS	SIGNED	6,411,962	6,070,012	5,358,806	5,385,422	5,442,334	-83,528
0125A I	POLICE SPECIA	L EVENTS OVERTIME						
	511S1	EVENTS REGULAR STRAIGHT OT PAY	0	0	75,000	75,000	75,000	0
	511S2	EVENTS REGULAR 1.5X OVERTIME	0	0	950,000	950,000	950,000	0
	51153	EVENTS HOLIDAY 2X OVERTIME PAY	0	0	75,000	75,000	75,000	0
	511S4	EVENTS SHIFT 2 - 1.5X OT PAY	0	0	100,000	100,000	100,000	0
	511\$5	EVENTS SHIFT 2 - 2X OT PAY	0	0	50,000	50,000	50,000	0
	511S6	EVENTS SHIFT 3 - 1.5X OT PAY	0	0	50,000	50,000	50,000	0
02 (	OTHER PERSO	NNEL SERV	0	0	1,300,000	1,300,000	1,300,000	0
	52360	MEDICARE	0	0	0	0	0	0
	52504	MERF PENSION EMPLOYER CONT	0	0	0	0	0	0
	52917	HEALTH INSURANCE CITY SHARE	0	0	0	0	0	0
03 I	FRINGE BENEF	ITS	0	0	0	0	0	0
0125A	POLICE SPECIA	L EVENTS OVERTIME	0	0	1,300,000	1,300,000	1,300,000	0

### PUBLIC SAFETY DIVISIONS FIRE DEPARTMENT

### MISSION STATEMENT

The Mission of the Bridgeport Fire Department is to protect the lives and property of those living and working in, and visiting the City of Bridgeport by providing safe, timely, and professional emergency services, fire and safety education, and code enforcement. Emergencies to which the Bridgeport Fire Department responds shall include fires, rescues, medical, and environmental disasters, both natural and human caused.



### FY 2024-2025 PROPOSED GENERAL FUND BUDGET FIRE DEPARTMENT BUDGET DETAIL

Lance Edwards Acting Fire Chief

#### **REVENUE SUMMARY**

Org#	Object Description			FY 2024		FY 2025	FY25 Mayor
-		FY 2022	FY 2023	Modified	FY 2025	Mayor	Prop. Vs FY24
		Actuals	Actuals	Budget	Requested	Proposed	Mod. Budget
01260 FIRE D	EPARTMENT ADMINISTRATION						
41309	FLOOR PLAN REVIEW	53,475	64,050	65,000	65,000	80,000	15,000
41359	ALARM REGISTRATION FEE	0	0	250	250	250	0
41408	FIRE INSPECTIONS	4,185	5,445	4,000	4,000	4,000	0
41538	COPIES	179	125	850	850	850	0
41583	BLASTING PERMIT	930	780	300	300	300	0
41584	CARNIVAL PERMIT	0	0	150	150	150	0
41585	DAY CARE PERMIT	16,100	18,170	15,000	15,000	15,000	0
41586	DAY CARE - GROUP PERMIT	115	460	200	200	200	0
41587	DRY CLEANER PERMIT	0	0	600	600	600	0
41588	FLAMMABLE LIQUID LICENSE	20,250	17,325	24,000	24,000	20,000	-4,000
41589	FOAM GENERATOR LICENSE	1,200	800	500	500	500	C
41591	HOTEL PERMIT	250	0	150	150	150	0
41592	LIQUOR PERMIT	15,805	15,985	15,000	15,000	15,000	0
41593	PUBLIC HALL PERMIT	575	345	600	600	600	0
41594	ROOMING HOUSE PERMIT	0	0	4,500	4,500	4,500	0
41595	SITE ASSESSMENT PERMIT	0	0	400	400	400	0
41596	TANKINSTALLATION-COMMERCIALPER	345	920	1,000	1,000	1,000	0
41597	TANKINSTALLATION-RESIDENTIALPE	0	0	200	200	200	0
41598	TRUCK - HAZMAT PERMIT	0	0	200	200	200	0
41599	VENDOR PERMIT	0	0	850	850	850	0
41600	96/17 HOOD SYSTEM PERMIT	10,210	9,180	10,000	10,000	10,000	0
41601	FIRE RESCUE BILLING	30,995	47,237	35,000	35,000	35,000	0
41603	FIREWATCH REIMBURSEMENT	148,325	131,932	130,000	130,000	130,000	C
41604	FIRE HYDRANT USE PERMITS	0	0	150	150	150	0
)1260 FIRE D	EPARTMENT ADMINISTRATION	302,938	312,753	308,900	308,900	319,900	11,000

### APPROPRIATION SUMMARY

Org#		<b>Object Description</b>			FY 2024	FY 2025	FY 2025	FY25 Mayor
			FY 2022	FY 2023	Modified	Requested	Mayor Proposed	Prop. Vs FY24
			Actuals	Actuals	Budget	Budget	Budget	Mod. Budget
01260	FIRE DE	PARTMENT ADMINISTRATIO	ON					
	01	PERSONNEL SERVICES	164,046	183,925	0	0	0	0
	02	OTHER PERSONNEL SERV	61,284	66,779	7,351,625	7,351,625	7,351,625	0
	03	FRINGE BENEFITS	6,206,635	5,390,029	6,264,669	6,544,985	6,599,985	-335,316
	04	OPERATIONAL EXPENSES	1,195,926	1,127,133	1,361,370	1,370,250	1,451,750	-90,380
	05	SPECIAL SERVICES	557,636	584,775	643,035	685,535	685,535	-42,500
_	06	OTHER FINANCING USES	15,651,143	15,930,164	15,928,500	15,640,826	15,640,826	287,674
			23,836,671	23,282,806	31,549,199	31,593,221	31,729,721	-180,522

FY 2024-2025 PROPOSED GENERAL FUND BUDGET FIRE DEPARTMENT

### BUDGET DETAIL

### APPROPRIATION SUMMARY (Cont'd).

Org#		Object Description			FY 2024	FY 2025	FY 2025	FY25 Mayor
			FY 2022	FY 2023	Modified	Requested	Mayor Proposed	Prop. Vs FY24
			Actuals	Actuals	Budget	Budget	Budget	Mod. Budget
01261 FIR	E EN	GINE 1						
	01	PERSONNEL SERVICES	1,264,740	1,184,229	1,294,342	1,307,542	1,307,542	-13,200
	02	OTHER PERSONNEL SERV	721,983	634,894	185,350	185,050	184,200	1,150
	03	FRINGE BENEFITS	921,267	920,186	745,189	648,666	673,881	71,308
			2,907,990	2,739,310	2,224,881	2,141,258	2,165,623	59,258
01263 FIR	e la	DDER 5						
		PERSONNEL SERVICES	1,137,319	1,271,601	1,558,208	1,527,334	1,527,334	30,874
	02	OTHER PERSONNEL SERV	587,732	542,361	20,100	20,775	19,375	725
	03	FRINGE BENEFITS	857,514	862,999	788,411	713,738	743,186	45,225
			2,582,566	2,676,960	2,366,719	2,261,847	2,289,895	76,824
01264 FIR	E RES	SCUE 5						
		PERSONNEL SERVICES	1,468,127	1,510,173	1,607,441	1,635,150	1,635,150	-27,709
	02	OTHER PERSONNEL SERV	624,114	738,676	28,250	26,975	26,650	1,600
	03	FRINGE BENEFITS	998,869	1,087,142	981,379	819,095	850,565	130,814
			3,091,110	3,335,991	2,617,070	2,481,220	2,512,365	104,705
01265 FIR								
		PERSONNEL SERVICES	1,356,462	1,493,354	1,307,558	1,330,121	1,330,121	-22,563
	02	OTHER PERSONNEL SERV	746,484	784,951	83,375	71,500	77,875	5,500
	03	FRINGE BENEFITS	888,846	1,006,437	748,427	585,496	610,957	137,470
			2,991,792	3,284,742	2,139,360	1,987,117	2,018,953	120,407
01266 FIR								
		PERSONNEL SERVICES	1,181,284	1,057,052	1,320,774	1,345,434	1,345,434	-24,660
	02	OTHER PERSONNEL SERV	566,977	581,945	22,775	16,225	22,600	175
	03	FRINGE BENEFITS	873,792	772,488	788,027	629,874	653,986	134,041
			2,622,053	2,411,485	2,131,576	1,991,533	2,022,020	109,556
01267 FIR								
		PERSONNEL SERVICES	838,448	837,164	1,261,535	1,277,071	1,277,071	-15,536
	02	OTHER PERSONNEL SERV	436,364	442,419	13,100	6,550	12,500	600
	03	FRINGE BENEFITS	616,205	608,323	618,547	505,382	526,387	92,160
			1,891,018	1,887,907	1,893,182	1,789,003	1,815,958	77,224
01268 FIR								
		PERSONNEL SERVICES	1,180,576	1,366,288	1,564,583	1,541,291	1,541,291	23,292
		OTHER PERSONNEL SERV	679,076	721,039	25,500	14,750	22,825	2,675
	03	FRINGE BENEFITS	862,396	1,003,033	845,497	655,159	683,175	162,322
		<b>0</b> 115 C	2,722,048	3,090,360	2,435,580	2,211,200	2,247,291	188,289
01269 FIR			4 9 49 669	4 440 500	4 272 600	4 202 204	4 200 204	40.00
		PERSONNEL SERVICES	1,248,663	1,410,593	1,279,600	1,299,294	1,299,294	-19,694
		OTHER PERSONNEL SERV	640,269	725,283	24,375	10,475	16,850	7,525
	03	FRINGE BENEFITS	907,637	954,701	692,916	573,664	597,113	95,803
04270	<b>-</b>		2,796,570	3,090,576	1,996,891	1,883,433	1,913,257	83,634
01270 FIR			4 202 22 -	4 200 22 5	4 572 000	4 5 4 4 9 6 5	4 - 44 000	
	01	PERSONNEL SERVICES	1,303,804	1,388,234	1,572,932	1,544,861 20,875	1,544,861	28,071
	02			711 LV/	77600	11 8 /5	20 650	1 450
	02 03	OTHER PERSONNEL SERV FRINGE BENEFITS	715,114 831,409	711,587 961,917	22,600 892,312	722,623	20,650 752,400	1,950 139,912

FY 2024-2025 PROPOSED GENERAL FUND BUDGET FIRE DEPARTMENT BUD

BUDGET DETAIL

### APPROPRIATION SUMMARY (Cont'd).

Org#	<b>Object Description</b>			FY 2024	FY 2025	FY 2025	FY25 Mayor
		FY 2022	FY 2023	Modified	Requested	Mayor Proposed	Prop. Vs FY24
		Actuals	Actuals	Budget	Budget	Budget	Mod. Budget
01271 FIRE E	NGINE 10						
01	PERSONNEL SERVICES	995,126	960,398	1,310,530	1,301,225	1,301,225	9,305
02	OTHER PERSONNEL SERV	487,503	662,808	19,000	17,650	17,000	2,000
03	FRINGE BENEFITS	650,021	724,289	667,785	523,221	548,199	119,586
		2,132,650	2,347,495	1,997,315	1,842,096	1,866,424	130,891
01272 FIRE L	ADDER 10						
01	PERSONNEL SERVICES	1,387,938	1,412,871	1,568,654	1,569,614	1,569,614	-960
02	OTHER PERSONNEL SERV	591,730	694,391	21,475	17,500	16,750	4,725
03	FRINGE BENEFITS	839,145	963,353	924,674	731,403	761,546	163,128
		2,818,813	3,070,615	2,514,803	2,318,517	2,347,910	166,893
01273 FIRE E	NGINE12						
01	PERSONNEL SERVICES	1,096,061	953,827	1,307,558	1,337,503	1,337,503	-29,945
02	OTHER PERSONNEL SERV	555,972	535,632	21,125	12,575	18,950	2,175
03	FRINGE BENEFITS	773,258	753,895	735,455	604,846	628,765	106,690
		2,425,291	2,243,354	2,064,138	1,954,924	1,985,218	78,920
01274 FIRE E	NGINE 15						
01	PERSONNEL SERVICES	1,073,062	995,185	1,302,691	1,311,112	1,311,112	-8,421
02	OTHER PERSONNEL SERV	537,867	457,690	17,500	15,875	22,250	-4,750
03	FRINGE BENEFITS	734,748	730,972	724,167	603,905	627,413	96,754
		2,345,677	2,183,847	2,044,358	1,930,892	1,960,775	83,583
01275 FIRE E	NGINE 16						
01	PERSONNEL SERVICES	1,285,786	1,192,131	1,307,558	1,340,445	1,340,445	-32,887
02	OTHER PERSONNEL SERV	581,738	594,855	25,750	19,900	25,850	-100
03	FRINGE BENEFITS	832,682	838,992	745,333	687,552	713,155	32,178
		2,700,206	2,625,978	2,078,641	2,047,897	2,079,450	-809
01276 FIRE U	INASSIGNED						
01	PERSONNEL SERVICES	4,518,769	4,470,970	5,071,874	5,433,004	5,433,004	-361,130
02	OTHER PERSONNEL SERV	2,011,662	1,929,077	82,150	59,125	76,550	5,600
03	FRINGE BENEFITS	2,808,856	2,858,026	2,570,340	2,107,733	2,181,517	388,823
		9,339,287	9,258,074	7,724,364	7,599,862	7,691,071	33,293

FY 2024-2025 PROPOSED GENERAL FUND BUDGET

### FIRE DEPARTMENT

BUDGET DETAIL

### PERSONNEL SUMMARY

							FY24	FY25	FY25 Mayor	FY25 Mayor
		FY24	FY25				Modified	Requested	Proposed	Prop. Vs FY24
Org Code	Title	Budget	Budget	VAC.	NEW	UNF.	Budget	Budget	Budget	Mod. Budget
	FIRE FIGHTER	8.00	8.00	0.00	0.00	0.00	587,282	582,699	582,699	4,583
	PUMPER ENGINEER	4.00	4.00	0.00	0.00	0.00	335,124	343,552	343,552	-8,428
	FIRE LIEUTENANT	3.00	3.00	0.00	0.00	0.00	268,863	275,625	275,625	-6,762
01261000	FIRE CAPTAIN	1.00	1.00	0.00	0.00	0.00	103,073	105,666	105,666	-2,593
FIRE ENGIN	NE 1	16.00	16.00	0.00	0.00	0.00	1,294,342	1,307,542	1,307,542	-13,200
	FIRE FIGHTER	16.00	16.00	0.00	0.00	0.00	1,189,165	1,146,043	1,146,043	43,122
	FIRE LIEUTENANT	3.00	3.00	0.00	0.00	0.00	268,863	275,625	275,625	-6,762
01263000	FIRE CAPTAIN	1.00	1.00	0.00	0.00	0.00	100,180	105,666	105,666	-5,486
FIRE LADDE	ER 5	20.00	20.00	0.00	0.00	0.00	1,558,208	1,527,334	1,527,334	30,874
	FIRE FIGHTER	12.00	12.00	0.00	0.00	0.00	899,006	916,220	916,220	-17,214
	PUMPER ENGINEER	4.00	4.00	0.00	0.00	0.00	336,499	343,552	343,552	-7,053
	FIRE LIEUTENANT	3.00	3.00	0.00	0.00	0.00	268,863	275,625	275,625	-6,762
01264000	FIRE CAPTAIN	1.00	1.00	0.00	0.00	0.00	103,073	99,753	99,753	3,320
FIRE RESCU	JE 5	20.00	20.00	0.00	0.00	0.00	1,607,441	1,635,150	1,635,150	-27,709
	FIRE FIGHTER	8.00	8.00	1.00	0.00	0.00	600,498	608,244	608,244	-7,746
	PUMPER ENGINEER	4.00	4.00	0.00	0.00	0.00	335,124	343,552	343,552	-8,428
	FIRE LIEUTENANT	3.00	3.00	0.00	0.00	0.00	268,863	275,625	275,625	-6,762
01265000	FIRE CAPTAIN	1.00	1.00	0.00	0.00	0.00	103,073	102,700	102,700	373
FIRE ENGIN	IE 3	16.00	16.00	1.00	0.00	0.00	1,307,558	1,330,121	1,330,121	-22,563
	FIRE FIGHTER	8.00	8.00	1.00	0.00	0.00	613,714	620,591	620,591	-6,877
	PUMPER ENGINEER	4.00	4.00	0.00	0.00	0.00	335,124	343,552	343,552	-8,428
	FIRE LIEUTENANT	3.00	3.00	1.00	0.00	0.00	268,863	275,625	275,625	-6,762
01266000	FIRE CAPTAIN	1.00	1.00	0.00	0.00	0.00	103,073	105,666	105,666	-2,593
FIRE ENGIN	NE 4	16.00	16.00	2.00	0.00	0.00	1,320,774	1,345,434	1,345,434	-24,660
	FIRE FIGHTER	8.00	8.00	0.00	0.00	0.00	557,368	555,194	555,194	2,174
	PUMPER ENGINEER	4.00	4.00	0.00	0.00	0.00	335,124	343,552	343,552	-8,428
	FIRE LIEUTENANT	3.00	3.00	2.00	0.00	0.00	268,863	275,625	275,625	-6,762
01267000	FIRE CAPTAIN	1.00	1.00	0.00	0.00	0.00	100,180	102,700	102,700	-2,520
FIRE ENGIN	NE 7	16.00	16.00	2.00	0.00	0.00	1,261,535	1,277,071	1,277,071	-15,536
	FIRE FIGHTER	16.00	16.00	0.00	0.00	0.00	1,192,647	1,160,000	1,160,000	32,647
	FIRE LIEUTENANT	3.00	3.00	1.00	0.00	0.00	268,863	275,625	275,625	-6,762
01268000	FIRE CAPTAIN	1.00	1.00	0.00		0.00	103,073	105,666	105,666	-2,593
FIRE LADDE	ER 11	20.00	20.00	1.00	0.00	0.00	1,564,583	1,541,291	1,541,291	23,292

FY 2024-2025 PROPOSED GENERAL FUND BUDGET

FIRE DEPARTMENT

PERSONNEL SUMMARY (Cont'd)

BUDGET DETAIL

							FY24		FY25 Mayor	FY25 Mayo
		FY24	FY25					Requested	•	Prop. Vs FY2
Org Code	Title	Budget	Budget	VAC.	NEW	UNF.	Budget	Budget	Budget	Mod. Budge
	FIRE FIGHTER	8.00	8.00	0.00	0.00	0.00	581,283	591,258	591,258	-9,97
	PUMPER ENGINEER	4.00	4.00	1.00	0.00	0.00	329,274	329,711	329,711	-43
	FIRE LIEUTENANT	3.00	3.00	0.00	0.00	0.00	268,863	275,625	275,625	-6,76
01269000	FIRE CAPTAIN	1.00	1.00	0.00	0.00	0.00	100,180	102,700	102,700	-2,52
IRE ENGIN	IE 6	16.00	16.00	1.00	0.00	0.00	1,279,600	1,299,294	1,299,294	-19,69
	FIRE FIGHTER	16.00	16.00	0.00	0.00	0.00	1,200,996	1,163,570	1,163,570	37,42
	FIRE LIEUTENANT	3.00	3.00	0.00	0.00	0.00	268,863	275,625	275,625	-6,76
01270000	FIRE CAPTAIN	1.00	1.00	0.00	0.00	0.00	103,073	105,666	105,666	-2,59
FIRE LADD	ER 6	20.00	20.00	0.00	0.00	0.00	1,572,932	1,544,861	1,544,861	28,07
	FIRE FIGHTER	8.00	8.00	0.00	0.00	0.00	610,232	582,290	582,290	27,94
	PUMPER ENGINEER	4.00	4.00	0.00	0.00	0.00	331,255	340,610	340,610	-9,3
	FIRE LIEUTENANT	3.00	3.00	0.00	0.00	0.00	268,863	275,625	275,625	-6,70
01271000	FIRE CAPTAIN	1.00	1.00	0.00	0.00	0.00	100,180	102,700	102,700	-2,5
FIRE ENGIN	IE 10	16.00	16.00	0.00	0.00	0.00	1,310,530	1,301,225	1,301,225	9,30
	FIRE FIGHTER	16.00	16.00	0.00	0.00	0.00	1,199,611	1,188,323	1,188,323	11,28
	FIRE LIEUTENANT	3.00	3.00	0.00	0.00	0.00	268,863	275,625	275,625	-6,70
01272000	FIRE CAPTAIN	1.00	1.00	0.00	0.00	0.00	100,180	105,666	105,666	-5,48
IRE LADD	ER 10	20.00	20.00	0.00	0.00	0.00	1,568,654	1,569,614	1,569,614	-90
	FIRE FIGHTER	8.00	8.00	0.00	0.00	0.00	600,498	615,602	615,602	-15,10
	PUMPER ENGINEER	4.00	4.00	0.00	0.00	0.00	335,124	340,610	340,610	-5,48
	FIRE LIEUTENANT	3.00	3.00	1.00	0.00	0.00	268,863	275,625	275,625	-6,70
01273000	FIRE CAPTAIN	1.00	1.00	0.00	0.00	0.00	103,073	105,666	105,666	-2,5
IRE ENGIN	IE 12	16.00	16.00	1.00	0.00	0.00	1,307,558	1,337,503	1,337,503	-29,94
	FIRE FIGHTER	8.00	8.00	0.00	0.00	0.00	595,631	586,269	586,269	9,30
	PUMPER ENGINEER	4.00	4.00	0.00	0.00	0.00	335,124	343,552	343,552	-8,42
	FIRE LIEUTENANT	3.00	3.00	0.00	0.00	0.00	268,863	275,625	275,625	-6,70
01274000	FIRE CAPTAIN	1.00	1.00	0.00	0.00	0.00	103,073	105,666	105,666	-2,5
IRE ENGIN	IE 15	16.00	16.00	0.00	0.00	0.00	1,302,691	1,311,112	1,311,112	-8,42
	FIRE FIGHTER	8.00	8.00	1.00	0.00	0.00	600,498	615,602	615,602	-15,1
	PUMPER ENGINEER	4.00	4.00	0.00	0.00		335,124	343,552	343,552	-8,42
	FIRE LIEUTENANT	3.00	3.00	0.00	0.00	0.00	268,863	275,625	275,625	-6,7
01275000	FIRE CAPTAIN	1.00	1.00	0.00	0.00	0.00	103,073	105,666	105,666	-2,5
FIRE ENGIN	VE 16	16.00	16.00	1.00	0.00	0.00	1,307,558	1,340,445	1,340,445	-32,8

### FY 2024-2025 PROPOSED GENERAL FUND BUDGET FIRE DEPARTMENT BUD

### PERSONNEL SUMMARY (Cont'd)

							FY24	FY25	FY25 Mayor	FY25 Mayor
		FY24	FY25				Modified	Requested	Proposed	Prop. Vs FY24
Org Code	Title	Budget	Budget	VAC.	NEW	UNF.	Budget	Budget	Budget	Mod. Budget
	DATABASE ADMINISTRATOR	1.00	1.00	0.00	0.00	0.00	73,344	73,344	73,344	0
	EXECUTIVE SECRETARY	1.00	1.00	0.00	0.00	0.00	71,749	75,215	75,215	-3,466
	ASSISTANT SPECIAL PROJECT MNGR	1.00	1.00	0.00	0.00	0.00	58,967	58,967	58,967	0
	FIRE FIGHTER	2.00	3.00	0.00	1.00	0.00	155,863	257,737	257,737	-101,874
	FIRE LIEUTENANT	13.00	13.00	3.00	0.00	0.00	1,165,073	1,194,375	1,194,375	-29,302
	FIRE CAPTAIN	4.00	4.00	0.00	0.00	0.00	412,292	416,732	416,732	-4,440
	FIRE ASSISTANT CHIEF	9.00	9.00	0.00	0.00	0.00	1,051,251	1,072,412	1,072,412	-21,161
	FIRE DEPUTY CHIEF	2.00	2.00	1.00	0.00	0.00	245,824	245,824	245,824	0
	FIRE DEPUTY MARSHALL	1.00	1.00	0.00	0.00	0.00	127,419	130,625	130,625	-3,206
	FIRE CHIEF	1.00	1.00	1.00	0.00	0.00	157,417	157,417	157,417	0
	FIRE EQUIPMENT MECHANIC CIVILI	3.00	3.00	0.00	0.00	0.00	251,343	275,625	275,625	-24,282
	APPARATUS FOREMAN	1.00	1.00	1.00	0.00	0.00	106,868	109,018	109,018	-2,150
	FIRE SENIOR INSPECTOR	1.00	1.00	1.00	0.00	0.00	110,799	113,586	113,586	-2,787
	FIRE INSPECTOR*	9.00	10.00	1.00	1.00	0.00	867,096	987,670	987,670	-120,574
	FIRE MARSHALL	1.00	1.00	0.00	0.00	0.00	122,912	122,912	122,912	0
	CUSTODIAN I	1.00	1.00	0.00	0.00	0.00	43,658	47,707	47,707	-4,049
01276000	CLERICAL ASSISTANT (40 HRS)**	0.00	1.00	1.00	1.00	0.00	0	43,838	43,838	-43,838
FIRE UNAS	SIGNED/ADMINISTRATION	51.00	54.00	9.00	3.00	0.00	5,021,874	5,383,004	5,383,004	-361,130

\* A new Fire Inspector position has been added in FY25 to help with high volume inspections required in the department.

\*\* A new Clerical Assistant position has been added to this Fire division to help with the high volume of Freedom Of Information requests in the department. The City Attorney's Office decentralized Freedom Of Information requests to individual departments responsibility.

### FY 2024-2025 PROPOSED GENERAL FUND BUDGET

RE DEP	ARTMENT							BUD	GET D	ETAI
							FY24	FY25	FY25 Mayor	FY25 May
		FY24	FY25				Modified	Requested	Proposed	Prop. V
Org Code	Title	Budget	Budget	VAC.	NEW	UNF.	Budget	Budget	Budget	FY24 Mo
	SUMMARY OF ALL FIRE DIVISIONS PERS									
	DATABASE ADMINISTRATOR	1.00	1.00	0.00	0.00	0.00	73,344	73,344	73,344	
	EXECUTIVE SECRETARY	1.00	1.00	0.00	0.00	0.00	71,749	75,215	75,215	-3,
	ASSISTANT SPECIAL PROJECT MNGR	1.00	1.00	0.00	0.00	0.00	58,967	58,967	58,967	
	FIRE DEPUTY CHIEF	2.00	2.00	1.00	0.00	0.00	245,824	245,824	245,824	
	FIRE CHIEF	1.00	1.00	1.00	0.00	0.00	157,417	157,417	157,417	
	FIRE MARSHALL	1.00	1.00	0.00	0.00	0.00	122,912	122,912	122,912	
	CUSTODIAN I	1.00	1.00	0.00	0.00	0.00	43,658	47,707	47,707	-4
	CLERICAL ASSISTANT (40 HRS)**	0.00	1.00	1.00	1.00	0.00	0	43,838	43,838	-43
	FIRE FIGHTER	150.00	151.00	3.00	1.00	0.00	11,184,292	11,189,642	11,189,642	-5
	PUMPER ENGINEER	40.00	40.00	1.00	0.00	0.00	3,342,896	3,415,795	3,415,795	-72
	FIRE LIEUTENANT	55.00	55.00	8.00	0.00	0.00	4,929,155	5,053,125	5,053,125	-123
	FIRE CAPTAIN	18.00	18.00	0.00	0.00	0.00	1,840,849	1,878,279	1,878,279	-37
	FIRE ASSISTANT CHIEF	9.00	9.00	0.00	0.00	0.00	1,051,251	1,072,412	1,072,412	-21
	FIRE DEPUTY MARSHALL	1.00	1.00	0.00	0.00	0.00	127,419	130,625	130,625	-3
	FIRE EQUIPMENT MECHANIC CIVILI	3.00	3.00	0.00	0.00	0.00	251,343	275,625	275,625	-24
	APPARATUS FOREMAN	1.00	1.00	1.00	0.00	0.00	106,868	109,018	109,018	-2
	FIRE SENIOR INSPECTOR	1.00	1.00	1.00	0.00	0.00	110,799	113,586	113,586	-2
	FIRE INSPECTOR*	9.00	10.00	1.00	1.00	0.00	867,096	987,670	987,670	-120,
0000-012760	00 TOTAL FIRE DEPARTMENTS PERSONNEL	295.00	298.00	18.00	3.00	0.00	24,585,838	25,051,001	25,051,001	-465,

# FY 2024-2025 PROPOSED GENERAL FUND BUDGETFIRE DEPARTMENTPROGRAM HIGHLIGHTS

	ACTUAL	ACTUAL	ACTUAL	ACTUAL	6 MONTH	ESTIMATED	ESTIMATED
SERVICE INDICATORS	2019-2020	2020-2021	2021-2022	2022-2023		2023-2024	
FIRE DEPARTMENT							
Number of Fire Stations	8	8	8	8	8	8	8
Number of First Responder Stations	8	8	8	8	8	8	8
Number of Ladder Trucks	4	4	4	4	4	4	4
Number of Standby/Reserve Trucks	2	2	2	2	2	2	2
Number of Pumper Trucks/Engines	8	8	8	8	8	8	8
	_			_	_		
Number of Standby Pumper Trucks/Engines	5	5	3	5	5	5	5
Minimum staffing per truck	4	4	4	4	4	4	4
Number of Quints/combination equipment	1	1	1	1	1	1	1
Number of budgeted employees	305	300	296	296	296	296	
REVENUE							
Firewatch	\$73,525	\$20,955	\$148,325	\$159,182	\$79,591	\$169,882	\$172,010
Insurance Reimbursement	\$42,625	\$68,300	\$30,995	\$44,390	\$22,195	\$54,980	\$59,202
Permits & Inspection fees	\$97,881	\$129,166	\$123,619	\$133,585	\$152,849	\$144,729	\$149,111
Total Revenue Generated	\$214,031	\$218,421	\$302,939	\$337,157	\$254,635	\$369,591	\$380,323
FIRE INCIDENTS							
Residential Fire Incidents	180	166	148	147	105	210	219
Commercial/Industrial Fire Incidents	23	21	21	25	11	22	27
Fire Incidents involving Non-Structures	326	336	308	338	184	368	389
TOTAL FIRE INCIDENTS	529	523	477	510	300	600	854
Non-fire Incidents requiring response	16,527	15,102	16,626	16,935	8,767	17,103	17,229
False Alarms	2,533	2,405	2,649	2,541	1,270	2,711	2,801
Arson Incidents in structure	0	0	6	0	4	0	0
Total Arson Incidents in non-structure	2	2	3	1	3	0	0
TOTAL ARSON INCIDENTS	2	2	9	1	7	0	0
Arson Arrests	2	1	1	NA	NA	0	0
STAFF INJURY DETAIL							
Personnel Deaths	0	0	0	0	0	0	0
Injuries with time lost	32	30	17	6	1	18	19
Injuries with no time lost	13	11	11	16	7	12	15
TOTAL INJURIES	45	41	28	22	8	30	34
RESPONSE TIME/EMS							
Calls responded to within 4 minutes	62%	62%	63%	65%	33%	66%	68%
Basic Life Support Responder Incidents	9,176	8,671	10,486	16,158	8,079	16,158	18,100
FIRE INSPECTIONS & PREVENTION							
Residential Structures Inspected	178	60	1,636	2,585	2,378	2,487	2,579
Commercial Structures Inspected	383	168	504	1,532	987	1,723	1,791
Industrial Structures Inspected	2	1	10	7	7	14	17
Total Structures Inspected	563	229	2,150	4,124	3,372	4,224	4,387
Inspections carried out by fire supression	3,356	0	0	0	0	0	0
Smoke detectors installed	2,933	364	3,131	3,323	1,661	3,,510	3,810

### FY 2024-2025 PROPOSED GENERAL FUND BUDGET FIRE DEPARTMENT PROGRAM HIGHLIGHTS

### FY 2024 - 2025 SHORT TERM GOALS (To be achieved within one (1) year or less):

- Run promotional exams for Senior Fire Inspector, Fire Inspector and Apparatus Foreman, as well as Fire Equipment Mechanic. Also, run another Bridgeport Recruit Fire Academy for approximately 15 new firefighters. Fill both Deputy Fire Chief positions and begin recruiting for the upcoming entry level firefighter exam in the Fall. (MG7)
- 2. Begin step two with our new Fireworks Software Platform. We've begun incident reporting; the next step is the staffing component.
- 3. Work closely with the Health, Police and Finance Departments acquiring Opioid Awareness Grants. (MG3)

### FY 2024 – 2025 MEDIUM-TERM GOALS (To be achieved within 1-5 years):

- 1. Continue to work on improving our ISO rating so that businesses and residents may receive reduced insurance premiums. (MG4)
- 2. Continue to work closely with Central Grants to find alternative funding for programs and vital equipment needed.
- 3. Cancer screening will be a priority with testing members every 3-4 years and providing Peer Support Counseling Programs for all members.
- 4. Continue to increase annual training hours.

### FY 2024 - 2025 LONG-TERM GOALS (To be achieved in greater than 5 years):

- 1. Develop a plan to replace Station-15 located on Evers Street which will be over 80 years old in five years.
- 2. Firefighter safety is our number one goal. As a department we will continue with our strategies and implement training programs to enhance the safety and survival of our members.

### FY 2023 - 2024 GOALS STATUS UPDATE:

- 1. We were able to return to normal Post-COVID responses throughout the City.
- 2. Promotional testing was completed at the rank of Lieutenant, Captain and Pump Engineer.
- 3. A new Fireworks Software Platform has been installed and is in service, the next component is the staffing module.

### FY 2023 - 2024 ADDITIONAL TARGETED ACCOMPLISHMENTS:

- 1. Equipped each response unit in the City with a mechanical CPR device.
- 2. Worked closely with the Citywide Joint After-Hours Club Task Force, this joint effort has closed down 20 establishments in a 3-year period.
- 3. Partnered with the Bridgeport Military Academy to produce in-service training.
- 4. Trained all personnel and equipped each vehicle with EPI-PENS.

### FY 2024-2025 PROPOSED GENERAL FUND BUDGET FIRE DEPARTMENT PROGRAM HIGHLIGHTS

Caala	Oninin al tanant	A	
Goals	Original target	Actual or	Reason for shortfall/success.
	percentage (%)	Estimated	
	of goals to be	percentage (%) of	
	completed July	goals achieved	
	- June (2023-	July-June (2023-	
	2024).	2024).	
FY 2023-2024 Short-Term (ST)			
Goals (Less than 1 year).			
ST#1	100%	100%	
ST#2	100%	100%	
ST#3	100%	100%	
ST#4	100%	100%	
FY 2023-2024 Medium-Term			
<u>(MT) Goals (1-5 Years).</u>			
MT#1	25%	25%	5 yr. plan but will meet our goal.
MT#2	20%	20%	Still looking for a location.
MT#3	25%	25%	Continuing to work with Central Grants.
MT#4	15%	15%	New options may become available.
FY 2023-2024 Long-Term (LT)			
<u>Goals (Greater than 5 years).</u>			
LT#1	10%	10%	
LT#2	20%	20%	Working on new programs for members.
LT#3	15%	15%	Working with EMD.
LT#4	0%	0%	We have not purchased a small passenger vehicle yet.
LT#5	10%	10%	Exposing officers at lower ranks to work on projects as they come up.

### FY 2024-2025 PROPOSED GENERAL FUND BUDGET FIRE DEPARTMENT APPROPRIATION SUPPLEMENT

### APPROPRIATION SUPPLEMENT

							FY 2025	
					FY 2024	FY 2025	Mayor	FY25 Mayor
			FY 2022	FY 2023	Modified	Requested	Proposed	Prop. Vs FY24
Org#	Object	# Object Description	Actuals	Actuals	Budget	Budget	Budget	Mod. Budget
01260	FIRE DEPART	MENT ADMINISTRATION						
	51000	FULL TIME EARNED PAY	164,046	183,925	0	0	0	0
01	PERSONNEL S	ERVICES	164,046	183,925	0	0	0	0
	51102	ACTING PAY	0	65	0	0	0	0
	51106	REGULAR STRAIGHT OVERTIME	0	0	4,000	4,000	4,000	0
	51108	REGULAR 1.5 OVERTIME PAY	45,622	49,889	5,250,000	5,250,000	5,250,000	0
	51110	TEMP ACTING 1.5X OVERTIME	0	0	3,800	3,800	3,800	0
	51116	HOLIDAY 2X OVERTIME PAY	0	0	1,500	1,500	1,500	0
	51118	STAND-BY PAY	11,988	11,718	0	0	0	0
	51122	SHIFT 2 - 1.5X OVERTIME	0	0	70,000	70,000	70,000	0
	51126	FIREWATCH OVERTIME	0	0	142,000	142,000	142,000	0
	51134	TEMP SHIFT 2 DIFFERENTIAL	689	1,336	625,000	625,000	625,000	0
	51141	EMT CERTIFICATE PAY	650	1,250	325	325	325	0
	51318	PERSONAL DAY PAYOUT RETIREMENT	2,335	2,522	1,170,000	1,170,000	1,170,000	0
	51322	HOLIDAY PAYOUT RETIREMENT	0	0	50,000	50,000	50,000	0
	51324	LONGEVITY RETIREMENT	0	0	35,000	35,000	35,000	0
02	OTHER PERSC	NNEL SERV	61,284	66,779	7,351,625	7,351,625	7,351,625	0
	52256	H & H INDEMNITY FIRE	785,000	810,000	810,000	810,000	810,000	0
	52268	WORKERS' COMP INDM - FIRE	1,094,534	615,000	615,000	615,000	615,000	0
	52284	WORKERS' COMP MED - FIRE	690,000	710,000	710,000	710,000	710,000	0
	52360	MEDICARE	4,594	3,732	30	30	30	0
	52399	UNIFORM ALLOWANCE	3,055	0	1,775	1,775	1,775	0
	52504	MERF PENSION EMPLOYER CONT	77,361	62,218	0	0	0	0
	52510	FIRE PENSION FUND	40,000	40,000	40,000	40,000	40,000	0
	52514	NORMAL COST- PENSION PLAN	3,476,240	3,061,442	4,087,864	4,368,180	4,368,180	-280,316
	52917	HEALTH INSURANCE CITY SHARE	35,851	37,847	0	0	0	0
	52918	MERS PENSION AMORTIZATION	0	49,790	0	0	55,000	-55,000
03	FRINGE BENE	FITS	6,206,635	5,390,029	6,264,669	6,544,985	6,599,985	-335,316
	53435	PROPERTY INSURANCE	205	0	2,500	2,500	2,500	0
	53605	MEMBERSHIP/REGISTRATION FEES	2,427	540	5,000	5,000	5,000	0
	53610	TRAINING SERVICES	59,151	72,942	109,450	100,000	90,000	19,450
	53720	TELEPHONE SERVICES	0	395	1,000	1,000	1,000	0
	53905	EMP TUITION AND/OR TRAVEL REIM	54,502	38,831	60,000	60,000	50,000	
	54010	AUTOMOTIVE PARTS	83,938	96,197	100,000	110,000	110,000	
	54530	AUTOMOTIVE SUPPLIES	7,468	7,914	10,000	11,000	11,000	-1,000
	54535	TIRES & TUBES	48,743	4,447	55,000	55,000	55,000	0
	54545	CLEANING SUPPLIES	7,464	, 7,915	8,000	8,000	8,000	
	54555	COMPUTER SUPPLIES	8,162	2,543	14,500	17,500	17,500	-3,000
	54560	COMMUNICATION SUPPLIES	24,640	32,480	35,000	55,000	50,000	-15,000
	54595	MEETING/WORKSHOP/CATERING FOOD	1,764	2,333	2,500	2,500	2,500	0
	5.000		_,	_,000	_,	_,	_,000	Ū

## CITY OF BRIDGEPORT, CONNECTICUT 195

							FY 2025	
					FY 2024	FY 2025	Mayor	FY25 Mayor
			FY 2022	FY 2023	Modified	Requested	Proposed	Prop. Vs FY24
Org#	Object	# Object Description	Actuals	Actuals	Budget	Budget	Budget	Mod. Budget
	54610	DIESEL	141,095	129,796	200,000	200,000	200,000	0
	54615	GASOLINE	61,093	64,454	62,000	62,000	62,000	0
	54635	GASES AND EQUIPMENT	7,950	1,976	12,000	12,000	12,000	0
	54640	HARDWARE/TOOLS	11,764	11,103	13,000	13,000	13,000	0
	54670	MEDICAL SUPPLIES	24,621	-15,737	40,000	40,000	40,000	0
	54675	OFFICE SUPPLIES	19,868	19,927	20,000	20,000	20,000	0
	54680	OTHER SUPPLIES	1,477	1,468	1,500	1,500	1,500	0
	54695	PHOTOGRAPHIC SUPPLIES	0	0	75	75	75	0
	54700	PUBLICATIONS	4,250	1,920	5,000	5,000	5,000	0
	54705	SUBSCRIPTIONS	560	454	600	600	600	0
	54740	TEXTILE SUPPLIES	426	496	500	500	500	0
	54745	UNIFORMS	18,612	14,905	20,000	20,000	20,000	0
	54750	TRANSPORTATION SUPPLIES	93	183	200	200	200	0
	54755	TRAFFIC CONTROL PRODUCTS	885	1,403	1,500	1,500	1,500	0
	55035	AUTOMOTIVE SHOP EQUIPMENT	3,325	3,791	4,000	4,000	4,000	0
	55045	VEHICLES	137,805	84,791	75,000	75,000	215,000	-140,000
	55050	CLEANING EQUIPMENT	1,366	1,437	1,500	11,500	8,500	-7,000
	55055	COMPUTER EQUIPMENT	1,310	0	4,500	4,500	4,500	0
	55080	ELECTRICAL EQUIPMENT	2,079	938	2,500	2,500	2,500	0
	55095	FOOD SERVICE EQUIPMENT	2,769	8,951	8,000	8,000	8,000	0
	55110	HVAC EQUIPMENT	217	75	325	325	325	0
	55120	LANDSCAPING EQUIPMENT	795	709	800	800	800	0
	55135	MEDICAL EQUIPMENT	5,028	5,164	1,550	6,000	6,000	-4,450
	55145	EQUIPMENT RENTAL/LEASE	90,120	180,239	70,120	0	0	70,120
	55155	OFFICE EQUIPMENT RENTAL/LEAS	2,712	5,822	8,500	8,500	8,500	0
	55160	PHOTOGRAPHIC EQUIPMENT	0	0	100	100	100	0
	55175	PUBLIC SAFETY EQUIPMENT	353,133	333,182	400,000	440,000	410,000	-10,000
	55210	TESTING EQUIPMENT	0	0	500	500	500	0
	55215	WELDING EQUIPMENT	182	34	250	250	250	0
	55510	OTHER FURNITURE	1,534	894	2,000	2,000	1,500	500
	55530	OFFICE FURNITURE	2,395	2,220	2,400	2,400	2,400	0
04	OPERATIONA	L EXPENSES	1,195,926	1,127,133	1,361,370	1,370,250	1,451,750	-90,380
	56035	TOWING SERVICES	705	390	1,000	1,000	1,000	0
	56055	COMPUTER SERVICES	67,799	79,159	80,000	100,000	100,000	-20,000
	56060	CONSTRUCTION SERVICES	87,735	65,818	90,000	90,000	90,000	0
	56065	COMMUNICATION EQ MAINT SVCS	33,333	24,043	25,000	30,000	30,000	-5,000
	56115	HUMAN SERVICES	32,699	75,141	80,000	80,000	80,000	0
	56140	LAUNDRY SERVICES	4,513	3,817	4,000	4,500	4,500	-500
	56155	MEDICAL SERVICES	2,454	4,559	10,000	20,000	20,000	-10,000
	56170	OTHER MAINTENANCE & REPAIR S	47,727	43,255	45,000	45,000	45,000	0
	56175	OFFICE EQUIPMENT MAINT SRVCS	3,078	7,363	4,000	8,000	8,000	-4,000
	56180	OTHER SERVICES	1,750	1,896	2,000	2,000	2,000	0
	56190	FILM PROCESSING SERVICES	0	0	35	35	35	0
	56205	PUBLIC SAFETY SERVICES	169,866	171,999	176,000	179,000	179,000	-3,000
	56245	TESTING SERVICES	10,739	14,832	16,000	20,000	20,000	-4,000
	56250	TRAVEL SERVICES	0	0	1,000	1,000	1,000	0
	59005	VEHICLE MAINTENANCE SERVICES	95,239	92,503	109,000	105,000	105,000	4,000
05	SPECIAL SERV	ICES	557,636	584,775	643,035	685,535	685,535	-42,500

### FY 2024-2025 PROPOSED GENERAL FUND BUDGET FIRE DEPARTMENT APPROPRIATION SUPPLEMENT

### CITY OF BRIDGEPORT, CONNECTICUT 196

	FY 2025							
					FY 2024	FY 2025	Mayor	FY25 Mayor
			FY 2022	FY 2023	Modified	Requested	Proposed	Prop. Vs FY24
Org#	Object#	# Object Description	Actuals	Actuals	Budget	Budget	Budget	Mod. Budget
	53200	PRINCIPAL & INTEREST DEBT SERV	586,433	601,598	620,000	650,000	650,000	-30,000
	53201	PRIN / INTEREST PENSION A	13,120,000	13,318,800	13,318,800	12,409,850	12,409,850	908,950
	53202	PRINCIPAL/INT PENSION MERS	1,944,710	2,009,766	1,989,700	2,580,976	2,580,976	-591,276
06	<b>OTHER FINAN</b>	CING USES	15,651,143	15,930,164	15,928,500	15,640,826	15,640,826	287,674
01260	FIRE DEPARTN	IENT ADMINISTRATION	23,836,671	23,282,806	31,549,199	31,593,221	31,729,721	-180,522
01261	FIRE ENGINE 1	L						
	51000	FULL TIME EARNED PAY	1,264,740	1,184,229	1,294,342	1,307,542	1,307,542	-13,200
01	PERSONNEL S	ERVICES	1,264,740	1,184,229	1,294,342	1,307,542	1,307,542	-13,200
	51102	ACTING PAY	2,181	4,559	160,000	160,000	160,000	0
	51108	<b>REGULAR 1.5 OVERTIME PAY</b>	550,221	490,139	0	0	0	0
	51126	FIREWATCH OVERTIME	5,047	1,204	0	0	0	0
	51134	TEMP SHIFT 2 DIFFERENTIAL	46,591	40,694	0	0	0	0
	51140	LONGEVITY PAY	24,075	16,350	17,700	17,400	17,400	300
	51141	EMT CERTIFICATE PAY	5,850	9,475	7,650	7,650	6,800	850
	51156	UNUSED VACATION TIME PAYOU	0	3,051	0	0	0	0
	51318	PERSONAL DAY PAYOUT RETIREMENT	78,442	69,422	0	0	0	0
	51322	HOLIDAY PAYOUT RETIREMENT	9,576	0	0	0	0	0
02	OTHER PERSO	NNEL SERV	721,983	634,894	185,350	185,050	184,200	1,150
	52360	MEDICARE	27,112	27,296	17,019	17,924	18,023	-1,004
	52385	SOCIAL SECURITY	0	0	53	53	53	0
	52399	UNIFORM ALLOWANCE	15,300	18,450	19,150	6,800	6,800	12,350
	52504	MERF PENSION EMPLOYER CONT	466,010	452,964	344,462	326,996	352,112	-7,650
	52917	HEALTH INSURANCE CITY SHARE	412,844	421,476	364,505	296,893	296,893	67,612
03	FRINGE BENER		921,267	920,186	745,189	648,666	673,881	71,308
	FIRE ENGINE 1		2,907,990	2,739,310	2,224,881	2,141,258	2,165,623	59,258
01263	FIRE LADDER 3							
	51000	FULL TIME EARNED PAY	1,137,319	1,271,601	1,558,208	1,527,334	1,527,334	30,874
01	PERSONNEL S		1,137,319	1,271,601	1,558,208	1,527,334	1,527,334	30,874
	51102	ACTING PAY	6,570	774	0	0	0	0
	51108	REGULAR 1.5 OVERTIME PAY	436,441	389,787	0	0	0	0
	51126	FIREWATCH OVERTIME	7,207	4,278	0	0	0	0
	51134	TEMP SHIFT 2 DIFFERENTIAL	40,158	37,275	0	0	0	0
	51140	LONGEVITY PAY	13,125	15,150	10,200	10,875	10,875	-675
	51141	EMT CERTIFICATE PAY	4,875	8,325	9,900	9,900	8,500	1,400
	51156	UNUSED VACATION TIME PAYOU	0	3,051	0	0	0	0
	51318	PERSONAL DAY PAYOUT RETIREMENT	79,357	81,034	0	0	0	0
	51322		0	2,687	0	0	0	0
02	OTHER PERSO		587,732	542,361	20,100	20,775	19,375	725
	52360	MEDICARE	23,968	27,383	21,559	21,043	21,168	
	52385	SOCIAL SECURITY	0	0	3,243	3,243	3,243	0
	52399		14,950	19,900	22,375	10,450	10,450	
	52504	MERF PENSION EMPLOYER CONT	406,151	446,015	472,100	379,628	408,951	63,149
02	52917	HEALTH INSURANCE CITY SHARE	412,445	369,701	269,134	299,374	299,374	
03	FRINGE BENER		857,514	862,999	788,411	713,738	743,186	45,225
	FIRE LADDER 3		2,582,566	2,676,960	2,366,719	2,261,847	2,289,895	76,824
01204	FIRE RESCUE 5		1 400 407	1 510 172	1 607 444	1 625 450	1 625 450	27 700
01	51000		1,468,127	1,510,173	1,607,441	1,635,150	1,635,150	
01	PERSONNEL S	ENVICES	1,468,127	1,510,173	1,607,441	1,635,150	1,635,150	-27,709

# FY 2024-2025 PROPOSED GENERAL FUND BUDGET FIRE DEPARTMENT APPROPRIATION SUPPLEMENT

### FY 2024-2025 PROPOSED GENERAL FUND BUDGET FIRE DEPARTMENT APPROPRIATION SUPPLEMENT

							FY 2025	
					FY 2024	FY 2025	Mayor	FY25 Mayor
			FY 2022	FY 2023	Modified	Requested	•	Prop. Vs FY24
Org#	Object#	· ·	Actuals	Actuals	Budget	Budget		Mod. Budget
	51102	ACTING PAY	2,649	1,900	0	0	0	
	51108	REGULAR 1.5 OVERTIME PAY	455,577	556,265	0	0	0	
	51126	FIREWATCH OVERTIME	3,865	3,908	0	0	0	
	51134	TEMP SHIFT 2 DIFFERENTIAL	45,065	47,819	0	0	0	
	51140	LONGEVITY PAY	25,740	23,535	19,425	18,150	18,150	
	51141	EMT CERTIFICATE PAY	6,500	11,775	8,825	8,825	8,500	
	51318	PERSONAL DAY PAYOUT RETIREMENT	80,815	84,833	0	0	0	
	51322	HOLIDAY PAYOUT RETIREMENT	3,903	8,639	0	0	0	
02	OTHER PERSO		624,114	738,676	28,250	26,975	26,650	
	52360	MEDICARE	28,240	33,616	21,477	22,430	22,552	
	52385	SOCIAL SECURITY	0	0	2,686	2,686	2,686	
	52399	UNIFORM ALLOWANCE	17,650	21,075	21,875	10,525	10,525	11,350
	52504	MERF PENSION EMPLOYER CONT	492,086	555,848	489,300	408,033	439,381	49,919
	52917	HEALTH INSURANCE CITY SHARE	460,894	476,604	446,040	375,421	375,421	70,619
03	FRINGE BENER		998,869	1,087,142	981,379	819,095	850,565	130,814
01264	FIRE RESCUE 5	i	3,091,110	3,335,991	2,617,070	2,481,220	2,512,365	104,705
01265	FIRE ENGINE 3							
	51000	FULL TIME EARNED PAY	1,356,462	1,493,354	1,307,558	1,330,121	1,330,121	-22,563
01	PERSONNEL S	ERVICES	1,356,462	1,493,354	1,307,558	1,330,121	1,330,121	-22,563
	51102	ACTING PAY	732	646	0	0	0	0
	51108	REGULAR 1.5 OVERTIME PAY	577,394	610,239	0	0	0	0
	51118	STAND-BY PAY	1,314	1,989	56,000	56,000	56,000	0
	51126	FIREWATCH OVERTIME	17,613	19,341	0	0	0	0
	51134	TEMP SHIFT 2 DIFFERENTIAL	45,028	49,200	0	0	0	0
	51140	LONGEVITY PAY	24,150	15,150	18,000	15,075	15,075	2,925
	51141	EMT CERTIFICATE PAY	5,850	11,875	9,375	425	6,800	2,575
	51156	UNUSED VACATION TIME PAYOU	0	3,051	0	0	0	0
	51318	PERSONAL DAY PAYOUT RETIREMENT	67,751	73,460	0	0	0	0
	51322	HOLIDAY PAYOUT RETIREMENT	6,653	0	0	0	0	0
02	OTHER PERSO	NNEL SERV	746,484	784,951	83,375	71,500	77,875	5,500
	52360	MEDICARE	29,030	34,525	17,557	18,615	18,706	-1,149
	52385	SOCIAL SECURITY	0	0	2,686	2,686	2,686	0
	52399	UNIFORM ALLOWANCE	15,525	21,175	23,375	10,525	10,525	12,850
	52504	MERF PENSION EMPLOYER CONT	494,646	564,659	400,832	332,098	357,468	43,364
	52917	HEALTH INSURANCE CITY SHARE	349,645	386,078	303,977	221,572	221,572	82,405
03	FRINGE BENER	FITS	888,846	1,006,437	748,427	585,496	610,957	137,470
01265	FIRE ENGINE 3	8	2,991,792	3,284,742	2,139,360	1,987,117	2,018,953	120,407
01266	FIRE ENGINE 4	l.						
	51000	FULL TIME EARNED PAY	1,181,284	1,057,052	1,320,774	1,345,434	1,345,434	-24,660
01	PERSONNEL S	ERVICES	1,181,284	1,057,052	1,320,774	1,345,434	1,345,434	-24,660
	51102	ACTING PAY	7,298	6,516	0	0	0	0
	51108	REGULAR 1.5 OVERTIME PAY	454,888	462,281	0	0	0	0
	51126	FIREWATCH OVERTIME	9,613	7,888	0	0	0	0
	51134	TEMP SHIFT 2 DIFFERENTIAL	34,893	31,104	0	0	0	0
	51140	LONGEVITY PAY	13,500	18,300	16,500	15,375	15,375	1,125
	51141	EMT CERTIFICATE PAY	4,550	8,350	6,275	850	7,225	
	51156	UNUSED VACATION TIME PAYOU	0	1,419	0	0	0	0
	51318	PERSONAL DAY PAYOUT RETIREMENT	42,235	43,692	0	0	0	0
	51322	HOLIDAY PAYOUT RETIREMENT	0	2,395	0	0	0	0
02	OTHER PERSO	NNEL SERV	566,977	581,945	22,775	16,225	22,600	175

							FY 2025	
					FY 2024	FY 2025	Mayor	FY25 Mayor
			FY 2022	FY 2023	Modified	Requested	Proposed	Prop. Vs FY24
Org#	Object#	Object Description	Actuals	Actuals	Budget	Budget	Budget	Mod. Budget
	52360	MEDICARE	23,824	24,884	17,755	18,558	18,643	-888
	52385	SOCIAL SECURITY	0	0	2,640	2,640	2,640	0
	52399	UNIFORM ALLOWANCE	13,750	16,625	16,975	6,725	6,725	10,250
	52504	MERF PENSION EMPLOYER CONT	412,527	405,817	376,794	313,277	337,304	39,490
	52917	HEALTH INSURANCE CITY SHARE	423,691	325,162	373,863	288,674	288,674	85,189
03	FRINGE BENEF	ITS	873,792	772,488	788,027	629,874	653,986	134,041
01266	<b>FIRE ENGINE 4</b>	L	2,622,053	2,411,485	2,131,576	1,991,533	2,022,020	109,556
01267	FIRE ENGINE 7	,						
	51000	FULL TIME EARNED PAY	838,448	837,164	1,261,535	1,277,071	1,277,071	-15,536
01	PERSONNEL SE	ERVICES	838,448	837,164	1,261,535	1,277,071	1,277,071	-15,536
	51102	ACTING PAY	903	30	0	0	0	0
	51108	REGULAR 1.5 OVERTIME PAY	338,532	344,000	0	0	0	0
	51126	FIREWATCH OVERTIME	3,651	5,827	0	0	0	0
	51134	TEMP SHIFT 2 DIFFERENTIAL	30,483	33,941	0	0	0	0
	51140	LONGEVITY PAY	12,300	6,600	5,325	5,700	5,700	-375
	51141	EMT CERTIFICATE PAY	4,225	7,200	7,775	850	6,800	975
	51318	PERSONAL DAY PAYOUT RETIREMENT	45,885	38,613	0	0	0	0
	51322	HOLIDAY PAYOUT RETIREMENT	386	6,209	0	0	0	0
02	OTHER PERSO	NNEL SERV	436,364	442,419	13,100	6,550	12,500	600
	52360	MEDICARE	17,685	19,341	17,222	18,025	18,111	-889
	52399	UNIFORM ALLOWANCE	12,125	16,700	19,550	15,425	15,425	4,125
	52504	MERF PENSION EMPLOYER CONT	300,224	316,006	331,040	271,235	292,154	38,886
	52917	HEALTH INSURANCE CITY SHARE	286,172	256,276	250,735	200,697	200,697	50,038
03	FRINGE BENEF	ITS	616,205	608,323	618,547	505,382	526,387	92,160
01267	<b>FIRE ENGINE 7</b>	,	1,891,018	1,887,907	1,893,182	1,789,003	1,815,958	77,224
01268	FIRE LADDER 1	1						
	51000	FULL TIME EARNED PAY	1,180,576	1,366,288	1,564,583	1,541,291	1,541,291	23,292
01	PERSONNEL SI	ERVICES	1,180,576	1,366,288	1,564,583	1,541,291	1,541,291	23,292
	51102	ACTING PAY	6,596	6,531	0	0	0	0
	51108	<b>REGULAR 1.5 OVERTIME PAY</b>	525,032	539,157	0	0	0	0
	51126	FIREWATCH OVERTIME	3,085	3,926	0	0	0	0
	51134	TEMP SHIFT 2 DIFFERENTIAL	37,294	46,357	0	0	0	0
	51140	LONGEVITY PAY	19,050	17,850	15,825	14,325	14,325	1,500
	51141	EMT CERTIFICATE PAY	5,850	10,850	9,675	425	8,500	1,175
	51156	UNUSED VACATION TIME PAYOU	0	4,257	0	0	0	0
	51318	PERSONAL DAY PAYOUT RETIREMENT	76,771	90,954	0	0	0	0
	51322	HOLIDAY PAYOUT RETIREMENT	5,399	1,157	0	0	0	0
02	OTHER PERSO		679,076	721,039	25,500	14,750	22,825	2,675
	52360	MEDICARE	25,505	31,368	20,965	21,408	21,525	-560
	52385	SOCIAL SECURITY	38	0	106	106	106	0
	52399	UNIFORM ALLOWANCE	16,025	22,600	21,750	7,600	7,600	14,150
	52504	MERF PENSION EMPLOYER CONT	437,057	513,686	448,711	361,249	389,148	59,563
	52917	HEALTH INSURANCE CITY SHARE	383,770	435,379	353,965	264,796	264,796	89,169
03	FRINGE BENEF	ITS	862,396	1,003,033	845,497	655,159	683,175	162,322

### FY 2024-2025 PROPOSED GENERAL FUND BUDGET FIRE DEPARTMENT APPROPRIATION SUPPLEMENT

#### FY 2024-2025 PROPOSED GENERAL FUND BUDGET FIRE DEPARTMENT APPROPRIATION SUPPLEMENT

Org#	Object#	· ·	FY 2022 Actuals	FY 2023 Actuals	FY 2024 Modified Budget	FY 2025 Requested Budget	•	FY25 Mayor Prop. Vs FY24 Mod. Budget
01269	FIRE ENGINE 6							
	51000	FULL TIME EARNED PAY	1,248,663	1,410,593	1,279,600	1,299,294	1,299,294	
01	PERSONNEL SI		1,248,663	1,410,593	1,279,600	1,299,294	1,299,294	
	51102	ACTING PAY	451	30	0	0	0	
	51108	REGULAR 1.5 OVERTIME PAY	505,714	562,838	0	0	0	
	51126	FIREWATCH OVERTIME	3,613	3,186	0	0	0	
	51134	TEMP SHIFT 2 DIFFERENTIAL	39,472	44,436	0	0	0	
	51140		16,125	19,875	14,700	10,050	10,050	•
	51141	EMT CERTIFICATE PAY	5,525	11,800	9,675	425	6,800	-
	51156	UNUSED VACATION TIME PAYOU	0	3,051	0	0	0	
	51318	PERSONAL DAY PAYOUT RETIREMENT	60,113	73,350	0	0	0	
	51322	HOLIDAY PAYOUT RETIREMENT	9,256	6,716	0	0	0	
02	OTHER PERSO		640,269	725,283	24,375	10,475	16,850	
	52360	MEDICARE	25,858	32,277	17,470	18,103	18,194	
	52385	SOCIAL SECURITY	0	0	3,536	3,536	3,536	
	52399	UNIFORM ALLOWANCE	15,450	24,100	25,675	10,675	10,675	
	52504	MERF PENSION EMPLOYER CONT	442,216	527,446	366,478	303,913	327,271	
	52917	HEALTH INSURANCE CITY SHARE	424,113	370,878	279,756	237,437	237,437	
03	FRINGE BENEF		907,637	954,701	692,916	573,664	597,113	
	FIRE ENGINE 6		2,796,570	3,090,576	1,996,891	1,883,433	1,913,257	83,634
01270	FIRE LADDER 6	i						
	51000	FULL TIME EARNED PAY	1,303,804	1,388,234	1,572,932	1,544,861	1,544,861	
01	PERSONNEL SI	ERVICES	1,303,804	1,388,234	1,572,932	1,544,861	1,544,861	28,071
	51102	ACTING PAY	6,181	8,947	0	0	0	0
	51108	REGULAR 1.5 OVERTIME PAY	542,539	517,601	0	0	0	0
	51118	STAND-BY PAY	0	45	0	0	0	0
	51126	FIREWATCH OVERTIME	9,918	5,368	0	0	0	0
	51134	TEMP SHIFT 2 DIFFERENTIAL	47,979	50,188	0	0	0	0
	51140	LONGEVITY PAY	12,375	15,375	13,875	12,150	12,150	1,725
	51141	EMT CERTIFICATE PAY	6,175	11,025	8,725	8,725	8,500	225
	51156	UNUSED VACATION TIME PAYOU	0	3,090	0	0	0	0
	51318	PERSONAL DAY PAYOUT RETIREMENT	89,947	96,616	0	0	0	0
	51322	HOLIDAY PAYOUT RETIREMENT	0	3,332	0	0	0	0
02	OTHER PERSO	NNEL SERV	715,114	711,587	22,600	20,875	20,650	1,950
	52360	MEDICARE	27,912	31,641	21,063	21,277	21,400	-337
	52385	SOCIAL SECURITY	0	0	3,504	3,504	3,504	0
	52399	UNIFORM ALLOWANCE	15,450	19,575	19,750	9,500	9,500	
	52504	MERF PENSION EMPLOYER CONT	476,893	519,522	478,122	384,270	413,924	64,198
	52917	HEALTH INSURANCE CITY SHARE	311,154	391,180	369,874	304,072	304,072	
03	FRINGE BENEF	ITS	831,409	961,917	892,312	722,623	752,400	
01270	FIRE LADDER 6	6	2,850,327	3,061,739	2,487,844	2,288,359	2,317,911	
	<b>FIRE ENGINE 1</b>							•
-	51000	FULL TIME EARNED PAY	995,126	960,398	1,310,530	1,301,225	1,301,225	9,305
01	PERSONNEL SI		995,126	960,398		1,301,225	1,301,225	
	51102	ACTING PAY	3,196	3,468	0	0	0	
	51102	REGULAR 1.5 OVERTIME PAY	393,933	544,581	0	0	0	
	51118	STAND-BY PAY	0	0	0	0	0	
	51126	FIREWATCH OVERTIME	803	4,130	0	0	0	
	51120	TEMP SHIFT 2 DIFFERENTIAL	32,475	35,085	0	0	0	
	51134	LONGEVITY PAY	32,475 13,575	55,085 11,925		10,200	10,200	
	51140		4,550		11,550 7 450			
			-	7,050	7,450	7,450	6,800	
	51156		0	1,263	0	0	0	
	51318	PERSONAL DAY PAYOUT RETIREMENT	40,802	54,062	0	0	0	
	51322	HOLIDAY PAYOUT RETIREMENT	-1,832	1,244	0	0	0	
02	OTHER PERSO	NNEL SERV	487,503	662,808	19,000	17,650	17,000	2,000

# CITY OF BRIDGEPORT, CONNECTICUT 199

## CITY OF BRIDGEPORT, CONNECTICUT 200

							FY 2025	
					FY 2024	FY 2025	Mayor	FY25 Mayor
			FY 2022	FY 2023	Modified	Requested	Proposed	Prop. Vs FY24
Org#	Object	# Object Description	Actuals	Actuals	Budget	Budget	Budget	Mod. Budget
	52360	MEDICARE	20,353	24,683	17,684	18,370	18,467	-783
	52385	SOCIAL SECURITY	0	0	53	53	53	0
	52399	UNIFORM ALLOWANCE	12,050	14,200	21,500	11,625	11,625	9,875
	52504	MERF PENSION EMPLOYER CONT	349,673	402,210	347,338	323,657	348,538	-1,200
	52917	HEALTH INSURANCE CITY SHARE	267,946	283,196	281,210	169,516	169,516	111,694
03	FRINGE BENE	FITS	650,021	724,289	667,785	523,221	548,199	119,586
01271	FIRE ENGINE	10	2,132,650	2,347,495	1,997,315	1,842,096	1,866,424	130,891
01272	FIRE LADDER	10						
	51000	FULL TIME EARNED PAY	1,387,938	1,412,871	1,568,654	1,569,614	1,569,614	-960
01	PERSONNEL S	ERVICES	1,387,938	1,412,871	1,568,654	1,569,614	1,569,614	-960
	51102	ACTING PAY	4,480	3,071	0	0	0	0
	51108	<b>REGULAR 1.5 OVERTIME PAY</b>	438,076	525,484	0	0	0	0
	51126	FIREWATCH OVERTIME	889	1,210	0	0	0	0
	51134	TEMP SHIFT 2 DIFFERENTIAL	45,512	46,843	0	0	0	0
	51140	LONGEVITY PAY	19,050	18,750	12,225	8,250	8,250	3,975
	51141	EMT CERTIFICATE PAY	6,825	11,000	9,250	9,250	8,500	750
	51156	UNUSED VACATION TIME PAYOU	0	1,419	0	0	0	0
	51318	PERSONAL DAY PAYOUT RETIREMENT	76,387	80,957	0	0	0	0
	51322	HOLIDAY PAYOUT RETIREMENT	510	5,658	0	0	0	0
02	OTHER PERSO	NNEL SERV	591,730	694,391	21,475	17,500	16,750	4,725
	52360	MEDICARE	27,309	31,587	20,490	21,438	21,561	-1,071
	52399	UNIFORM ALLOWANCE	17,000	19,300	20,775	5,700	5,700	15,075
	52504	MERF PENSION EMPLOYER CONT	466,807	521,214	475,765	389,417	419,437	56,328
	52917	HEALTH INSURANCE CITY SHARE	328,029	391,253	407,645	314,848	314,848	92,797
03	FRINGE BENE	FITS	839,145	963,353	924,674	731,403	761,546	163,128
01272	FIRE LADDER	10	2,818,813	3,070,615	2,514,803	2,318,517	2,347,910	166,893
01273	FIRE ENGINE	12						
	51000	FULL TIME EARNED PAY	1,096,061	953,827	1,307,558	1,337,503	1,337,503	-29,945
01	PERSONNEL S	ERVICES	1,096,061	953,827	1,307,558	1,337,503	1,337,503	-29,945
	51102	ACTING PAY	58	0	0	0	0	0
	51108	<b>REGULAR 1.5 OVERTIME PAY</b>	420,044	417,911	0	0	0	0
	51126	FIREWATCH OVERTIME	6,165	4,295	0	0	0	0
	51134	TEMP SHIFT 2 DIFFERENTIAL	32,583	30,311	0	0	0	0
	51140	LONGEVITY PAY	21,690	14,310	13,575	12,150	12,150	1,425
	51141	EMT CERTIFICATE PAY	4,550	7,675	7,550	425	6,800	750
	51156	UNUSED VACATION TIME PAYOU	0	3,051	0	0	0	0
	51318	PERSONAL DAY PAYOUT RETIREMENT	67,488	53,648	0	0	0	0
	51322	HOLIDAY PAYOUT RETIREMENT	3,394	4,431	0	0	0	0
02	OTHER PERSO	INNEL SERV	555,972	535,632	21,125	12,575	18,950	2,175
	52360	MEDICARE	22,518	22,212	17,326	18,504	18,597	-1,271
	52385	SOCIAL SECURITY	0	0	3,504	3,504	3,504	0
	52399	UNIFORM ALLOWANCE	14,100	13,650	18,950	11,625	11,625	7,325
	52504	MERF PENSION EMPLOYER CONT	388,417	367,504	345,308	310,418	334,244	11,064
	52917	HEALTH INSURANCE CITY SHARE	348,223	350,529	350,368	260,795	260,795	89,573
03	FRINGE BENE	FITS	773,258	753,895	735,455	604,846	628,765	106,690
	FIRE ENGINE						-	,

FY 2024-2025 FIRE DEPARTMENT

## FY 2024-2025 PROPOSED GENERAL FUND BUDGETMENTAPPROPRIATION SUPPLEMENT

### FY 2024-2025 PROPOSED GENERAL FUND BUDGET FIRE DEPARTMENT APPROPRIATION SUPPLEMENT

							FY 2025	
					FY 2024	FY 2025	Mayor	FY25 Mayor
			FY 2022	FY 2023	Modified	Requested	Proposed	Prop. Vs FY24
Org#	Object#	Object Description	Actuals	Actuals	Budget	Budget	Budget	Mod. Budget
01274	FIRE ENGINE 1	5						
	51000	FULL TIME EARNED PAY	1,073,062	995,185	1,302,691	1,311,112	1,311,112	-8,421
01	PERSONNEL SI	ERVICES	1,073,062	995,185	1,302,691	1,311,112	1,311,112	-8,421
	51102	ACTING PAY	1,477	29	0	0	0	0
	51108	<b>REGULAR 1.5 OVERTIME PAY</b>	412,533	319,923	0	0	0	0
	51126	FIREWATCH OVERTIME	1,356	2,560	0	0	0	C
	51134	TEMP SHIFT 2 DIFFERENTIAL	38,646	29,618	0	0	0	0
	51140	LONGEVITY PAY	17,325	13,725	11,550	15,450	15,450	-3,900
	51141	EMT CERTIFICATE PAY	5,200	8,125	5,950	425	6,800	-850
	51156	UNUSED VACATION TIME PAYOU	0	5,408	0	0	0	0
	51318	PERSONAL DAY PAYOUT RETIREMENT	61,331	74,310	0	0	0	0
	51322	HOLIDAY PAYOUT RETIREMENT	0	3,992	0	0	0	0
02	OTHER PERSO	NNEL SERV	537,867	457,690	17,500	15,875	22,250	-4,750
	52360	MEDICARE	21,856	21,603	17,335	18,111	18,202	-867
	52385	SOCIAL SECURITY	0	0	106	106	106	0
	52399	UNIFORM ALLOWANCE	13,600	15,100	16,300	10,600	10,600	5,700
	52504	MERF PENSION EMPLOYER CONT	379,963	358,078	369,806	304,720	328,137	41,669
	52917	HEALTH INSURANCE CITY SHARE	319,328	336,190	320,621	270,368	270,368	50,253
03	FRINGE BENEF	ITS	734,748	730,972	724,167	603,905	627,413	96,754
01274	FIRE ENGINE 1	5	2,345,677	2,183,847	2,044,358	1,930,892	1,960,775	83,583
01275	FIRE ENGINE 1	.6						
	51000	FULL TIME EARNED PAY	1,285,786	1,192,131	1,307,558	1,340,445	1,340,445	-32,887
01	PERSONNEL SI	ERVICES	1,285,786	1,192,131	1,307,558	1,340,445	1,340,445	-32,887
	51102	ACTING PAY	756	699	0	0	0	0
	51108	<b>REGULAR 1.5 OVERTIME PAY</b>	432,753	445,996	0	0	0	0
	51118	STAND-BY PAY	0	4,725	0	0	0	0
	51126	FIREWATCH OVERTIME	2,932	4,157	0	0	0	0
	51134	TEMP SHIFT 2 DIFFERENTIAL	36,340	35,054	0	0	0	0
	51140	LONGEVITY PAY	30,840	17,310	17,550	19,050	19,050	-1,500
	51141	EMT CERTIFICATE PAY	4,875	8,425	8,200	850	6,800	1,400
	51156	UNUSED VACATION TIME PAYOU	0	2,838	0	0	0	0
	51318	PERSONAL DAY PAYOUT RETIREMENT	70,352	75,218	0	0	0	C
	51322	HOLIDAY PAYOUT RETIREMENT	2,890	433	0	0	0	0
02	OTHER PERSO	NNEL SERV	581,738	594,855	25,750	19,900	25,850	-100
	52360	MEDICARE	25,809	26,559	18,138	18,374	18,461	-323
	52385	SOCIAL SECURITY	0	0	2,686	2,686	2,686	0
	52399			14,700	20,425	2,850	2,850	17,575
	52504	MERF PENSION EMPLOYER CONT	13,675 433,940	414,641	398,701	335,732	361,248	37,453
	52917	HEALTH INSURANCE CITY SHARE	359,258	383,092	305,382	327,910	327,910	-22,528
03	FRINGE BENEF	ITS	832,682	838,992	745,333	687,552	713,155	32,178
		.6	2,700,206	2,625,978	2,078,641	2,047,897	2,079,450	-809

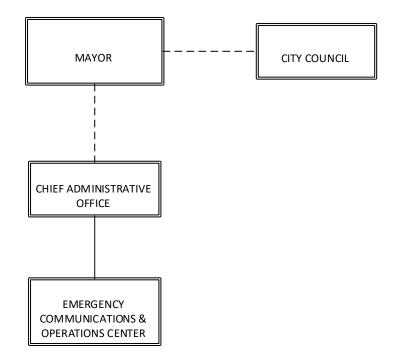
# FY 2024-2025 PROPOSED GENERAL FUND BUDGETFIRE DEPARTMENTAPPROPRIATION SUPPLEMENT

							FY 2025	
					FY 2024	FY 2025	Mayor	FY25 Mayor
			FY 2022	FY 2023	Modified	Requested	Proposed	Prop. Vs FY24
Org#	Object	# Object Description	Actuals	Actuals	Budget	Budget	Budget	Mod. Budget
01276	FIRE UNASSIG	SNED						
	51000	FULL TIME EARNED PAY	4,518,769	4,470,970	5,021,874	5,383,004	5,383,004	-361,130
	51099	CONTRACTED SALARIES	0	0	50,000	50,000	50,000	0
01	PERSONNEL S	ERVICES	4,518,769	4,470,970	5,071,874	5,433,004	5,433,004	-361,130
	51102	ACTING PAY	3,969	13,691	0	0	0	0
	51108	<b>REGULAR 1.5 OVERTIME PAY</b>	1,469,358	1,406,023	0	0	0	0
	51118	STAND-BY PAY	43,751	31,461	0	0	0	0
	51126	FIREWATCH OVERTIME	80,837	87,737	0	0	0	0
	51134	TEMP SHIFT 2 DIFFERENTIAL	88,190	81,544	0	0	0	0
	51140	LONGEVITY PAY	66,244	64,050	60,000	55,725	55,725	4,275
	51141	EMT CERTIFICATE PAY	13,650	26,525	22,150	3,400	20,825	1,325
	51156	UNUSED VACATION TIME PAYOU	7,652	7,634	0	0	0	0
	51318	PERSONAL DAY PAYOUT RETIREMENT	211,129	205,511	0	0	0	0
	51322	HOLIDAY PAYOUT RETIREMENT	26,881	4,902	0	0	0	0
02	OTHER PERSO	NNEL SERV	2,011,662	1,929,077	82,150	59,125	76,550	5,600
	52360	MEDICARE	88,209	91,887	66,744	75,328	75,567	-8,823
	52385	SOCIAL SECURITY	0	0	8,692	12,478	12,478	-3,786
	52399	UNIFORM ALLOWANCE	39,900	44,875	49,125	34,425	34,425	14,700
	52504	MERF PENSION EMPLOYER CONT	1,506,923	1,560,531	1,375,962	1,114,043	1,187,588	188,374
	52917	HEALTH INSURANCE CITY SHARE	1,173,824	1,160,733	1,069,817	871,459	871,459	198,358
03	FRINGE BENEFITS		2,808,856	2,858,026	2,570,340	2,107,733	2,181,517	388,823
01276	FIRE UNASSIG	SNED	9,339,287	9,258,074	7,724,364	7,599,862	7,691,071	33,293

### PUBLIC SAFETY DIVISIONS EMERGENCY COMMUNICATIONS & OPERATIONS CENTER

### MISSION STATEMENT

The mission of the Emergency Communications and Operations Center is to protect the lives and property of citizens in the City of Bridgeport.



### Scott Appleby Manager

#### **REVENUE SUMMARY**

Org#	Object Description			FY 2025 FY25 Mayor			
		FY 2022	FY 2023	Modified	FY 2025	Mayor	Prop. Vs FY24
		Actuals	Actuals	Budget	Requested	Proposed	Mod. Budget
01290 EMERGE	ENCY OPERATIONS CENTER						
44399	EOC REIMBURSEMENTS	129,291	119,680	120,000	120,000	120,000	0
01290 EMERGE	ENCY OPERATIONS CENTER	129,291	119,680	120,000	120,000	120,000	0

#### APPROPRIATION SUMMARY

Org#		<b>Object Description</b>					FY 2025	
					FY 2024	FY 2025	Mayor	FY25 Mayor
			FY 2022	FY 2023	Modified	Requested	Proposed	Prop. Vs FY24
			Actuals	Actuals	Budget	Budget	Budget	Mod. Budget
01290 EME	RGE	ENCY OPERATIONS CENTER						
C	)1	PERSONNEL SERVICES	2,974,127	2,758,622	3,549,208	3,616,835	3,616,835	-67,627
C	)2	OTHER PERSONNEL SERV	1,243,990	1,241,965	790,143	791,643	791,643	-1,500
C	)3	FRINGE BENEFITS	1,781,604	1,819,269	2,105,105	1,606,019	1,613,314	491,791
0	)4	OPERATIONAL EXPENSES	312,208	311,010	378,635	403,635	387,360	-8,725
C	)5	SPECIAL SERVICES	408,211	463,820	465,228	701,375	652,975	-187,747
			6,720,141	6,594,685	7,288,319	7,119,507	7,062,127	226,192

### PERSONNEL SUMMARY

							FY24	FY25	FY25 Mayor	FY25 Mayor
		FY24	FY25				Modified	Requested	Proposed	Prop. Vs FY24
Org Code	Title	Budget	Budget	VAC.	NEW	UNF.	Budget	Budget	Budget	Mod. Budget
	SPECIAL PROJECT COORDINATOR	1.00	1.00	0.00	0.00	0.00	76,718	76,718	76,718	0
	PUBLIC SAFETY TELECOMM. OFFICER	44.00	44.00	4.00	0.00	0.00	2,506,024	2,574,406	2,574,406	-68,382
	CLERICAL ASSISTANT	1.00	1.00	0.00	0.00	0.00	42,575	42,575	42,575	0
	PUBLIC SAFETY COMMUNICATIONS SUP	9.00	9.00	0.00	0.00	0.00	704,223	704,223	704,223	0
	PUB SAFETY COMMUNICATIONS TRAINE	1.00	1.00	0.00	0.00	0.00	88,043	87,288	87,288	755
01290000	DIR OFFICE OF EMERGENCY MGT HMLN	1.00	1.00	0.00	0.00	0.00	131,625	131,625	131,625	0
EMERGEN	CY OPERATIONS CENTER	57.00	57.00	4.00	0.00	0.00	3,549,208	3,616,835	3,616,835	-67,627

FY 2024-2025 PROPOSED GENERAL FUND BUDGET

EMERGENCY COMMUNICATIONS & OPERATIONS CENTER

PROGRAM HIGHLIGHTS

	ACTUAL	ACTUAL	ACTUAL	ACTUAL	6 MONTH	ESTIMATED	ESTIMATED
SERVICE INDICATORS	2019-2020	2020-2021	2021-2022	2022-2023	2023-2024	2023-2024	2024-2025
EMERGENCY COMMUNICATION CENTER							
911 calls received	102,420	110,783	107,758	107,156	57,011	114,000	115,000
Police	115,576	78,102	90,250	75,158	39,125	80,000	90,000
Fire	17,245	16,081	17,508	18,843	11,552	22,000	15,000
EMS	30,803	28,592	31,749	34,546	23,050	46,100	37,990
Non-911 calls received	124,039	108,117	221,839	73,961	46,547	95,000	110,000
Total call volume	226,459	218,900	329,597	181,117	103,558	209,000	225,000
State Standard Achievement	93.73%	97.30%	97.65%	96.13%	94.13%	96%	<b>97%</b>
EMERGENCY OPERATIONS CENTER							
CERT/MRC Team Members	548	562	537	510	0	50	560
Community Preparedness Training Sessions	328	278	284	56	21	200	200
Community Preparedness Outreach Campaigns	15	15	15	10	5	20	20
Community Preparedness Targeted Population	10000	10000	30000	150000	150000	150000	150000
School Drills (public, private, charter, universities)	67	673	684	705	150	650	600
EOC Activations	267	282	256	263	137	274	268
EOC Call Volume (estimated)	15023	24321	21922	20,670	12,784	25,568	21,500
EOC Operation Care (Homeless Initiative Served)	122	431	458	200	145	200	300
EOC Grant Management	\$386,000	\$752,320	\$752,320	\$1,110,341	\$1,110,341	\$1,110,341	N/A

FY 2024-2025 SHORT TERM GOALS (To be achieved within one (1) year or less):

- Implement a new restructuring strategy for the department to allow for the handling of Emergency Medical Dispatch, improved community outreach/education & interdisciplinary training, which includes new positions, improved standards, and new programs. (MG1 & MG3)
- 2. Continue to conduct citywide emergency training and outreach as it relates to prevention, preparedness, response, and recovery of all hazards. (MG1 & MG3)
- 3. Continue to implement strategies and technology that analyze and assess emergency communications & operations to ensure efficiency, effectiveness and empathy of services provided to the community before, during and after emergencies and disasters. (MG1 & MG3)
- 4. Continue to maintain federal and state standards associated with emergency communications & operations.
- 5. Continue the occupational health and wellness program for all ECOC staff. (MG3)

### FY 2024-2025 MEDIUM-TERM GOALS (To be achieved within 1-5 years):

- 1. Continue to implement emergency planning strategies that incorporate the "whole community" approach while expanding our advanced collaboration amongst all city emergency communications & operations stakeholders. (MG1 & MG3)
- 2. Continue to assess threats, risks and vulnerabilities of hazards that can impact the City and to implement strategies that will allow the City, City buildings and properties to be more resilient. (MG3)
- 3. Launch implementation of Emergency Medical Dispatch within the Emergency Communications Center. (MG1 & MG3)
- 4. Establish a path towards accreditation for the Emergency Communications and Operations Center.
- 5. Continue to explore grant funding opportunities that can assist the City's emergency communications & operations before, during and after emergencies and disasters. (MG1)

### FY 2024-2025 LONG-TERM GOALS (To be achieved in greater than 5 years):

- 1. Develop strategies that will generate revenue for the City based upon services provided by the department. (MG7)
- 2. Restructure the EOC into a regional emergency management & communications training facility for the region and state. (MG7)

### FY 2023-2024 GOALS STATUS UPDATE:

- 1. Implement a new restructuring strategy for the department to allow for the handling of Emergency Medical Dispatch, community outreach/education, interdisciplinary training, which includes new positions, standards, and programs. (MG1 & MG3) *Restructuring strategy introduced to the City Administration; strategy paused based on further discussion.*
- 2. Continue to conduct citywide emergency training and outreach as it relates to prevention, preparedness, response, and recovery of all hazards associated with emergency communications and operations. *EOC has conducted over 6 preparedness campaigns, 180 community training seminars and over 220 school drills.*
- 3. Continue to implement strategies & technology that analyze and assess emergency communications & operations to ensure efficiency and effectiveness of services provided to the community before, during and after emergencies and disasters. *Continue to analyze daily operational statistics to ensure achievement of State and Federal standards as they relate to 911 call processing and EOC deliverables. EOC is continuing testing of two new response enhancement programs Prepared Live and Rapid SOS.*
- 4. Continue to maintain federal and state standards associated with emergency communications & operations. The strategy implemented has allowed us to achieve an average between 93-95% compliance with the State 911 standard, we are dispatching fire calls within the Federal standard of 2 minutes on average and are dispatching police priority 1 calls within the National standard of 10 minutes.
- 5. Continue to implement emergency planning strategies that incorporate the 'whole community" approach while expanding our advanced collaboration amongst all city emergency communications and operations stakeholders. *EOC created new plans as they relate to Mass Migration, Sound on Sound Emergency Plan, and update the City of Bridgeport All Hazards Emergency Operations Plan*
- 6. Continue to assess threats, risks and vulnerabilities of hazards that can impact the city and to implement strategies that will allow the city to be more resilient. *The ECOC continues to assess all risks, threats, and vulnerabilities through the DHS and FEMA standards.*
- 7. Launch implementation of Emergency Medical Dispatch within Emergency Communications. *Implementation was delayed due to further discussion. However, a strategy to incorporate this service has been submitted but is awaiting further discussion.*
- 8. Implement an occupational health and wellness program for ECOC staff. *We have created a Wellness Room and Decompress Area at the ECOC. This was made possible by a donation from Bridgeport Hospital on establishing access to decompress, learn wellness tips and overall healthy habits/fitness.*
- 9. Continue to explore grant funding opportunities that can assist the City's emergency communications and operations before, during and after emergencies and disasters. *The City EOC is managing grant awards totaling \$1,110,341.00.*
- 10. Establish a path towards accreditation for the Emergency Communications and Operations Center. *The ECOC continues to exceed federal and state standards and will be focusing 2025-2028 to plan for accreditation for both the EOC and ECC. Delayed based upon Restructuring Strategy approval.*

## FY 2024-2025 PROPOSED GENERAL FUND BUDGET EMERGENCY COMMUNICATIONS & OPERATIONS CENTER PROGRAM HIGHLIGHTS

### FY 2023 – 2024 ADDITIONAL TARGETED ACCOMPLISHMENTS:

- 1. The ECC continues to be one of the highest achievers out of the largest municipalities within CT in meeting the State of CT 911 Standards.
- 2. The ECOC continues to implement a 911 Telecommunicator Award Ceremony in concert with the annual National Telecommunicators Week.
- 3. Participate in a successful Halloween Event at the Amphitheater for our community.

Goals	Original target percentage (%) of goals to be completed July - June (2023- 2024).	Actual or Estimated percentage (%) of goals achieved July- June (2023- 2024).	Reason for shortfall/success.
FY 2023-2024 Short-Term (ST)			
Goals (Less than 1 year).			
ST#1	100%	0%	Awaiting Admin approvals.
ST#2	100%	90%	
ST#3	100%	99.9%	On-going process.
ST#4	100%	93%-95%	On-going process.
FY 2023-2024 Medium-Term			
(MT) Goals (1-5 Years).			
MT#1	100%	90%	On-going.
MT#2	100%	90%	On-going.
MT#3	100%	0%	Awaiting Admin approvals.
MT#4	100%	100%	
FY 2023-2024 Long-Term (LT)			
Goals (Greater than 5 years).			
LT#1	100%	75%	On-going process.
LT#2	100%	0%	Necessary restructuring needed before accreditation can move forward.

### FY 2023-2024 PROPOSED GENERAL FUND BUDGET EMERGENCY COMMUNICATIONS & OPERATIONS CENTER APPROF

APPROPRIATION SUPP

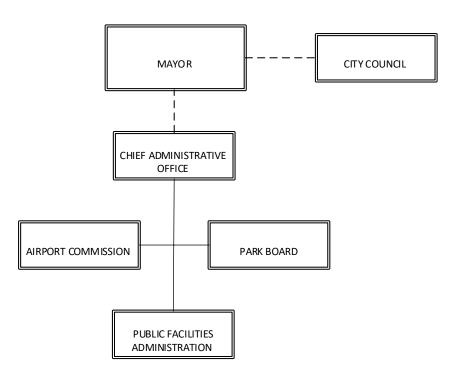
			FY 2022	FY 2023	FY 2024 Modified	FY 2025 Requested	FY 2025 Mayor Proposed	FY25 Mayor Prop. Vs FY24
Org#	Object#	# Object Description	Actuals	Actuals	Budget	Budget	Budget	Mod. Budget
01290		OPERATIONS CENTER						
	51000	FULL TIME EARNED PAY	2,974,127	2,758,622	3,549,208	3,616,835	3,616,835	-67,627
01	PERSONNEL S		2,974,127	2,758,622	3,549,208	3,616,835	3,616,835	-67,627
	51102	ACTING PAY	1,113	0	0	0	0	0
	51106	REGULAR STRAIGHT OVERTIME	53,579	45,731	0	0	0	0
	51108	REGULAR 1.5 OVERTIME PAY	368,705	427,131	456,443	456,443	456,443	0
	51116	HOLIDAY 2X OVERTIME PAY	64,826	68,006	16,000	16,000	16,000	0
	51122	SHIFT 2 - 1.5X OVERTIME	375,735	293,519	100,000	100,000	100,000	0
	51124	SHIFT 2 - 2X OVERTIME	71,827	64,698	60,000	60,000	60,000	0
	51128	SHIFT 3 - 1.5X OVERTIME	147,205	200,887	26,000	26,000	26,000	0
	51130	SHIFT 3 - 2X OVERTIME	60,608	55,673	40,000	40,000	40,000	0
	51138	NORMAL STNDRD SHIFT DIFFER	62,879	51,847	65,000	65,000	65,000	0
	51140	LONGEVITY PAY	30,038	32,800	26,700	28,200	28,200	-1,500
	51156	UNUSED VACATION TIME PAYOU	7,477	1,672	0	0	0	0
02	OTHER PERSO	NNEL SERV	1,243,990	1,241,965	790,143	791,643	791,643	-1,500
	52360	MEDICARE	57,876	58,477	44,374	48,896	48,896	-4,522
	52385	SOCIAL SECURITY	8,148	5,562	33,505	22,175	22,175	11,330
	52399	UNIFORM ALLOWANCE	7,600	8,120	8,800	13,200	13,200	-4,400
	52504	MERF PENSION EMPLOYER CONT	775,627	898,077	906,848	743,219	750,514	
	52917	HEALTH INSURANCE CITY SHARE	932,352	849,033	1,111,578	778,529	, 778,529	333,049
03	FRINGE BENE		1,781,604	1,819,269	2,105,105	1,606,019	1,613,314	
	53110	WATER UTILITY	5,510	4,573	5,600	5,600	5,600	0
	53120	SEWER USER FEES	0	0	2,000	2,000	2,000	0
	53130	ELECTRIC UTILITY SERVICES	125,576	72,589	180,000	180,000	180,000	0
	53140	GAS UTILITY SERVICES	20,518	17,522	27,000	19,000	19,000	8,000
	53605	MEMBERSHIP/REGISTRATION FEES	805	54,868	1,000	1,000	1,000	0,000
	53610	TRAINING SERVICES	16,981	24,925	11,000	20,000	20,000	-9,000
	53720	TELEPHONE SERVICES	5,548	5,418	10,000	10,000	10,000	3,000 0
	53725	TELEVISION SERVICES	2,100	1,999	3,160	2,160	2,160	1,000
	54020	COMPUTER PARTS	2,100 1,603	2,425	6,000	6,000	6,000	1,000
	54545	CLEANING SUPPLIES						0
			2,497	1,529	2,500	2,500	2,500	
	54550		71,275	56,200	71,275	96,275	80,000	-8,725
	54555		2,947	3,479	3,500	3,500	3,500	0
	54560	COMMUNICATION SUPPLIES	3,587	4,500	4,500	4,500	4,500	0
	54595	MEETING/WORKSHOP/CATERING FOOD	2,554	16,353	3,000	3,000	3,000	0
	54610	DIESEL	0	0	3,000	3,000	3,000	0
	54675	OFFICE SUPPLIES	7,992	7,285	8,000	8,000	8,000	
	54720	PAPER AND PLASTIC SUPPLIES	868	130	1,000	1,000	1,000	
	54725	POSTAGE	352	628	1,000	1,000	1,000	
	54745	UNIFORMS	2,882	2,616	3,300	3,300	3,300	
	55055	COMPUTER EQUIPMENT	24,202	16,720	17,000	17,000	17,000	0
	55155	OFFICE EQUIPMENT RENTAL/LEAS	4,807	4,520	4,800	4,800	4,800	0
	55175	PUBLIC SAFETY EQUIPMENT	9,605	12,732	10,000	10,000	10,000	0
04	OPERATIONA	L EXPENSES	312,208	311,010	378,635	403,635	387,360	-8,725
	56045	BUILDING MAINTENANCE SERVICE	47,439	42,125	25,000	25,000	25,000	0
	56065	COMMUNICATION EQ MAINT SVCS	237,378	194,521	220,228	337,975	337,975	-117,747
	56170	OTHER MAINTENANCE & REPAIR S	13,152	13,628	8,000	8,000	8,000	0
	56175	OFFICE EQUIPMENT MAINT SRVCS	6,284	3,509	6,500	6,500	6,500	0
	56180	OTHER SERVICES	6,087	11,634	3,000	3,000	3,000	
	56225	SECURITY SERVICES	95,844	196,589	200,000	318,400	270,000	-70,000
	59015	PRINTING SERVICES	2,027	1,814	2,500	2,500	2,500	
05	SPECIAL SERV		408,211	463,820	465,228	701,375	652,975	-187,747
		OPERATIONS CENTER	6,720,141	6,594,685	7,288,319	7,119,507	7,062,127	226,192

### CITY OF BRIDGEPORT, CONNECTICUT

### PUBLIC FACILITIES DIVISIONS PUBLIC FACILITIES ADMINISTRATION

### MISSION STATEMENT

The Mission of Public Facilities Administration is to plan, organize, staff, direct and manage all units of the Public Facilities Department under its jurisdiction as prescribed in the City Charter. In this capacity, Public Facilities advises the Mayor, City Council and all boards, commissions and departments in matters relating to public facilities and infrastructure. The Public Facilities Department is comprised of fourteen divisions: Roadway, Sanitation/Recycling, Transfer Station, Municipal Garage, Facilities Maintenance, Parks, Recreation, Golf Course, Engineering, Airport, Harbormaster, Zoo, Construction Management Services and Public Facilities Administration. The Administration division provides payroll, personnel, budgeting, financial, purchasing, administrative, capital, construction, permits, organizational, supervisory and management services for all its divisions.



## FY2024-2025 PROPOSED GENERAL FUND BUDGETPUBLIC FACILITIES ADMINISTRATIONBUDGET DETAIL

### Luis Burgos Manager

**REVENUE SUMMARY** 

Org#	Object Description			FY 2024		FY 2025	FY25 Mayor
		FY 2022	FY 2023	Modified	FY 2025	Mayor	Prop. Vs FY24
		Actuals	Actuals	Budget	Requested	Proposed	Mod. Budget
01300 PUBLI	C FACILITIES ADMINISTRATI						
41349	TITAN ENERGY SALE	25,599	55,661	30,000	30,000	30,000	0
41350	CPOWER ENERGY SALE	11,831	18,994	15,500	0	0	-15,500
41650	PARKING VIOLATIONS	0	-80	1,500,000	1,400,000	1,400,000	-100,000
41654	CONTRACTORS' STREET LICENSE	11,400	8,550	22,000	14,000	14,000	-8,000
41655	CONTRACTORS' SIDEWALK LICENSE	7,200	8,550	8,000	15,000	15,000	7,000
41656	STREET EXCAVATING PERMITS	95,100	118,650	125,000	125,000	125,000	C
41657	SIDEWALK EXCAVATING PERMITS	17,325	16,800	20,000	20,000	20,000	C
41658	CONTRACTORS' DUMP LICENSES	6,900	0	10,000	5,000	5,000	-5,000
41661	VENDORSREGISTRATIONFEES/LICENS	6,200	8,200	0	8,000	8,000	8,000
41662	SIDEWALK OCCUPANCY PERMITS	650	0	4,000	2,000	2,000	-2,000
41664	PARKING METER COLLECTIONS	314,543	366,070	314,000	375,000	375,000	61,000
41666	SALE OF SCRAP METAL	221,377	153,275	175,000	175,000	175,000	0
41667	OCCUPANCY PERMIT FINES	1,850	2,800	0	0	0	0
41668	SIDEWALKEXCAVATINGPERMITFINES	0	0	500	500	500	0
41669	STREET EXCAVATING PERMIT FINES	1,100	0	500	500	500	0
41670	COMMERCIAL DUMPING TIP FEES	76,917	75,130	75,000	80,000	80,000	5,000
41673	SIDEWALK REPAIR FEE	0	0	300	300	300	0
1300 PUBLI	C FACILITIES ADMINISTRATI	797,991	832,601	2,299,800	2,250,300	2,250,300	-49,500

### APPROPRIATION SUMMARY

Org#	<b>Object Description</b>					FY 2025	
				FY 2024	FY 2025	Mayor	FY25 Mayor
		FY 2022	FY 2023	Modified	Requested	Proposed	Prop. Vs FY24
		Actuals	Actuals	Budget	Budget	Budget	Mod. Budget
01300 PUBLI	C FACILITIES ADMINISTRATIC	N					
01	PERSONNEL SERVICES	1,387,158	1,660,644	2,086,894	2,602,169	2,279,630	-192,736
02	OTHER PERSONNEL SERV	28,183	21,647	8,025	11,775	11,775	-3,750
03	FRINGE BENEFITS	2,608,428	1,783,232	2,078,150	2,056,849	1,964,269	113,881
04	OPERATIONAL EXPENSES	4,361	4,503	4,990	4,990	4,990	0
06	OTHER FINANCING USES	13,243,616	14,137,558	14,900,000	15,940,000	15,940,000	-1,040,000
		17,271,747	17,607,584	19,078,058	20,615,783	20,200,664	-1,122,606

### CITY OF BRIDGEPORT, CONNECTICUT

## FY2024-2025 PROPOSED GENERAL FUND BUDGETPUBLIC FACILITIES ADMINISTRATIONBUDGET DETAIL

### PERSONNEL SUMMARY

							FY24	FY25	FY25 Mayor	FY25 Mayor
		FY24	FY25				Modified	Requested	Proposed	Prop. Vs FY24
Org Code	Title	Budget	Budget	VAC.	NEW	UNF.	Budget	Budget	Budget	Mod. Budget
	SPECIAL PROJECTS COORDINATOR	1.00	0.00	0.00	0.00	1.00	83,932	86,450	0	83,932
	DEPUTY DIRECTOR OF PUBLIC FACILITIES	2.00	2.00	0.00	0.00	0.00	279,218	279,218	279,218	0
	DIRECTOR OF PUBLIC FACILITIES	1.00	1.00	1.00	0.00	0.00	147,000	147,000	147,000	0
	PROJECT MANAGER	0.00	1.00	0.00	1.00	0.00	0	95,448	95,448	-95,448
	SPECIAL PROJECT COORDINATOR	2.00	2.00	0.00	0.00	0.00	149,598	281,112	157,184	-7,586
	ASSISTANT SPECIAL PROJECT MNGR	1.00	1.00	1.00	0.00	0.00	68,467	68,467	63,000	5,467
	SENIOR OFFICE MANAGER	1.00	1.00	0.00	0.00	0.00	84,510	86,829	86,829	-2,319
	DATA ANALYST	1.00	1.00	0.00	0.00	0.00	63,084	59,633	59,633	3,451
	ACCOUNTANT	1.00	1.00	0.00	0.00	0.00	91,339	91,339	91,339	0
	SPECIAL PROJECTS COORDINATOR	3.00	3.00	0.00	0.00	0.00	238,854	246,397	246,397	-7,543
	BUDGET/POLICY ANALYST	1.00	1.00	0.00	0.00	0.00	92,604	100,604	100,604	-8,000
	ASST SPECIAL PROJECT MANAGER(P/T)	0.50	0.50	0.00	0.00	0.00	35,190	35,190	35,190	0
	ASSISTANT SPECIAL PROJ. MNGR(ANTI- BLIGHT)	0.00	1.00	0.00	1.00	0.00	0	62,896	62,896	-62,896
	PARKING ENFORCEMENT OFFICER	5.00	5.00	0.00	0.00	0.00	198,444	216,844	216,844	-18,400
	UTILITIES MANAGER (40 HRS)	0.00	0.00	0.00	0.00	0.00	0	106,694	0	0
	CONTRACT COMPLIANCE/PROPERTY MANAGER	1.00	1.00	0.00	0.00	0.00	87,323	72,275	72,275	15,048
	CLERICAL ASSISTANT-(P/T)/(TICKET APPEALS)*	0.00	0.50	0.00	0.50	0.00	0	29,640	29,640	-29,640
	DIRECTOR OF CONSTRUCTION SERVI	1.00	1.00	0.00	0.00	0.00	133,587	133,587	133,587	0
	PAYROLL COMPENSATION PROCESSOR	1.00	1.00	0.00	0.00	0.00	55,017	60,119	60,119	-5,102
	ASSOCIATE DIR OF PROJ MNGT	1.00	1.00	0.00	0.00	0.00	122,911	128,787	128,787	-5,876
	ANTI BLIGHT TECHNICIAN	2.00	2.00	0.00	0.00	0.00	111,978	125,964	125,964	-13,986
01300000	CLERICAL ASSISTANT (40 HRS)	1.00	2.00	1.00	1.00	0.00	43,838	87,676	87,676	-43,838
	CILITIES ADMINISTRATION	26.50	29.00	3.00	3.50	1.00	2,086,894	2,602,169	2,279,630	-192,736

\* The newly funded Part-Time Clerical Assistant position (19 hrs. per week) will be responsible for parking ticket appeals, as well as minutes of the Police Commission. In the past these two functions were executed by sworn police officers at odd hours and that resulted in overtime pay to the officers.

### FY 2024-2025 PROPOSED GENERAL FUND BUDGET PUBLIC FACILITIES ADMINISTRATION PROGRAM HIGHLIGHTS

	ACTUAL	ACTUAL	ACTUAL	ACTUAL	6 MONTH	ESTIMATED	ESTIMATED
SERVICE INDICATORS	2019-2020	2020-2021	2021-2022	2022-2023	2023-2024	2023-2024	2024-2025
PUBLIC FACILITIES ADMINISTRATION							
Total Worker's Comp Claims	\$874,538	\$1,406,711	\$1,564,055	\$1,141,964	\$592,439	\$1,184,877	\$1,300,000
Indemnity	\$482,985	\$854,075	\$1,081,759	\$595,353	\$335,465	\$670,931	\$800,000
Medical and Expenses	\$391,553	\$552,635	\$482,296	\$546,611	\$256,973	\$513,947	\$525,000
Sick Time Hours	8,454	8,619	10,757	8,745	4,284	8,750	8,750
Capital Improvement Projects	74	75	79	78	55	79	79
Calls Received (est.)	11,350	11,350	11,350	11,350	11,350	11,350	11,350
PAYROLL & PURCHASING							
Amount of Payroll Processed	\$9,898,804	\$9,810,341	\$9,744,784	\$10,589,177	\$5,555,050	\$10,989,999	\$10,999,999
F/T Employees entered in P/R	134	141	142	136	136	140	140
Number Requisitions	2,549	2,570	2,708	2,612	1,877	2,650	2,650
Vendors	302	289	275	293	255	295	295

FY 2024 - 2025 SHORT TERM GOALS (Achieving in 1 year or less):

- 1. Provide customer service training to all Public Facilities staff members who interact with constituents, internal staff or vendors to enhance the level of service provided and to improve the overall resident experience. (MG1)
- 2. Establish new full-time permanent clerical assistant to the Public Facilities Administrative Office to respond to constituent needs and requests. Full-time, permanent front desk support will allow for consistent department-wide messaging and follow-up as needed. (MG1)
- 3. Continue Bulk Item Pickup Program for another six months April 1 Sep 30.
- 4. Continue to help provide parks, courts and restroom improvements throughout the City to provide enhanced safe outdoor recreation opportunities during pandemic and after. (MG3, MG6)
- 5. Continuing improvements to City facilities.
- 6. Replace and repair City building parking decks and roofs to address water infiltration which leads to weakened structures and potential health hazards.
- 7. Rebuild offices in City Hall basement destroyed by flooding from Tropical Storm Ida.
- 8. Repave City parking lots to improve drainage and safety issues at Seaside Park, City Hall, and Wonderland of Ice. (MG3, MG4)
- 9. Continue to provide solid waste collection and disposal in most cost-effective and environmentally responsible manner available. (MG3)

### FY 2024 - 2025 MEDIUM-TERM GOALS (Achieving within 1-5 years):

- 1. Continue crackdown on illegal dumping through use of surveillance cameras and increased law enforcement. (MG3)
- 2. Revise Transfer Station rules to hold commercial visitors responsible as such and charging them appropriately.
- 3. Enhance operations of Licenses and Permits, updating fees and Ordinances as needed, to improve responsiveness of outside agencies cutting into city streets. (MG3)
- 4. Work with other key City departments to re-establish vigorous enforcement of alternate-side of street parking to provide better access to the curb for street sweeping, street vacuuming, snow removal and overall cleanup efforts. (MG3)

5. Continue to upgrade vehicle and equipment fleet, looking for opportunities to introduce more electric vehicles into regular use. (MG4)

FY 2024 - 2025 LONG-TERM GOALS (Achieving in greater than 5 years):

- 1. Continue with trends in reduced energy consumption and expenditure levels. (MG6)
- 2. Work with other officials to develop improved recycling structure. (MG1, MG6)

### FY 2023 – 2024 SHORT TERM GOALS STATUS UPDATE:

- 1. Continue to follow protocol and provide effective procedures as well as rapid response by trades and custodial services to continue safe operations during Covid pandemic. **Ongoing effort**. **Department has been at forefront of City's response, as office partitions were constructed, additional custodial services provided, and worker health monitoring all continued throughout the year, with employee quarantines, when necessary, along with continued monitoring and schedule adjustments as warranted, in accordance with all CDC and CT Health Department protocol.**
- Continue to help provide parks, courts and restroom improvements throughout City to provide enhanced safe outdoor recreation opportunities during pandemic and after. *McGovern Park developed, Nanny Goat courts done, Knowlton Park bollards installed, Newfield Park restrooms rebuilt, Newfield Boat Launch reconstruction in permitting phase, Went Field playground and handball court – new installations, Seaside Park West Beach – new playground, Perry Memorial Arch roof planned spring 2024*.
- 3. Continuing improvements to City facilities. *Multiple projects ongoing. Police HQ parking decks* complete; renovated spaces for new Health Clinic and Veterans locations; City Hall Front Entrance and ADA Ramp complete, City Hall offices flooded by tropical storm re-designed; Klein Memorial roof and masonry complete, major new AC replacement designed and ordered; Ralphola Taylor roof replaced; 485 Howard Ave renovation complete; Newfield Park restroom rebuilt; EOC boiler replaced; Wonderland Roof and doors; Fire HQ security fencing and gates installed; Transfer Station railings and wall rebuilt; Fire station improvements to kitchens and quarters.
- 4. Replace and repair City building parking decks and roofs to address water infiltration which leads to weakened structures and potential health hazards. *Police HQ parking decks rebuilt, need funding for walls and windows next; Sylvan St PAL complete; Evergreen St Fire training facility new roof installed; Klein roof and masonry project complete, major new A/C unit ordered for late summer 2024 delivery; Kennedy Stadium roof replaced; Wonderland of Ice roof in progress; Ralphola Taylor roof replaced.*
- 5. Rebuild offices in City Hall basement destroyed by flooding from tropical storm, including waterproofing building to prevent future flooding. *Meeting goal. Initial design for re-build of offices under review, construction expected spring-summer 2024.*
- 6. Repave City parking lots to improve drainage and safety issues at Seaside Park, City Hall, and Wonderland of Ice. *Meeting goal, ongoing. City Hall and visitors lots projected end of FY24, then with continued funding onto Seaside and Wonderland according to professional evaluation of conditions and priorities.*
- 7. Continue to provide solid waste collection and disposal in most cost-effective and environmentally responsible manner available. *Meeting goal. See Sanitation section for full discussion.*

## FY 2024-2025 PROPOSED GENERAL FUND BUDGETPUBLIC FACILITIES ADMINISTRATIONPROGRAM HIGHLIGHTS

### FY 2023 – 2024 MEDIUM-TERM GOALS STATUS UPDATE:

- 1. Continue crackdown on illegal dumping through use of surveillance cameras and increased law enforcement. *Meeting goal, ongoing, continuous effort. From July-early January, illegal dumping cleanup was performed on 107 days, devoted across 1734 sites, picking up 639 tons of bulk trash, 2 pounds of metal and 1242 tires. Working with Police Department, four additional cameras have been installed in strategic locations which has reduced the amount of illegal dumping at these locations by 70%. Additional cameras installed in strategic locations and helpful news coverage. Illegal tire dumping is a particularly expensive issue for Public Facilities, with volumes of tires that must be generated by commercial operations, and crackdown there is among priorities Disposal fees alone have been more than \$80,000 in recent years, as very high volume remains (one 40-yd container per week). Also, continuing to work with Health Dept to cite blighted properties and with OPED and OPM to maintain them if City takes over.*
- 2. Revise Transfer Station rules to hold commercial visitors responsible as such and charging them appropriately. *Ongoing process. Reviewing and comparing other municipalities to create new fee structure to present to Council. Will likely need revised ordinances through cooperation with City Council, Mayor's Office and City Attorney. Added resident lane to improve wait times and make access easier.*
- 3. Enhance operations of Licenses and Permits, updating fees and Ordinances as needed, to improve responsiveness of outside agencies cutting into city streets. *Meeting goal, ongoing effort. New ordinance and updated fees. Two new positions were established in Permits Office for improved enforcement, along with new organization, supervision and management by City Engineer.*
- 4. Work with other key City departments to re-establish vigorous enforcement of alternate-side of street parking to provide better access to the curb for street sweeping, street vacuuming, snow removal and overall cleanup efforts. Ongoing effort. Police resources are scarce with high demand. Enforcement of alternate-side parking is critical to efficient sweeping and avoiding merely running up the middle of the street.
- 5. Continue to upgrade vehicle and equipment fleet, looking for opportunities to introduce more electric vehicles into regular use. *Multi-year effort. Pursuing grants for electric vehicles and equipment. Examining whether electric service in new Garage and Vehicle Storage Building are sufficient. Also examining risk of catastrophic fire with indoor charging.*

### FY 2023 – 2024 LONG-TERM GOALS STATUS UPDATE:

- 1. Continue trends in reduced energy consumption and expenditure levels. *Continued to work with Finance Dept and private consultant to identify best available rates for both electric generation and natural gas. Went with third party for electrical generation and locked in natural gas.*
- 2. Work with other officials to develop improved recycling structure. Goal may be unattainable as it is a problem beyond the control of local officials or departments. Global markets have reduced the value of many commodities below zero. What had been a revenue to the City of approximately \$129,000 shifted to an expense of approximately \$535,000 for FY21 and has remained at or above that level since. Just as rates were improving in FY22, they skyrocketed up to the highest levels ever – more than \$99/ton where they remained for most of FY23, continuing at near-record levels for FY24, resulting in the biggest budget ever in FY24. If the City were allowed to treat some recyclables as solid waste until the market returns, that would help our expenses. But that would violate statutes, and changing those statutes is a non-starter with CT DEEP. Have met with municipal leaders from towns participating in interlocal group and resolved that no proposal that would reduce recycling costs for the towns would be supported at the state agency level.

## FY 2024-2025 PROPOSED GENERAL FUND BUDGETPUBLIC FACILITIES ADMINISTRATIONPROGRAM HIGHLIGHTS

### FY 2023-2024 ADDITIONAL TARGETED ACCOMPLISHMENTS

- 1. Bulk Pickup Program successfully launched April 1- Sept. 30, 2023, with approximately 3000 pickups by appointment, totaling more than 900 tons that may have otherwise been dumped illegally.
- 2. Largest Paving Program in recent history, with \$10M devoted to more than 200 streets and 30 lanemiles.
- 3. Moved Health Clinic to 90 Middle Street, and moving Veteran's to Bethany Center at least temporarily, vacating 752 East Main St a longstanding multi-administration goal.
- 4. Conducted Household Hazardous Waste Day, servicing more than a hundred households.
- 5. Landfill Hazardous Cell Stewardship Permit/closure in process.
- 6. Sewer/Stormwater Separation Assessment for federally mandated MS4 Compliance underway GIS mapping/inventory first step.

							FY 2025	
					FY 2024	FY 2025	Mayor	FY25 Mayor
			FY 2022	FY 2023	Modified	Requested	Proposed	Prop. Vs FY24
Org#	Object	# Object Description	Actuals	Actuals	Budget	Budget	Budget	Mod. Budget
01300	PUBLIC FACIL	ITIES ADMINISTRATI						
	51000	FULL TIME EARNED PAY	1,387,158	1,660,644	2,086,894	2,602,169	2,279,630	-192,736
01	PERSONNEL S	ERVICES	1,387,158	1,660,644	2,086,894	2,602,169	2,279,630	-192,736
	51108	<b>REGULAR 1.5 OVERTIME PAY</b>	0	0	0	0	0	0
	51140	LONGEVITY PAY	12,419	10,425	8,025	11,775	11,775	-3,750
	51156	UNUSED VACATION TIME PAYOU	15,765	11,222	0	0	0	0
02	OTHER PERSO	NNEL SERV	28,183	21,647	8,025	11,775	11,775	-3,750
	52276	WORKERS' COMP INDM - PUB F	1,575,448	610,000	610,000	610,000	610,000	0
	52292	WORKERS' COMP MED - PUB FA	485,000	515,000	515,000	515,000	515,000	0
	52360	MEDICARE	18,640	22,345	28,014	36,119	31,503	-3,489
	52385	SOCIAL SECURITY	7,694	2,953	19,625	44,684	29,576	-9,951
	52504	MERF PENSION EMPLOYER CONT	240,911	355,401	522,346	519,765	458,450	63,896
	52917	HEALTH INSURANCE CITY SHARE	280,735	277,533	383,164	331,281	319,740	63,424
03	FRINGE BENE	FITS	2,608,428	1,783,232	2,078,150	2,056,849	1,964,269	113,881
	54555	COMPUTER SUPPLIES	0	0	94	94	94	0
	54675	OFFICE SUPPLIES	4,361	4,503	4,544	4,544	4,544	0
	54705	SUBSCRIPTIONS	0	0	352	352	352	0
04	OPERATIONA	L EXPENSES	4,361	4,503	4,990	4,990	4,990	0
	53200	PRINCIPAL & INTEREST DEBT SERV	13,243,616	14,137,558	14,900,000	15,940,000	15,940,000	-1,040,000
06	OTHER FINAN	CING USES	13,243,616	14,137,558	14,900,000	15,940,000	15,940,000	-1,040,000
01300	PUBLIC FACIL	ITIES ADMINISTRATI	17,271,747	17,607,584	19,078,058	20,615,783	20,200,664	-1,122,606

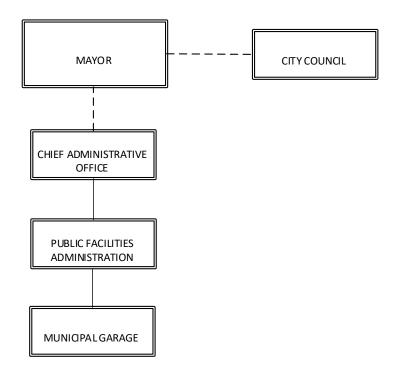
### APPROPRIATION SUPPLEMENT

This page left bank intentionally.

## MISSION STATEMENT

The Municipal Garage has some responsibility for all City Vehicles. The entire fleet is registered through the Garage while maintenance is divided. The Garage maintains all City vehicles except for those utilized by the Police and Fire departments. The Garage schedules and performs routine maintenance to assure fleet safety, performs extensive repairs in-house, supervises repairs performed by outside vendors and maintains an inventory of parts to service vehicles and equipment. We operate within all State and Federal Standards.

The Garage performs these functions, totaling more than 3600 work orders annually on more than 700 vehicles and pieces of equipment, with one manager, one foreman, six mechanics, one welder, one servicer, one inventory-keeper and one clerk.



### Luis Burgos Manager

#### **REVENUE SUMMARY**

Not Applicable

#### APPROPRIATION SUMMARY

Org#	<b>Object Description</b>					FY 2025	
				FY 2024	FY 2025	Mayor	FY25 Mayor
		FY 2022	FY 2023	Modified	Requested	Proposed	Prop. Vs FY24
		Actuals	Actuals	Budget	Budget	Budget	Mod. Budget
01305 MUN	CIPAL GARAGE						
01	PERSONNEL SERVICES	772,572	761,953	871,925	975,961	871,816	109
02	OTHER PERSONNEL SERV	109,549	141,275	116,580	116,580	116,580	0
03	FRINGE BENEFITS	384,653	362,429	405,244	388,095	367,083	38,161
04	OPERATIONAL EXPENSES	1,327,657	1,378,220	1,717,635	1,717,635	1,717,635	0
05	SPECIAL SERVICES	351,517	352,576	357,150	457,150	405,150	-48,000
		2,945,949	2,996,453	3,468,534	3,655,421	3,478,264	-9,730

#### PERSONNEL SUMMARY

							FY24	FY25	FY25 Mayor	FY25 Mayor
		FY24	FY25				Modified	Requested	Proposed	Prop. Vs FY24
Org Code	Title	Budget	Budget	VAC.	NEW	UNF.	Budget	Budget	Budget	Mod. Budget
	GARAGE CLERK	1.00	1.00	0.00	0.00	0.00	51,255	56,008	56,008	-4,753
	AUTOMOTIVE PARTS SPECIALIST	1.00	1.00	0.00	0.00	0.00	61,339	67,026	67,026	-5,687
	FLEET MECHANIC - SEASONAL-PART-TIME	0.00	0.00	0.00	0.00	0.00	0	31,616	0	0
	EQUIPMENT MECHANIC FOREMAN	1.00	1.00	0.00	0.00	0.00	74,099	74,099	74,099	0
	MANAGER MUNICIPAL GARAGE	1.00	1.00	0.00	0.00	0.00	96,973	92,166	92,166	4,807
	WELDER	1.00	1.00	0.00	0.00	0.00	82,300	82,300	82,300	0
	FLEET MECHANIC	6.00	6.00	0.00	0.00	0.00	459,160	528,285	455,756	3,404
01305000	AUTOMOTIVE SERVICER	1.00	1.00	0.00	0.00	0.00	46,799	44,461	44,461	2,338
MUNICIP/	AL GARAGE	12.00	12.00	0.00	0.00	0.00	871,925	975,961	871,816	109

#### FY 2024-2025 PROPOSED GENERAL FUND BUDGET MUNICIPAL GARAGE PROGRAM HIGHLIGHTS

MUNICIPAL GARAGE           Solid Waste Packers         27         28         28         28         29         28           Light Vehicles         169         161         155         161         170         171         1           Of these, # assigned to Departments         169         161         155         155         170         171         1           Of these, # using alternative fuel         15         7         6         5         5         5           Medium & Heavy Duty Vehicles         87         82         75         83         92         94         94           Heavy Duty Vehicles (vans, trucks & truck tracto         90         90         83         88 </th <th></th> <th></th> <th></th> <th></th> <th>1100</th> <th>01011111</th> <th></th> <th></th>					1100	01011111		
MUNICIPAL GARAGE           Solid Waste Packers         27         28         28         28         29         3           Light Vehicles         169         161         155         161         170         171         1           Of these, # assigned to Departments         169         161         155         155         170         171         1           Of these, # using alternative fuel         15         7         6         5         5         5           Medium & Heavy Duty Vehicles         87         82         75         83         92         94         94           Heavy Duty Vehicles (vans, trucks & truck tracto         90         90         83         88 <td></td> <td>ACTUAL</td> <td>ACTUAL</td> <td>ACTUAL</td> <td>ACTUAL</td> <td>6 MONTH</td> <td>ESTIMATED</td> <td>ESTIMATED</td>		ACTUAL	ACTUAL	ACTUAL	ACTUAL	6 MONTH	ESTIMATED	ESTIMATED
Solid Waste Packers         27         28         28         28         28         29         20           Light Vehicles         169         161         155         161         170         171         1           Of these, # assigned to Departments         169         161         155         155         170         171         1           Of these, # using alternative fuel         15         7         6         5         5         5           Medium & Heavy Duty Vehicles         87         82         75         83         92         94         94           Heavy Duty Vehicles (vans, trucks & truck tracto         90         90         83         88         <	SERVICE INDICATORS	2019-2020	2020-2021	2021-2022	2022-2023	2023-2024	2023-2024	2024-2025
Light Vehicles       169       161       155       161       170       171       1         Of these, # assigned to Departments       169       161       155       155       170       171       1         Of these, # using alternative fuel       15       7       6       5       5       5         Medium & Heavy Duty Vehicles       87       82       75       83       92       94       94         Heavy Duty Vehicles (vans, trucks & truck tracto       90       90       83       88       185       14	MUNICIPAL GARAGE							
Of these, # assigned to Departments       169       161       155       170       171       1         Of these, # using alternative fuel       15       7       6       5       5       5         Medium & Heavy Duty Vehicles       87       82       75       83       92       94       94         Heavy Duty Vehicles (vans, trucks & truck tracto       90       90       83       88       88       88       88         Heavy Equipment Regular & Reserve       20       20       19       19       20       20       155         Light Equipment # of pieces       187       187       181       180       185       185       115         Garage       765       736       702       702       725       728       7         FLEET REPAIRS       553       601       601       650       655       66         Unscheduled Maintenance       2,775       3,505       3,200       3,000       3,500       3,50         Annual Checks       100       150       158       158       160       175       2	Solid Waste Packers	27	28	28	28	28	29	31
Of these, # using alternative fuel       15       7       6       5       5       5         Medium & Heavy Duty Vehicles       87       82       75       83       92       94       94         Heavy Duty Vehicles (vans, trucks & truck tracto       90       90       83       88 <td>Light Vehicles</td> <td>169</td> <td>161</td> <td>155</td> <td>161</td> <td>170</td> <td>171</td> <td>171</td>	Light Vehicles	169	161	155	161	170	171	171
Medium & Heavy Duty Vehicles       87       82       75       83       92       94       94         Heavy Duty Vehicles (vans, trucks & truck tracto       90       90       83       88 <t< td=""><td>Of these, # assigned to Departments</td><td>169</td><td>161</td><td>155</td><td>155</td><td>170</td><td>171</td><td>165</td></t<>	Of these, # assigned to Departments	169	161	155	155	170	171	165
Heavy Duty Vehicles (vans, trucks & truck tracto       90       90       83       88	Of these, # using alternative fuel	15	7	6	5	5	5	5
Heavy Equipment Regular & Reserve       20       20       19       19       20       20       19         Light Equipment # of pieces       187       187       181       180       185       185       187         Total: all vehicles & equipment maintained by       Colspan="3">Colspan="3">Colspan="3">Colspan="3">Colspan="3">Colspan="3">Colspan="3">Colspan="3">Colspan="3">Colspan="3">Colspan="3"Colspan="3">Colspan="3"Colspan="3"Colspan="3"Colspan="3"Colspan="3"Colspan="3">187       187       181       180       185       185       110         Garage       765       736       702       702       725       728       7         FLEET REPAIRS       Scheduled Maintenance       553       601       601       650       655       66         Unscheduled Maintenance       2,775       3,505       3,200       3,000       3,500       3,500         Annual Checks       100       150       158       160       175       2	Medium & Heavy Duty Vehicles	87	82	75	83	92	94	95
Light Equipment # of pieces 187 187 181 180 185 185 185 185 Total: all vehicles & equipment maintained by Garage 765 736 702 702 725 728 7 FLEET REPAIRS Scheduled Maintenance 553 601 601 601 650 655 60 Unscheduled Maintenance 2,775 3,505 3,200 3,200 3,000 3,500 3,50 Annual Checks 100 150 158 158 160 175 2	Heavy Duty Vehicles (vans, trucks & truck tracto	90	90	83	88	88	88	88
Total: all vehicles & equipment maintained by       765       736       702       702       725       728       775         Garage       765       736       702       702       725       728       775         FLEET REPAIRS       553       601       601       650       655       66         Unscheduled Maintenance       2,775       3,505       3,200       3,000       3,500       3,55         Annual Checks       100       150       158       160       175       24	Heavy Equipment Regular & Reserve	20	20	19	19	20	20	20
Garage         765         736         702         725         728         725           FLEET REPAIRS         553         601         601         650         655         66           Unscheduled Maintenance         2,775         3,505         3,200         3,000         3,500         3,505           Annual Checks         100         150         158         160         175         2	Light Equipment # of pieces	187	187	181	180	185	185	185
FLEET REPAIRS         FLEET REPAIRS           Scheduled Maintenance         553         601         601         650         655         60           Unscheduled Maintenance         2,775         3,505         3,200         3,000         3,500         3,500           Annual Checks         100         150         158         160         175         20	Total: all vehicles & equipment maintained by							
Scheduled Maintenance55360160165065566Unscheduled Maintenance2,7753,5053,2003,2003,0003,5003,50Annual Checks1001501581601752	Garage	765	736	702	702	725	728	728
Unscheduled Maintenance         2,775         3,505         3,200         3,000         3,50	FLEET REPAIRS							
Annual Checks         100         150         158         160         175         20	Scheduled Maintenance	553	601	601	601	650	655	655
	Unscheduled Maintenance	2,775	3,505	3,200	3,200	3,000	3,500	3,500
TOTAL WORK ORDERS: 3.428 4.256 3.959 3.810 4.330 4.35	Annual Checks	100	150	158	158	160	175	200
	TOTAL WORK ORDERS:	3,428	4,256	3,959	3,959	3,810	4,330	4,355

FY 2024 - 2025 SHORT TERM GOALS (To be achieved within one (1) year or less):

- Initiate the use of 360-degree camera systems to capture instances of missed trash pickup, blight, and unsafe driving for the entire Sanitation and Recycling fleet, improving operational efficiency, adding accountability for accidents, while limiting liability, leading to cost savings. (MG1, MG3, MG7)
- 2. Upgrade GPS tracking capabilities to identify and reduce vehicle idling in adherence to the Vehicle Idling Policy. Our goal is to ensure a sustained reduction in exhaust emissions and fuel consumption by monitoring GPS reports and enforcing a strict no-idling policy. (MG6)
- 3. Establish two permanent part-time Fleet Mechanic positions to reduce the cost of and need for external repairs. These mechanics will also be responsible for the repairs of anti-blight equipment and city-cleaning machinery. (MG3, MG7)
- 4. Continue training program for employees involving safe operation of equipment, helping to prevent accidents and injuries, and to create a safer work environment for all staff members.
- 5. Repower older Tennants (litter vacuums) to help clean streets, parks, and other public spaces. (MG3)
- 6. Revise the City-owned vehicle policy to establish clear guidelines and measures to ensure responsible use and greater employee accountability for the usage of City-owned vehicles.

# FY 2024 - 2025 MEDIUM-TERM GOALS (To be achieved within 1-5 years):

- 1. Establish a truck washing station to help reduce maintenance expenses and extend the operational life of City equipment.
- 2. Reduce parts inventory by auctioning old parts to generate funds that can be reinvested into acquiring new parts and updating inventory.
- 3. Replace fleet vehicles that do not meet EPA emission standards, focusing particularly on diesel equipment which is required to be equipped with emissions control systems. We intend to facilitate their replacement through a Volkswagen-emissions penalty grant for which we will reapply. (MG6)
- 4. Continue to lease additional Ravo vacuum sweeper that will help promote public

# FY 2024-2025 PROPOSED GENERAL FUND BUDGETMUNICIPAL GARAGEPROGRAM HIGHLIGHTS

health by keeping the streets clean from litter, leaves and dirt. Currently the Ravo vacuum sweeper has reduced operating costs by eliminating the need for dump truck driver for offloading, freeing that driver for deployment elsewhere. (MG3).

5. Initiate trade-in of all Ford Fusion vehicles (discontinued by Ford) for Hyundai Elantras. This transition includes a package with 3 years of company-supplied oil changes and tire rotations, which helps to reduce labor and equipment costs and contributes to a more cost-efficient and sustainable vehicle fleet.

## FY 2024 - 2025 LONG-TERM GOALS (To be achieved in greater than 5 years):

- 1. Continue gradual replacement of heavy-duty trucks that were built before 2009 that do not meet EPA emission standards. All trucks built after 2009 must be equipped with emission controls systems such as catalyzed diesel particular filters (DPF), which helps reduce harmful nitrogen oxide (NOx) emission pollution. (MG6)
- 2. Expand the garage to install a drive-thru lift for heavy trucks, contributing to improved operational effectiveness. Construct a satellite repair station within the Vehicle Storage Building to increase in-house repair capabilities, reduce cost and reliance on external repairs, and improve efficiency when repairing multiple large equipment without disrupting other operational activities.
- 3. Acquiring electric vehicles and other eco-friendly equipment through grant assistance awards to ultimately reduce both fuel costs and environmental waste. (MG6)

# FY 2023 – 2024 SHORT-TERM GOAL STATUS UPDATE:

- 1. Purchase electric vehicles and other eco-friendly equipment through grant assistance awards in order to reduce fuel costs and reduce environmental waste. (MG6) Not yet met. Currently engaged in extensive grant searches in collaboration with the Sustainability Manager to identify suitable grants that align with our needs. Additionally, efforts are ongoing for strategizing the upgrade of buildings that will meet both electrical code standards and adequately support EV power supply and housing.
- 2. To utilize existing vehicle GPS tracking capabilities to identify and reduce vehicle idling. (MG3) *Meeting goals. Each foreman, supervisor, and manager has been given access to their department's fleet to monitor, identify and mitigate vehicle idling.*
- Initiate use of 3<sup>rd</sup> Eye Fleet Management System for the Sanitation and Recycling fleet to record missed trash pickup, blight, and unsafe driving. (MG3)
   Efforts are ongoing. Met with current GPS company to upgrade our GPS software to make it compatible with 360-degree cameras, which will streamline our operations and eliminate the need for two separate companies, and thus reduce costs.
- 4. Establish a part-time permanent Fleet Mechanic position to reduce the cost of outside repairs. *Not yet met. Will be requested for FY25.*

# FY 2023 – 2024 MEDIUM-TERM GOALS STATUS UPDATE:

- 1. Establish a truck washing station to help reduce maintenance expenses and extend the operational life of City equipment. Achieving goal. Assigned a full-time employee to wash equipment as an interim measure until the Producto building demolition is complete, at which time discussions and planning for the construction of the new station can take place.
- 2. Repower older Tennants (litter vacuums) to help clean streets, city parks, and other public

# MUNICIPAL GARAGE

# PROGRAM HIGHLIGHTS

spaces. *Efforts Ongoing. Recently purchased two new engines for 2014 Madvacs, which is significantly less than purchasing completely new vehicles at \$65,000 each.* 

- 3. Lease additional Ravo vacuum sweeper that will help promote public health by keeping the streets clean from litter, leaves and dirt. Currently the Ravo has reduced operating costs by eliminating the need for dump truck driver for offloading. *Goal met -- 2 sweepers procured in the past year.*
- 4. Complete the trade-in of all Ford Fusion vehicles (discontinued by Ford) for Hyundai Accents, in order to reduce labor and equipment costs. *Not yet met. Hyundai discontinued the Accent model. Currently renegotiating deals for the Elantra model.*

# FY 2023 – 2024 LONG-TERM GOALS STATUS UPDATE:

 Continue gradual replacement of heavy-duty trucks that were built before 2009 that do not meet EPA emission standards. All trucks built after 2009 must be equipped with emission controls systems such as catalyzed diesel particular filters (DPF), which helps reduce harmful nitrogen oxide (NOx) emission pollution. (MG4)

# Ongoing with capital, general, and auction surplus funds.

# FY 2023 – 2024 ADDITIONAL TARGETED ACCOMPLISHMENTS:

- 1. Successfully leveraged revenue generated from sales of surplus equipment to add to the fleet without tapping into General and Capital Funds.
- 2. Purchased 3 new snow trucks to replace older ones, in addition to over 20 pieces of other equipment for daily operations ensuring the reliability of the fleet and improving snow-management capabilities, anti-blight and street cleaning operations.
- 3. Two mechanics attended a two-day class to refresh their knowledge and to acquire new techniques for using the Cummings software and electrical components, adding to the team's expertise.
- 4. Continued commitment to ongoing safety training which reflects dedication to maintaining a safe working environment.
- 5. Successfully completed an online inventory of lubricants with the introduction of Material Safety Data Sheets (MSDS) to provide quick and accessible information on all chemicals.
- 6. Leased a new payloader to improve operations of the Transfer Station.

Goals	Original target percentage (%) of goals to be completed July - June (2023-2024).	Actual or Estimated percentage (%) of goals achieved July-June (2023- 2024).	Reason for shortfall/success.
FY 2023-2024 Short-Term Goals (Less than 1 year).			
ST Goal#1	75%	25%	Working with the Sustainability Manager to identify grant that covers building and vehicles.
ST Goal#2	75%	75%	Meeting goal; ongoing.

# FY 2024-2025 PROPOSED GENERAL FUND BUDGET MUNICIPAL GARAGE PROGRAM HIGHLIGHTS ST Goal#3 100% 50% Identifying product and vendor

ST Goal#3	100%	50%	Identifying product and vendor. Will procure in spring 2024.
ST Goal#4	100%	0%	Position not budged.
FY 2023-2024 Medium-Term Goals (1-5 Years).			
MT Goal#1	25%	10%	Managing with manual washes for now.
MT Goal#2	75%	75%	Purchased two new engines.
MT Goal#3	75%	75%	Two sweepers procured.
MT Goal#4	50%	25%	Negotiating different model.
FY 2022-2023 Long-Term Goals			
(Greater than 5 years).			
LT Goal#1	25%	25%	Functioning older equipment still used daily; all else replaced.

# CITY OF BRIDGEPORT, CONNECTICUT

01305 MUNICIPAL GARAGE

							FY 2025	
					FY 2024	FY 2025	Mayor	FY25 Mayor
			FY 2022	FY 2023	Modified	Requested	-	Prop. Vs FY24
Org#	Object	# Object Description	Actuals	Actuals	Budget	Budget	Budget	Mod. Budget
01305	MUNICIPAL G							
	51000	FULL TIME EARNED PAY	772,572	761,953	871,925	975,961	871,816	109
01	PERSONNEL S	ERVICES	772,572	761,953	871,925	975,961	871,816	109
	51102	ACTING PAY	0	0	55,000	55,000	55,000	0
	51106	REGULAR STRAIGHT OVERTIME	645	0	0	0	0	0
	51108	REGULAR 1.5 OVERTIME PAY	24,713	22,131	43,100	43,100	43,100	0
	51116	HOLIDAY 2X OVERTIME PAY	27,245	15,787	13,000	13,000	13,000	0
	51122	SHIFT 2 - 1.5X OVERTIME	2,228	1,944	0	0	0	0
	51128	SHIFT 3 - 1.5X OVERTIME	48,560	91,135	0	0	0	0
	51136	TEMP SHIFT 3 DIFFERENTIAL	3,210	2,181	4,500	4,500	4,500	0
	51138	NORMAL STNDRD SHIFT DIFFER	308	308	0	0	0	0
	51140	LONGEVITY PAY	2,640	2,260	980	980	980	0
	51156	UNUSED VACATION TIME PAYOU	0	5,528	0	0	0	0
02	OTHER PERSO	NNEL SERV	109,549	141,275	116,580	116,580	116,580	0
	52360	MEDICARE	11,859	12,489	11,649	13,246	11,736	-87
	52385	SOCIAL SECURITY	5,909	3,817	3,416	6,457	0	3,416
	52504	MERF PENSION EMPLOYER CONT	149,417	180,033	221,369	192,554	179,509	41,860
	52917	HEALTH INSURANCE CITY SHARE	217,468	166,089	168,810	175,838	175,838	-7,028
03	FRINGE BENE	FITS	384,653	362,429	405,244	388,095	367,083	38,161
	53610	TRAINING SERVICES	1,025	2,728	4,425	4,425	4,425	0
	53705	ADVERTISING SERVICES	0	0	3,800	3,800	3,800	0
	53905	EMP TUITION AND/OR TRAVEL REIM	0	0	275	275	275	0
	54010	AUTOMOTIVE PARTS	434,978	451,379	460,000	480,000	480,000	-20,000
	54025	ROADWAY PARTS	104,843	139,828	150,000	130,000	130,000	20,000
	54530	AUTOMOTIVE SUPPLIES	67,487	57,534	58,000	58,000	58,000	0
	54535	TIRES & TUBES	47,592	71,212	90,000	90,000	90,000	0
	54540	<b>BUILDING MATERIALS &amp; SUPPLIE</b>	3,916	7,644	4,040	4,040	4,040	0
	54545	CLEANING SUPPLIES	437	259	700	700	700	0
	54560	COMMUNICATION SUPPLIES	519	0	2,500	2,500	2,500	0
	54610	DIESEL	391,538	377,705	600,000	600,000	600,000	0
	54615	GASOLINE	175,811	172,294	220,000	220,000	220,000	0
	54625	NATURAL GAS	0	0	3,500	3,500	3,500	0
	54635	GASES AND EQUIPMENT	6,017	6,488	6,500	6,500	6,500	0
	54640	HARDWARE/TOOLS	8,494	8,055	11,250	11,250	11,250	0
	54670	MEDICAL SUPPLIES	2,043	1,081	1,100	1,100	1,100	0
	54675	OFFICE SUPPLIES	1,765	1,590	1,845	1,845	, 1,845	0
	54745	UNIFORMS	1,722	1,588	1,760	1,760	1,760	0
	55035	AUTOMOTIVE SHOP EQUIPMENT	16,548	16,750	22,550	22,550	22,550	0
	55145	EQUIPMENT RENTAL/LEASE	0	1,100	1,100	1,100	1,100	0
	55155	OFFICE EQUIPMENT RENTAL/LEAS	4,871	3,695	3,400	3,400	3,400	0
	55175	PUBLIC SAFETY EQUIPMENT	187	805	840	840	840	0
	55190	ROADWAY EQUIPMENT	57,863	56,484	70,000	70,000	70,000	0
	56015	AGRIC/HEAVY EQ MAINT SRVCS	0	0	50	50	50	0
04	OPERATIONA	•	1,327,657	1,378,220	1,717,635	1,717,635	1,717,635	0
	56035	TOWING SERVICES	9,214	7,990	9,250	9,250	9,250	0
	56055	COMPUTER SERVICES	67,710	62,043	80,000	80,000	80,000	0
	56140	LAUNDRY SERVICES	5,750	3,976	5,375	5,375	5,375	0
	56175	OFFICE EQUIPMENT MAINT SRVCS	100	96	525	525	525	0
	59005	VEHICLE MAINTENANCE SERVICES	268,744	278,473	262,000	362,000	310,000	-48,000
05	SPECIAL SERV		351,517	352,576	357,150	457,150	405,150	-48,000
			551,517	352,575	337,130	,100	,100	.5,000

# FY 2024-2025 PROPOSED GENERAL FUND BUDGET MUNICIPAL GARAGE APPROPRIATION SUPPLEMENT

FY 2025

223

2,945,949 2,996,453 3,468,534

-9,730

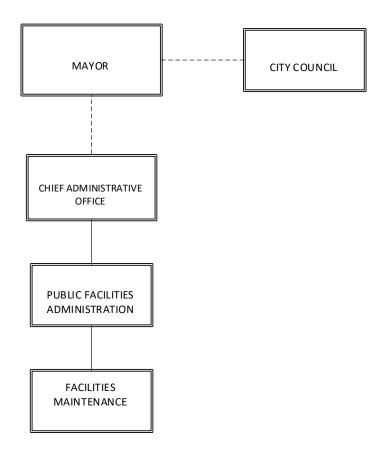
3,655,421 3,478,264

This page left blank intentionally.

# MISSION STATEMENT

The Facilities Maintenance Division is centrally involved in a wide range of functions: keeping the physical condition of all City Buildings (with the exception of Education Buildings) properly repaired and maintained, including heating and air conditioning, electrical, plumbing, carpentry, painting and masonry; providing custodial services for all City properties; administering utility consumption, rate purchases and energy efficiency programs throughout the City, including streetlights, traffic and decorative lights; maintaining all traffic signals and decorative lighting; assisting in evictions and capital projects; providing venues and decorations for numerous special events and programs.

The Facilities Maintenance Division provides operational and maintenance service and repairs for more than three dozen locations and all decorative lights with twelve tradesmen (two plumbers, four electricians, two painters, two carpenters and two masons), two maintainers and one leadman; provides custodial services for fourteen locations and numerous special events with sixteen positions; devotes one maintainer daily to assisting with evictions; all with support and management provided by Administration.



# FY2024-2025 PROPOSED GENERAL FUND BUDGETFACILITIES MAINTENANCEBUDGET DETAIL

### Luis Burgos Manager

#### REVENUE SUMMARY

# Not Applicable

#### APPROPRIATION SUMMARY

Org#	<b>Object Description</b>					FY 2025	
				FY 2024	FY 2025	Mayor	FY25 Mayor
		FY 2022	FY 2023	Modified	Requested	Proposed	Prop. Vs FY24
		Actuals	Actuals	Budget	Budget	Budget	Mod. Budget
01310 FACILI	TIES MAINTENANCE						
01	PERSONNEL SERVICES	1,824,898	1,871,372	2,133,303	2,411,369	2,218,129	-84,826
02	OTHER PERSONNEL SERV	243,992	216,836	126,910	123,245	123,245	3,665
03	FRINGE BENEFITS	905,519	813,117	990,673	983,051	980,124	10,549
04	OPERATIONAL EXPENSES	7,525,180	8,467,172	9,195,668	9,804,965	9,746,388	-550,720
05	SPECIAL SERVICES	963,420	803,722	613,889	735,889	666,889	-53,000
		11,463,009	12,172,218	13,060,443	14,058,519	13,734,775	-674,332

#### PERSONNEL SUMMARY

							FY24	FY25	FY25 Mayor	FY25 Mayor
		FY24	FY25				Modified	Requested	Proposed	Prop. Vs FY24
Org Code	Title	Budget	Budget	VAC.	NEW	UNF.	Budget	Budget	Budget	Mod. Budget
	FINANCIAL COORDINATOR	1.00	1.00	0.00	0.00	0.00	64,167	64,167	64,167	0
	CARPENTER	2.00	2.00	0.00	0.00	0.00	150,051	156,458	156,458	-6,406
	ELECTRICIAN	4.00	4.00	0.00	0.00	0.00	344,448	361,088	361,088	-16,640
	MASON	2.00	2.00	0.00	0.00	0.00	157,040	171,018	171,018	-13,978
	PAINTER	2.00	2.00	0.00	0.00	0.00	167,315	168,979	168,979	-1,664
	PAINTER PART TIME	0.50	0.50	0.00	0.00	0.00	25,000	25,000	25,000	0
	PLUMBER	1.00	1.00	0.00	0.00	0.00	97,822	100,422	100,422	-2,600
	STEAMFITTER	1.00	1.00	0.00	0.00	0.00	109,262	200,845	100,422	8,840
	MAINTAINER I (GRADE I)	2.00	2.00	1.00	0.00	0.00	75,706	75,706	75,706	0
	MAINTAINER I (GRADE II)	1.00	1.00	0.00	0.00	0.00	40,629	42,664	42,664	-2,035
	MAINTAINER II	1.00	1.00	0.00	0.00	0.00	52,465	52,465	52,465	0
	MAINTENANCE LEADMAN	1.00	1.00	0.00	0.00	0.00	81,519	81,519	81,519	0
	JANITRESS	3.00	3.00	0.00	0.00	0.00	113,015	117,507	117,507	-4,492
	CUSTODIAN I	10.00	11.00	1.00	1.00	0.00	435,393	611,105	518,287	-82,894
	MANAGER OF BUILDING OPERATIONS	1.00	1.00	0.00	0.00	0.00	103,328	103,328	103,328	0
01310000	SERVICE ASSISTANT	2.00	1.00	1.00	0.00	1.00	81,662	44,618	44,618	37,044
FACILITIES	MAINTENANCE	34.50	34.50	3.00	1.00	1.00	2,098,823	2,376,889	2,183,649	-84,826

FACILITIES MAINTENANCE

#### PROGRAM HIGHLIGHTS

	ACTUAL	ACTUAL	ACTUAL	ACTUAL	6 MONTH	ESTIMATED	ESTIMATED
SERVICE INDICATORS	2019-2020	2020-2021	2021-2022	2022-2023	2023-2024	2023-2024	2024-2025
FACILITIES MAINTENANCE							
Facilities maintained primary locations	37	37	37	37	37	37	37
Est. square footage maintained (all)	898,445	898,445	898,445	898,445	898,445	898,445	898,445
Total f/t employees assigned to buildings	29	29	29	29	29	29	29
Total regular hours of employee labor maintenance & repair	60,320	60,320	60,320	60,320	60,320	60,320	60,320
Hrs paid custodial maintenance only for admin./office facilities	30,160	30,160	30,160	30,160	30,160	30,160	30,160
Sq ft administrative/office facilities maintained per custodial FTE	22,318	22,318	22,318	22,318	22,318	22,318	22,318
SERVICE REQUESTS							
Emergency Work: repair/maintenance	749	712	685	730	365	720	720
Emergency Work: custodial	1,600	1,350	1,274	1,312	650	1,300	1,300
RESPONSE TIME:							
Emergency Work: repair/maintenance	40 min						
Emergency Work: custodial	30 min						
Non-Emergency Work: repair/maintenance	982	1,175	1,007	1,100	600	1,200	1,200
Non-Emergency Work: custodial	2,638	2,450	2,032	2,000	1,000	2,000	2,000
% completed within 48 hrs of request	100	100	100	100	100	100	100

## FY 2024 - 2025 SHORT TERM GOALS (Achieving in 1 year or less):

- 1. Margaret Morton Government Center (MMGC) facade -- repair and waterproof the existing exterior EIFS system, water channeling above windows and along roofline, to reduce water infiltration.
- 2. Replace roof over escalator area at MMGC, and assess/design ramp reconstruction at MMGC, to prevent water infiltration.
- 3. Secure funding and begin construction on windows and walls at Police HQ, to stop water infiltration.
- 4. Continue with various building improvements citywide -- Government Buildings, Police, Fire, Parks, etc.
- 5. Replace and recondition additional parks restrooms. (MG3)
- 6. Utilize UI Incentive Program for lighting upgrades at next eligible buildings. (MG6).

#### FY 2024 - 2025 MEDIUM-TERM GOALS (Achieving within 1-5 years):

- 1. Replace roof deck at MMGC.
- 2. Examine City Hall North/South entrances and overall façade to continue to prevent water infiltration.
- 3. Continue to assist with capital projects throughout City as well as daily maintenance.
- 4. Prepare last of old Producto building for demolition.
- 5. Assess existing mechanicals system conditions and begin to replace and update outdated systems.

#### FY 2023 - 2024 LONG-TERM GOALS (Achieving in greater than 5 years):

1. Continue to drive down utility consumption and costs across all City accounts. (MG7)

## FY 2023 – 2024 SHORT TERM GOALS STATUS UPDATE:

1. Continue to provide custodial and trades services to help ensure safe operations throughout municipal building offices. *Meeting goal. Increased custodial services to key buildings with outside vendors and supplemental employees, constructed numerous partitions in offices, added ductwork, improved air filtration and provided PPE. Added seasonal painters for parks.* 

FACILITIES MAINTENANCE

- 2. Continue to focus on employee training and education on department practices establishing standards in accordance with City policy. *Ongoing. Training in lifting/bending safety. Working toward better uniformity across all disciplines.*
- 3. Continue with various building improvements citywide -- Government Buildings, Police, Fire, Parks, etc. *Multiple projects; ongoing. Police HQ parking decks completed; renovated spaces for new Health Clinic and Veterans locations; City Hall Front Entrance and ADA Ramp completed, City Hall offices flooded by tropical storm re-designed; Klein Memorial roof and masonry completed, major new AC replacement designed and ordered; Ralphola Taylor roof replaced; 485 Howard Ave renovation completed; Newfield Park restroom rebuilt; EOC boiler replaced; Wonderland Roof and doors; Fire HQ security fencing and gates installed; Transfer Station railings and wall rebuilt; Fire station improvements to kitchens and quarters.*
- 4. Reconfigure electrical panels at Fairchild Wheeler Golf Course to ensure each tenant has a sole dedicated meter to accurately account tenant's usages. *Electrical panels reconfigured*.
- 5. Replace and recondition additional parks restrooms. *Newfield Park restroom completely rebuilt. Seaside Park Restroom roof replaced.*
- 6. Utilize UI Incentive Program for lighting upgrades at Police Academy and other locations. *Lighting upgrades were performed at Police HQ, City Hall, Eisenhower Center, Animal Shelter.*
- 7. MMGC facade -- repair and waterproof the existing exterior EIFS system with a goal to prevent future water leaks. *Ongoing. Design complete, funding secured; work to be done spring 2024.*
- 8. Upgrade Eng. 15 firehouse electrical service to include a new backup generator. *Design complete; construction projected spring 2024*.

# FY 2023 – 2024 MEDIUM-TERM GOALS STATUS UPDATE:

- 1. Replace Police HQ parking area roof deck. *Roof decks replaced at Police HQ FY24.*
- 2. Repoint the exterior façade of City Hall Annex to make it water-tight. *Design completed; funding secured; construction planned spring 2024.*
- 3. Continue to assist with capital projects throughout City as well as daily maintenance. *Meeting goal; see partial list in ST3 above.*
- 4. Prepare last of old Producto building for demolition. *Architectural assessment and design being performed in winter 2024. Demo to follow*.
- 5. Assess existing mechanicals system conditions and begin to replace and update outdated systems. *Ongoing; added new HVAC tech position for FY24 and performing repairs and assessments.*

## FY 2023 – 2024 LONG-TERM GOALS STATUS UPDATE:

1. Continue to drive down utility consumption and costs across all City accounts. Continued to work with Finance Department and private consultant to identify best available rates for both electric generation and natural gas. Went with third party for electrical generation and locked in natural gas rates.

# FY 2023 – 2024 ADDITIONAL TARGETED ACCOMPLISHMENTS

- 1. Madison Ave Deco lights replacements.
- 2. Rebuilt Marin storage facility.
- 3. East Washington Ave bridge deck completed; conversion to fixed span, including resurfacing.

FACILITIES MAINTENANCE	

Original target	Actual or	Reason for shortfall/success.							
	-								
'									
(2023-2024).	2024).								
100%	100%	Increased custodial; trades constructing							
		barriers and safety improvements.							
100%	50%	More training to be scheduled.							
100%	100%	Numerous capital improvements.							
100%	100%	Electrical systems reconfigured.							
100%	100%	Newfield Park restroom rebuilt.							
100%	100%	Police HQ decks complete.							
75%	75%	MMGC façade assessed; construction							
		spring 2024.							
33%	33%	Assisting with many projects.							
10%	10%	Old Producto demo planning underway							
		winter 2024.							
20%	20%	Utility efficiency measures and rate							
		lock-ins ongoing.							
	percentage (%) of goals to be completed July - June (2023-2024). 100% 100% 100% 100% 100% 30% 100% 33% 10%	percentage         Estimated           (%) of goals to         percentage (%)           be completed         of goals achieved           July - June         (2023-2024).           (2023-2024).         2024).           100%         100%           100%         100%           100%         100%           100%         100%           100%         100%           100%         100%           100%         100%           100%         100%           100%         100%           100%         100%           100%         100%           100%         100%							

FY 2024-2025 PROPOSED GENERAL FUND BUDGET FACILITIES MAINTENANCE APPROPRIATION SUPPLEMENT

							FY 2025	
					FY 2024	FY 2025	Mayor	FY25 Mayor
			FY 2022	FY 2023	Modified	Requested	Proposed	Prop. Vs FY24
Org#	Object	# Object Description	Actuals	Actuals	Budget	Budget	Budget	Mod. Budget
01310	FACILITIES MA	AINTENANCE						
	51000	FULL TIME EARNED PAY	1,790,418	1,847,462	2,098,823	2,376,889	2,183,649	-84,826
	51099	CONTRACTED SALARIES	15,000	3,230	15,000	15,000	15,000	0
	51100	PT TEMP/SEASONAL EARNED PA	19,480	20,680	19,480	19,480	19,480	0
01	PERSONNEL S	ERVICES	1,824,898	1,871,372	2,133,303	2,411,369	2,218,129	-84,826
	51102	ACTING PAY	18,747	10,437	0	0	0	C
	51104	TEMPORARY ACTING 2X OVERTI	1,104	50	0	0	0	0
	51106	REGULAR STRAIGHT OVERTIME	10,618	3,760	0	0	0	C
	51108	<b>REGULAR 1.5 OVERTIME PAY</b>	137,793	129,413	83,000	83,000	83,000	0
	51116	HOLIDAY 2X OVERTIME PAY	11,571	7,668	15,000	15,000	15,000	C
	51122	SHIFT 2 - 1.5X OVERTIME	31,612	39,152	6,700	6,700	6,700	0
	51124	SHIFT 2 - 2X OVERTIME	0	0	475	475	475	C
	51128	SHIFT 3 - 1.5X OVERTIME	6,384	5,671	0	0	0	C
	51136	TEMP SHIFT 3 DIFFERENTIAL	1,049	357	0	0	0	C
	51138	NORMAL STNDRD SHIFT DIFFER	9,563	8,547	10,000	10,000	10,000	C
	51140	LONGEVITY PAY	10,895	11,783	11,735	8,070	8,070	3,665
	51156	UNUSED VACATION TIME PAYOU	4,656	0	0	0	0	C
)2	OTHER PERSO	NNEL SERV	243,992	216,836	126,910	123,245	123,245	3,665
	52360	MEDICARE	26,097	27,729	26,959	29,237	27,891	-932
	52385	SOCIAL SECURITY	13,391	10,588	6,856	10,403	4,649	2,207
	52504	MERF PENSION EMPLOYER CONT	336,511	395,797	473,681	425,365	429,538	44,143
	52917	HEALTH INSURANCE CITY SHARE	529,520	379,002	483,176	518,046	518,046	-34,870
)3	FRINGE BENE	FITS	905,519	813,117	990,673	983,051	980,124	10,549
	53110	WATER UTILITY	2,022,528	2,239,968	2,336,931	2,396,931	2,366,931	-30,000
	53120	SEWER USER FEES	105,664	152,481	280,000	240,000	190,000	90,000
	53130	ELECTRIC UTILITY SERVICES	2,786,503	3,057,994	3,339,702	3,589,702	3,584,702	-245,000
	53140	GAS UTILITY SERVICES	1,090,981	1,190,768	1,355,000	1,355,000	1,255,000	100,000
	53435	PROPERTY INSURANCE	495,980	569,268	575,890	678,387	678,387	-102,497
	53605	MEMBERSHIP/REGISTRATION FEES	250	50	1,159	1,500	1,500	-341
	53610	TRAINING SERVICES	0	1,860	5,000	5,000	5,000	C
	53705	ADVERTISING SERVICES	2,699	406	2,700	2,700	2,700	C
	53715	PAGING SERVICES	1,027	368	0	1,700	1,000	-1,000
	53725	TELEVISION SERVICES	5,917	5,868	3,000	3,000	3,000	C
	53750	TRAVEL EXPENSES	0	0	1,841	1,500	1,500	341
	53905	EMP TUITION AND/OR TRAVEL REIM	0	-363	500	500	500	C
	54540	<b>BUILDING MATERIALS &amp; SUPPLIE</b>	114,507	112,927	118,404	118,404	118,404	C
	54541	BOE - BLDG MTCE-SUPPLIES/SERVI	111,774	105,000	150,000	150,000	150,000	C
	54545	CLEANING SUPPLIES	40,826	53,754	49,376	49,376	49,376	C
	54555	COMPUTER SUPPLIES	0	90	90	90	90	C
	54560	COMMUNICATION SUPPLIES	0	522	700	700	700	0
	54595	MEETING/WORKSHOP/CATERING FOOD	997	1,244	3,140	3,140	3,140	0

# FY 2024-2025 PROPOSED GENERAL FUND BUDGET FACILITIES MAINTENANCE APPROPRIATION SUPPLEMENT

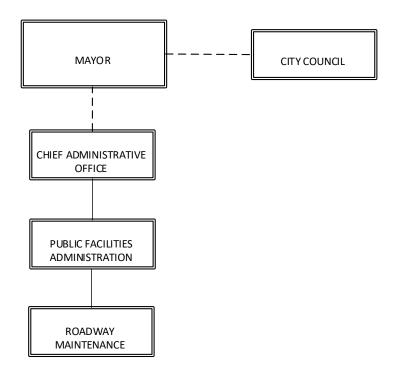
# APPROPRIATION SUPPLEMENT

							FY 2025	
					FY 2024	FY 2025	Mayor	FY25 Mayor
			FY 2022	FY 2023	Modified	Requested	Proposed	Prop. Vs FY24
Org#	Object#	Object Description	Actuals	Actuals	Budget	Budget	Budget	Mod. Budget
	54605	FURNISHINGS	0	1,917	2,500	2,500	1,500	1,000
	54635	GASES AND EQUIPMENT	0	0	150	150	150	0
	54640	HARDWARE/TOOLS	38,633	42,559	74,500	74,500	39,500	35,000
	54650	LANDSCAPING SUPPLIES	0	970	2,650	2,650	2,650	0
	54670	MEDICAL SUPPLIES	5,319	6,171	5,400	5,400	5,400	0
	54675	OFFICE SUPPLIES	4,474	3,092	4,053	5,053	5,053	-1,000
	54680	OTHER SUPPLIES	6,305	7,402	9,509	8,509	8,509	1,000
	54700	PUBLICATIONS	0	0	10	10	10	0
	54715	PLUMBING SUPPLIES	49,073	55,577	60,000	60,000	60,000	0
	54720	PAPER AND PLASTIC SUPPLIES	45,500	73,431	70,582	78,582	76,000	-5,418
	54745	UNIFORMS	4,994	8,201	10,200	12,000	12,000	-1,800
	54755	TRAFFIC CONTROL PRODUCTS	169,581	167,727	180,400	250,500	220,500	-40,100
	54780	DECORATIVE LIGHTING SUPPLIES	118,764	105,607	140,000	195,000	140,000	0
	55045	VEHICLES	154,441	328,999	235,000	235,000	505,000	-270,000
	55050	CLEANING EQUIPMENT	0	3,150	3,150	3,150	3,150	0
	55055	COMPUTER EQUIPMENT	625	855	2,430	2,430	2,430	0
	55080	ELECTRICAL EQUIPMENT	63,770	69,017	74,000	74,000	74,000	0
	55105	HOUSEHOLD APPLIANCES	7,606	834	2,060	2,060	2,060	0
	55110	HVAC EQUIPMENT	52,574	58,877	75,000	99,000	85,000	-10,000
	55145	EQUIPMENT RENTAL/LEASE	5,280	5,780	6,395	79,395	74,100	-67,705
	55155	OFFICE EQUIPMENT RENTAL/LEAS	15,185	6,730	10,000	13,000	13,000	-3,000
	55160	PHOTOGRAPHIC EQUIPMENT	0	300	300	300	300	0
	55175	PUBLIC SAFETY EQUIPMENT	2,182	2,089	2,220	2,220	2,220	0
	55530	OFFICE FURNITURE	1,220	25,682	1,726	1,926	1,926	-200
04 O	PERATIONAL	EXPENSES	7,525,180	8,467,172	9,195,668	9,804,965	9,746,388	-550,720
	56010	ENGINEERING SERVICES	0	1,698	2,800	2,800	2,800	0
	56045	BUILDING MAINTENANCE SERVICE	582,175	377,386	323,000	383,000	343,000	-20,000
	56055	COMPUTER SERVICES	16,545	7,006	16,545	19,545	19,545	-3,000
	56080	ENVIRONMENTAL SERVICES	13,220	14,295	15,200	15,200	15,200	0
	56125	LANDSCAPING SERVICES	31,704	51,907	61,890	61,890	61,890	0
	56165	MANAGEMENT SERVICES	11,741	11,387	26,490	26,490	26,490	0
	56170	OTHER MAINTENANCE & REPAIR S	175,640	234,070	48,576	74,576	58,576	-10,000
	56175	OFFICE EQUIPMENT MAINT SRVCS	713	3,609	2,500	2,500	2,500	0
	56180	OTHER SERVICES	36,245	28,783	30,000	58,000	45,000	-15,000
	56185	PUBLIC FACILITIES SERVICES	3,565	1,706	3,565	3,565	3,565	0
	56225	SECURITY SERVICES	91,872	71,876	81,928	86,928	86,928	-5,000
	59015	PRINTING SERVICES	0	0	1,395	1,395	1,395	0
05 S	PECIAL SERVI		963,420	803,722	613,889	735,889	666,889	-53,000
	ACILITIES MA		11,463,009			14,058,519	13,734,775	-674,332

This page left blank intentionally.

#### MISSION STATEMENT

The Roadway Maintenance division of Public Facilities maintains the City's 829 lane-miles of roads and streets. This maintenance includes street sweeping, pothole repair, asphalt patching, the collection of illegally dumped trash, evaluation of road conditions, re-paving, maintenance of all traffic signs and street markings, snow removal from street and parking lots, and barricading streets when assisting Police or Fire Departments during emergencies or during special events such as parades and festivals. In addition, the Roadway Division conducts programs providing leaf collection and removal, Christmas tree disposal, cutting and removal of brush from City lots and abandoned buildings in coordination with the anti-blight initiative, sidewalk and curb repair, cleaning of catch basins and removal of downed trees during storms. The division also provides extensive backup manpower for Sanitation, Recycling and Transfer Station as well as assisting Maintenance with evictions and Parks with various projects.



### Luis Burgos Manager

#### **REVENUE SUMMARY**

# Not Applicable

#### APPROPRIATION SUMMARY

Org#	<b>Object Description</b>					FY 2025	
				FY 2024	FY 2025	Mayor	FY25 Mayor
		FY 2022	FY 2023	Modified	Requested	Proposed	Prop. Vs FY24
		Actuals	Actuals	Budget	Budget	Budget	Mod. Budget
01320 ROAD	WAY MANAGEMENT						
01	PERSONNEL SERVICES	2,287,872	2,514,167	2,344,895	2,450,229	2,306,377	38,518
02	OTHER PERSONNEL SERV	712,818	565,005	287,540	280,100	280,100	7,440
03	FRINGE BENEFITS	1,286,375	1,150,728	1,228,135	869,543	862,579	365,556
04	OPERATIONAL EXPENSES	763,529	599,607	800,018	811,018	800,518	-500
05	SPECIAL SERVICES	383,347	297,455	455,720	505,720	464,720	-9,000
		5,433,940	5,126,962	5,116,308	4,916,610	4,714,294	402,014

#### PERSONNEL SUMMARY

							FY24	FY25	FY25 Mayor	FY25 Mayor
		FY24	FY25				Modified	Requested	Proposed	Prop. Vs FY24
Org Code	Title	Budget	Budget	VAC.	NEW	UNF.	Budget	Budget	Budget	Mod. Budget
	PUBLIC WORKS FOREMAN II	3.00	3.00	1.00	0.00	0.00	202,088	199,610	199,610	2,478
	PUBLIC WORKS TRAFFIC FOREMAN	1.00	1.00	0.00	0.00	0.00	70,427	65,827	65,827	4,600
	MAINTAINER I (GRADE I)	16.00	16.00	1.00	0.00	0.00	636,513	772,796	628,944	7,569
	MAINTAINER II	12.00	12.00	1.00	0.00	0.00	596,319	580,924	580,924	15,395
	MAINTAINER III	2.00	2.00	0.00	0.00	0.00	114,701	116,399	116,399	-1,698
	MAINTAINER IV	7.00	7.00	1.00	0.00	0.00	389,661	379,487	379,487	10,174
	CLERICAL ASSISTANT (40 HRS)	2.00	2.00	0.00	0.00	0.00	85,186	85,186	85,186	0
	MAINTAINER I (GRADE I) - SEASONAL	0.00	0.00	0.00	0.00	0.00	125,000	125,000	125,000	0
01320000	MAINTAINER I (GRADE II) -SEASONAL	0.00	0.00	0.00	0.00	0.00	125,000	125,000	125,000	0
ROADWAY	YMANAGEMENT	43.00	43.00	4.00	0.00	0.00	2,344,895	2,450,229	2,306,377	38,518

ROADWAY MAINTENANCE

PROGRAM HIGHLIGHTS

				1100			
SERVICE INDICATORS	ACTUAL	ACTUAL	ACTUAL	ACTUAL		ESTIMATED	
ROADWAY	2019-2020	2020-2021	2021-2022	2022-2023	2023-2024	2023-2024	2024-2025
HIGHWAY & ROAD MAINTENANCE							
Paved lane miles responsible for	829	829	829	829	829	829	829
Road Rehabilitation Expenditures	\$5,018,660	\$2,268,428	\$2,043,504	\$4,515,987	\$5,771,735	\$6,000,000	\$4,000,000
Percentage of Rehabilitation Expenditures							
Contracted out	97%	88%	91%	93%	97%	95%	92%
Road Rehabilitation Expenditures per paved lane			4	4		4	4
mile	\$6,054	\$2,736	\$2,465	\$5,448	\$6,962	\$7,238	\$4,825
Road Rehabilitation Expenditures per capita	\$33.76	\$15.26	\$13.75	\$30.38	\$38.83	\$40.36	\$26.91
Pothole Repair Expenditures	\$218,960	\$266,700	\$329,450	\$324,428	\$86,586	\$335,000	\$350,000
Number of potholes repaired	9,978	7,727	12,043	11,874	1,859	11,000	11,000
Potholes repaired per lane mile	12	9	15	14	2	13	13
Average response time to pothole complaints	3	2	2	2	2	2	2
Site Patching	150	66	101	43	0	70	75
Paved Miles Assessed for Condition	0	0	829	0	83	166	166
Percentage of Paved Miles Assessed for							
Condition	0%	0%	100%	0%	10%	20%	20%
STREET SWEEPING							
Linear miles swept	8,671	8,671	11,563	23,145	12,287	23,000	23,000
O & M Expenditures on Street Sweeping	\$212,448	\$219,480	\$285,324	\$468,288	\$254,125	\$495,000	\$499,000
Operating cost per linear mile swept	\$24.50	\$25.31	\$24.68	\$20.23	\$20.68	\$21.52	\$21.70
Operating and Maintenance Expenditures per							
capita	\$1.43	\$1.48	\$1.92	\$3.16	\$1.71	\$3.34	\$3.36
TRAFFIC SIGNAL & SIGN MAINTENANCE							
Total Number of Traffic Signal devices	1965	2035	2035	2035	2082	2082	2082
Total Number of Traffic Signal repairs	920	875	860	785	425	850	850
Traffic Signal Replacements	21	5	0	0	3	7	2
Traffic Signal Expenditures	\$277,484	\$379,990	\$365,000	\$315,000	\$180,000	\$460,000	\$490,000
Avg response time (in days) for traffic signal	<i>+-</i> ·· <i>,</i> · <i>•</i> ·	+)	+,	+,	+,	+,	+,
repair	0.3	0.3	0.3	0.3	0.3	0.3	0.3
Avg response time (working days) for							
replacement	2	2	2	2	2	2	2
Number of Traffic Signs Replaced	295	213	249	302	194	300	300
Number of Traffic Signs Repaired	499	453	492	479	324	500	480
Number of Traffic Signs Installed (new							
installations)	150	100	92	173	158	185	170
Number of Stop Signs Installed (new	4	21	1	39	20	20	20
Number of Handicap Signs Installed	35	44	15	30	15	25	25
Number of Handicap Signs Removed	8	21	2	4	2	23	2
Number of Neighborhood Watch Signs Installed	0	0	0	4	0	0	(
Number of Street Signs Replaced	73	80	42	53	93	110	80
Number of Street Signs Repared	233	215	42 204	232	231	260	240
Number of Street Signs Installed	255	215	204	5	251	200	240
Number of Special Signs Manufactured	4 148	8	39	0	0	5	5
Number of Special Signs Installed	148 52	8 0	39 72	25	6	5 10	10
Number of Special Signs Installed Number of Barricades Delivered	52 3257	505	72 1588	25 960	6 169	10 300	500
Number of Portable Stop Signs Delivered	377	278	142	126	0	30	30
Number of Intersections Painted (crosswalks,	224	04	02			50	
stopbars)	221	91	82	0	0	50	50
Number of Streets Center Lined	78	41	28	0	0	40	40
Number of Miles Center Lined	9.8	5.4	4.9	0	0	10	
ILLEGAL DUMPING							
Number of Sites Illegal Dump Picked Up	2255	2539	2586	6158	2364	5000	5000
Tons of Illegal Bulk Picked Up	429	474	411	818	789	950	850
Tana of Illo and Dunna Disk Lin Matel				0.74	4 50	2	-
Tons of Illegal Dump Pick Up - Metal	28	8	2	3.74	1.59	3	3
Number of Illegal Dump Pick Op - Metal Number of Illegal Dump Picked Up - Tires Tons of Leaves Picked Up	28 2615 1802	8 1389 1456	2 1583 1312	3.74 5030 1075	2067 830.25	3 5000 1300	5000 1300

# FY 2024-2025 PROPOSED GENERAL FUND BUDGETROADWAY MAINTENANCEPROGRAM HIGHLIGHTS

#### FY 2024- 2025 SHORT TERM GOALS (Achieving in 1 year or less):

- 1. Continue crackdown on blighted properties and illegal dumping, working with Police and other departments to promote clean, safe public spaces. (MG3)
- 2. Add additional full-time positions to provide additional workforce for mad-vacs, sweepers, snow removal, illegal trash removal, brush and leaf pickup, potholes/patching and all the operations Roadway performs daily, but is regularly left with fewer than a dozen per day due to assignments in other divisions. (MG3)
- 3. Continue to work with central administration to gain increased parking enforcement and Police involvement to improve efficiency of street sweeping efforts. (MG3)
- 4. Establish a culvert cleaning system and schedule, to help relieve local flooding and improve safety; will need support and cooperation from local residents and businesses. (MG3)

#### FY 2024 - 2025 MEDIUM-TERM GOALS (Achieving within 1-5 years):

- 1. Continue employee development through Public Works Academy covering: Professional & Communication Skills, Operational Safety, Road Fundamentals, Work Zone Safety/Flagger Certification, Chainsaw Safety & Storm Clean Up, Winter Operations and Safe Snow Plowing.
- 2. Additional training for supervisors on Bridgeport 311 so response time is faster and requests are better directed to appropriate department. (MG1)
- 3. Continue development of Management Team through Road Master Program covering Basics of a Good Road, All About Asphalt Pavements, Principles of Drainage for Local Roads, On the Job Safety and OSHA Regulations for the Local Road Personnel, Work Zone Safety for Maintenance Operations for Local Roads, Planning and Managing Local Road Snow and Ice Control Activities, Defensive Driving for Public Works, and Backhoe Safety and Operations.
- 4. Increase preventative maintenance of roads and streets. Continue and expand crack-sealing, ultra-thin and patch crews, thereby reducing the need for full repaving over time. (MG1, MG3, MG7)
- 5. Look for opportunities to add electric and low-emissions vehicles and equipment. (MG6)
- 6. Add more public garbage cans that feature advertising, using automatic compressors where possible, bringing in revenue to help defray the net cost of additional pickups, while providing for cleaner city. (MG3)
- 7. Continue seasonal bulk trash pick-up pilot program started April-Sept 2023, and make it regular and annual, helping to reduce illegal dumping and reduce blight. (MG3)

#### FY 2023 – 2024 SHORT TERM GOALS STATUS UPDATE:

- Continue crackdown on blighted properties and illegal dumping, working with Police and other departments to promote clean, safe public spaces. *Meeting goal, ongoing, continuous effort. From July-early January, illegal dumping cleanup was performed on 107 days, devoted across* 1734 sites, picking up 639 tons of bulk trash, 2 pounds of metal and 1242 tires. Working with Police Department, four additional cameras have been installed in strategic locations which has reduced the amount of illegal dumping at these locations by 70%.
- 2. Dedicate more seasonal employees to paper picking and illegal pickup, thereby freeing up fulltime employees for better efficiency performing core Roadway functions. *Partially meeting goal. Paper-picking and litter collection were performed from July-Dec, collecting more than 156 tons, but seasonal employees were available less than planned due to lack of applicants. Supplementing City employees with four workers from outside agency providing second-chance opportunities.*

# FY 2024-2025 PROPOSED GENERAL FUND BUDGETROADWAY MAINTENANCEPROGRAM HIGHLIGHTS

- 3. Additional full-time positions to provide extra workforce for mad-vacs, sweepers, snow removal, illegal trash removal, paper picking, brush and leaf pickup, potholes/patching and all the operations Roadway performs daily, but is regularly left with fewer than a dozen per day due to assignments in other divisions. *Partially meeting goal, multi-year process of getting full-time workforce restored to levels needed to perform basic functions. Department has been requesting five new Maintainer I's but received none. Department continues to devote significant resources daily to non-Roadway functions, especially Sanitation/Recycling, resulting frequently in having only 6-9 Roadway employees devoted strictly to core Roadway functions.*
- 4. Continue to work with central administration to gain increased parking enforcement and Police involvement to improve efficiency of street sweeping efforts. *Ongoing effort. Police resources are scarce with high demand. Enforcement of alternate-side parking is critical to efficient sweeping and avoiding merely running up the middle of the street.*
- 5. Continue to increase productivity and efficiency of pothole repair by utilizing Durapatcher which can repair twice as much as our normal pothole crew on a daily basis, providing better street maintenance for improved economic development and public safety. *Partially meeting goal.* Ongoing effort. Machine tends to require experienced employees to operate effectively. Overreliance on seasonals and multiple demands on existing workforce can result in inexperienced operators for Durapatcher, with less effective mixing and more frequent breakdowns. Need more consistent refill of vacant positions along with ability to devote Roadway personnel more consistently to Roadway activities.
- 6. Look for opportunities to add equipment to fleet that are electric, helping to reduce emissions. (MG3). *Currently strategizing on how to update facilities to ensure they are up to electrical standards and can support electric vehicles.*

# FY 2023 – 2024 MEDIUM-TERM GOALS STATUS UPDATE:

- Continue employee development through Customer service training, Public Works Academy covering: Professional & Communication Skills, Operational Safety, Road Fundamentals, Work Zone Safety/Flagger Certification, Chainsaw Safety & Storm Clean Up, and Winter Operations and Safe Snow Plowing. *Partially meeting goal as we continue to provide training every year such as Work Zone Safety/Flagger Certification, Winter Operations and Snowplow Training.*
- 2. Continue development of our Management Team through Road Master Program covering Basics of a Good Road, All About Asphalt Pavements, Principles of Drainage for Local Roads, On-the Job Safety and OSHA Regulations for the Local Road Personnel, Work Zone Safety for Maintenance Operations for Local Roads, Planning and Managing Local Road Snow and Ice Control Activities, Defensive Driving for Public Works, and Backhoe Safety and Operations. *Partially meeting goal. Supervisors continue to take classes to develop their knowledge on Public Works activities and Safety Regulations.*
- 3. Continue to cross-train employees on all equipment where applicable to ensure the safe operation of equipment, to prepare employees for promotion and to better utilize employees and equipment. Meeting goal but workforce limitations continue to cause shortages and need to constantly send employees to other divisions in Public Facilities.
- 4. Additional training for supervisors on Bridgeport 311 so our response time is faster and proper department receives requests. *Ongoing due to recent supervisors retiring and training new supervisors.*

### FY 2024-2025 PROPOSED GENERAL FUND BUDGET ROADWAY MAINTENANCE PROGRAM HIGHLIGHTS

#### FY 2022-2023 & 2023- 2024 ADDITIONAL TARGETED ACCOMPLISHMENTS:

- 1. Bulk Pickup Program successfully launched April 1- Sep 30, 2023, with approximately 3000 pickups by appointment, totaling more than 900 tons that may have otherwise been dumped illegally.
- 2. Largest Paving Program in recent history, with \$10M devoted to more than 200 streets and 30 lane-miles.
- 3. For illegal dumping in FY23, a total of 1734 sites, consuming 107 man-days, resulting in 639 tons of bulk, 2 tons of metal and 1242 tires. Bulk program helped alleviate this activity somewhat, with totals in FY22 of 4158 sites but 432 tons; so FY23 tons were up, but with far fewer sites.
- 4. Leaf collection FY23: total of 856 man-days to collect 1075 tons of leaves over 254 days.
- 5. Street sweeping performed on 294 days, consuming 1278 man-days, covering 23,145 miles and removing 4100 loads of debris.
- 6. Potholes FY23: 11,874 sites over 185 days, consuming tons of material and 490 man-days.
- 7. Patched 43 sites, using 10 man-days and .03 tons of material. Patching activities down significantly due to largest paving program in recent City history.
- 8. Continued to provide manpower to Sanitation/Recycling, Transfer Station, and other divisions to help with insufficient services in those activities. Frequently fewer than ten Roadway employees are available for actual Roadway duties each day.

Goals	Original target percentage (%) of goals to be completed July - June (2023- 2024).	Actual or Estimated percentage (%) of goals achieved July- June (2023- 2024).	Reason for shortfall/success.
FY 2023-24 Short-Term Goals (Less than 1 year).			
ST Goal#1	100	85	Illegal dumping cleanup very active but need more manpower.
ST Goal#2	100	60	Seasonal applicants very limited, need to rely more on full-timers.
ST Goal#3	100	0	No new positions were funded.
FY 2023-24 Medium-Term Goals (1-5 Years).			
MT Goal#1	100	75	Some training complete, others later.
MT Goal#2	100	60	Waiting for next available class for Roadmaster; others proceeding normally.
MT Goal#3	100	70	Workforce shortages prevent full opportunities to cross-train but have provided multiple opportunities.
MT Goal#4	100	60	All new managers receiving 311 training.

#### FY 2024-2025 PROPOSED GENERAL FUND BUDGET ROADWAY MAINTENANCE PROGRAM HIGHLIGHTS

	ACTUAL	ACTUAL	ACTUAL	ACTUAL	6 MONTH	ESTIMATED	ESTIMATED
SERVICE INDICATORS	2019-2020	2020-2021	2021-2022	2022-2023	2023-2024	2023-2024	2024-2025
SNOW & ICE REMOVAL							
Paved Miles Responsible for	829	829	829	829	829	829	829
Calendar Days snow & ice removal occurred	7	18	23	7	0	10	20
Number of Snow Events during the fiscal year	5	11	15	5	0	7	11
Number of lane miles treated per event							
(estimated)	13,264	13,264	13,264	13,264	na	13,264	13,264
Number OT Hours paid for snow & ice removal	1,712	3,373	3,945	935	0	800	4,000
O & M Expenditures for snow & ice control	\$156,359	\$409,935	\$385,985	\$198,451	\$35,000	\$250,000	\$500,000
Expenditures per mile lane plowed or treated	\$2.36	\$2.81	\$1.94	\$2.99	na	\$2.69	\$3.43
Expenditures per capita	\$1.05	\$2.76	\$2.60	\$1.34	\$0.24	\$1.68	\$3.36

#### FY 2024-2025 GOALS:

- 1. Work with other key City departments to re-establish vigorous enforcement of alternate-side of street parking to provide better access to the curb for street sweeping, street vacuuming, snow removal and overall cleanup efforts. (MG3)
- 2. Continue training employees in safe operation of snow removal and operating snow equipment.

# FY 2023-2024 GOALS STATUS UPDATE:

- 1. Work with other key City departments to re-establish vigorous enforcement of alternate-side of street parking to provide better access to the curb for street sweeping, street vacuuming, snow removal and overall cleanup efforts. *Partially meeting goal. Alternate-side enforcement dependent on availability of BPD; Parking Enforcement back in Public Facilities helps provide some improvement. Relatively light snowfalls also help relieve pressure.*
- 2. Continue training employees in safe operation of snow removal and operating snow equipment. *Meeting Goal. Classroom and road-training conducted every year prior to winter. Returned to and won CASHO statewide training program fall 2023*.

Goals	Original target percentage (%) of goals to be completed July - June (2023- 2024).	Actual or Estimated percentage (%) of goals achieved July- June (2023- 2024).	Reason for shortfall/success.
FY 2023- 2024 Short-Term Goals (Less than 1 year).			
Goal#1	100	70	BPT PD involvement is critical
Goal#2	100	100	Training is completed yearly prior to winter.

FY 2024-2025 PROPOSED GENERAL FUND BUDGETROADWAY MAINTENANCEAPPROPRIATION SUPPLEMENT

# APPROPRIATION SUPPLEMENT

							FY 2025	
					FY 2024	FY 2025	Mayor	FY25 Mayor
			FY 2022	FY 2023	Modified	Requested	Proposed	Prop. Vs FY24
Org#	Object#	Object Description	Actuals	Actuals	Budget	Budget	Budget	Mod. Budget
01320	ROADWAY M	ANAGEMENT						
	51000	FULL TIME EARNED PAY	1,835,604	1,832,909	2,094,895	2,200,229	2,056,377	38,518
	51100	PT TEMP/SEASONAL EARNED PA	452,268	681,258	250,000	250,000	250,000	0
01	PERSONNEL S	ERVICES	2,287,872	2,514,167	2,344,895	2,450,229	2,306,377	38,518
	51102	ACTING PAY	43,331	26,813	0	0	0	0
	51104	TEMPORARY ACTING 2X OVERTI	4,027	733	0	0	0	0
	51106	REGULAR STRAIGHT OVERTIME	30,830	35,903	1,000	1,000	1,000	0
	51108	<b>REGULAR 1.5 OVERTIME PAY</b>	276,460	309,971	40,000	40,000	40,000	0
	51111	SNOW REMOVAL OVERTIME	130,377	40,494	200,000	200,000	200,000	0
	51116	HOLIDAY 2X OVERTIME PAY	57,186	14,579	31,000	31,000	31,000	0
	51122	SHIFT 2 - 1.5X OVERTIME	74,476	62,005	0	0	0	0
	51128	SHIFT 3 - 1.5X OVERTIME	64,893	44,726	0	0	0	0
	51136	TEMP SHIFT 3 DIFFERENTIAL	8,791	6,676	6,000	6,000	6,000	0
	51138	NORMAL STNDRD SHIFT DIFFER	583	171	0	0	0	0
	51140	LONGEVITY PAY	14,545	14,051	9,540	2,100	2,100	7,440
	51156	UNUSED VACATION TIME PAYOU	7,319	8,883	0	0	0	0
02	OTHER PERSO	NNEL SERV	712,818	565,005	287,540	280,100	280,100	7,440
	52360	MEDICARE	39,817	41,810	30,699	33,502	31,418	-719
	52385	SOCIAL SECURITY	29,973	46,054	27,151	30,863	21,943	5,208
	52504	MERF PENSION EMPLOYER CONT	461,463	481,521	497,205	412,392	416,432	80,773
	52917	HEALTH INSURANCE CITY SHARE	755,122	581,343	673,081	392,786	392,786	280,295
03	FRINGE BENER	ITS	1,286,375	1,150,728	1,228,135	869,543	862,579	365,556
	53605	MEMBERSHIP/REGISTRATION FEES	278	726	2,000	2,000	2,000	0
	53610	TRAINING SERVICES	2,859	4,057	5,000	5,000	5,000	0
	53705	ADVERTISING SERVICES	1,950	1,462	1,950	2,950	2,950	-1,000
	53750	TRAVEL EXPENSES	1,170	0	6,000	6,000	4,500	1,500
	54010	AUTOMOTIVE PARTS	1,564	2,182	1,700	1,700	1,700	0
	54025	ROADWAY PARTS	24,629	41,608	39,079	39,079	39,079	0
	54540	<b>BUILDING MATERIALS &amp; SUPPLIE</b>	6,414	6,848	8,855	8,855	8,855	C
	54560	COMMUNICATION SUPPLIES	0	0	400	400	400	C
	54610	DIESEL	3,000	0	0	0	0	C
	54615	GASOLINE	22,000	0	0	0	0	C
	54640	HARDWARE/TOOLS	15,111	19,089	16,932	16,932	16,932	C
	54650	LANDSCAPING SUPPLIES	7,225	7,849	8,288	8,288	8,288	C
	54670	MEDICAL SUPPLIES	2,760	2,736	3,500	3,500	3,500	C
	54675	OFFICE SUPPLIES	1,979	3,363	3,400	3,400	3,400	C
	54735	ROADWAY SUPPLIES	330,077	210,840	377,000	380,000	380,000	-3,000
	54745	UNIFORMS	6,491	12,904	15,000	22,000	18,000	-3,000
	54755	TRAFFIC CONTROL PRODUCTS	59,484	51,915	56,200	56,200	56,200	, C
	55055	COMPUTER EQUIPMENT	0	0	1,379	1,379	1,379	C
	55145	EQUIPMENT RENTAL/LEASE	117,581	128,132	150,600	150,600	150,600	0

# FY 2024-2025 PROPOSED GENERAL FUND BUDGETROADWAY MAINTENANCEAPPROPRIATION SUPPLEMENT

							FY 2025	
					FY 2024	FY 2025	Mayor	FY25 Mayor
			FY 2022	FY 2023	Modified	Requested	Proposed	Prop. Vs FY24
Org#	Object#	Object Description	Actuals	Actuals	Budget	Budget	Budget	Mod. Budget
	55155	OFFICE EQUIPMENT RENTAL/LEAS	3,740	5,947	6,485	6,485	6,485	0
	55160	PHOTOGRAPHIC EQUIPMENT	0	1,000	1,000	1,000	1,000	0
	55175	PUBLIC SAFETY EQUIPMENT	218	123	250	250	250	0
	55190	ROADWAY EQUIPMENT	155,000	98,824	95,000	95,000	90,000	5,000
04	OPERATIONAL	- EXPENSES	763,529	599,607	800,018	811,018	800,518	-500
	56055	COMPUTER SERVICES	0	0	1,250	1,250	1,250	0
	56060	CONSTRUCTION SERVICES	0	0	800	800	800	0
	56125	LANDSCAPING SERVICES	36,765	5,000	6,000	56,000	15,000	-9,000
	56140	LAUNDRY SERVICES	16,405	12,780	13,000	13,000	13,000	0
	56170	OTHER MAINTENANCE & REPAIR S	13,045	5,973	10,000	10,000	10,000	0
	56175	OFFICE EQUIPMENT MAINT SRVCS	192	821	875	875	875	0
	56180	OTHER SERVICES	263,951	232,026	325,000	325,000	325,000	0
	56185	PUBLIC FACILITIES SERVICES	46,780	37,619	90,000	90,000	90,000	0
	56205	PUBLIC SAFETY SERVICES	0	0	1,295	1,295	1,295	0
	56220	ROADWAY SERVICES	2,295	0	3,500	3,500	3,500	0
	56225	SECURITY SERVICES	3,915	3,235	4,000	4,000	4,000	0
05	SPECIAL SERVI	CES	383,347	297,455	455,720	505,720	464,720	-9,000
01320	ROADWAY M	ANAGEMENT	5,433,940	5,126,962	5,116,308	4,916,610	4,714,294	402,014

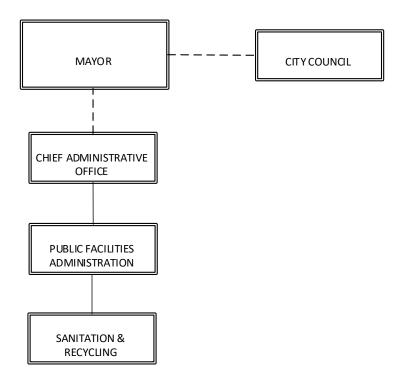
This page left blank intentionally.

## MISSION STATEMENT

Sanitation Division provides weekly curbside collection of all general household solid waste in the City in compliance with all applicable City, State and Federal health, environmental and safety regulations.

The Recycling Division removes recyclable materials from the solid waste stream through collection and transportation to a regional intermediate processing center as prescribed by City ordinance. Recycling provides bi-weekly curbside household recycling collection of glass, metal food containers, newspapers, HDPE & PETE plastics while also providing recycling of tires, white metal goods and batteries through the Transfer Station. In addition, Recycling removes and processes leaves and tree trimmings for composting and use in City landscaping projects. All services are provided with strict adherence to all applicable Environmental Protection Agency & Department of Environmental Protection regulations.

The Sanitation/Recycling Division accomplishes these tasks with 31 total full-time positions: one manager, one foreman, 2 supervisors and 27 maintainers. There are 12 daily sanitation routes and 4 daily recycling routes, with each route performed by a crew of two.



# FY 2024-2025 PROPOSED GENERAL FUND BUDGETSANITATION / RECYCLINGBUDGET DETAIL

		Luis Bu	ırgos				
		Mana	ger				
REVEN	UE SUMMARY						
Org#	<b>Object Description</b>			FY 2024		FY 2025	FY25 Mayor
		FY 2022	FY 2023	Modified	FY 2025	Mayor	Prop. Vs FY24
		Actuals	Actuals	Budget	Requested	Proposed	Mod. Budget
01325 SANIT	ATION & RECYCLING						
41285	PF ENFORCEMENT FINES	0	0	1,000	1,000	1,000	0
41406	CURBSIDE ADVERTISING	1,603	2,310	1,500	1,500	1,500	0
01325 SANIT	ATION & RECYCLING	1,603	2,310	2,500	2,500	2,500	0

#### APPROPRIATION SUMMARY

Org#	<b>Object Description</b>					FY 2025	
				FY 2024	FY 2025	Mayor	FY25 Mayor
		FY 2022	FY 2023	Modified	Requested	Proposed	Prop. Vs FY24
		Actuals	Actuals	Budget	Budget	Budget	Mod. Budget
01325 SANIT	ATION & RECYCLING						
01	PERSONNEL SERVICES	1,500,140	1,796,664	1,956,935	2,195,012	1,972,707	-15,772
02	OTHER PERSONNEL SERV	589,033	724,082	349,682	341,417	341,417	8,265
03	FRINGE BENEFITS	1,015,324	1,179,798	1,203,747	1,174,183	1,129,601	74,146
04	OPERATIONAL EXPENSES	3,169,047	3,498,168	3,678,610	4,243,048	4,201,268	-522,658
05	SPECIAL SERVICES	448,809	577,597	691,367	735,285	716,885	-25,518
		6,722,354	7,776,309	7,880,341	8,688,945	8,361,878	-481,537

#### PERSONNEL SUMMARY

							FY24	FY25	FY25 Mayor	FY25 Mayor
		FY24	FY25				Modified	Requested	Proposed	Prop. Vs FY24
Org Code	Title	Budget	Budget	VAC.	NEW	UNF.	Budget	Budget	Budget	Mod. Budget
	SANITATION SUPERVISOR	2.00	2.00	0.00	0.00	0.00	143,933	144,292	144,292	-359
	SUPERVISOR OF DISTRICT OPERATI	1.00	1.00	0.00	0.00	0.00	92,158	92,617	92,617	-459
	PUBLIC WORKS FOREMAN II	1.00	1.00	0.00	0.00	0.00	70,075	70,427	70,427	-352
01325000	MAINTAINER III	27.00	27.00	0.00	0.00	0.00	1,650,769	1,887,676	1,665,371	-14,602
SANITATION AND RECYCLING		31.00	31.00	0.00	0.00	0.00	1,956,935	2,195,012	1,972,707	-15,772

SANITATION / RECYCLING PROGRAM HIGHLIGHT							
	ACTUAL	ACTUAL	ACTUAL	ACTUAL	6 MONTH	ESTIMATED	ESTIMATED
SERVICE INDICATORS	2019-2020	2020-2021	2021-2022	2022-2023	2023-2024	2023-2024	2024-2025
SANITATION							
Residential Refuse Collection Accounts	40,344	40,344	44,044	44,044	44,044	44,044	44,044
Non-residential Refuse Collection Accounts (add schools fy13-fy17)	0	0	0	0	0	0	0
Curbside Pickup (estimated) Backdoor / Other	33,300 7,044	33,300 7,044	37,000 7,044	37,000 7,044	37,000 7,044	·	37,000 7,044
Refuse Collection Accounts by contract	0	0	0	0	0	0	0
Pickups per week	1	1	1	1	1	1	1
Average collection per vehicle (cubic yards)	25	25	25	25	25	25	25
Staff per truck	2	2	2	2	2	2	2
# of accounts per hour of collection	150	150	150	150	150	150	150
Tons residential routes	39,580	42,606	42,779	40,551	20,842	42,000	42,800
Tons residential/municipal through T Station	14,402	14,105	13,790	11,033	5,665	12,000	13,500
Tons Total Residential Refuse	53,982	56,711	56,569	51,584	26,507	54,000	56,300
Tons Commercial Refuse	562	737	703	952	499	1000	1000
Tons Total Refuse	54,544	57,448	57,272	52,536	27,006	55,000	55,000
Tipping fee per ton (Residential / Commercial)	\$63.58	\$64.79	\$65.75	\$68.03	\$70.49	\$85.25	\$90.37
Total Tip Fees Paid	\$3,467,908	\$3,722,020	\$3,765,624	\$3,573,973	\$1,903,563	\$4,133,250	\$4,970,075
YARD WASTE COLLECTION							
Accounts	33,000	33,000	37,000	37,000	37,000	37,000	37,000
Leaves Loose Collection, Tons	0	0	0	0	0	0	0
Leaves Brown Bag, Tons	1802	1455	1312	656	439	1250	1350
Leaves Transfer Station, Tons	1258	1049	890	938	531	1050	1150
Leaves Total Tons	3,060	2,504	2,202	1,594	970	2,300	2,500
Yard Waste / Brush Curbside and T Station	2,385	1,976	1,381	1,368	810	1,650	1,800
Leaves and Yard Waste Total Tons	5,445	4,480	3,583	2,962	1,780	3,950	4,300
Leaves and Yard waste Tons Composted	5,445	4,480	3,583	2,962	1,780	3,950	4,300
SATISFACTION INFORMATION ap	prox 7000 pic	kups per day	total				
Complaints refuse: missed, wrong day, contaminated, etc	4440	4900	2700	2450	1200	2400	2400

#### FY 2024 - 2025 SHORT TERM GOALS (Achieving in 1 year or less):

- Continue to dispose of municipal solid waste in the most cost-effective and environmentallyresponsible manner possible, while working with elected officials in developing policies to reduce recycling costs, reduce solid waste tonnages and still avoid increased costs overall. (MG3, MG6)
- 2. Reduce number of open routes by adding to roster of Maintainer III's, thereby reducing wear on workers, reducing lost time, and increasing available drivers for snow events while also returning Roadway workers back to Roadway for that division's core functions. (MG3)
- 3. Install new signage at condos for dumpster rules. (MG3)
- 4. Update condo management contacts.

#### FY 2024 - 2025 MEDIUM-TERM GOALS (Achieving within 1-5 years):

- 1. Re-evaluate all refuse routes to ensure balance required by collective bargaining agreement (maximum 12 tons per route) while also reducing number of daily refuse routes from twelve to eleven. (MG1)
- 2. Re-examine condo pickup schedules, deployment of dumpsters and rollout carts to improve recycling participation at condos. (MG1)
- 3. Continue to add front loader dumpsters in areas where they can be utilized, including condos, to help improve efficiency. (MG1)

#### FY 2024 - 2025 LONG-TERM GOALS (Achieving in greater than 5 years):

- 1. Implement educational campaign to raise awareness among residents about proper recycling practices, separating plastic bags and food waste from recycling and into refuse, utilizing flyers, signage, and other communication, in order to reduce very high cost of contaminated recycling. (MG3)
- 2. Explore possibility of a composting initiative at the Transfer Station, to offer that as a voluntary alternative for disposal of food waste. (MG1, MG3)

#### FY 2023 – 2024 SHORT TERM GOALS STATUS UPDATE:

- 1. Continue to dispose of municipal solid waste in the most cost-effective and environmentallyresponsible manner possible. *Meeting goal. As many municipalities in greater Hartford struggle to identify alternatives to the closing Materials Innovation and Recycling Authority (MIRA), the City's continued participation in the Greater Bridgeport Regional Solid Waste Interlocal Committee has been cost-effective and environmentally beneficial. That relationship also helped provide for capital re-investment which sustains the local trash-to-energy plant.*
- 2. Reduce number of daily open routes by adding to roster of Maintainer III's, thereby reducing wear on workers, reducing lost time and increasing available drivers for snow events while also then returning Roadway workers back to Roadway for that division's core functions (illegal dumping, sweeping and madvacs, potholes and patching /street remediations, blight cleanups, etc). Not meeting goal. Twelve daily sanitation routes and four daily recycling routes require 32 Maintainer III's to perform. Instead we have 27. This results in an average of at least 2-3 open routes every day before accommodating other absences for sick, personal, vacation, or other, which then means replacements are drawn heavily from Roadway thereby diminishing that division's capacity to perform its core functions.
- 3. Continue safety training to sustain progress in prevention of work-related injuries and reduce open routes and related overtime, the number and expense of Workers' Compensation Claims, equipment damage due to improper operation, and absenteeism due to injury. Safety training

will include bending/lifting techniques, defensive driving, safe entrance/exit from vehicles and equipment, proper use of rollout carts and automated lifters, lock-out/tag-out training, blood-borne pathogen training. *Meeting goal. Ongoing. Completed lockout-tagout, fire extinguisher, lifting and bending, and defensive driving for snow plowing trainings.* 

4. Work with administration and Council to implement a program where residents can buy replacement or additional rollout carts directly from the City. *Meeting goal, efforts ongoing. Currently working toward rewriting ordinances to establish process for residents to acquire additional toters. Meanwhile the department has implemented a cost-effective way of tracking, identifying, and recovering lost, misplaced, and stolen toters by inscribing addresses on outgoing toters, a less expensive method than chip installations.* 

#### FY 2023 – 2024 MEDIUM-TERM GOALS STATUS UPDATE:

- 5. Install new signage at condos for dumpster rules. *Meeting goal. New signs will be digitally accessible via QR codes. Working on QR code with In-plant Printing. Awaiting approval from IT on email address and QR code. Once ticket is supplied to In-plant Printing and the shop delivers, department can proceed with installation.*
- 6. Update condo management contacts. *Ongoing. Constantly updating contacts of management of each condo. Difficult to maintain 100% accuracy because of continuous change in condo management personnel.*
- 7. Implement a more detailed rollout cart tracking system to provide date delivered, address and serial numbers. *Meeting goal. Department is inscribing addresses on the carts and entering serial numbers into master delivery workbook as they go out.*
- 8. Re-evaluate all refuse routes to ensure balance required by collective bargaining agreement (maximum 12 tons per route) while also reducing number of daily refuse routes from twelve to eleven. Not meeting goal. Reevaluation completed, but findings indicate that with the increase of residents in the city it is best to maintain 12 routes and a standard/average of 12 tons per route. Also tonnages have gone up since pandemic hit, receding slightly since but not to the point where eliminating a route is practical again.

## FY 2023 – 2024 LONG-TERM GOALS STATUS UPDATE:

1. Continue to replace rollout carts gradually throughout City under General Fund to avoid capitalizing large expense all at once. *Meeting goal, gradually. Over past several years, have distributed approximately 6000 replacement rollout carts.* 

#### FY 2023 – 2024 ADDITIONAL TARGETED ACCOMPLISHMENTS:

- 1. Continued to perform twelve sanitation routes and four recycling routes daily despite shortness in staff, and Covid restrictions.
- 2. Sanitation and Recycling continue to be among leaders in Public Facilities for fewest injury claims and lowest workers' comp lost time. Admirable accomplishment considering department history, illustrating effectiveness of accident investigations, shop-talk discussions, and zero tolerance approach.

SANTATION / RECTCE		ROOKAWI IIIOIILIOIIIS	
Goals	Original target percentage (%) of goals to be completed July - June (2023- 2024).	Actual or Estimated percentage (%) of goals achieved July-June (2023- 2024).	Reason for shortfall/success.
FY 2023-2024 Short-Term Goals (Less than 1 year).			
ST Goal #1	100%	100%	Continued participation in Interlocal effective and environmentally sound.
ST Goal#2	100%	0%	Need five additional Maintainer III positions to provide two workers per route as required by Collective Bargaining Agreement.
ST Goal#3	100%	75%	Pending bloodborne pathogen training.
FY 2023-2024 Medium-Term Goals (1-5 Years).			
MT Goal#1	100	75	Signs being developed.
MT Goal#2	80	80	Condo management changes, but efforts ongoing.
MT Goal#3	100%	100%	Inscribing info onto carts as distributed.
MT Goal#4	30%	0%	Effort suspended; tonnages up.
FY 2023-2024 Long-Term Goals (Greater than 5 years).			
LT Goal#1	20%	20%	Replacing carts multi-year process.

F	Y 2024-2025 PROPOSED (	GENERAL FUND BUDGET
SANITATION	/ RECYCLING	PROGRAM HIGHLIGHTS

SANITATION / RECTCLING PROGRAM HIGHLIGHT							.101113
	ACTUAL	ACTUAL	ACTUAL	ACTUAL	6 MONTH	ESTIMATED	ESTIMATED
SERVICE INDICATORS	2019-2020	2020-2021	2021-2022	2022-2023	2023-2024	2023-2024	2024-2025
RECYCLING SERVICES							
Residential Accounts, curbside	33,000	35,000	37,000	37,000	37,000	37,000	37,000
(est)	55,000	55,000	57,000	57,000	57,000	57,000	57,000
Residential Accounts,	7,044	7,044	7,044	7,044	7,044	7,044	7,044
condominium routes	7,044	7,044	7,044	7,044	7,044	7,044	7,044
Total Accounts (est)	40,344	40,344	44,000	44,044	44,044	44,044	44,044
Bins collected, curbside monthly	50,000	53,000	53,000	53,000	53,000	53,000	53,000
average	50,000	55,000	55,000	55,000	55,000	55,555	55,000
Tons Residential, curbside, per	4,899	7,273	7,091	6,677	3,588	7,100	7,100
year	-						
Tons Total Residential	4,899	7,273	7,091	6,677	3,588	7,100	7,100
Tons recycled as % of total tons	11.0%	14.6%	14.2%	14.1%	14.7%	14.5%	14.2%
curbside only	224	240	200	225 20	460.45	220	240
Tons Cardboard	334	348	290	325.28	160.45	330	340
Tons Commingled	43	22 1 272	66 1 1 2 4	1 522	017	1 000	1 600
Tons Scrap Metal Tons Total residential and other	1,514	1,373	1,124	1,532	917	1,800	1,600
non-yard waste	6,790	9,016	8,571	8,534	4,665	9,230	9,040
Tons Recycled as % of Total Tons							
all non-yard waste	11%	14%	13%	14%	15%	14%	14%
Tons Total Yard Waste Composted (from above)	5,445	4,480	3,583	2,962	1,780	3,950	4,300
Tons Electronic Waste	179	89	29	77	22	60	100
Tons Tires	235	312	49 loads*	52 loads	26 loads	52 loads	52 loads
Tons Recycled Total ALL Types	12,649	13,897	12,183	11,573	6,467	13,240	13,440
Above Combined							
Tons Recycled as % of Total Tons ALL Types Above	19%	19%	18%	18%	19%	19%	20%
/1							
Tons Total Recycling Delivered to IPC/SWEROC/Winters Bros/Oak	6,536	7,273	7,091	6,677	3,588	7,100	7,100
Ridge	0,550	1,215	7,091	0,077	5,500	7,100	7,100
-							
Tons Recycled (SWEROC/GBRIC) as							
% of Total Tons (MSW+Recycling)	11%	11%	11%	11%	12%	11%	11%
delivered to Trash-energy-plant							
and Oak Ridge							
SATISFACTION INFORMATION app							
Complaints missed pickup,	000	000	050	700	200	700	790
wrong day, contaminated, etc	900	980	850	780	390	780	780
*A load is one 40-yd container.							

Recycling FY 2024 – 2025 SHORT TERM GOALS (Achieving in 1 year or Less):

1. Work with elected officials to develop policies to reduce recycling costs while also reducing solid waste tonnages and avoiding increased costs overall. (MG6, MG7)

#### Recycling FY 2024 – 2025 MEDIUM-TERM GOALS (Achieving within 1-5 years):

1. Re-examine condo pickup schedules, deployment of dumpsters and rollout carts to improve recycling participation at condos, continue to drive up tonnages and reduce complaints. (MG3)

#### Recycling FY 2024 - 2025 LONG-TERM GOALS (Achieving in greater than 5 years):

- 1. Continue to implement detailed rollout cart tracking system to provide date delivered, address and serial number. (MG3)
- 2. Work with administration and Council to implement program where residents can buy replacement or additional rollout carts directly from the City. (MG3)

#### Recycling FY 2023 – 2024 SHORT TERM GOALS STATUS UPDATE:

1. Work with elected officials to develop policies to reduce recycling costs while also reducing solid waste tonnages and avoiding increased costs overall. MG4. Goal may be unattainable as it is a problem beyond the control of local officials or departments. Global markets have reduced the value of many commodities below zero. What had been a revenue to the City of approximately \$129,000 shifted to an expense of approximately \$535,000 for FY21 and has remained at or above that level since. Just as rates were improving in FY22, they skyrocketed up to the highest levels ever – more than \$99/ton where they remained for most of FY23, continuing at near-record levels for FY24, resulting in the biggest budget ever in FY24. If the City were allowed to treat some recyclables as solid waste until the market returns, that would help our expenses. But that would violate statutes, and changing those statutes is a non-starter with CT DEEP. Have met with municipal leaders from towns participating in interlocal group and resolved that no proposal that would reduce recycling costs for the towns would be supported at the state agency level.

#### Recycling FY 2023 – 2024 MEDIUM-TERM GOALS STATUS UPDATE:

1. Re-examine condo pickup schedules, deployment of dumpsters and rollout carts to improve recycling participation at condos, continue to drive up tonnages and reduce complaints. *Meeting goal; ongoing effort. Identifying problem areas, improving contacts and communication. Replacing dumpsters as available funding allows.* 

#### Recycling FY 2023 – 2024 LONG-TERM GOALS STATUS UPDATE:

- 1. Implement a detailed rollout cart tracking system to provide date delivered, address, serial number. *Meeting goal. All carts have owner's info inscribed when distributed and entered into system.*
- 2. Work with administration and Council to implement program where residents can buy replacement or additional rollout carts directly from the City. *Ongoing. Department requires residents reporting stolen carts to file Police report to get new one. This has created extra burden on Police, and they are helping to prepare a proposal for suggested solutions.*

#### FY 2023 – 2024 ADDITIONAL TARGETED ACCOMPLISHMENTS:

- 1. Working with CT DEEP and State legislature in pursuit of extended responsibility for packaging for consumer goods and tires, a system where commercial generators of packaging share in its costs downstream: Legislation re tires passed spring 2023; working on implementation.
- 2. To fight contamination of Recycling which drives up expense, have applied two sets of stickers directly onto every rollout cart showing what is accepted and what is not, as well as NO PLASTIC BAGS stickers, which is very important. Direct mailer sent out spring 2023 as well.

# 3. Implementing pilot glass separation area at Transfer Station to provide for voluntary glass separation.

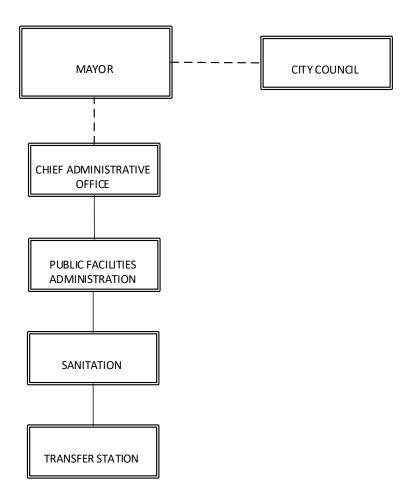
Goals	Original target percentage (%) of goals to be completed July - June	Actual or Estimated percentage (%) of goals achieved July-June (2023-	Reason for shortfall/success.		
	(2023-2024).	2024).			
FY 2023-2024 Short-Term					
Goals (Less than 1 year).					
ST Goal#1	25%	0%	Recycling tonnages up, but expenses way up.		
FY 2023-2024 Medium-Term					
Goals (1-5 Years).					
MT Goal#1	50%	50%	Ongoing effort.		
FY 2023-2024 Long-Term Goals (Greater than 5 years).					
Goal #1	50%	50%	All new issues included.		
Goal#2	20%	20%	Policy developing.		

# FY 2024-2025 PROPOSED GENERAL FUND BUDGETSANITATION / RECYCLINGAPPROPRIATION SUPPLEMENT

			EV 2022	EV 2022	FY 2024	FY 2025	FY 2025 Mayor	
Org#	Object#	Object Description	FY 2022 Actuals	FY 2023 Actuals	Modified Budget	Requested Budget	•	Prop. Vs FY24 Mod. Budget
	SANITATION 8							
01010	51000	FULL TIME EARNED PAY	1,500,140	1,796,664	1,956,935	2,195,012	1,972,707	-15,772
01	PERSONNEL SI		1,500,140	1,796,664	1,956,935	2,195,012	1,972,707	
	51102	ACTING PAY	0	1,289	0	0	0	
	51104	TEMPORARY ACTING 2X OVERTI	0	128	0	0	0	0
	51106	REGULAR STRAIGHT OVERTIME	314,657	427,689	108,000	108,000	108,000	0
	51108	REGULAR 1.5 OVERTIME PAY	71,761	190,131	75,000	75,000	75,000	
	51116	HOLIDAY 2X OVERTIME PAY	157,291	55,385	135,000	135,000	135,000	0
	51122	SHIFT 2 - 1.5X OVERTIME	1,000	2,410	0	100,000	0	
	51122	SHIFT 3 - 1.5X OVERTIME	4,197	5,652	0	0	0	
	51120	TEMP SHIFT 3 DIFFERENTIAL	11,138	10,402	13,000	13,000	13,000	0
	51130	NORMAL STNDRD SHIFT DIFFER	2,401	2,769	2,392	2,392	2,392	
	51138	LONGEVITY PAY	18,608	19,325	16,290	8,025	8,025	8,265
	51140	UNUSED VACATION TIME PAYOU	7,981	8,901	10,250	0,025	0,025	
02	OTHER PERSO		589,033	724,082	349,682	341,417	341,417	8,265
02	52360	MEDICARE	27,118	33,985	25,320	28,601	25,376	
	52385	SOCIAL SECURITY	27,118					
				60 540-208	8,547	8,547	8,547	
	52504	MERF PENSION EMPLOYER CONT	390,731	540,308	500,408	449,198	407,841	
	52917	HEALTH INSURANCE CITY SHARE	597,475	605,445	669,472	687,837	687,837	
03	FRINGE BENEF		1,015,324	1,179,798	1,203,747	1,174,183	1,129,601	74,146
	53610	TRAINING SERVICES	0	0	1,800	1,800	1,800	
	53735	COMMERCIAL TIPPING FEE	47,710	63,856	68,000	87,308	87,308	-19,308
	53745	MUNICIPAL TIPPING FEES	2,770,074	2,998,219	3,196,650	3,741,780	3,700,000	
	54545	CLEANING SUPPLIES	14,642	0	360	360	360	
	54560	COMMUNICATION SUPPLIES	0	0	100	100	100	0
	54610	DIESEL	30,738	0	0	0	0	0
	54640	HARDWARE/TOOLS	186,486	147,910	150,000	150,000	150,000	0
	54675	OFFICE SUPPLIES	460	720	746	746	746	0
	54735	ROADWAY SUPPLIES	32,380	118,135	112,500	113,500	113,500	-1,000
	54745	UNIFORMS	4,988	30,175	28,194	27,194	27,194	1,000
	54775	RECYCLING SUPPLIES	23,000	23,000	23,000	23,000	23,000	0
	55145	EQUIPMENT RENTAL/LEASE	52,669	83,000	91,200	91,200	91,200	0
	55175	PUBLIC SAFETY EQUIPMENT	0	100	160	160	160	0
	55190	ROADWAY EQUIPMENT	5,900	33,053	5,900	5,900	5,900	0
04	OPERATIONAL	EXPENSES	3,169,047	3,498,168	3,678,610	4,243,048	4,201,268	-522,658
	56060	CONSTRUCTION SERVICES	0	0	555	555	555	0
	56125	LANDSCAPING SERVICES	79,269	5,000	5,000	5,000	5,000	0
	56140	LAUNDRY SERVICES	11,493	7,682	13,000	13,000	13,000	0
	56170	OTHER MAINTENANCE & REPAIR S	68	0	700	700	700	0
	56175	OFFICE EQUIPMENT MAINT SRVCS	0	0	250	250	250	0
	56210	RECYCLING SERVICES	292,816	499,671	604,462	618,380	618,380	-13,918
	56215	REFUSE SERVICES	0	2,400	0	0	0	
	56220	ROADWAY SERVICES	2,000	0	2,000	2,000	2,000	0
	59005	VEHICLE MAINTENANCE SERVICES	62,592	59,448	63,400	93,400	75,000	
	59015	PRINTING SERVICES	572	3,396	2,000	2,000	2,000	
05	SPECIAL SERVI		448,809	577,597	691,367	735,285	716,885	
		& RECYCLING	6,722,354	7,776,309		8,688,945		

#### MISSION STATEMENT

The Transfer Station is owned and operated by the City of Bridgeport to provide for its residents and permitted small businesses safe, environmentally responsible access to refuse disposal and recycling services. The City provides management of the site, a Weigh Master, and all personnel and equipment.



#### FY 2024-2025 PROPOSED GENERAL FUND BUDGET TRANSFER STATION BUDGET DETAIL

#### Luis Burgos

Manager

#### **REVENUE SUMMARY**

Not Applicable

#### APPROPRIATION SUMMARY

Org#	<b>Object Description</b>					FY 2025	
				FY 2024	FY 2025	Mayor	FY25 Mayor
		FY 2022	FY 2023	Modified	Requested	Proposed	Prop. Vs FY24
		Actuals	Actuals	Budget	Budget	Budget	Mod. Budget
01330 TRANS	SFER STATIONS						
01	PERSONNEL SERVICES	236,615	271,826	261,675	252,223	252,223	9,452
02	OTHER PERSONNEL SERV	51,953	78,241	24,320	24,320	24,320	0
03	FRINGE BENEFITS	144,219	133,677	175,465	81,399	81,904	93,561
04	OPERATIONAL EXPENSES	72,050	64,052	241,566	241,566	241,566	0
05	SPECIAL SERVICES	1,134,925	1,129,260	1,291,233	1,402,203	1,352,203	-60,970
		1,639,760	1,677,055	1,994,259	2,001,711	1,952,216	42,043

#### PERSONNEL SUMMARY

							FY24	FY25	FY25 Mayor	FY25 Mayor
		FY24	FY25				Modified	Requested	Proposed	Prop. Vs FY24
Org Code	Title	Budget	Budget	VAC.	NEW	UNF.	Budget	Budget	Budget	Mod. Budget
	MAINTAINER I (GRADE II)	2.00	2.00	0.00	0.00	0.00	81,258	77,196	77,196	4,062
	MAINTAINER III	1.00	1.00	1.00	0.00	0.00	56,295	56,295	56,295	0
01330000	MAINTAINER V	2.00	2.00	0.00	0.00	0.00	124,122	118,732	118,732	5,390
TRANSFER	STATION	5.00	5.00	1.00	0.00	0.00	261,675	252,223	252,223	9,452

#### FY 2024-2025 PROPOSED GENERAL FUND BUDGET TRANSFER STATION PROGRAM HIGHLIGHTS

					0 010111		
	ACTUAL	ACTUAL	ACTUAL	ACTUAL	6 MONTH	estimated	ESTIMATED
SERVICE INDICATORS	2019-2020	2020-2021	2021-2022	2022-2023	2023-2024	2023-2024	2024-2025
TRANSFER STATION							
Tons Residential / Municipal	14,403	14,105	13,790	11,033	5,665	12,000	13,800
Tipping fee per ton Residential	\$63.58	\$64.79	\$65.75	\$68.03	\$70.49	\$85.25	\$90.37
Tons Commercial	562	737	703	952	499	1,000	990
Tipping fee per ton Commercial	\$63.58	\$64.79	\$65.75	\$68.03	\$70.49	\$85.25	\$90.37

#### FY 2024 - 2025 SHORT TERM GOALS (To be achieved within one (1) year or less):

- 1. Reduce cost to the city for disposing of illegally dumped tires by working with the State to implement the new extended responsibility legislation. (MG3, MG7)
- 2. Maintain optimal day-to-day operations by adhering to transfer station load regulations and ensuring that daily tonnage is not exceeded. (MG6)
- 3. Ensure the safety of City employees and residents by working to make all aspects of the Transfer Station comply with all applicable state and federal safety regulations. (MG3, MG6)
- 4. Update existing signage to better inform residents when entering facility, as well as to help residents locate the facility from Boston and Asylum Street. (MG1)
- 5. Replace old gates to improve reliability and energy efficiency. (MG1, MG6)

#### FY 2024 – 2025 MEDIUM-TERM GOALS (To be achieved within 1-5 years):

- 1. Work with City Council to revise rules, policies, Ordinances to improve control over access to Transfer Station, including better identification of businesses, and applying charges more accurately to prevent true residential users from in-effect subsidizing businesses, demanding to be treated as residents, reducing costs and enhancing revenues. (MG1, MG2)
- 2. Computerize records to help identify frequency of haulers and charge businesses as such. (MG1)
- 3. Upgrade security to limit damage to equipment and stolen property. (MG3)
- 4. Increase information for the community through citywide outreach on proper disposal of solid waste and recycling using social media and City webpage. (MG3)
- 5. Explore possibility of initiating voluntary composting of food waste at the Transfer Station. (MG3)

#### FY 2024 - 2025 LONG-TERM GOALS (To be achieved in greater than 5 years):

1. Improve verification of city residence for access to Transfer Station, thereby reducing expensive tonnage/tip fee and improving accounting for tons delivered to disposal/burn plant, while also charging commercial haulers as such. (MG1, MG6, MG7)

#### FY 2023 – 2024 SHORT TERM GOALS STATUS UPDATE:

1. Get attention focused on huge volume of tires being disposed illegally. Commercial entities must be involved. City has been disposing of one 40-yd container per week on average. That's approximately 400 tires per week. FY21 cost more than \$82,000 in disposal fees alone. FY22 brought a lower rate by going to a different vendor but disposed of 49 loads. FY23 continued at approx. one 40 yd container-load per week, adding to approximately \$80,000. *Meeting goal. The department worked with key State legislators, gaining passage during 2023 legislative session of extended responsibility bill. Now working on the implementation of that legislation. Additionally, the City holds anti-blight meetings with multiple departments, including the set of the set o* 

FY 2024-2025 PROPOSED GENERAL FUND BUDGET

#### TRANSFER STATION

PROGRAM HIGHLIGHTS


Police, to collectively combat and enforce measures against illegal dumping. Efforts are ongoing and never-ending.

- 2. Continue to save the City more than \$300,000 per year by operating the Transfer Station in-house, avoiding the cost of an outside operator. *Meeting Goal. Transfer Station operations taken in-house Aug 1, 2016. FY19 would have been third year of private vendor operator contract had City not taken over and would have cost \$835,000 per year. The proposed contract called for increases each year of \$100,000 so FY20 likely would have been a cost of \$935,000, FY21 over \$1.035M, FY22 \$1.135M, and FY23 \$1.235M. Instead, City continues to operate Transfer Station in-house, saving well over the original \$300,000 per year.*
- 3. Install covers for 40yd containers to limit run off and secure loads. *Meeting goal. Installed several covers and are using tarps to cover the rest in the interim.*
- 4. Complete update of existing signage to inform residents when entering facility and add new signage on Boston and Asylum St that will identify where facility is located. *Ongoing. Currently procuring quotes for new signs.*
- 5. Replace overhead doors with new ones that will be more reliable and energy efficient. *Overhead doors repaired.*
- 6. Replace retaining wall in pit. *Wall rebuilt, structurally reinforced.*

#### FY 2023 – 2024 MEDIUM TERM GOALS STATUS UPDATE:

- 1. Work with City Council to revise rules, policies, Ordinances to improve control over access to Transfer Station, including better identification of businesses, and applying charges more accurately so that true residential users stop subsidizing businesses demanding to be treated as residents, reducing costs and enhancing revenues. *Ongoing. Discussions initiated with Council members, but nothing settled yet. Multi-year project involving other City departments, Administration and Council, as new policies need to be developed to improve verification and access to Transfer Station so that commercial entities representing as residents are identified and charged accordingly.*
- 2. Computerize records to help identify frequency of haulers and charge businesses as such. *Ongoing, part of process above, involving changes to policies and ordinances.*
- 3. Upgrade security to limit damage to equipment and stolen property. **Ongoing. Security** *improvements for transfer station included in citywide security upgrades.*
- 4. Increase information for the community through citywide outreach on proper disposal of solid waste and recycling using social media and City webpage. *Ongoing. Social media and webpage being used, but also stickers on all receptacles.*
- 5. Upgrade existing equipment to excavator with clam to improve speed and efficiency when loading trailer. *Goal re-evaluated. Based on demo performed with excavator, determined the equipment did not fit the needs of the operation. Another loader was purchased in place of the excavator.*

#### FY 2024-2025 PROPOSED GENERAL FUND BUDGET TRANSFER STATION PROGRAM HIGHLIGHTS





#### FY 2023 – 2024 LONG TERM GOALS STATUS UPDATE:

1. Improve verification of city residence for access to Transfer Station, thereby reducing expensive tonnage/tip fee and improving accounting for tons delivered to disposal/burn plant, while also charging commercial haulers as such.

Partially meeting goal. Currently assessing the most cost effective and efficient means of identifying City residents and allocating charges. New ordinances likely needed. Administration, City Attorney and Council necessary for developing new policy which will have effect of charging some tons not being charged now.

#### FY 2023 - 2024 ADDITIONAL TARGETED ACCOMPLISHMENTS:

- 1. Added an express lane to the site to expedite the entry and exit process for residents, helping residents to spend less time in line.
- 2. Safety improvements identified, to be performed Spring 2024.
- 3. Achieved reduction in tonnage through better management of scale.

#### FY 2024-2025 PROPOSED GENERAL FUND BUDGET

#### TRANSFER STATION

#### PROGRAM HIGHLIGHTS

4. Leased a new weight loader to increase efficiency in daily operations.

Goals FY 2023-2024 Short-Term (ST) Goals (Less than 1 year).	Original target percentage (%) of goals to be completed July - June (2023- 2024).	Actual or Estimated percentage (%) of goals achieved July-June (2023- 2024).	Reason for shortfall/success.
ST#1	100%	75%	Anti-blight task force has been effective in helping to reduce illegal dumping.
ST#2	100%	100%	Goal met. Operations in-house and are much cheaper.
ST#3	100%	65%	Some covers that have been installed have sustained damage and may need to be replaced.
ST#4	50%	25%	Ongoing. Procuring quotes for new signs
ST#5	100%	50%	Repaired.
ST#6	100%	100%	Pit wall replaced.
FY 2023-2024 Medium-Term (MT) Goals (1-5 Years).			
MT#1	30%	30%	Discussion ongoing with Council
MT#2	30%	30%	Developing policy and ordinance changes.
MT#3	100%	50%	Sec upgrades underway.
MT#4	50%	50%	Information continues to be issued to residents.
MT#5	100%	100%	Purchased another loader in place of excavator.
FY 2023-2024 Long-Term (LT)			
Goals (Greater than 5 years).	25%	250/	
LT#1	25%	25%	Developing system, identifying appropriate vendor.

# FY 2024-2025 PROPOSED GENERAL FUND BUDGETTRANSFER STATIONAPPROPRIATION SUPPLEMENT

#### APPROPRIATION SUPPLEMENT

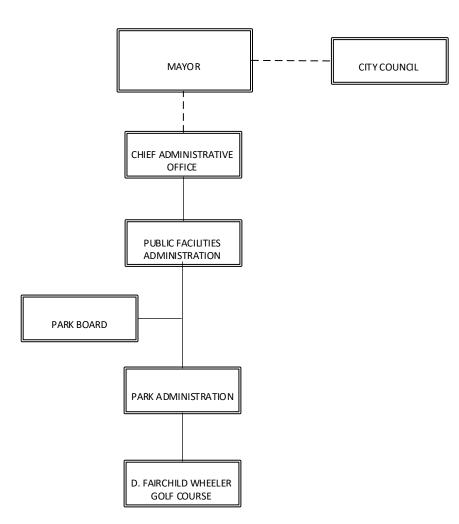
							FY 2025	
					FY 2024	FY 2025	Mayor	FY25 Mayor
			FY 2022	FY 2023	Modified	Requested	Proposed	Prop. Vs FY24
Org#	Object	# Object Description	Actuals	Actuals	Budget	Budget	Budget	Mod. Budget
01330	TRANSFER ST	ATIONS						
	51000	FULL TIME EARNED PAY	236,615	271,826	261,675	252,223	252,223	9,452
01	PERSONNEL S	ERVICES	236,615	271,826	261,675	252,223	252,223	9,452
	51106	REGULAR STRAIGHT OVERTIME	1,008	9,831	200	200	200	C
	51108	<b>REGULAR 1.5 OVERTIME PAY</b>	29,996	37,575	21,000	21,000	21,000	C
	51116	HOLIDAY 2X OVERTIME PAY	2,948	3,874	2,000	2,000	2,000	C
	51122	SHIFT 2 - 1.5X OVERTIME	7,385	15,405	0	0	0	C
	51128	SHIFT 3 - 1.5X OVERTIME	6,806	6,826	0	0	0	C
	51136	TEMP SHIFT 3 DIFFERENTIAL	2,316	3,201	0	0	0	0
	51138	NORMAL STNDRD SHIFT DIFFER	583	549	0	0	0	0
	51140	LONGEVITY PAY	910	980	1,120	1,120	1,120	0
02	OTHER PERSO	NNEL SERV	51,953	78,241	24,320	24,320	24,320	0
	52360	MEDICARE	3,882	4,740	3,315	3,538	3,538	-223
	52385	SOCIAL SECURITY	1,384	3,378	2,486	2,486	2,486	0
	52504	MERF PENSION EMPLOYER CONT	50,658	62,760	66,645	51,427	51,932	14,713
	52917	HEALTH INSURANCE CITY SHARE	88,295	62,798	103,018	23,948	23,948	79,070
03	FRINGE BENE	FITS	144,219	133,677	175,465	81,399	81,904	93,561
	53705	ADVERTISING SERVICES	10,944	0	11,473	11,473	11,473	C
	53730	CASH FOR TRASH	3,984	-1,077	4,000	4,000	4,000	C
	54540	<b>BUILDING MATERIALS &amp; SUPPLIE</b>	811	2,000	2,000	2,000	2,000	C
	54560	COMMUNICATION SUPPLIES	0	0	1,975	1,975	1,975	C
	54670	MEDICAL SUPPLIES	368	497	750	750	750	C
	54675	OFFICE SUPPLIES	48	333	466	466	466	0
	54680	OTHER SUPPLIES	525	275	1,812	1,812	1,812	0
	54770	SALE OF SURPLUS/OBSOLETE ITE	54,800	61,185	70,000	70,000	70,000	0
	55145	EQUIPMENT RENTAL/LEASE	0	0	148,000	148,000	148,000	0
	55155	OFFICE EQUIPMENT RENTAL/LEAS	570	839	1,090	1,090	1,090	C
04	OPERATIONA	L EXPENSES	72,050	64,052	241,566	241,566	241,566	C
	56045	BUILDING MAINTENANCE SERVICE	0	17,335	750	750	750	C
	56080	ENVIRONMENTAL SERVICES	33,972	29,770	35,500	35,500	35,500	C
	56125	LANDSCAPING SERVICES	2,500	2,260	2,500	2,500	2,500	C
	56140	LAUNDRY SERVICES	0	0	747	747	747	C
	56170	OTHER MAINTENANCE & REPAIR S	800	1,486	1,486	1,486	1,486	C
	56210	RECYCLING SERVICES	24,745	58,676	65,985	65,985	65,985	C
	56215	REFUSE SERVICES	1,016,942	939,168	1,097,200	1,238,170	1,188,170	-90,970
	56225	SECURITY SERVICES	6,880	6,569	7,065	7,065	7,065	C
	59005	VEHICLE MAINTENANCE SERVICES	49,087	73,997	80,000	50,000	50,000	30,000
05	SPECIAL SERV	ICES	1,134,925	1,129,260	1,291,233	1,402,203	1,352,203	-60,970
01330	TRANSFER ST	ATIONS	1,639,760	1,677,055	1,994,259	2,001,711	1,952,216	42,043

This page left blank intentionally.

#### PUBLIC FACILITIES DIVISIONS D. FAIRCHILD WHEELER GOLF COURSE

#### MISSION STATEMENT

The D. Fairchild Wheeler Golf Course is operated for the enjoyment of Bridgeport residents and visitors and dedicated to providing an excellent golf experience for all. The golf course staff strives to maintain and achieve optimal course conditions on all 36 holes and to provide excellent customer service. Additionally, in conjunction with the Professional Golf Association's First Tee Program, a National Youth Development Program, the staff actively reach out to increase golfing opportunities to the local community.



#### Luis Burgos Manager

#### **REVENUE SUMMARY**

Contained in Parks

#### APPROPRIATION SUMMARY

Org#	<b>Object Description</b>					FY 2025	
				FY 2024	FY 2025	Mayor	FY25 Mayor
		FY 2022	FY 2023	Modified	Requested	Proposed	Prop. Vs FY24
		Actuals	Actuals	Budget	Budget	Budget	Mod. Budget
01331 FAIRCI	HILD WHEELER GOLF COURSE						
01	PERSONNEL SERVICES	670,084	748,806	657,236	657,236	657,236	0
02	OTHER PERSONNEL SERV	86,368	107,158	51,500	51,575	51,575	-75
03	FRINGE BENEFITS	161,532	167,206	136,643	131,799	132,248	4,395
04	OPERATIONAL EXPENSES	810,713	933,602	927,275	1,092,294	1,143,894	-216,619
05	SPECIAL SERVICES	81,420	92,547	82,897	107,897	97,897	-15,000
		1,810,118	2,049,318	1,855,552	2,040,801	2,082,850	-227,299

#### PERSONNEL SUMMARY

							FY24	FY25	FY25 Mayor	FY25 Mayor
		FY24	FY25				Modified	Requested	Proposed	Prop. Vs FY24
Org Code	Title	Budget	Budget	VAC.	NEW	UNF.	Budget	Budget	Budget	Mod. Budget
	ASSISTANT GREENS KEEPER	1.00	1.00	0.00	0.00	0.00	71,419	71,419	71,419	0
	GREENSKEEPER	1.00	1.00	0.00	0.00	0.00	93,008	93,008	93,008	0
	ADMIN. ASSISTANT	1.00	1.00	0.00	0.00	0.00	57,809	57,809	57,809	0
01331000	SEASONAL GOLF COURSE EMPLOYEE	0.00	0.00	0.00	0.00	0.00	435,000	435,000	435,000	0
FAIRCHILD	WHEELER GOLF COURSE	3.00	3.00	0.00	0.00	0.00	657,236	657,236	657,236	0

#### FY 2024-2025 PROPOSED GENERAL FUND BUDGET FAIRCHILD WHEELER G.C. PROGRAM HIGHLIGHTS

SERVICE INDICATORS         2019-202         2020-2021         2021-2022         2022-2023         2023-2024         2023-2024         2024-2024           D. FAIRCHILD WHEELER GOLF COURSE										
D. FARCHILD WHEELER GOLF COURSE           Rounds played         45,108         72,675         65,885         74,627         40,632         75,000         75,000           Golf Course Acreage         320 <td< th=""><th></th><th>ACTUAL</th><th>ACTUAL</th><th>ACTUAL</th><th>ACTUAL</th><th>6 MONTH</th><th>ESTIMATED</th><th>ESTIMATED</th></td<>		ACTUAL	ACTUAL	ACTUAL	ACTUAL	6 MONTH	ESTIMATED	ESTIMATED		
Rounds played         45,108         72,675         65,885         74,627         40,632         75,000         75,000           Golf Course Acreage         320<	SERVICE INDICATORS	2019-2020	2020-2021	2021-2022	2022-2023	2023-2024	2023-2024	2024-2025		
Solf Course Acreage         320	D. FAIRCHILD WHEELER GOLF COURSE									
Fournaments and Outings Played (1)         52         42         52         55         32         58         66           Driving Range Rounds played         94,988         208,114         176,541         228,713         131,190         230,000         230,000           Number of Holes         36         3	Rounds played	45,108	72,675	65,885	74,627	40,632	75,000	75,000		
Driving Range Rounds played         94,988         208,114         176,541         228,713         131,190         230,000         230,000           Number of Holes         36         36         36         36         36         36         36         36         36           MAINTENANCE ACTIVITIES            230         230         230         230         215         230         230         230           Fertilization Total         3         2         2         2         1         2         2         2         1         2         2         2         2         1         2         2         2         2         1         2         2         2         2         1         2         2         2         2         1         2         2         2         1         2         2         2         1         1         2         2         2         1         1         2         2         2         1         1         1         0         0         0         0         0         0         0         0         0         0         0         0         0         0         0         0	Golf Course Acreage	320	320	320	320	320	320	320		
Number of Holes         36	Tournaments and Outings Played (1)	52	42	52	55	32	58	60		
WAINTENANCE ACTIVITIES         Vol	Driving Range Rounds played	94,988	208,114	176,541	228,713	131,190	230,000	230,000		
rrigation Inspections       230       230       230       230       230       115       230       230         Fertilization Total       3       2       2       1       2       2       1       2       2       2       1       2       2       2       1       2       2       2       1       2       2       2       1       2       2       2       1       2       2       2       1       2       2       2       1       2       2       2       1       2       2       2       1       2       2       2       1       2       2       2       1       2       2       2       10       20	Number of Holes	36	36	36	36	36	36	36		
Fertilization Total       3       2       2       2       1       2       2         Aeration Total       4       2       2       2       1       2       2         Integrated Pest Management (IPM) Inspecti       240       220       220       220       110       220       270         Plant Protection Applications Total       70       70       70       35       70       70         Masonry Work/Cart Paths Repaired       2       1       1       0       0       0       0         Number of Carts       120       120       120       120       120       120       120       120       120         Solf Lessons       400       400       400       400       200       400       400         Number of Programs       28       28       28       15       28       28       28       150       1,500	MAINTENANCE ACTIVITIES									
Aeration Total       4       2       2       2       1       2       2         Integrated Pest Management (IPM) Inspecti       240       220       220       220       110       220       270         Plant Protection Applications Total       70       70       70       35       70       70         Masonry Work/Cart Paths Repaired       2       1       1       0       0       0       0         Number of Carts       120	Irrigation Inspections	230	230	230	230	115	230	230		
Integrated Pest Management (IPM) Inspecti       240       220       220       220       110       220       270         Plant Protection Applications Total       70       70       70       70       35       70       70         Masonry Work/Cart Paths Repaired       2       1       1       0       0       0       0       0       0         Number of Carts       120	Fertilization Total	3	2	2	2	1	2	2		
Plant Protection Applications Total         70         70         70         70         70         70         70         70         70           Masonry Work/Cart Paths Repaired         2         1         1         0	Aeration Total	4	2	2	2	1	2	2		
Masonry Work/Cart Paths Repaired         2         1         1         0         <	Integrated Pest Management (IPM) Inspecti	240	220	220	220	110	220	270		
Number of Carts         120	Plant Protection Applications Total	70	70	70	70	35	70	70		
EDUCATIONAL PROGRAMS           Golf Lessons         400         400         400         200         400         400           The First Tee Fairchild Wheeler Program         7         7         7         7         7         7         7         7         1,500<	Masonry Work/Cart Paths Repaired	2	1	1	0	0	0	0		
Golf Lessons         400         400         400         400         200         400         400           The First Tee Fairchild Wheeler Program         1         28         28         28         28         28         15         28         28         28         28         28         15         28         28         28         28         15         28         28         28         28         15         28         28         28         28         28         15         28         28         28         28         28         15         28         28         28         28         15         28         28         28         28         15         28         28         28         15         28         28         15         28         28         15         28         28         15         1,500	Number of Carts	120	120	120	120	120	120	120		
The First Tee Fairchild Wheeler Program       28       15       28       28       28       28       15       28       29       29       29       29       29       29       29       29       29       29       29       29 <t< td=""><td>EDUCATIONAL PROGRAMS</td><td></td><td></td><td></td><td></td><td></td><td></td><td></td></t<>	EDUCATIONAL PROGRAMS									
Number of Programs       28       28       28       28       28       28       15       28       28         Youth Participation at Fairchild Wheeler       1,500       1	Golf Lessons	400	400	400	400	200	400	400		
Youth Participation at Fairchild Wheeler         1,500	The First Tee Fairchild Wheeler Program									
Sevenues         \$1,447,588         \$2,444,909         \$2,343,673         \$2,603,826         \$1,531,284         \$2,475,000         \$2,475,000         \$2,475,000         \$2,475,000         \$2,603,826         \$1,531,284         \$2,475,000         \$2,475,000         \$2,603,826         \$1,531,284         \$2,475,000         \$2,475,000         \$2,475,000         \$2,475,000         \$2,5000         \$2,5000         \$2,5000         \$2,5000         \$2,5000         \$2,5000         \$2,570,000 <th< td=""><td>Number of Programs</td><td>28</td><td>28</td><td>28</td><td>28</td><td>15</td><td>28</td><td>28</td></th<>	Number of Programs	28	28	28	28	15	28	28		
Golf Course Revenues\$1,447,588\$2,444,909\$2,343,673\$2,603,826\$1,531,284\$2,475,000\$2,475,000F. Wheeler Restaurant Revenue\$50,000\$62,471\$62,471\$80,030\$45,000\$90,000\$95,000Combined Golf Course Revenues\$1,408,492\$2,494,909\$2,406,144\$2,683,856\$1,576,284\$2,565,000\$2,570,000	Youth Participation at Fairchild Wheeler	1,500	1,500	1,500	1,500	750	1,500	1,500		
F. Wheeler Restaurant Revenue \$50,000 \$62,471 \$62,471 \$80,030 \$45,000 \$90,000 \$95,000 Combined Golf Course Revenues \$1,408,492 \$2,494,909 \$2,406,144 \$2,683,856 \$1,576,284 \$2,565,000 \$2,570,000	REVENUES & EXPENDITURES									
Combined Golf Course Revenues \$1,408,492 \$2,494,909 \$2,406,144 \$2,683,856 \$1,576,284 \$2,565,000 \$2,570,000	Golf Course Revenues	\$1,447,588	\$2,444,909	\$2,343,673	\$2,603,826	\$1,531,284	\$2,475,000	\$2,475,000		
	F. Wheeler Restaurant Revenue	\$50,000	\$62,471	\$62,471	\$80,030	\$45,000	\$90,000	\$95,000		
Revenue per round \$33.20 \$34.33 \$36.52 \$35.96 \$38.79 \$34.20 \$34.2	Combined Golf Course Revenues	\$1,408,492	\$2,494,909	\$2,406,144	\$2,683,856	\$1,576,284	\$2,565,000	\$2,570,000		
	Revenue per round	\$33.20	\$34.33	\$36.52	\$35.96	\$38.79	\$34.20	\$34.27		

#### DEPARTMENT GOALS /OBJECTIVES

- 1. To welcome returning and new golfers with great customer service, clean and safe facilities, and the best playing conditions daily in all seasons. This includes adhering to all Federal, State, and local Covid-19 pandemic guidelines for Golf Course facilities.
- 2. To continue promoting Fairchild Wheeler Golf Course as a great recreation opportunity locally and regionally through marketing efforts coordinated through the Mayor's Office Communications Department as well as conducting outreach to local businesses and other outlets via the web and social media. (MG3, MG6)

#### FY 2024 - 2025 SHORT TERM GOALS (To be achieved within one (1) year or less):

- 1. To complete the Back Black sand bunker refurbishment capital project on holes 10 thru 18 to improve safety and playability while saving on time and resources for repairs due to inclement weather conditions. This involves making substantial drainage improvements to the sand bunkers as well as incorporating new capillary concrete construction methods to recover playing conditions more quickly after severe rain events. (MG1, MG3)
- 2. Continue cart path repairs/reconstructions on both courses, main building area and snack bar welcome area. Where needed, add subbase and/or asphalt on cart paths and tee approaches, improving drainage as well as guiding players to smooth transitions to and from tees, greens and between course holes. (MG6)

# FY 2024-2025 PROPOSED GENERAL FUND BUDGETFAIRCHILD WHEELER G.C.PROGRAM HIGHLIGHTS

 Continue planting new ornamental flowering trees in areas of the golf course that will replace canopy loss from tree removals and provide enhanced vibrancy and color for players to enjoy. (MG6)

FY 2024 - 2025 MEDIUM-TERM GOALS (To be achieved within 1-5 years):

- 1. To update the twenty-year-old irrigation system for better water efficiency and upgrade to the newest technology for water management and conservation. (MG6)
- 2. To revisit the Golf Course Driving Range feasibility study and examine whether it would increase revenues. (MG2)
- 3. To improve all welcome areas and facilities, including parking areas. (MG1)

#### FY 2024 - 2025 LONG-TERM GOALS (To be achieved in greater than 5 years):

1. To add cart paths to Red course for safety and to increase rounds of play despite adverse weather. (MG1, MG3)

#### FY 2023 – 2024 SHORT TERM GOALS STATUS UPDATE:

3. To complete the Front Black sand bunker refurbishment capital project on holes 1 thru 9 to improve safety and playability while saving on time and resources for repairs due to inclement weather conditions. This involves making substantial drainage improvements to the sand bunkers as well as incorporating new capillary concrete construction methods to recover playing conditions more quickly after severe rain events.

#### Front Black bunker project completed Fall 2023.

- 4. Continue additional cart path repairs/reconstruction on both the black, red courses and main building areas, and the Snack bar Welcome area. This includes adding additional subbase and/or asphalt on cart paths and tee approaches, improving drainage as well as guiding players to smooth transitions to and from tees, greens and between course holes. *In progress site work being evaluated for cost estimates.*
- 5. Continue planting new ornamental flowering trees in areas of the golf course that will replace canopy loss from tree removals and provide enhanced vibrancy and color for players to enjoy. *Completed. New flowering trees were planted along Park Ave entrance.*

#### FY 2023 – 2024 MEDIUM TERM GOALS STATUS UPDATE:

1. To continue refurbishment of the back Black 10-18 sand bunkers in the upcoming year that will be of the same level of quality and workmanship to the re sand bunker refurbishment for improved safety and playability while also reducing labor and hours restoring bunkers following inclement weather.

#### Back Black bunker project scheduled for spring 2024.

2. To complete additional cart path repairs for safety to increase rounds of play despite adverse or extreme weather conditions that may arise. To plan improvements to the parking lot welcome area.

## In progress - site work being evaluated for cost estimates. Black 10<sup>th</sup> should see attention spring 2024.

#### FY 2024-2025 PROPOSED GENERAL FUND BUDGET FAIRCHILD WHEELER G.C. PROGRAM HIGHLIGHTS

#### FY 2023 – 2024 LONG TERM GOALS STATUS UPDATE:

- To update the twenty-year-old irrigation system for better water efficiency and the newest technology for water management and conservation.
   In planning stages only. Major project will require large capital resources.
- To revisit the Golf Course Driving Range feasibility study and examine whether it would increase revenues.

## Study performed three years ago being examined for realistic projections and to shape future capital funding request.

#### FY 2023 - 2024 ADDITIONAL TARGETED ACCOMPLISHMENTS:

- 1. Renegotiated and updated GolfNow website.
- 2. Procured new fleet of carts to be delivered Spring 2024, with 4 utility vehicles.
- 3. Black Front bunker project completed, following Back Red bunker project completed in May 2021 and Front Red bunker project completed Spring 2022.
- 4. Completed a new tee area design for 3 Red, Spring 2022, adjacent to Park Avenue, turning the original tee box to a leftward angle to help address safety concerns and liability of road traffic and schools.
- 5. Installed new driving range mats during 2023 season.



#### FY 2024-2025 PROPOSED GENERAL FUND BUDGET FAIRCHILD WHEELER G.C. PROGRAM HIGHLIGHTS

Goals	Original target percentage (%) of goals to be completed July - June (2023-2024).	Actual or Estimated percentage (%) of goals achieved July-June (2023-2024).	Reason for shortfall/success.
FY 2023-2024 Short-Term Goals			
<u>(Less than 1 year).</u> ST Goal#1	100	100	Completed Front Black sand bunker project. Back to be performed in 2024.
ST Goal#2	100	75	Black 10 <sup>th</sup> to get attention Spring 2024.
ST Goal#3	100	100	Additional plantings done around course, especially Park Ave entrance.
FY 2023-2024 Medium-Term Goals (1-5 Years).			
MT Goal#1	25	25	Continue with sand bunker project to finish the Back Black Spring of 2024.
MT Goal#2	25	25	Continue refurbishments of paving areas for safety around main building/ snack bar area, Summer 2024.
FY 2024-2029 Long-Term Goals (Greater than 5 years).			
LT Goal#1	10	10	Planning irrigation re-build. Large capital required.
LT Goal #2	10	10	Examining feasibility of driving range expansion. Large capital required.

#### FY 2024-2025 PROPOSED GENERAL FUND BUDGET FAIRCHILD WHEELER G.C. APPROPRIATION SUPPLEMENT

							FY 2025	
					FY 2024	FY 2025	Mayor	FY25 Mayor
			FY 2022	FY 2023	Modified	Requested	Proposed	Prop. Vs FY24
Org#	Object#	Object Description	Actuals	Actuals	Budget	Budget	Budget	Mod. Budget
1331	FAIRCHILD WI	HEELER GOLF COURSE						
	51000	FULL TIME EARNED PAY	206,921	223,091	222,236	222,236	222,236	C
	51100	PT TEMP/SEASONAL EARNED PA	463,163	525,714	435,000	435,000	435,000	(
1	PERSONNEL S	ERVICES	670,084	748,806	657,236	657,236	657,236	(
	51108	REGULAR 1.5 OVERTIME PAY	70,567	90,460	45,000	45,000	45,000	(
	51111	SNOW REMOVAL OVERTIME	3,045	0	0	0	0	(
	51116	HOLIDAY 2X OVERTIME PAY	10,076	10,345	5,000	5,000	5,000	(
	51140	LONGEVITY PAY	1,350	1,425	1,500	1,575	1,575	-75
	51156	UNUSED VACATION TIME PAYOU	1,330	4,927	0	0	0	(
2	OTHER PERSO		86,368	107,158	51,500	51,575	51,575	-7:
	52360	MEDICARE	10,866	12,222	9,336	9,332	9,332	4
	52385	SOCIAL SECURITY	29,017	32,954	9,932	10,453	10,453	-52
	52504	MERF PENSION EMPLOYER CONT	53,582	66,279	56,739	45,634	46,083	10,656
	52917	HEALTH INSURANCE CITY SHARE	68,067	55,751	60,635	66,380	66,380	-5,74
3	FRINGE BENER		161,532	167,206	136,643	131,799	132,248	4,39
	53110	WATER UTILITY	128,234	178,434	187,000	187,000	187,000	(
	53120	SEWER USER FEES	1,166	2,305	4,000	4,000	4,000	
	53130	ELECTRIC UTILITY SERVICES	67,138	145,508	89,000	94,000	94,000	-5,00
	53140	GAS UTILITY SERVICES	25,348	29,191	37,469	42,469	42,469	-5,00
	53605	MEMBERSHIP/REGISTRATION FEES	0	0	380	380	380	
	53610	TRAINING SERVICES	0	0	900	900	900	
	53705	ADVERTISING SERVICES	573	780	2,664	2,664	2,664	
	53720	TELEPHONE SERVICES	5,620	7,725	8,260	8,260	8,260	
	53725	TELEVISION SERVICES	601	871	1,950	1,950	1,950	
	54010	AUTOMOTIVE PARTS	1,582	1,849	2,000	4,000	4,000	-2,00
	54530	AUTOMOTIVE SUPPLIES	856	1,000	1,000	2,000	2,000	-1,00
	54535	TIRES & TUBES	2,218	1,568	2,000	3,000	3,000	-1,00
	54540	BUILDING MATERIALS & SUPPLIE	6,077	7,916	8,000	11,000	11,000	-3,00
	54545	CLEANING SUPPLIES	1,320	1,462	1,500	2,000	2,000	-50
	54560		2,229	2,083	2,574	2,574	2,574	
	54610	DIESEL	14,339	16,653	23,000	23,000	23,000	
	54615	GASOLINE	16,158	13,993	20,089	20,089	20,089	
	54640	HARDWARE/TOOLS	8,924	14,962	10,500	10,500	10,500	
	54650	LANDSCAPING SUPPLIES	380,581	316,179	350,000	390,000	380,000	-30,00
	54675	OFFICE SUPPLIES	325	858	1,200	1,200	1,200	
	54710	PARKS SUPPLIES	15,751	17,751	17,751	17,751	17,751	0.00
	54720	PAPER AND PLASTIC SUPPLIES	2,397	3,166	3,400	6,900	6,000	-2,60
	54735	ROADWAY SUPPLIES	3,625	3,625	3,625	3,625	3,625	102 51
	55040		82,843	84,480	84,480	186,999	186,999	-102,51
	55080	ELECTRICAL EQUIPMENT	1,600	1,592	1,600	1,600	1,600	1 50
	55110		337	986	1,000	2,500	2,500	-1,50
	55120	LANDSCAPING EQUIPMENT	8,891	49,195	9,350	9,350	71,850	-62,50
	55145		29,967	27,139	50,000	50,000	50,000	
	55165		830	718	830	830	830	
	55195	SPORTING EQUIPMENT	1,181	1,615	1,753	1,753	1,753	216 61
4	OPERATIONA		810,713	933,602	927,275	1,092,294	1,143,894	-216,61
	56045	BUILDING MAINTENANCE SERVICE	5,974	4,925	6,800	6,800	6,800	F 00
	56125	LANDSCAPING SERVICES	6,540	6,991	7,000	12,000	12,000	-5,00
	56170	OTHER MAINTENANCE & REPAIR S	54,405	68,246	54,800	74,800	64,800	-10,00
	56180		3,250	3,786	3,930	3,930	3,930	
	56225	SECURITY SERVICES	11,252	8,600	9,100	9,100	9,100	
-	59005	VEHICLE MAINTENANCE SERVICES	0	0	1,267	1,267	1,267	15.00
15	SPECIAL SERV	ICED	81,420	92,547	82,897	107,897	97,897	-15,000

#### CITY OF BRIDGEPORT, CONNECTICUT

This page left blank intentionally.

# PUBLIC FACILITIES DIVISIONS **BEARDSLEY ZOO**

#### MISSION STATEMENT

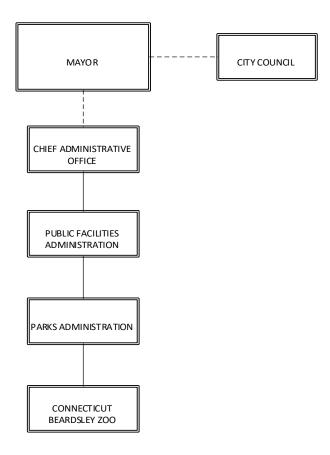
Connecticut's Beardsley Zoo is dedicated to acquainting a diverse public to the delicate balance that exists between living things and their environment.

Animal exhibits, plantings, graphics, and Zoo programs are presented in such a manner as to give the visitor a sense of awareness and concern for the intricate beauty and fragility of our planet. This mission is achieved by a formal master plan comprised of the following goals:

*Education:* Achieved through staff involvement and training, outreach and in-house formal programs, workshops, lectures, docent volunteers, natural animal exhibits, informational and interpretive graphics, and research utilizing staff, universities and other zoological facilities.

**Conservation:** Achieved through participation in endangered species programs such as AZA's Species Survival Program and additionally through professional animal and veterinary care and a comprehensive animal management policy.

**Recreation:** Achieved through state-of-the-art exhibit design, well-run visitor services and by maximizing the natural and park-like setting with formal and informal landscaping.



#### FY 2024-2025 PROPOSED GENERAL FUND BUDGET BEARDSLEY ZOO BUDGET DETAIL

#### Gregg Dancho Manager

#### REVENUE SUMMARY

Org#	Object Description			FY 2024		FY 2025	FY25 Mayor
		FY 2022	FY 2023	Modified	FY 2025	Mayor I	Prop. Vs FY24
		Actuals	Actuals	Budget	Requested	Proposed	Mod. Budget
01341 BEARDS	SLEY ZOO / CAROUSEL						
44268	STATE OF CT ZOO SUBSIDY	253,879	253,879	253,879	253,879	253,879	0
01341 BEARDS	SLEY ZOO / CAROUSEL	253,879	253,879	253,879	253,879	253,879	0

#### APPROPRIATION SUMMARY

Org#	<b>Object Description</b>					FY 2025	
				FY 2024	FY 2025	Mayor	FY25 Mayor
		FY 2022	FY 2023	Modified	Requested	Proposed	Prop. Vs FY24
		Actuals	Actuals	Budget	Budget	Budget	Mod. Budget
01341 BEARD	SLEY ZOO / CAROUSEL						
01	PERSONNEL SERVICES	651,849	627,341	772,735	784,599	784,599	-11,864
02	OTHER PERSONNEL SERV	93,629	93,603	72,180	72,615	72,615	-435
03	FRINGE BENEFITS	345,433	331,414	378,124	330,524	331,953	46,171
04	OPERATIONAL EXPENSES	343,270	336,804	413,463	413,463	413,463	0
05	SPECIAL SERVICES	50,272	18,310	51,921	51,921	51,921	0
		1,484,453	1,407,471	1,688,424	1,653,122	1,654,551	33,872

#### PERSONNEL SUMMARY

							FY24	FY25	FY25 Mayor	FY25 Mayor
		FY24	FY25				Modified	Requested	Proposed	Prop. Vs FY24
Org Code	Title	Budget	Budget	VAC.	NEW	UNF.	Budget	Budget	Budget	Mod. Budget
	ZOO KEEPER	7.00	7.00	0.00	0.00	0.00	353,025	358,320	358,320	-5,295
	SENIOR ZOOKEEPER	2.00	2.00	1.00	0.00	0.00	122,616	123,672	123,672	-1,056
	GREENHOUSEMAN	1.00	1.00	0.00	0.00	0.00	54,177	57,911	57,911	-3,734
	ZOO MANAGER	1.00	1.00	0.00	0.00	0.00	93,009	93,009	93,009	0
	ZOO CURATOR	1.00	1.00	0.00	0.00	0.00	64,908	66,687	66,687	-1,779
01341000	MAINTAINER I (GRADE I) -SEASONAL	0.00	0.00	0.00	0.00	0.00	85,000	85,000	85,000	0
BEARDSLE	Y ZOO/CAROUSEL	12.00	12.00	1.00	0.00	0.00	772,735	784,599	784,599	-11,864

### FY 2024-2025 PROPOSED GENERAL FUND BUDGET

		PRC	GRAM	HIGHL	IGHIS
ACTUAL ACTUAL	ACTUAL	ACTUAL	6 MONTH	ESTIMATED	ESTIMATED
2019-2020 2020-2021	2021-2022	2022-2023	2023-2024	2023-2024	2024-2025
150,234	293,621	303,000		300,000	325,000
10,350	56,210	58,000		60,000	60,000
600	15,000	17,000		20,000	20,000
na	150	178		175	200
	1437000				
	2019-2020 2020-2021 150,234 10,350 600	2019-2020     2022-2021       2021-2022       150,234       293,621       10,350       56,210       10,350       15,000       na       150	ACTUAL ACTUAL       ACTUAL       ACTUAL         2019-2020 2020-2021       2021-2022       2022-2023         I       150,234       293,621       303,000         I       10,350       56,210       58,000         I       10,350       15,000       17,000         I       150       125       178	ACTUAL       ACTUAL       ACTUAL       ACTUAL       6MONTH         2019-2020       2020-2021       2021-2022       2022-2023       2023-2024         I       I       I       I       I       I       I         I       I       I       I       I       I       I       I         I <td>2019-2020       2020-2021       2021-2022       2022-2023       2023-2024       2023-2024         150,234       293,621       303,000       300,000         10,350       56,210       58,000       60,000         10,350       15,000       17,000       20,000         10,350       15,000       17,8       175</td>	2019-2020       2020-2021       2021-2022       2022-2023       2023-2024       2023-2024         150,234       293,621       303,000       300,000         10,350       56,210       58,000       60,000         10,350       15,000       17,000       20,000         10,350       15,000       17,8       175

#### FY 2024 - 2025 SHORT TERM GOALS (To be achieved within one (1) year or less):

- 1. **Program:** Accreditation. AZA accreditation is up in 2024, paperwork being submitted, inspection team here Summer 2024, Accreditation Commission hearing Fall 2024
- 2. **Project:** Begin Phase one of Tiger Habitat. Private funding to be used to start construction of Tiger holding building. Plans have been completed and bidding to begin late Winter 2024. Construction time approximately one year. Funding in place.
- 3. **Project:** Prairie Dog habitat renovation. Prairie Dog habitat being overhauled with new guest experiences, glass viewing, new sidewalks, tunnel experience and ADA enhancement. Funding in place. (MG1)
- 4. **Project:** Eagle Habitat renovation. Eagle Habitat to be given a mesh roof to allow safety for Bald Eagle. Guest experience to remain intact with entry door to habitat. Funding in place.
- 5. **Program:** Cool Blue. Cool Blue program allowing free admission to Bridgeport City residents ends this June after three years running. Looking to find sponsor to keep program going for residents and school programing. Funding not in place. (MG1)
- 6. **Program:** Arboretum status. Zoo has achieved level one Arboretum accreditation. Work now begins to move onto level two accreditation. Funding not in place.
- 7. **Project:** Asian Goral habitat. A new species to be brought to Zoo this spring. Gorals are high mountain Asian species and will be housed with our Red Crowned Crane. Work is needed to secure habitat and give guest experience. Funding in place.
- 8. **Project:** Greenhouse Renovation. North side of Greenhouse to be demolished and new structure to be put in place for better energy efficiency, better growing and exhibition space. Funding in place. (MG1, MG6)

#### FY 2024 - 2025 MEDIUM-TERM GOALS (To be achieved within 1-5 years):

- 1. **Project:** Tiger Habitat. Work to be done to complete phase two of Amur Tiger Habitat. This will entail outside areas and guest experiences. Funding in place (perhaps not enough). (MG1)
- 2. **Project:** Condor Aviary. Constructing a new habitat for Andean Condor down by Andean Bear. Flight area needed in large footprint. Boardwalk installed for guest experience. Funding not in place. (MG1)

#### FY 2024 – 2025 LONG-TERM GOALS (To be achieved in greater than 5 years):

1. **Project:** Parking. Zoo is in need of increased space for parking of guests. Two hundred cars would be optimum. Also moving the Zoo entrance to parking area to separate park and Zoo for congestion alleviation. (MG1)

#### FY 2024-2025 PROPOSED GENERAL FUND BUDGET BEARDSLEY ZOO PROGRAM HIGHLIGHTS

- 2. **Project:** Rainforest renovation. The Rainforest building is over 30 years old and is in need of a major facelift. Funding not in place.
- 3. Secure funding for Rainforest renovation.

#### FY 2023 – 2024 GOALS STATUS UPDATE:

- 1. **Project:** Tiger Holding building to be constructed to house more tigers in a much larger building with bigger dens, nursery, kitchen, and night yard. This would be phase one of total project. *Plans completed bidding to be put out early 2024.*
- Project: Prairie Dog renovation. A re-imagined habitat with mine tunnel entrance and exit areas, ADA added viewing, guest seating, and glass containment. Work nearing completion for Spring 2024 opening.
- 3. Project: Opening of Andean Bear Spring 2023. Work Completed, Two Andean Bears in habitat.
- 4. **Project**: Completion of Kathy Brady Education Center, formally Research Station. *Work Completed. Many guests utilize the space along with volunteers and summer camp.*
- 5. **Program:** Complete DEI evaluation for implementation. *Completed with document for implementation in place.*
- 6. **Project:** Deferred Maintenance Construction projects around Zoo, New roofing, painting, pathways etc. *Ongoing, many areas have had work completed.*
- 7. **Program:** Set up educational programs for 2023 season to focus on Bears. Using the opening of the new Andean Bear Habitat the Zoo will spotlight all bears through graphics and education. *"Being Bear Aware" education programming was well received.*

#### FY 2023 - 2024 ADDITIONAL TARGETED ACCOMPLISHMENTS:

- 1. Project: Finish Tiger Habitat renovations. Major project with area more than doubled in size. In process.
- 2. Project: Greenhouse Renovations. Enhance guest experience and increase energy savings. In process.
- 3. **Zoo:** Work to procure 5 million dollars in State Bonding for parking expansion and new Condor Habitat. *In process, parking ask, off list and replaced with Rainforest renovations.*
- 4. Zoo: AZA accreditation. In process.
- 5. Project: New Condor Habitat. If State funds are not secured, project still needs to be completed. *New ask in place*.

#### FY 2024-2025 PROPOSED GENERAL FUND BUDGET BEARDSLEY ZOO PROGRAM HIGHLIGHTS

Goals	Original target	Actual or	Reason for shortfall/success.
	percentage (%)	Estimated	
	of goals to be	percentage (%)	
	completed July	of goals achieved	
	- June (2023-	July-June (2023-	
	2024).	2024).	
FY 2023-2024 Short-Term (ST)			
Goals (Less than 1 year).			
ST#1	50	50	Process is in three sections for 2024.
ST#2	50	50	Bids not in yet.
ST#3		100	Construction is near completion.
ST#4		100	Plans not drawn.
ST#5		100	Looking for sponsor.
ST#6	50	50	Funding needed, fundraiser in place.
ST#7		100	Animals here, Spring.
FY 2023-2024 Medium-Term			
(MT) Goals (1-5 Years).			
MT#1	0	0	State funding not dropped.
MT#2	0	0	Looking for State funding.

#### BEARDSLEY ZOO

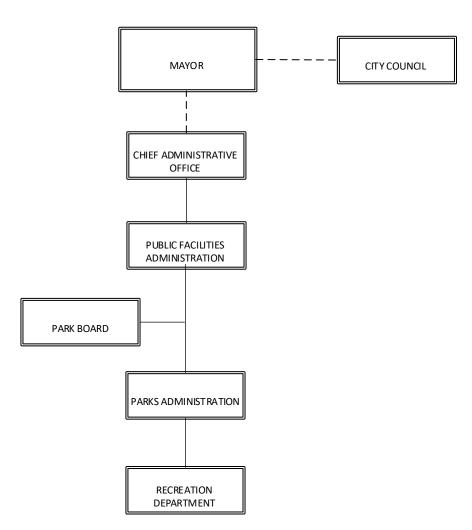
#### FY 2024-2025 PROPOSED GENERAL FUND BUDGET ZOO APPROPRIATION SUPPLEMENT

#### APPROPRIATION SUPPLEMENT

							FY 2025	
					FY 2024	FY 2025	Mayor	FY25 Mayor
			FY 2022	FY 2023	Modified	Requested	Proposed	Prop. Vs FY24
Org#	Object#	Object Description	Actuals	Actuals	Budget	Budget	Budget	Mod. Budget
01341	BEARDSLEY ZO	00 / CAROUSEL						
	51000	FULL TIME EARNED PAY	639,585	619,926	687,735	699,599	699,599	-11,864
	51100	PT TEMP/SEASONAL EARNED PA	12,264	7,415	85,000	85,000	85,000	0
01	PERSONNEL S	ERVICES	651,849	627,341	772,735	784,599	784,599	-11,864
	51108	REGULAR 1.5 OVERTIME PAY	7,681	9,177	17,000	17,000	17,000	0
	51116	HOLIDAY 2X OVERTIME PAY	62,186	58,886	40,000	40,000	40,000	0
	51140	LONGEVITY PAY	17,210	14,745	15,180	15,615	15,615	-435
	51156	UNUSED VACATION TIME PAYOU	6,552	3,966	0	0	0	0
	51306	PERSONAL DAY PAY OUT	0	6,829	0	0	0	0
02	OTHER PERSO	NNEL SERV	93,629	93,603	72,180	72,615	72,615	-435
	52360	MEDICARE	6,916	6,499	7,557	7,868	7,868	-311
	52385	SOCIAL SECURITY	760	460	7,851	8,964	8,964	-1,113
	52504	MERF PENSION EMPLOYER CONT	138,771	152,977	178,260	145,833	147,262	30,998
	52917	HEALTH INSURANCE CITY SHARE	198,985	171,478	184,457	167,859	167,859	16,598
03	FRINGE BENER	ITS	345,433	331,414	378,124	330,524	331,953	46,171
	53110	WATER UTILITY	43,182	43,062	49,000	49,000	49,000	0
	53120	SEWER USER FEES	8,761	12,360	18,000	18,000	18,000	0
	53130	ELECTRIC UTILITY SERVICES	120,479	109,934	120,330	145,000	145,000	-24,670
	53140	GAS UTILITY SERVICES	65,317	74,919	109,670	85,000	85,000	24,670
	53905	EMP TUITION AND/OR TRAVEL REIM	0	0	1,300	1,300	1,300	0
	54515	ANIMAL SUPPLIES	75,107	74,537	80,000	80,000	80,000	0
	54540	<b>BUILDING MATERIALS &amp; SUPPLIE</b>	2,649	625	35	3,235	3,235	-3,200
	54545	CLEANING SUPPLIES	8,054	10,201	11,450	5,850	5,850	5,600
	54560	COMMUNICATION SUPPLIES	1,719	586	2,139	2,439	2,439	-300
	54640	HARDWARE/TOOLS	2,479	2,005	2,762	2,762	2,762	0
	54650	LANDSCAPING SUPPLIES	1,159	644	2,204	2,204	2,204	0
	54670	MEDICAL SUPPLIES	8,268	6,491	7,400	7,400	7,400	0
	54715	PLUMBING SUPPLIES	949	0	1,614	1,614	1,614	0
	54720	PAPER AND PLASTIC SUPPLIES	1,472	1,440	99	1,499	1,499	-1,400
	54745	UNIFORMS	2,160	0	3,837	3,837	3,837	0
	55080	ELECTRICAL EQUIPMENT	269	0	900	900	900	0
	55110	HVAC EQUIPMENT	1,246	0	2,723	3,423	3,423	-700
04	OPERATIONAL	EXPENSES	343,270	336,804	413,463	413,463	413,463	0
	56030	VETERINARY SERVICES	24,995	0	25,725	25,725	25,725	0
	56045	BUILDING MAINTENANCE SERVICE	4,700	1,525	7,032	7,032	7,032	0
	56125	LANDSCAPING SERVICES	0	0	370	370	370	0
	56155	MEDICAL SERVICES	7,588	5,352	6,200	6,200	6,200	0
	56225	SECURITY SERVICES	12,989	11,433	12,595	12,595	12,595	0
05	SPECIAL SERV	CES	50,272	18,310	51,921	51,921	51,921	0
01341	BEARDSLEY ZO	00 / CAROUSEL	1,484,453	1,407,471	1,688,424	1,653,122	1,654,551	33,872

#### MISSION STATEMENT

The mission of the Recreation division is to improve the quality of life of the City's residents through recreational programs. Our objectives are to maintain exceptional facilities and to provide creative, healthy, fun programs for all our residents, but with a focus on youth and seniors. The Recreation division provides summer camps and counselors, senior activities including picnics and field trips, night basketball and programs, all lifeguards on public beaches, dance classes, arts and crafts, checkpoint attendants and more.



#### FY 2024-2025 PROPOSED GENERAL FUND BUDGET RECREATION PROGRAMS BUDGET DETAIL

#### Luann Conine Manager

#### **REVENUE SUMMARY**

Org#	Object Description			FY 2024		FY 2025	FY25 Mayor
-		FY 2022	FY 2023	Modified	FY 2025	Mayor	Prop. Vs FY24
		Actuals	Actuals	Budget	Requested	Proposed	Mod. Budget
01350 REC	CREATION						
416	75 BALLFIELD RENTAL	6,600	4,000	0	0	0	0
416	76 SEASIDE PARK RENTAL	3,388	452,858	0	0	0	0
01350 REC	CREATION	9,988	456,858	0	0	0	0

#### APPROPRIATION SUMMARY

Org#	<b>Object Description</b>					FY 2025	
				FY 2024	FY 2025	Mayor	FY25 Mayor
		FY 2022	FY 2023	Modified	Requested	Proposed	Prop. Vs FY24
		Actuals	Actuals	Budget	Budget	Budget	Mod. Budget
01350 RECRE	ATION						
01	PERSONNEL SERVICES	643,725	557,119	688,714	698,960	698,960	-10,246
02	OTHER PERSONNEL SERV	135,125	119,324	128,225	128,375	128,375	-150
03	FRINGE BENEFITS	170,999	138,351	126,749	127,127	127,734	-985
04	OPERATIONAL EXPENSES	388,975	115,418	137,682	150,382	172,682	-35,000
05	SPECIAL SERVICES	25,857	6,539	11,203	11,203	11,203	0
		1,364,681	936,752	1,092,573	1,116,047	1,138,954	-46,381

#### PERSONNEL SUMMARY

							FY24	FY25	FY25 Mayor	FY25 Mayor
		FY24	FY25				Modified	Requested	Proposed	Prop. Vs FY24
Org Code	Title	Budget	Budget	VAC.	NEW	UNF.	Budget	Budget	Budget	Mod. Budget
	EQUIPMENT MECHANIC FOREMAN	1.00	1.00	0.00	0.00	0.00	73,729	74,099	74,099	-370
	RECREATION COORDINATOR	2.00	2.00	0.00	0.00	0.00	106,500	116,376	116,376	-9,876
	RECREATION SUPERINTENDENT	1.00	1.00	0.00	0.00	0.00	108,485	108,485	108,485	0
01350000	SEASONAL EMPLOYEES UNDER GRANT	0.00	0.00	0.00	0.00	0.00	400,000	400,000	400,000	0
RECREATION		4.00	4.00	0.00	0.00	0.00	688,714	698,960	698,960	-10,246

#### FY 2024-2025 PROPOSED GENERAL FUND BUDGET RECREATION PROGRAMS PROGRAM HIGHLIGHTS

	ACTUAL	ACTUAL	ACTUAL	ACTUAL	6 MONTH	ESTIMATED	ESTIMATED
SERVICE INDICATORS						2023-2024	
RECREATION							
RECREATION FACILITIES							
Number of Night Recreation Sites	5	0	1	5	5	5	6
Number of Programs at other facilities	4	0	3	4	4	4	4
Number of Recreation/Community Centers	5	0	4	9	9	9	10
Total seasonal staff	120	120	120	120	95	115	120
AQUATICS PROGRAMS							
Swimming Pools Open	2	0	1	1	1	1	1
Lifeguard Recertification Participants	20	15	20	20	20	25	25
Certified Lifeguards at Pools and Beaches	35	30	26	24	24	30	30
RECREATION PROGRAMS							
Number of Night Recreation Sites	5	0	1	5	5	5	6
Night Recreation Program Participants	1,500	0	150	1700	500	1850	2000
Average daily visitors at all Recreation centers	800	0	50	825	100	850	900
Senior Program Participants	1,000	0	250	500	500	500	600
Adult Program Participants	600	0	100	600	300	650	700
Basketball League Participants	540	0	570	600	570	570	630
Total Recreation Program Participants	3,640	0	1,070	3,400	1,870	3,570	3,930
SUMMER CAMP PROGRAMS							
Summer Camp Locations	2	0	1	1	1	1	1
Summer Camp Program Participants	175	0	100	100	100	100	125
Summer Camp Field Trips	10	0	5	5	6	6	6
PARTICIPANT INFORMATION							
Total Youth Population (ages 6-18) in Bridgeport	32,344	32,344	32,344	32,344	32,344		32,344
Night Recreation Program Participants	1,500	0	150	1,700	500		2,000
Summer Camp Program Participants	175	0	100	100	100		125
Percentage of Bridgeport Youth impacted by programming	5%	0%	1%	6%	2%		7%
Total Adult Population (18-65) in Bridgeport	86,195	86,195	86,195	86,195	86,195		86,195
Adult Program Participants	600	0		600	300		700
Percentage of Bridgeport Adults impacted by programming	0.70%	0.00%	0.12%	0.70%	0.35%		0.81%
Total Senior Population (65+) in Bridgeport	14,601	14,601	14,601	14,601	14,601		14,601
Senior Program Participants	1,000	0	250	500	500		600
Percentage of Bridgeport Seniors impacted by programming	7%	0%	2%	3%	3%		4%
Parks & Beach Visitors	50,000	40,000	50,000	55,000	30,000		62,000
Total Bridgeport residents impacted by programming**	58,875	58,875	58,875	58,875	58,875	58,875	58,875
Percentage of Bridgeport residents impacted by programs	44%	44%	44%	44%	44%	44%	44%
REVENUES							
Seaside Park Rental Revenues	\$6,616	\$360	\$3,388	\$452,858	\$0		\$450,000
Ballfield Rental	\$400	\$6,830	\$6,600	\$4,000	\$600		\$5,000
Recreation Revenues	\$7,016	\$7,190	\$9,988	\$456,858	\$600	\$455,000	\$455,000

#### FY 2024-2025 PROPOSED GENERAL FUND BUDGET RECREATION PROGRAMS PROGRAM HIGHLIGHTS

#### FY 2024 - 2025 SHORT TERM GOALS (To be achieved within one (1) year or less):

- 1. To provide recreation programs for youth, adults, and assist senior citizens in the Park City. (MG3)
- 2. To expand opportunities for youth to support, reinforce and promote good behavior through Recreation activities and programs. (MG3)
- To provide exceptional support to youth and young adults who are entering the job field in Recreation and related areas. To offer CPR/First aid classes to all employees, including seasonals. (MG3)
- 4. To continue providing outstanding leadership and staff support at all City Parks, including Seaside Park and Beardsley Park during the summer peak season, most notably with lifeguard and checkpoint staffing. For all City-permitted sports and event activities in parks, provide additional monitoring and staffing that ensures all organizations and their participants meet daily adherence and compliance with State and Local Guidelines. (MG3)

#### FY 2024 - 2025 MEDIUM-TERM GOALS (To be achieved within 1-5 years):

- 1. To develop new and innovative activities to engage children, youth, and young adults in educational, health conscious, and environmentally friendly activities. (MG3)
- 2. To expand upon the recreational activities offered to adults and senior citizens in Bridgeport and to provide a progressive and varied assortment of fitness classes and other health-related activities. (MG3)
- 3. To expand summer camp programs, including additional locations and increase the length of programs. (MG3)


#### FY 2024 - 2025 LONG-TERM GOALS (To be achieved in greater than 5 years):


- To continue to foster relationships with other municipal departments and community organizations with an effort to deliver an assortment of activities to all Bridgeport residents. (MG1)
- 2. To provide comprehensive up-to-date web content on the City website and Facebook Page detailing news and information about departmental programs. (MG1)
- 3. Establish a new City Recreation Center, with swimming pool, indoor courts/field areas, multi-use spaces to facilitate increased programs. (MG1, MG3)

#### FY 2023 – 2024 SHORT TERM GOALS STATUS UPDATE:

- 1. To provide recreation programs for youths, adults, and senior citizens in the Park City.
  - All city residents are eligible to participate in the programs offered by the Recreation Department. Most of the programs offered are free or very-low cost.
  - The Seaside Park Summer Day Camp enrolls over 100 children yearly. It's a five-week program that offers a well-supervised and organized summer camp experience for Bridgeport's youth population. Daily activities at the camp include arts and crafts, athletics, and swimming. Various fun, educational components will be incorporated to promote safety and environmental stewardship. A variety of field trips are offered for campers.
  - The Night Recreation program is offered at five middle school sites throughout the City from January through April each year. This program provides recreation activities for over 1850 children and young adults.
  - The Recreation Department has continued its partnership with the Department on Aging, as well as other senior community centers to bring senior citizens from all neighborhoods of the City together.

• For city residents and visitors to Seaside Park, the Recreation Department facilitated Seaside Park Lifeguard Safety to ensure the safety of thousands of visitors throughout the summer. In addition, athletic field usage and event permit requests were processed by the Parks and Recreation office staff throughout the year.





- 2. To expand opportunities for youth to support and reinforce good behavior. To coordinate the Boys and Girls Middle School Basketball League through the partnership with the Board of Education Athletics Department and reinforce the principles of sportsmanship and teamwork that the program inspires.
  - The Parks and Recreation/Board of Education Middle School Basketball league is offered for 6<sup>th</sup>, 7<sup>th</sup> and 8<sup>th</sup> grade boys and girls. 21 schools participate each year.
  - The 2024 season includes 21 boys' and 17 girls' teams. The games take place at Bassick, Central, and Harding High Schools on Saturdays. The duration of the league is January through March.
- 3. To provide exceptional support to youth and young adults who are entering the job field in Recreation and related areas.
  - The Recreation Department provides employment opportunities for seasonal positions. Jobs include Summer Camp Counselors, Night Recreation Counselors, Park Checkpoint Attendants, and Lifeguards. For returning Lifeguards, the Department supports and sustains this community of certified lifeguards with attention to maintaining their practice and skill set as required by the American Red Cross.
  - During the 2023-2024 season, 25 checkpoint attendants, 37 summer camp counselors, 24 lifeguards, and 20-night recreation staff were employed by the Recreation Department. All staff were provided with the necessary guidance, supplies, and training to safely fulfill their daily duties while serving the public.
- 4. To continue to provide outstanding leadership and staff support at Seaside and Beardsley Parks during the summer peak season, most notably with lifeguard and checkpoint staffing.
  - The Recreation Department facilitated the 7 day-a-week operation of park checkpoint booths from Memorial Day through Labor Day in 2023 at Seaside Park and Beardsley Park. Park checkpoints entail issuing park stickers and passes and the collection of fees for all vehicles entering city parks.

# FY 2024-2025 PROPOSED GENERAL FUND BUDGETRECREATION PROGRAMSPROGRAM HIGHLIGHTS

- The Recreation Department staffed Pleasure Beach from the 4th of July through Labor Day. With the help and guidance of the Chief Administrative Office as well as the Finance Department credit card purchases of park stickers at check point booths were facilitated during the season. In 2023 all Recreation staff were briefed on State and City guidelines and were instructed to monitor the operation of all parks in partnership with the Police Department and Public Facilities.
- Seasonal Lifeguards staffed Seaside Park and Pleasure Beach 7-days-a-week for the summer season in 2023 to ensure the safety of the public.

#### FY 2023-2024 MEDIUM TERM GOALS STATUS UPDATE:

- 1. To develop new and innovative activities to engage children, youth, and young adults in educational, health conscious, and environmentally friendly activities.
  - The Night Recreation program is offered at 5 recreation sites, i.e., Blackham, Cesar Batalla, High Horizons, Luis Marin, and Roosevelt Schools.
  - The program offers youth and young adults free opportunities to participate in supervised recreation activities four nights per week, including basketball, soccer, indoor track, swimming, and arts and crafts.
  - The program offered youth swimming instruction during Fall 2023 season at High Horizons School. 80 Bridgeport youth ages 5-10 were registered as participants.
  - The program offered indoor track at High Horizons School. 80 Bridgeport youth ages 5-12 were registered as participants in Fall 2023 and 80 more participants are registered for Spring 2024.



- 2. To expand upon the recreational activities offered to adults and senior citizens in Bridgeport and to provide a progressive and varied assortment of fitness classes and other health-related activities.
  - The Recreation Department coordinates various activities for adults and senior citizens throughout the year including the Annual Senior Picnic at Seaside Park that serves over 1000 seniors.
  - The Recreation Department also supports activities and programs for Bridgeport seniors at the Eisenhower Senior Center, Bethany Senior Center, Black Rock Senior Center, and

#### RECREATION PROGRAMS

*East Side Senior Center including Arts and Crafts, Zumba, Line Dancing, and Chair Exercises.* 

- The Recreation Department also supports the various senior housing facilities throughout the city and facilitates the Greater Bridgeport Transportation Authority (GBTA) Dial-a-Ride Transportation Program.
- The Night Recreation Program offers supervised athletic activities for adults at the five recreation sites.
- The Recreation Department coordinated a First Aid/CRP/AED course in Fall 2023 at Cesar Batalla School.

#### FY 2023 – 2024 LONG TERM GOALS STATUS UPDATE:

- 1. To continue to foster relationships with other municipal departments and community organizations with an effort to deliver an assortment of activities to all Bridgeport residents.
  - Other municipal departments have joined the Recreation Department at various events to support city-based recreation activities.
  - The Department on Aging partners with the Recreation Department to coordinate various programs and activities for senior citizens.
  - The Recreation Department and Board of Education Athletics partnership coordinates the Middle School Sports Program which includes basketball.
  - The Department of Public Facilities and Board of Education have provided assistance for many recreation activities and events throughout the city on a yearly basis.
  - Local youth and adult sports organizations have a partnership with the Parks and Recreation Department through scheduling of their sports events at park fields and facilities. In 2023-2024, (14) soccer organizations, (12) baseball organizations, (10) softball organizations, (3) football organizations, (2) tennis organizations, (2) cricket organizations, (2) track organizations, (1) lacrosse organization, and (1) rugby organization were registered with the Parks and Recreation Department and followed all state and city guidelines to ensure a safe environment for all players, coaches, officials, and spectators.
  - The Recreation Department has partnerships with University of Bridgeport Athletics and Sacred Heart University Athletics, as well as Bassick, Central, Harding, Bullard Havens Tech, Kolbe Cathedral, and Capital Harbor Prep School for all field scheduling needs at park ballfields. The Recreation Department looks forward to continuing to monitor all permitted sports activities in the coming months with a focus on compliance with State and Local Guidelines to protect the health and safety of all participants as well as staff.
- 2. To provide comprehensive up-to-date web content on the City website and Facebook Page detailing news and information about departmental programs.
  - <u>https://www.bridgeportct.gov/parksandrec</u> and the <u>Parks and Recreation Facebook page</u> is updated regularly to provide new information to the public including new offerings and activities.
  - The <u>Facebook page</u> is also used as a tool to post weather cancellations and other pertinent information needed in a timely manner.
  - In 2023-2024 the Recreation Department worked closely with the Mayor's Office, Chief Administrative Office, Public Facilities and Health Department to provide updates and helpful information to the public in a timely manner.

#### FY 2024-2025 PROPOSED GENERAL FUND BUDGET RECREATION PROGRAMS PROGRAM HIGHLIGHTS

Goals	Original target	Actual or	Reason for shortfall/success.
	percentage (%)	Estimated	
	of goals to be	percentage (%)	
	completed July	of goals achieved	
	- June (2023-	July-June (2023-	
	2024).	2024).	
FY 2023-2024 Short-Term (ST)			
Goals (Less than 1 year).			
ST#1	100%	80%	Recreation Department coordinated a full
			variety of recreation programs and
			activities, both indoor and outdoor.
ST#2	100%	100%	Youth Sports Leagues in partnership with
			the Board of Education were programmed
			as scheduled adhering to local and state
			guidelines.
ST#3	100%	90%	Increased job opportunities were provided
			to youth and young adults.
ST#4	100%	90%	Leadership and Staff was fully provided.
FY 2023-2024 Medium-Term			
(MT) Goals (1-5 Years).	1000/	0.00/	
MT#1	100%	90%	Recreation Department coordinated a full
			variety of recreation programs and
			activities, both indoor and outdoor.
MT#2	100%	90%	Recreation Department assisted with the
			senior population, providing support and
			assistance.
FY 2023-2024 Long-Term (LT)			
Goals (Greater than 5 years).			
LT#1	100%	80%	Recreation Department will continue to
			foster relationships and partnerships with
			other city departments and community
			organizations for long-term success over
			the next 5-10 years.
LT#2	100%	90%	Web Content has become the most
			effective communication tool and method
			to provide immediate news and
			information to the public and will expand
			even greater over the next 5-10 years.
	1	I	even greater over the next J-10 years.

# FY 2024-2025 PROPOSED GENERAL FUND BUDGETRECREATION PROGRAMSAPPROPRIATION SUPPLEMENT

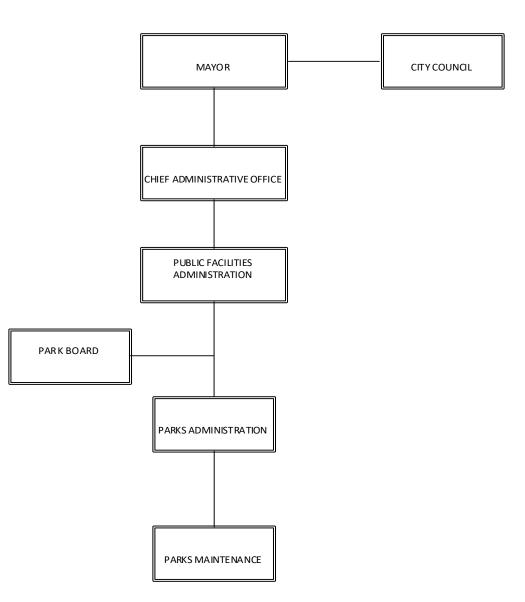
#### APPROPRIATION SUPPLEMENT

							FY 2025	
					FY 2024	FY 2025	Mayor	FY25 Mayor
			FY 2022	FY 2023	Modified	Requested		Prop. Vs FY24
Org#	Object#	Object Description	Actuals	Actuals	Budget	Budget	Budget	Mod. Budget
01350	RECREATION							
	51000	FULL TIME EARNED PAY	304,931	277,064	288,714	298,960	298,960	-10,246
	51100	PT TEMP/SEASONAL EARNED PA	338,794	280,055	400,000	400,000	400,000	0
01	PERSONNEL SE		643,725	557,119	688,714	698,960	698,960	-10,246
	51108	REGULAR 1.5 OVERTIME PAY	111,003	96,505	75,000	75,000	75,000	C
	51111	SNOW REMOVAL OVERTIME	4,846	275	0	0	0	C
	51116	HOLIDAY 2X OVERTIME PAY	7,037	9,523	2,000	2,000	2,000	C
	51122	SHIFT 2 - 1.5X OVERTIME	1	274	48,000	48,000	48,000	C
	51128	SHIFT 3 - 1.5X OVERTIME	738	769	0	0	0	C
	51136	TEMP SHIFT 3 DIFFERENTIAL	549	671	0	0	0	C
	51138	NORMAL STNDRD SHIFT DIFFER	747	283	0	0	0	C
	51140	LONGEVITY PAY	3,825	3,075	3,225	3,375	3,375	-150
	51156	UNUSED VACATION TIME PAYOU	6,378	7,949	0	0	0	C
02	OTHER PERSO	NNEL SERV	135,125	119,324	128,225	128,375	128,375	-150
	52360	MEDICARE	11,098	9,691	9,841	9,930	9,930	-89
	52385	SOCIAL SECURITY	24,591	17,569	9,932	10,453	10,453	-521
	52504	MERF PENSION EMPLOYER CONT	72,038	79,416	74,036	61,644	62,251	11,785
	52917	HEALTH INSURANCE CITY SHARE	63,271	31,675	32,940	45,100	45,100	-12,160
)3	FRINGE BENEF	ITS	170,999	138,351	126,749	127,127	127,734	-985
	53610	TRAINING SERVICES	500	600	1,000	1,000	1,000	(
	53720	TELEPHONE SERVICES	0	0	14	14	14	C
	53725	TELEVISION SERVICES	0	0	20	20	20	(
	54505	ARTS & CRAFT SUPPLIES	2,588	2,682	1,000	5,000	5,000	-4,000
	54555	COMPUTER SUPPLIES	800	400	300	8,500	800	-500
	54560	COMMUNICATION SUPPLIES	3,482	1,665	1,660	3,660	3,660	-2,000
	54595	MEETING/WORKSHOP/CATERING FOOD	20,197	23,604	31,000	25,000	25,000	6,000
	54670	MEDICAL SUPPLIES	4,265	3,966	4,629	4,629	4,629	C
	54675	OFFICE SUPPLIES	1,245	1,177	1,268	1,268	1,268	C
	54720	PAPER AND PLASTIC SUPPLIES	590	0	602	602	602	C
	54725	POSTAGE	0	0	4	4	4	C
	54745	UNIFORMS	7,770	6,998	10,800	10,800	10,800	(
	55045	VEHICLES	324,955	35,000	40,000	40,000	70,000	-30,000
	55155	OFFICE EQUIPMENT RENTAL/LEAS	2,232	4,402	2,900	2,400	2,400	500
	55165	PARKS EQUIPMENT	9,405	22,066	29,405	34,405	34,405	-5,000
	55195	SPORTING EQUIPMENT	10,868	12,859	13,000	13,000	13,000	(
	55205	TRANSPORTATION EQUIPMENT	80	0	80	80	80	(
)4	OPERATIONAL		388,975	115,418	137,682	150,382	172,682	-35,000
,4	56175	OFFICE EQUIPMENT MAINT SRVCS	600	600	2,400	600	600	1,800
	56180	OTHER SERVICES	19,257	2,459	6,203	7,103	7,103	-900
	56250	TRAVEL SERVICES	5,500	2,439 3,480	0,203 2,100	3,000	3,000	-900
	59015	PRINTING SERVICES	5,500 500	3,480 0	2,100 500	500	500	-900
05	SPECIAL SERVI		25,857	6,539	11,203	11,203	11,203	C
	RECREATION		1,364,681	936,752	1,092,573	11,205 1,116,047	1,138,954	-46,381

This page left blank intentionally.

#### MISSION STATEMENT

The mission of the Parks Department is to improve and provide well-maintained, enjoyable park grounds and facilities to enhance the quality of life for all City residents, visitors and businesses in our diverse City; to preserve and protect parks and open spaces; to provide opportunities for active and passive recreation; and to maintain the landscapes, structures, water bodies, and woodlands that exist within these areas. In addition, it is our goal to monitor and replace playgrounds that are deteriorated and/or fail to meet ADA standards to provide a safe and aesthetically pleasing recreational environment.



#### FY 2024-2025 PROPOSED GENERAL FUND BUDGET PARKS ADMINISTRATION BUDGET DETAIL

REV	VENUE SUMMARY	Man					
Org#	Object Description			FY 2024		FY 2025	FY25 Mayor
		FY 2022	FY 2023	Modified	FY 2025	Mayor	Prop. Vs FY24
		Actuals	Actuals	Budget	Requested	Proposed	Mod. Budget
01355	PARKS ADMINISTRATION						
	41314 SPRINT-KENNEDY STADIUM RENT	36,501	47,147	36,501	0	0	-36,501
	41316 T-MOBILE RENT KENNEDY STADIUM	44,833	43,510	54,751	54,751	54,751	0
	41623 SEASIDEANDBEARDSLEYCHECKPOINT	464,626	521,867	450,000	500,000	500,000	50,000
	41624 KENNEDY STADIUM RENTAL	0	0	2,200	2,200	2,200	0
	41625 PARK STICKERS	36,065	35,051	30,000	30,000	30,000	0
	41629 WONDERLAND OF ICE - RENT	156,000	227,500	156,000	156,000	156,000	0
	41632 CITY CONCESSIONS	6,675	3,843	5,000	5,000	5,000	0
	41633 APARTMENT RENTAL	8,400	13,000	12,000	12,000	12,000	0
	41635 FAIRCHILDWHEELERGOLFCOURSEREVE	2,264,683	2,603,826	2,100,000	2,200,000	2,200,000	100,000
	41675 BALLFIELD RENTAL	0	0	3,000	3,000	3,000	0
	41676 SEASIDE PARK RENTAL	0	0	500,000	500,000	500,000	0
	45341 W.I.C.C ANNUAL LEASE	16,391	16,883	16,391	17,389	17,389	998
	45342 FAIRCHILDWHEELERRESTAURANTREVE	84,500	80,030	78,000	90,000	90,000	12,000
01355	PARKS ADMINISTRATION	3,118,674	3,592,657	3,443,843	3,570,340	3,570,340	126,497

#### APPROPRIATION SUMMARY

Org#	<b>Object Description</b>					FY 2025	
				FY 2024	FY 2025	Mayor	FY25 Mayor
		FY 2022	FY 2023	Modified	Requested	Proposed	Prop. Vs FY24
		Actuals	Actuals	Budget	Budget	Budget	Mod. Budget
01355 PARKS	ADMINISTRATION						
01	PERSONNEL SERVICES	148,090	139,990	175,539	181,802	181,802	-6,263
02	OTHER PERSONNEL SERV	9,267	2,106	7,350	7,350	7,350	0
03	FRINGE BENEFITS	73,290	69,366	90,998	57,270	57,634	33,363
04	OPERATIONAL EXPENSES	2,263	2,699	2,994	2,994	2,994	0
		232,910	214,161	276,881	249,416	249,780	27,100

#### PERSONNEL SUMMARY

							FY24	FY25	FY25 Mayor	FY25 Mayor
		FY24	FY25				Modified	Requested	Proposed	Prop. Vs FY24
Org Code	Title	Budget	Budget	VAC.	NEW	UNF.	Budget	Budget	Budget	Mod. Budget
PROJECT MANAGER		1.00	1.00	0.00	0.00	0.00	108,000	108,000	108,000	0
01355000 P	AYROLL CLERK (40 HOURS)	1.00	1.00	0.00	0.00	0.00	67,539	73,802	73,802	-6,263
PARKS ADMINISTRATION		2.00	2.00	0.00	0.00	0.00	175,539	181,802	181,802	-6,263

#### FY 2024-2025 PROPOSED GENERAL FUND BUDGET PARKS ADMINISTRATION PROGRAM HIGHLIGHTS

				INCOL		UTLIC	1115
	ACTUAL	ACTUAL	ACTUAL	ACTUAL	6 MONTH	ESTIMATED	ESTIMATE
SERVICE INDICATORS	2019-2020	2020-2021	2021-2022	2022-2023	2023-2024	2023-2024	2024-202
PARKS							
Developed Acreage	1,212	1,212	1,212	1,212	1,212	1,212	1,21
Undeveloped Acreage (1)	75.5	75.5	75.5	75.5	75.5	75.5	75.
Golf Course Acreage (36 holes)	320	320	320	320	320	320	32
Total Park Acreage	1,352	1,352	1,352	1,352	1,352	1,352	1,35
Park Acreage per 1,000 residents	9.6	9.6	9.6	9.6	9.6	9.6	9.
Number of Parks	47	47	47	52	52	52	5
Number of Esplanades Maintained (37,006 linear feet)	18	18	18	18	18	18	1
Number of Playgrounds	25	25	25	26	26	26	2
Number of Splash Pads	15	15	15	15	15	15	1
Number of Tennis Courts	20.5	20.5	20.5	20	20	20	2
Basketball Courts	16	16	16	16	16	16	1
Baseball/Softball Fields	28	28	28	28	28	28	2
Football and/or Soccer Fields	26	26	26	26	26	26	2
Total Acreage of Athletic Fields	74	74	74	74	74	74	7
Pickle Ball Courts	0	0	0	8	8	8	1
Bocce Courts	2	2	2	0	0	0	
Ice Skating Facilities	1	1	1	1	1	1	
Horseshoe Lanes	5	5	5	4	4	4	
Beaches	4	4	4	4	4	4	
Beach Acreage	20	20	20	20	20	20	2
Miles of Walking, Hiking & Bicycle Trails	8	8	8	8.5	8.5	8.5	8.
Parks Stickers Issued (2)	18,000	17,000	20,500	22,500	12,000	21,000	21,00
Revenue from Parks Stickers	\$17,305	\$33,370	\$36,065	\$35,050	\$4,500	\$35,000	\$35,00
Checkpoint Revenues Beardsley & Seaside Park	\$349,272	\$337,952	\$464,626	\$521,876	\$271,973	\$475,000	\$475,00
PARK MAINTENANCE							
Est. Irrigation Inspections/Repairs/Pipe work	N/A	N/A	N/A	0	0	500	50
Garbage cans emptied, One Armed Bandit (21 locations)	300	300	300	300	300	300	30
Grass effectively mowed and maintained (acres)	1,800	1,800	1,800	1,800	1,800	1,800	1,80
Baseball/Softball Fields maintained	28	28	28	28	28	28	2
Football and/or Soccer Fields maintained	26	26	26	26	25	25	2
Playgrounds Inspected, including swingsets	25	25	25	26	26	26	2
Bathrooms Cleaned & maintained (Permanent)	21	21	21	21	21	21	2
Parks Maintenance Full Time Equivalents	59	59	59	59	59	59	5
TREE & LANDSCAPE MAINTENANCE							
Total Trees in Bridgeport (Estimated)	19,200	19,150	19,150	19,500	19,500	19,650	19,65
Tree Maintenance Work* (Contractual & In-House)	2000	2000	2000	2000	2000	2000	200
Percentage of trees maintained	10%	10%	10%	10%	10%	11%	119
Outsourced Tree Maintenance Jobs*	700	700	700	700	700	800	80
Tree Maintenance Expenditures	\$181,568	\$328300*	\$353,951	\$246,601	\$158,412	\$215,000	\$250,00
Percentage of Trees Pruned	6%	5%	3%	4%	5%	6%	7
Tree Pruning Expenditures	\$90,000	\$60,000	\$114,900	\$85,000	\$70,000	\$110,000	\$135,000
Cost per tree pruned	\$200	\$200	\$200/ \$250	\$250	\$250	\$250	\$25
Trees Planted*	50	40	40	200	100	200	20

CITY OF BRIDGEPORT, CONNECTICUT

#### FY 2024-2025 PROPOSED GENERAL FUND BUDGET PARKS ADMINISTRATION PROGRAM HIGHLIGHTS

I AKKS ADMINIS I KATION				INOC		IIOIILI	01115
	ACTUAL	ACTUAL	ACTUAL	ACTUAL	6 MONTH	ESTIMATED	ESTIMATED
SERVICE INDICATORS	2019-2020	2020-2021	2021-2022	2022-2023	2023-2024	2023-2024	2024-2025
EVENT SUPPORT							
Large Events (4)	50	22	53	76	43	75	75
Small Activity Permits Issued (5)	150	93	34	242	162	300	300
Senior Citizen Resident Stickers Issued	300	1080	925	4500	400	1000	1000
Non-Resident Day Passes Sold (Beardsley & Seaside)	2,000	1,000	3,500	4,500	2,000	4,500	4,500
Food Concessions Open at Seaside Park	1	0	1	1	1	1	1
Revenues from Seaside Park Rental**	\$4,750 n/a		\$10,062	\$452,858	\$0	\$455,000	\$455,000
REVENUES							
Revenue from Parks Stickers	\$5,695	\$33,370	\$36,065	\$35,050	\$4,550	\$35,000	\$35,000
Checkpoint Revenues Beardsley & Seaside Park	\$349,272	\$337,952	\$464,626	\$521,867	\$271,973	\$475,000	\$475,000
Revenues from Seaside Park Rental**	\$4,750	n/a	\$10,062	\$452,858	\$0	\$455,000	\$455,000
Golf Course Revenues	\$1,447,588	\$2,428,180	\$2,264,683	\$2,603,826	\$1,531,284	\$2,475,000	\$2,475,000
All Other Parks Revenues	\$269,211	\$312,024	\$359,900	\$351,882	\$156,407	\$350,000	\$313,000
Total Parks and Recreation Revenues	\$2,076,516	\$3,111,526	\$3,135,336	\$3,965,483	\$1,964,214	\$3,790,000	\$3,753,000

\*Tree Maintenance Expenditures actuals include arborist contracted services only taken from General Fund operational expenses

(not in-house tree work completed nor utility vegetation management).

\*\* Seaside Park Rental Revenues are contained in Recreation Budget 01350000-41676. Please note the \$ amount listed here indicates Seaside Park Rental Fees included in Recreation Budget Line 0135500-41676 for City Concessions, which were all related to locations within Seaside Park.

- 1. To continue providing the best quality of service to City residents and visitors throughout over 50 parks and open spaces we maintain while prioritizing safety and cleanliness. (MG3)
- 2. To continue to work closely with the Administration, Parks Board of Commissioners, Police Department, Public Facilities, and all City Departments and residents of Bridgeport to ensure safe recreational havens are available in all parks. This includes continued implementation of standardized wayfinding signage for all parks, posting Rules and Regulations signs in highly visible areas to inform the public and deter vandalism. (MG3)
- 3. To enhance, maintain and protect the urban tree canopy through proper tree care and maintenance practices. Finalize tree plotting/inventory for a baseline mapping of best practice planting locations, therefore implementing citywide street tree plantings and encourage residents to engage in environmental stewardship in their neighborhoods while strengthening their sense of community. (MG3)
- 4. To Increase Expanded Training Opportunities and Professional Development for Parks & Recreation staff. (MG3)

#### FY 2024 - 2025 SHORT TERM GOALS (To be achieved within one (1) year or less):

- Continue to provide parks and facilities that are clean and safe on a daily basis for the Bridgeport community and to support events and activities that promote the health and well- being of all Bridgeport residents. This includes daily maintenance and/or renovations of all park playgrounds and splash pads, fields, picnic areas and restrooms. (MG3)
- 2. On-going projects:
  - a) Complete the Seaside West Playground Modernization Project.
  - b) Complete Reservoir Ave. pollinator pathway and resting space for the neighborhood.
  - c) Continue making progress replacing outdated pieces of equipment in the Parks fleet through the Parks Capital Equipment request for funding to help the Parks Maintenance Division keep parks clean and operations running smoothly.
- 3. Assemble and/or prepare funding support packages for park projects already in progress or nearing completion, either through grant applications, capital requests or other public/private partnerships. (MG3)
  - a) Kennedy Stadium Repairs and Improvements.
  - b) B.J. Brown Park new playground and splash pad development.
  - c) Seaside and Beardsley Park Pavilion development.
- 4. Create and facilitate venues and safe spaces for more outdoor health, fitness and recreation activities for all Bridgeport residents to enjoy including the following:
  - a) Expanding Outdoor Fitness Campaign at Seaside Park (MG3)
- 5. Develop a safe and reliable venue for economic growth on the local level for healthy and enjoyable food access. This includes a new request for proposals to award and provide service for Beardsley Park. (MG3, MG2)
- 6. Create a more comprehensive beautification plan encompassing several different parks and neighborhood corridors that shall not only provide plantings at monuments in parks but also enhance corridors in key gateways with a plethora of improvements. This may also include working with Public Facilities to introduce receptacles, hanging planters onto existing decorative lamp posts and/or concrete planters in select visible locations in partnership with local community groups and organizations for a greater impact. Also, collaborative efforts involving tree planting not only in parks but also on City streets where tree canopy may have been lost due to pests, development, old age and other environmental factors. (MG3)
- 7. Continue to support Groundwork Bridgeport and "The Nature Conservancy" "Growing Our Forest Together" Connecticut Urban Forest Council to plant upwards of 200 trees this year. Continuing with portion of the 1.7 million IRA grant for continued tree plantings, inventory, and maintenance staff. (MG3)
- 8. Expanding partnerships with D.E.E.P., Ash Creek Conservancy and various environmental agencies regarding the protection and revitalization of the St. Mary's Sand Spit Resiliency Efforts in partnership with the town of Fairfield. (MG3)

### FY 2024 – 2025 MEDIUM-TERM GOALS (To be achieved within 1-5 years):

- 1. Create and facilitate venues and safe spaces for more outdoor health, fitness and recreation activities for all Bridgeport residents to enjoy including the following:
  - a) Construct a new running track at Kennedy Stadium and improve stadium areas to make it safer and more enjoyable for the public while also increasing the opportunity for expanded programming.
  - b) Construct new facilities at Went Field including picnic areas, play areas and a neighborhood walking track.

- c) Enhance picnic areas at Beardsley Park and Seaside Parks as well as other neighborhood parks such as Newfield, Went Field with new picnic tables, grills and other amenities. In certain park areas consider the introduction of inter-generational recreation areas, dog parks, fitness spaces and picnic pavilion shelters in the effort to provide additional comfort for residents and park visitors.
- d) Update outdated playground equipment at Nanny Goat/Lafayette, Seaside, Washington, William Barnum Lot and West Side II, and review areas where certain playgrounds or family amenities may be able to be introduced such as at Clinton Park and James Brown/Waterview Park and Success.
- e) Expand the amenities at Success Park including walking path and lighting. (MG3)
- 2. Streamline all internal park-permit processing and communications within all departments involved and integrate a web-based application. Update the Parks and Recreation Department Website with help from the Public Facilities Administration, ITS and the Office of Communications to better communicate information about the Bridgeport Park System, its programs and various events. Revise small and large event permitting processes so that a better structure is in place to cover City costs and/or generate revenue to stabilize costs and provide a platform for the department to recoup expenses for event support and related costs that put an additional burden on limited City resources. (MG1, MG7)
- 3. Improve existing facilities to promote health and well-being in the Bridgeport community. The department shall review areas where heavily used fields can be updated with synthetic turf and other updated and upgraded amenities to improve playing areas. (MG1, MG3)
  - a) Central High School, Kennedy Stadium Diamond 1, field areas can accommodate multiple uses if updated with a new layout and surface.
  - b) Start engaging with numerous stakeholders to beautify, better define and make safe streetscape around Old Mill Green as part of the ongoing development of the neighborhood of the East Side and Boston Ave, Mill Hill. This may require increased communication with the Public Facilities and Engineering Departments and the State Department of Transportation to enhance and make the open space thoroughfare safer for the benefit of the community.

#### FY 2024 - 2025 LONG-TERM GOALS (To be achieved in greater than 5 years):

- Explore opportunities for increased collaboration and public/private partnerships to enhance arts, culture, events, and programming in the parks through sponsorships and collaboration. (MG2)
- 2. Start the assessment, improvements and promotion of available walking trails located within the Bridgeport Park system. During COVID-19 pandemic, the public interest in finding parks and areas to maintain social distance and enjoy the outdoors were heightened. (MG3)
- 3. Identify green economic improvement opportunities to make parks more environmentally sound and resilient whether it be through green infrastructure, sustainable initiatives and/or other climate change initiatives. This may take on the form of electronic charging stations in certain parks or park areas, decreasing waste and increasing recycling and improving energy efficiency by incorporating LED upgrades to sports field lighting where the City can gain significant savings in energy expenditures. This also includes evaluating possible new facility locations where Parks Maintenance Division Operations can be based, planning and possible relocation if needed. (MG6)
- 4. Develop paving program throughout all park roadways and parking lots. Areas will need to be assessed individually and sourced accordingly.

### FY 2023 – 2024 GOALS STATUS UPDATE:

1. To continue the best quality of service to City residents and visitors throughout over 50 parks and open spaces we maintain while prioritizing safety and cleanliness. *Ongoing and in progress. The Perry Memorial Arch Project Phase I is being prepared for bid and construction in 2024. Phase I shall replace the roof and interior plumbing to prevent further water damage to stabilize the historical monument. Phase II is planned in the subsequent year.* 

#### NOTABLE COMPLETED PROJECTS:

Nanny Goat Basketball courts have been completely renovated with new cement base, posts, baskets and new paint via Sourcewell contract # 060518-AST. The new courts also have 8 refurbished bench areas for teams/visitors.



WentField Playground area has been renovated, incorporating tributes from the P.T. Barnum Circus, ranging from "tent areas" and various circus animals as part of the décor.



### CITY OF BRIDGEPORT, CONNECTICUT

Wentfield Park area handball courts were completed, including a double-sided wall and play area outlined with new paint and striping.



McGovern Park Playground was completed in late spring Omnia Contract # 201700135. Project included the addition of various new apparatus including expanded sensory A.D.A. equipment.



We added a new dog park area at Success Park. The area includes two separate areas for small and large breeds. The areas also included the installation of benches and decorative fire hydrants!



#### OTHER NOTABLE ACCOMPLISHMENTS:

- 1. The parks department completed the renovation of the Seaside West Bathroom pergolas, with new wooden structures including columns and vibrant paint.
- 2. With the help of D.E.E.P. developed a shoreline protection program in the effort to help protect Horseshoe Crabs during spawning season. This effort will help to set a best practice precedent for other municipalities to follow.
- 3. St Mary's sidewalk restoration and installation of the continued railing system were completed in mid-summer. This process unified the existing wood rail system extending to the end of the cement sidewalk, closest to the "sand spit area".
- 4. Extended protection of the St. Mary's spit and intertidal flat areas. This area is currently being surveyed by "Landtech", an environmental firm contacted by the Aspetuck Land Trust and Ash Creek Conservation Association in effort to provide further data concerning the on-going erosion caused in part by dredging process by the Town of Fairfield. The area has also been adversely affected by visitors "digging" for sandworms and other bait that has caused further damage to soils, sediment and vegetation.



CITY OF BRIDGEPORT, CONNECTICUT

#### FY 2024-2025 PROPOSED GENERAL FUND BUDGET PARKS ADMINISTRATION APPROPRIATION SUPPLEMENT

- 5. The City is continuing the process of replacing outdated pieces of equipment in the Parks fleet through the Parks Capital Equipment allocation to help the Parks Maintenance Division in the effort to keep parks clean and operations running smoothly. The Department of Parks and Recreation is working very closely with the Public Facilities Municipal Garage and the Public Facilities Administration.
- 6. The Parks Department is researching options to increase efficiency with our field-striping procedures by testing new modernized, robotic line sprayers.
- 7. The furnishing and installation of three L.E.D. boards, one at Beardsley Zoo and two at Seaside, has been completed. The new boards help communicate ongoing and upcoming events and information on a daily basis.

Crala	Ontainal toward	Astual	Deepen for the utfall /
Goals	Original target	Actual or	Reason for shortfall/success.
	percentage (%) of goals to be	Estimated	
	•	percentage (%)	
	completed July	of goals	
	- June (2023-	achieved July-	
	2024).	June (2023-	
		2024).	
FY 2023-2024 Short-Term (ST)			
Goals (Less than 1 year).			
ST#1 To Continue to provide	100%	100%	All parks and facilities were operational
clean and safe parks and			throughout season with daily cleaning and
facilities			services.
ST#2 Completion of on-going	90%	90%	Several projects have been completed
projects.			within the past year and also initiated
			projects for completion this year.
ST #3 To prepare funding	50%	50%	Half are long term projects, now ramping
support through grants, capital			up quickly while others are simply in the
or other.			initial phase of discovery.
	050/	05%	Caraida Outdana Fitzana Carazina avancias
ST #4 To create and facilitate	85%	85%	Seaside Outdoor Fitness Campaign exercise
venues and safe spaces for			area was completed in fall 2023. With
outdoor health, fitness and			anticipation for extending the area in 2024.
recreation.			
ST#5 To provide a venue for	75%	75%	Only (1) concession stand was open at
healthy food access in parks			West Beach Bathhouse in the 2023 season
			however a pilot food truck program was
			conducted as well. Much is still needed to
			expand and improve the pilot food truck
			program.
ST#6 To create more			Focus areas around specific monuments at
beautification opportunities in	85%	85%	Seaside were completed and in parks
parks and neighborhoods			citywide. Tree planting was conducted at
_			various locations on city streets and in
			parks.
FY 2022-2023 Medium-Term			
(MT) Goals (1-5 Years).			
MT#1 To create and facilitate	50%	85%	More can be done to facilitate future
health and fitness venues in			health and fitness venues across the city of
parks			Bridgeport and to support the local

			community through targeted
			improvements.
MT#2 To Streamline all park and recreation dept. permitting	25%	25%	Initial work has commenced to prepare for online permitting and integration into a new operating system with ITS facilitation and guidance. Credit Card processing at checkpoints and at the Parks and Recreation Office for park stickers was greatly improved for the season. Parks Board has requested the Dept. evaluate all revenues associated with facilitating events at City parks.
MT#3 To Improve existing facilities	50%	50%	Partially completed. In progress to be initiated in 2023-2024.
FY 2023-2029 Long-Term (LT) Goals (Greater than 5 years).			
LT#1 To explore collaboration, public private partnerships	10%	25%	Initial Parks and Recreation Dept. needs- assessment for a thorough citywide analysis is recommended to be better positioned at achieving this goal.
LT#2 Increase Parks Administration and Parks Maintenance Full Time Staff	0%	0%	Recommendation to review based on parks needs assessment to be initiated.
LT#3 To Start Trail Assessments and Improvements	5%	5%	Ongoing.
LT#4 To identify green economic improvement opportunities	5%	5%	Ongoing.

# FY 2024-2025 PROPOSED GENERAL FUND BUDGET PARKS ADMINISTRATION APPROPRIATION SUPPLEMENT

#### APPROPRIATION SUPPLEMENT

							FY 2025	
					FY 2024	FY 2025	Mayor	FY25 Mayor
			FY 2022	FY 2023	Modified	Requested	Proposed	Prop. Vs FY24
Org#	Object	# Object Description	Actuals	Actuals	Budget	Budget	Budget	Mod. Budget
01355	PARKS ADMIN	VISTRATION						
	51000	FULL TIME EARNED PAY	148,090	139,990	175,539	181,802	181,802	-6,263
01	PERSONNEL S	ERVICES	148,090	139,990	175,539	181,802	181,802	-6,263
	51108	<b>REGULAR 1.5 OVERTIME PAY</b>	3,524	381	6,000	6,000	6,000	0
	51140	LONGEVITY PAY	2,888	1,725	1,350	1,350	1,350	0
	51156	UNUSED VACATION TIME PAYOU	2,856	0	0	0	0	0
02	OTHER PERSO	NNEL SERV	9,267	2,106	7,350	7,350	7,350	0
	52360	MEDICARE	2,057	1,934	2,218	2,577	2,577	-359
	52385	SOCIAL SECURITY	0	1,545	5,628	5,628	5,628	0
	52504	MERF PENSION EMPLOYER CONT	29,519	25,647	44,859	37,069	37,433	7,426
	52917	HEALTH INSURANCE CITY SHARE	41,713	40,240	38,293	11,996	11,996	26,297
03	FRINGE BENE	FITS	73,290	69,366	90,998	57,270	57,634	33,363
	53725	TELEVISION SERVICES	1,138	1,315	1,610	1,610	1,610	0
	54675	OFFICE SUPPLIES	1,125	1,384	1,384	1,384	1,384	0
04	OPERATIONA	L EXPENSES	2,263	2,699	2,994	2,994	2,994	0
01355	PARKS ADMIN	VISTRATION	232,910	214,161	276,881	249,416	249,780	27,100

#### Luis Burgos Manager

#### REVENUE SUMMARY

## Not Applicable

#### APPROPRIATION SUMMARY

Org#		<b>Object Description</b>					FY 2025	
					FY 2024	FY 2025	Mayor	FY25 Mayor
			FY 2022	FY 2023	Modified	Requested	Proposed	Prop. Vs FY24
			Actuals	Actuals	Budget	Budget	Budget	Mod. Budget
01356	PARKS	MAINTENANCE SERVICES						
	01	PERSONNEL SERVICES	1,390,915	1,671,972	1,328,798	1,443,605	1,343,930	-15,132
	02	OTHER PERSONNEL SERV	267,608	262,921	125,260	122,700	122,700	2,560
	03	FRINGE BENEFITS	506,496	539,421	491,287	409,228	390,019	101,268
	04	OPERATIONAL EXPENSES	500,319	560,217	769,074	782,574	804,074	-35,000
	05	SPECIAL SERVICES	409,500	483,533	511,678	726,678	561,678	-50,000
			3,074,837	3,518,063	3,226,098	3,484,785	3,222,401	3,697

#### PERSONNEL SUMMARY

							FY24	FY25	FY25 Mayor	FY25 Mayor
		FY24	FY25				Modified	Requested	Proposed	Prop. Vs FY24
Org Code	Title	Budget	Budget	VAC.	NEW	UNF.	Budget	Budget	Budget	Mod. Budget
	PUBLIC WORKS FOREMAN II	1.00	1.00	0.00	0.00	0.00	70,075	133,787	70,075	C
	MANAGER OF ROADWAY AND PARKS S	1.00	1.00	0.00	0.00	0.00	75,578	75,578	75,578	C
	PLUMBER	1.00	1.00	0.00	0.00	0.00	97,822	100,422	100,422	-2,600
	MAINTAINER I (GRADE I)	5.00	5.00	0.00	0.00	0.00	208,335	244,298	208,335	C
	MAINTAINER I (GRADE II)	4.00	4.00	1.00	0.00	0.00	174,974	171,650	171,650	3,324
	MAINTAINER II	1.00	1.00	0.00	0.00	0.00	43,609	52,465	52,465	-8,856
	MAINTAINER IV	1.00	1.00	0.00	0.00	0.00	60,405	60,405	60,405	C
	SENIOR CHECKPOINT ATTENDANTS (P/T)	0.00	0.00	0.00	0.00	0.00	108,000	115,000	115,000	-7,000
01356000	MAINTAINER I (GRADE I) -SEASONAL	0.00	0.00	0.00	0.00	0.00	490,000	490,000	490,000	(
PARKS MA	AINTENANCE SERVICES	14.00	14.00	1.00	0.00	0.00	1,328,798	1,443,605	1,343,930	-15,132

# PARKS MAINTENANCE

# FY 2024-2025 PROPOSED GENERAL FUND BUDGETANCEAPPROPRIATION SUPPLEMENT

#### APPROPRIATION SUPPLEMENT

							FY 2025	
					FY 2024	FY 2025	Mayor	FY25 Mayor
			FY 2022	FY 2023	Modified	Requested	Proposed	Prop. Vs FY24
Org#	Object#	Object Description	Actuals	Actuals	Budget	Budget	Budget	Mod. Budget
01356	PARKS MAINT	ENANCE SERVICES						
	51000	FULL TIME EARNED PAY	690,301	736,859	730,798	838,605	738,930	-8,132
	51100	PT TEMP/SEASONAL EARNED PA	700,614	935,112	598,000	605,000	605,000	-7,000
01	PERSONNEL SI	ERVICES	1,390,915	1,671,972	1,328,798	1,443,605	1,343,930	-15,132
	51102	ACTING PAY	26	0	0	0	0	0
	51104	TEMPORARY ACTING 2X OVERTI	366	913	0	0	0	0
	51106	REGULAR STRAIGHT OVERTIME	4,366	3,459	0	0	0	0
	51108	REGULAR 1.5 OVERTIME PAY	220,211	223,413	100,000	100,000	100,000	0
	51111	SNOW REMOVAL OVERTIME	1,247	170	0	0	0	0
	51116	HOLIDAY 2X OVERTIME PAY	22,264	13,831	15,000	15,000	15,000	0
	51122	SHIFT 2 - 1.5X OVERTIME	232	843	1,000	1,000	1,000	0
	51128	SHIFT 3 - 1.5X OVERTIME	2,947	842	1,000	1,000	1,000	0
	51136	TEMP SHIFT 3 DIFFERENTIAL	4,310	4,440	1,500	1,500	1,500	0
	51138	NORMAL STNDRD SHIFT DIFFER	2,161	1,099	0	0	0	0
	51140	LONGEVITY PAY	8,070	8,640	6,760	4,200	4,200	2,560
	51156	UNUSED VACATION TIME PAYOU	1,407	5,271	0	0	0	C
)2	OTHER PERSO	NNEL SERV	267,608	262,921	125,260	122,700	122,700	2,560
	52360	MEDICARE	22,273	27,175	18,010	20,000	18,555	-545
	52385	SOCIAL SECURITY	41,140	60,133	10,267	26,156	19,976	-9,709
	52504	MERF PENSION EMPLOYER CONT	182,447	203,336	177,257	156,646	145,062	32,195
	52917	HEALTH INSURANCE CITY SHARE	260,635	248,777	285,753	206,426	206,426	79,327
)3	FRINGE BENEF	TS	506,496	539,421	491,287	409,228	390,019	101,268
	53050	PROPERTY RENTAL/LEASE	0	0	1,255	1,255	1,255	0
	53435	PROPERTY INSURANCE	0	15,458	17,000	19,000	19,000	-2,000
	53610	TRAINING SERVICES	0	125	759	759	759	0
	53705	ADVERTISING SERVICES	265	1,019	2,837	2,837	2,837	0
	53720	TELEPHONE SERVICES	1,666	-36	3,000	3,000	3,000	0
	53905	EMP TUITION AND/OR TRAVEL REIM	0	0	1,000	1,000	1,000	0
	54005	AGRICULTURAL PARTS	360	1,083	1,481	1,481	1,481	C
	54010	AUTOMOTIVE PARTS	7,017	9,025	7,685	7,685	7,685	C
	54025	ROADWAY PARTS	5,670	4,682	5,675	5,675	5,675	C
	54030	PERMITS	0	125	555	555	555	C
	54530	AUTOMOTIVE SUPPLIES	3,871	2,505	4,200	4,200	4,200	C
	54535	TIRES & TUBES	8,000	7,885	8,000	8,000	8,000	(
	54540	<b>BUILDING MATERIALS &amp; SUPPLIE</b>	29,843	53,008	48,000	48,000	48,000	C
	54545	CLEANING SUPPLIES	18,929	16,975	21,580	21,580	21,580	0
	54555	COMPUTER SUPPLIES	500	0	500	500	500	0
	54560	COMMUNICATION SUPPLIES	107	0	607	607	607	0
	54585	ELECTRICAL SUPPLIES	1,100	1,100	1,100	1,100	1,100	0
	54610	DIESEL	36,701	39,466	70,000	70,000	70,000	0
	54615	GASOLINE	32,526	30,820	45,000	45,000	45,000	0

PARKS MAINTENANCE

# FY 2024-2025 PROPOSED GENERAL FUND BUDGETJTENANCEAPPROPRIATION SUPPLEMENT

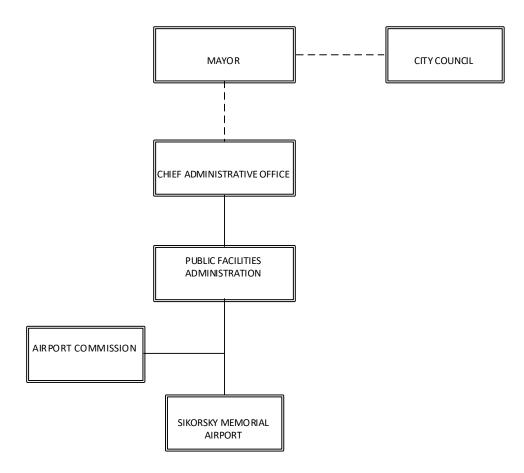
# APPROPRIATION SUPPLEMENT (Cont'd)

							FY 2025	
					FY 2024	FY 2025	Mayor	FY25 Mayor
			FY 2022	FY 2023	Modified	Requested	Proposed	Prop. Vs FY24
Org#	Object#	Object Description	Actuals	Actuals	Budget	Budget	Budget	Mod. Budget
	54620	HEATING OIL	9,916	3,500	6,000	6,000	6,000	0
	54635	GASES AND EQUIPMENT	718	777	799	799	799	0
	54640	HARDWARE/TOOLS	29,937	31,961	35,000	35,000	35,000	0
	54650	LANDSCAPING SUPPLIES	217,351	226,962	260,000	260,000	260,000	0
	54680	OTHER SUPPLIES	1,497	0	1,540	1,540	1,540	0
	54690	PUBLIC FACILITIES SUPPLIES	0	0	560	560	560	0
	54710	PARKS SUPPLIES	17,947	17,899	18,007	18,007	18,007	0
	54715	PLUMBING SUPPLIES	12,919	17,175	40,000	40,000	40,000	0
	54720	PAPER AND PLASTIC SUPPLIES	11,941	14,478	25,000	30,000	28,000	-3,000
	54735	ROADWAY SUPPLIES	1,528	409	1,528	1,528	1,528	0
	54745	UNIFORMS	4,494	5,297	5,900	5,900	5,900	0
	54750	TRANSPORTATION SUPPLIES	935	0	935	935	935	0
	54755	TRAFFIC CONTROL PRODUCTS	9,213	11,994	15,000	15,000	15,000	0
	55035	AUTOMOTIVE SHOP EQUIPMENT	231	0	250	250	250	0
	55080	ELECTRICAL EQUIPMENT	6,303	6,478	6,806	6,806	6,806	0
	55110	HVAC EQUIPMENT	2,800	1,000	3,000	3,000	3,000	0
	55120	LANDSCAPING EQUIPMENT	15,849	27,197	42,795	42,795	72,795	-30,000
	55145	EQUIPMENT RENTAL/LEASE	8,660	5,974	58,500	65,000	58,500	0
	55150	OFFICE EQUIPMENT	0	410	497	497	497	0
	55165	PARKS EQUIPMENT	0	4,688	5,000	5,000	5,000	0
	55205	TRANSPORTATION EQUIPMENT	1,524	779	1,524	1,524	1,524	0
	55215	WELDING EQUIPMENT	0	0	200	200	200	0
04 0	OPERATIONAI	- EXPENSES	500,319	560,217	769,074	782,574	804,074	-35,000
	56045	BUILDING MAINTENANCE SERVICE	13,465	15,141	15,995	15,995	15,995	0
	56060	CONSTRUCTION SERVICES	1,793	3,463	3,463	3,463	3,463	0
	56125	LANDSCAPING SERVICES	284,200	362,695	380,000	595,000	430,000	-50,000
	56140	LAUNDRY SERVICES	5,429	4,479	7,080	7,080	7,080	0
	56170	OTHER MAINTENANCE & REPAIR S	54,271	55,325	55,000	55,000	55,000	0
	56180	OTHER SERVICES	18,108	13,630	20,000	20,000	20,000	0
	56185	PUBLIC FACILITIES SERVICES	3,085	2,391	3,085	3,085	3,085	0
	56215	REFUSE SERVICES	2,000	2,000	2,000	2,000	2,000	0
	56220	ROADWAY SERVICES	300	0	300	300	300	0
	56225	SECURITY SERVICES	26,849	24,409	24,756	24,756	24,756	0
05 5	SPECIAL SERV	CES	409,500	483,533	511,678	726,678	561,678	-50,000
01356 F	PARKS MAINT	ENANCE SERVICES	3,074,837	3,518,063	3,226,098	3,484,785	3,222,401	3,697

This page left blank intentionally.

#### MISSION STATEMENT

The Mission of the Bridgeport-Sikorsky Airport is to operate effectively in accordance with the regulations of the Federal Aviation Administration (14CFR Part 139). Our objectives include, maximizing the airport's economic & public service value to the City and the region and providing a safe and secure aviation facility for general aviation and the public.



#### FY 2024-2025 PROPOSED GENERAL FUND BUDGET SIKORSKY MEMORIAL AIRPORT BUDGET DETAIL

#### Thomas Norko Acting Manager

#### **REVENUE SUMMARY**

Org#	<b>Object Description</b>			FY 2024		FY 2025	FY25 Mayor
		FY 2022	FY 2023	Modified	FY 2025	Mayor	Prop. Vs FY24
		Actuals	Actuals	Budget	Requested	Proposed	Mod. Budget
01375 AIR	RPORT						
413	304 LANDING RIGHTS	0	33,566	0	0	0	0
415	501 PARKING FEES	0	0	0	0	0	0
415	502 TRANSIENT REVENUE	103,223	66,624	100,000	100,000	65,000	-35,000
415	503 SECURITY BADGES	1,260	20	1,000	1,000	1,000	0
415	504 TIE DOWN	22,690	24,395	35,000	35,000	25,000	-10,000
415	505 T-HANGARS	68,700	61,100	66,540	66,540	66,540	0
415	506 HANGER RENTALS	283,654	774,423	1,187,831	1,187,831	1,187,831	0
415	507 ANNUAL BASE RENT	188,754	428,531	206,363	206,363	206,363	0
415	08 OPERATING CERTIFICATE FEE	900	1,700	1,200	1,200	1,200	0
415	509 % OF GROSS	102,221	323,045	100,000	100,000	200,000	100,000
415	510 FUEL FLOWAGE FEE	58,963	34,008	65,000	65,000	35,000	-30,000
01375 AIR	RPORT	830,365	1,747,413	1,762,934	1,762,934	1,787,934	25,000

#### APPROPRIATION SUMMARY

Org#	<b>Object Description</b>					FY 2025	
				FY 2024	FY 2025	Mayor	FY25 Mayor
		FY 2022	FY 2023	Modified	Requested	Proposed	Prop. Vs FY24
		Actuals	Actuals	Budget	Budget	Budget	Mod. Budget
01375 AIRPC	DRT						
01	PERSONNEL SERVICES	603,870	531,407	635,446	661,947	661,947	-26,501
02	OTHER PERSONNEL SERV	150,542	145,315	59,762	59,912	59,912	-150
03	FRINGE BENEFITS	380,231	343,756	350,704	256,380	257,571	93,133
04	OPERATIONAL EXPENSES	348,765	311,806	506,671	506,671	421,671	85,000
05	SPECIAL SERVICES	143,677	134,914	169,996	169,996	169,996	0
		1,627,085	1,467,198	1,722,579	1,654,906	1,571,097	151,482

#### PERSONNEL SUMMARY

							FY24	FY25	FY25 Mayor	FY25 Mayor
		FY24	FY25				Modified	Requested	Proposed	Prop. Vs FY24
Org Code	Title	Budget	Budget	VAC.	NEW	UNF.	Budget	Budget	Budget	Mod. Budget
	ASSISTANT SPECIAL PROJECT MANA	1.00	1.00	0.00	0.00	0.00	63,225	69,088	69,088	-5,863
	PUBLIC WORKS FOREMAN II	1.00	1.00	0.00	0.00	0.00	65,827	67,949	67,949	-2,122
	AIRPORT CERTIFICATION SPECIALI	5.00	5.00	2.00	0.00	0.00	256,429	277,128	277,128	-20,699
	SUPERINTENDENT OF OPERATIONS	1.00	1.00	0.00	0.00	0.00	91,892	91,892	91,892	0
	AIRPORT MANAGER	1.00	1.00	1.00	0.00	0.00	114,464	114,464	114,464	0
01375000	AIRPORT SERVICEMAN II	1.00	1.00	0.00	0.00	0.00	43,609	41,426	41,426	2,183
AIRPORT		10.00	10.00	3.00	0.00	0.00	635,446	661,947	661,947	-26,501

CITY OF BRIDGEPORT, CONNECTICUT

#### FY 2024-2025 PROPOSED GENERAL FUND BUDGET SIKORSKY MEMORIAL AIRPORT PROGRAM HIGHLIGHTS

	ACTUAL	ACTUAL	ACTUAL	ACTUAL	6 MONTH	ESTIMATED	ESTIMATED
SERVICE INDICATORS	2019-2020	2020-2021	2021-2022	2022-2023	2023-2024	2023-2024	2024-2025
SIKORSKY AIRPORT							
Flight Operations Annually	53,063	62,638	60,679	71,168	29,543	62,000	65,000
Helicopter flights*	2000	2,500	6,068	3,442	1,337	2,555	3,000
Aircrafts housed on the field*	155	180	180	180	180	180	185
Percentage Local Flights	52	55%	41%	61%	60%	60%	60%
Percentage Single Engine Aircraft*	60	70%	70%	70%	70%	70%	70%
Percentage Multiengine Aircraft*	40	30%	30%	30%	30%	30%	30%
Percentage Military Aircraft*	1	1%	1%	1%	1%	1%	1%
Tower operations	56,983	65,934	64,007	74,095	30,973	64,403	68,000
Last FAA Certification Inspection	N/A	N/A	Jun-22	May-23	N/A	May-24	May-24
Airport Improvement Program (federal funding)	649,447	485,590	280,000	0	0	0	2,070,000
k/ + ! +   )							

\*(estimated)

#### FY 2024 - 2025 SHORT TERM GOALS (To be achieved within one (1) year or less):

- 1. Continue to reverse operating deficit and achieve financial self-sufficiency.
- 2. Pursue necessary pavement and phased runway safety and object free area repairs to Runway 11-29.

#### FY 2024 - 2025 MEDIUM-TERM GOALS (To be achieved within 1-5 years):

- 1. Pursue flooding feasibility study and assessment.
- 2. Develop an obstruction removal project.
- 3. Fencing Improvement plan accepted and is waiting for FAA approval.

#### FY 2024 - 2025 LONG-TERM GOALS (To be achieved in greater than 5 years):

- 1. Regain commercial airline service while continuing to support corporate, private, and general aviation.
- 2. Continue to replace airport maintenance and snow removal vehicles as they approach their service life limits.
- 3. Replace old taxiway edge lighting with new energy saving LEDs, upgrade electrical wiring to be placed in conduit.

### FY 2023 – 2024 GOALS STATUS UPDATE:

- 1. <u>Runway 11-29 Repairs</u>: *Received approval to revise language allowing for the previously awarded Department of Economic and Community Development (DECD) grant to be authorized without prior stipulations. Grant contracts are in process and the repairs are anticipated for Summer 2024.*
- 2. <u>Vehicle Replacement</u>: *New maintenance vehicle has been identified to replace one of the older vehicles.*

### FY 2023 – 2024 ADDITIONAL TARGETED ACCOMPLISHMENTS:

1. The City of Bridgeport and the Connecticut Airport Authority continue to coordinate and are nearing agreement on basic terms concerning an expanded relationship and the future operation and development of the airport.

# FY 2024-2025 PROPOSED GENERAL FUND BUDGET SIKORSKY MEMORIAL AIRPORT PROGRAM HIGHLIGHTS

Goals	Original target percentage (%) of goals to be completed July - June (2023- 2024).	Actual or Estimated percentage (%) of goals achieved July- June (2023- 2024).	Reason for shortfall/success.
FY 2023-2024 Short-Term (ST)			
Goals (Less than 1 year).			
ST#1 (grant close)	50	50	On going process
ST#2 (RW11-29 repair)	50	50	Consultant picked and has plan developed with a goal of completion in the summer of 2024.
FY 2023-2024 Medium-Term			
(MT) Goals (1-5 Years).			
MT#1 (projects)	10	10	
MT#2 (commercial service)	0	0	
MT#3 (deficit)	0	0	Need continued market rent evaluation as well as adding tenants to vacant buildings and/or develop all undeveloped airport property.
FY 2023-2024 Long-Term (LT)			
Goals (Greater than 5 years).			
LT#1 (fencing)	50	50	In final stages of development
LT#2 (vehicle replacement)	50	50	Slow process that needs FAA funding sources to complete.

# FY 2024-2025 PROPOSED GENERAL FUND BUDGET SIKORSKY MEMORIAL AIRPORT APPROPRIATION SUPPLEMENT

## APPROPRIATION SUPPLEMENT

							FY 2025	
					FY 2024	FY 2025	Mayor	FY25 Mayor
			FY 2022	FY 2023	Modified	Requested	Proposed	Prop. Vs FY24
Org#	Object#	Object Description	Actuals	Actuals	Budget	Budget	Budget	Mod. Budget
01375	AIRPORT							
	51000	FULL TIME EARNED PAY	603,870	531,407	635,446	661,947	661,947	-26,501
01	PERSONNEL SI	ERVICES	603,870	531,407	635,446	661,947	661,947	-26,501
	51106	REGULAR STRAIGHT OVERTIME	8,518	2,936	0	0	0	0
	51108	<b>REGULAR 1.5 OVERTIME PAY</b>	42,799	54,163	15,000	15,000	15,000	0
	51116	HOLIDAY 2X OVERTIME PAY	15,464	11,564	5,273	5,273	5,273	0
	51122	SHIFT 2 - 1.5X OVERTIME	41,087	42,924	15,000	15,000	15,000	0
	51124	SHIFT 2 - 2X OVERTIME	3,033	1,349	5,010	5,010	5,010	0
	51128	SHIFT 3 - 1.5X OVERTIME	25,927	24,899	12,000	12,000	12,000	0
	51130	SHIFT 3 - 2X OVERTIME	0	0	1,000	1,000	1,000	0
	51136	TEMP SHIFT 3 DIFFERENTIAL	2,520	1,912	1,000	1,000	1,000	0
	51138	NORMAL STNDRD SHIFT DIFFER	0	0	2,704	2,704	2,704	0
	51140	LONGEVITY PAY	5,956	4,313	2,775	2,925	2,925	-150
	51156	UNUSED VACATION TIME PAYOU	5,238	1,255	0	0	0	0
02	OTHER PERSO	NNEL SERV	150,542	145,315	59,762	59,912	59,912	-150
	52360	MEDICARE	9,091	8,837	7,859	9,022	9,022	-1,163
	52385	SOCIAL SECURITY	1,935	1,483	4,809	17,043	17,043	-12,234
	52504	MERF PENSION EMPLOYER CONT	136,872	140,932	145,819	121,482	122,673	23,146
	52917	HEALTH INSURANCE CITY SHARE	232,333	192,504	192,216	108,833	108,833	83,383
03	FRINGE BENEF	FITS	380,231	343,756	350,704	256,380	257,571	93,133
	53110	WATER UTILITY	24,313	23,887	30,000	30,000	30,000	0
	53120	SEWER USER FEES	25,078	26,000	26,000	26,000	26,000	0
	53130	ELECTRIC UTILITY SERVICES	81,467	64,684	82,343	82,343	82,343	0
	53140	GAS UTILITY SERVICES	19,471	22,974	25,000	25,000	25,000	0
	53420	LIABILITY INSURANCE	26,790	30,790	38,000	38,000	38,000	0
	53605	MEMBERSHIP/REGISTRATION FEES	412	0	412	412	412	0
	53610	TRAINING SERVICES	11,670	8,101	16,670	16,670	16,670	0
	53705	ADVERTISING SERVICES	793	0	793	793	793	0
	53905	EMP TUITION AND/OR TRAVEL REIM	1,796	0	1,925	1,925	1,925	0
	54010		12,479	4,994	12,491	12,491	, 12,491	0
	54030	PERMITS	1,810	330	1,480	1,480	1,480	0
	54535	TIRES & TUBES	2,210	1,181	2,244	2,244	2,244	0
	54540	<b>BUILDING MATERIALS &amp; SUPPLIE</b>	10,162	8,117	9,206	, 9,206	, 9,206	0
	54545	CLEANING SUPPLIES	22	0	1,140	1,140	1,140	
	54560	COMMUNICATION SUPPLIES	4,489	1,527	4,555	4,555	4,555	
	54585	ELECTRICAL SUPPLIES	1,371	1,375	11,375	11,375	11,375	
	54610	DIESEL	4,000	5,500	12,000	12,000	12,000	0
	54615	GASOLINE	15,000	15,000	19,000	19,000	19,000	0
	54635	GASES AND EQUIPMENT	3,342	3,500	3,500	3,500	3,500	0
	54640	HARDWARE/TOOLS	1,152	632	2,300	2,300	2,300	0
	54650	LANDSCAPING SUPPLIES	7,345	7,343	7,427	7,427	7,427	
	54675	OFFICE SUPPLIES	3,079	2,266	3,079	3,079	3,079	0
	54700	PUBLICATIONS	1,265	319	1,265	1,265	1,265	
	54720	PAPER AND PLASTIC SUPPLIES	354	345	386	386	386	0
	54735	ROADWAY SUPPLIES	8,391	7,232	14,400	14,400	14,400	0

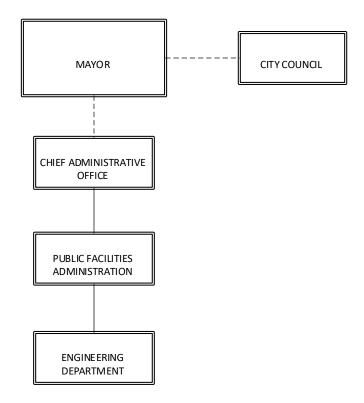
### FY 2024-2025 PROPOSED GENERAL FUND BUDGET SIKORSKY MEMORIAL AIRPORT APPROPRIATION SUPPLEMENT

## APPROPRIATION SUPPLEMENT (Cont'd)

							FY 2025	
					FY 2024	FY 2025	Mayor	FY25 Mayor
			FY 2022	FY 2023	Modified	Requested	Proposed	Prop. Vs FY24
Org#	Object#	Object Description	Actuals	Actuals	Budget	Budget	Budget	Mod. Budget
	54745	UNIFORMS	2,094	1,430	3,363	3,363	3,363	0
	54755	TRAFFIC CONTROL PRODUCTS	900	896	900	900	900	0
	55080	ELECTRICAL EQUIPMENT	599	345	600	600	600	0
	55120	LANDSCAPING EQUIPMENT	524	250	696	696	696	0
	55145	EQUIPMENT RENTAL/LEASE	0	0	700	700	700	0
	55155	OFFICE EQUIPMENT RENTAL/LEAS	3,964	2,650	5,021	5,021	5,021	0
	55175	PUBLIC SAFETY EQUIPMENT	59,894	63,759	70,000	70,000	70,000	0
	55190	ROADWAY EQUIPMENT	2,900	2,830	2,900	2,900	2,900	0
	55205	TRANSPORTATION EQUIPMENT	8,453	2,551	93,500	93,500	8,500	85,000
	55530	OFFICE FURNITURE	1,176	999	2,000	2,000	2,000	0
04	OPERATIONAL	L EXPENSES	348,765	311,806	506,671	506,671	421,671	85,000
	56035	TOWING SERVICES	299	0	750	750	750	0
	56045	BUILDING MAINTENANCE SERVICE	41,985	43,159	18,159	18,159	18,159	0
	56065	COMMUNICATION EQ MAINT SVCS	6,342	0	20,088	20,088	20,088	0
	56080	ENVIRONMENTAL SERVICES	903	1,480	1,480	1,480	1,480	0
	56130	LEGAL SERVICES	773	840	840	840	840	0
	56140	LAUNDRY SERVICES	973	1,750	4,200	4,200	4,200	0
	56170	OTHER MAINTENANCE & REPAIR S	5,770	8,813	10,129	10,129	10,129	0
	56180	OTHER SERVICES	58,485	50,518	83,799	83,799	83,799	0
	56215	REFUSE SERVICES	2,718	4,495	4,751	4,751	4,751	0
	59005	VEHICLE MAINTENANCE SERVICES	24,970	23,844	25,000	25,000	25,000	0
	59010	MAILING SERVICES	458	15	800	800	800	0
05	SPECIAL SERV	ICES	143,677	134,914	169,996	169,996	169,996	0
01375	AIRPORT		1,627,085	1,467,198	1,722,579	1,654,906	1,571,097	151,482

## MISSION STATEMENT

To provide engineering services to the City of Bridgeport's Departments and Commissions and to provide the public with a safe and efficient traffic system by making recommendations, administering public improvement projects, providing technical data, assistance, survey, design, preparation and maintenance of City record maps.



# Jon Urquidi Manager

#### **REVENUE SUMMARY**

Org#	Object Description		FY 2025	FY25 Mayor			
		FY 2022	FY 2023	Modified	FY 2025	Mayor	Prop. Vs FY24
		Actuals	Actuals	Budget	Requested	Proposed	Mod. Budget
01385 ENGINE	ERING						
41546 I	MAP SALES	1,376	396	3,000	3,000	3,000	0
01385 ENGINE	ERING	1,376	396	3,000	3,000	3,000	0

#### APPROPRIATION SUMMARY

Org#	<b>Object Description</b>					FY 2025	
				FY 2024	FY 2025	Mayor	FY25 Mayor
		FY 2022	FY 2023	Modified	Requested	Proposed	Prop. Vs FY24
		Actuals	Actuals	Budget	Budget	Budget	Mod. Budget
01385 ENGIN	EERING						
01	PERSONNEL SERVICES	751,492	794,885	1,224,887	1,241,703	1,222,392	2,495
02	OTHER PERSONNEL SERV	16,144	6,458	6,015	7,275	7,275	-1,260
03	FRINGE BENEFITS	298,323	355,449	616,717	502,440	489,969	126,748
04	OPERATIONAL EXPENSES	23,296	20,015	25,500	27,800	27,800	-2,300
05	SPECIAL SERVICES	875	2,023	2,380	2,380	2,380	0
		1,090,130	1,178,831	1,875,499	1,781,598	1,749,816	125,683

# ENGINEERING

#### PERSONNEL SUMMARY

							FY24	FY25	FY25 Mayor	FY25 Mayor
		FY24	FY25				Modified	Requested	Proposed	Prop. Vs FY24
Org Code	Title	Budget	Budget	VAC.	NEW	UNF.	Budget	Budget	Budget	Mod. Budget
	CITY ENGINEER	1.00	1.00	0.00	0.00	0.00	137,057	137,057	137,057	0
	ASSISTANT SPECIAL PROJECT MNGR	2.00	2.00	2.00	0.00	0.00	130,000	130,000	130,000	0
	ADMINISTRATIVE ASSISTANT*	0.00	1.00	0.00	1.00	0.00	0	0	69,104	-69,104
	SPECIAL PROJECTS COORDINATOR*	1.00	0.00	0.00	0.00	1.00	88,415	88,415	0	88,415
	ENGINEERING AID I (35 HRS)	1.00	1.00	0.00	0.00	0.00	47,427	51,825	51,825	-4,398
	ENGINEERING AID III	1.00	1.00	0.00	0.00	0.00	63,930	69,858	69,858	-5,928
	ENGINEERING AID IV	1.00	1.00	0.00	0.00	0.00	75,995	87,172	87,172	-11,177
	CIVIL ENGINEER I	2.00	2.00	0.00	0.00	0.00	169,618	162,680	162,680	6,938
	CIVIL ENGINEER II	1.00	1.00	0.00	0.00	0.00	102,329	106,965	106,965	-4,636
	PERMIT SUPERVISOR	1.00	1.00	0.00	0.00	0.00	99,419	87,000	87,000	12,419
	ELECTRICIAN	2.00	2.00	0.00	0.00	0.00	172,224	180,544	180,544	-8,320
	OFFICE COORDINATOR	1.00	1.00	0.00	0.00	0.00	57,118	58,832	58,832	-1,714
01385000	SPECIAL PROJECT MANAGER	1.00	1.00	0.00	0.00	0.00	81,355	81,355	81,355	0
ENGINEERING			15.00	2.00	1.00	1.00	1,224,887	1,241,703	1,222,392	2,495

\* The Special Projects Coordinator position is being transferred to the Health Department Administration account #01550000-51000 in FY25 to help reduce the backlog and maintain low volume of permits in the Health Department; while the Administrative Assistant position is being transferred from the Health Department Administration account #01550000-51000 into Engineering Department which has less workload.

ENGINEERING	,			PRO	GRAM I	HIGHL	GHTS
	ACTUAL	ACTUAL	ACTUAL	ACTUAL	6 MONTH	ESTIMATED	ESTIMATED
SERVICE INDICATORS	2019-2020	2020-2021	2021-2022	2022-2023	2023-2024	2023-2024	2024-2025
ENGINEERING							
Building permit applications received	767/59	418	751	799	380	710	800
Maps received for review	85	105	91	85	41	85	80
Record maps completed or revised	33	29	32	36	23	45	40
TRAFFIC SIGNAL CONTROL							
Average age	11	11	12	13	14	14	15
Average replacement cost/ intersection	\$400,000	\$400,000	\$400,000	\$500,000	\$500,000	\$500,000	\$550,000
Designs/modifications completed	6	5	6	6	6	7	13
Streets where traffic counted	6	9	19	14	4	5	14
Intersection improvement designs	2	5	6	6	6	7	13
VALUE OF CONTRACTS							
Engineering	\$6,187,623	\$6,940,000	\$9,723,000	\$8,256,000	\$8,256,000	\$9,237,000	\$10,000,000
Construction	\$10,384,939.3*	\$12,789,000	\$29,389,000	\$31,000,000	\$31,000,000	\$87,000,000	\$84,000,000
SURVEY CONTROL POINTS							
Number replaced	6	1	2	5	5	8	6
Number referenced	6	1	2	5	5	8	6
Survey and work requests	73	122	207	203	131	200	200
REQUESTS/ WRITTEN RESPONSES							
From City Council	5	20	12	15	10	30	30
From Planning, Zoning, ZBA	62	43	30	45	30	70	65
From Public	130	95	541	601	271	590	600
From Board of Police Commissioners	93	101	59	37	18	40	40
From Other	294	270	309	320	166	335	300
Counter Service	2,749	1,019	547	1,079	665	1,330	1,300
Special committee reports completed	0	0	0	1	1	1	2
Number of active projects	10	8	19	17	17	17	17
Number of permits obtained	19	18	18	18	8	12	10
Number of RFP's/RFQ's	4	4	5	5	2	5	4

FY 2024 - 2025 SHORT TERM GOALS (To be achieved within one (1) year or less):

- 1. Begin construction of replacement of Congress Street Bridge as a fixed span.
- 2. Complete construction of Seaside Landfill RCRA site in accordance with Department of Energy & Environmental Protection (DEEP) mandate.
- 3. Begin construction for the replacement of the Elton Rogers Park Dam as part of Phase 1 of the Ox Brook Flood Control Project (*originally delayed due to funding issues in FY24*).
- 4. Begin construction for the replacement of the State Street/Commerce Drive Bridge.
- 5. Complete design and permitting and begin construction for the replacement Woodrow Avenue Bridge Replacement.
- 6. Complete design and permitting for the replacement Chopsey Hill Road Bridge Replacement.
- 7. Begin design and permitting for a Roundabout on Noble Avenue at Beardsley Park Drive (originally delayed due to funding issues in FY24).
- 8. Complete design and permitting on the 15-368 Lafayette Circle Realignment project.
- 9. Complete construction on the 15-371 Seaview Avenue Corridor project.

#### ENGINEERING

#### PROGRAM HIGHLIGHTS

- 10. Begin construction of federally funded traffic signal project replacing 7 signals on Park Avenue (originally delayed due to funding issues in FY24).
- 11. Assist the School Board in implementing a school zone signage requirement for all new schools and retrofit existing schools with the appropriate signage.
- 12. Assist Public Facilities in Citywide paving.
- 13. Complete design and reconstruction of Newfield Boat ramp.
- 14. Begin assessments and conceptual designs for City flood control projects.

#### FY 2024 - 2025 MEDIUM-TERM GOALS (To be achieved within 1-5 years):

- 1. Complete construction for the replacement of the Elton Rogers Park Dam as part of Phase 1 of the Ox Brook Flood Control Project.
- 2. Complete construction of the replacement of the State Street/Commerce Drive Bridge.
- 3. Complete design and construction for the replacement Woodrow Avenue Bridge Replacement.
- 4. Complete design and construction for the replacement Chopsey Hill Road Bridge Replacement.
- 5. Complete construction for a Roundabout on Noble Avenue at Beardsley Park Drive.
- 6. Continue with enhancements to the City's traffic signal network and work with State officials to secure funding for traffic signal replacements.
- 7. Continue to prioritize bridge construction projects based on priority list developed through Bridge selection RFQ.
- 8. Design and construction of bridge projects as established by Bridge priority index.
- 9. Implementation of Flood control projects.
- 10. Complete design, permitting and construction of the Lafayette Circle Realignment project (15-368).
- 11. Complete construction of the Park Avenue traffic signal corridor. At a minimum 7 signals will be constructed in this time frame. Additional funding will be applied for and design of the remaining signals along the corridor will be completed along with the associated construction.
- 12. Assist the School Board in implementing a school zone signage requirement for all new schools and retrofit existing schools with the appropriate signage. As par to this we will look to develop a plan to install solar powered school zone flashers in City schools.
- 13. Finalize application to FEMA's CRS (Community Rating System) for flood insurance premium reduction. Through this program City residents can save between 5 and 40% on flood insurance premiums based on administrative functions within various departments and through the City's permitting process.
- 14. Continue to assist WPCA and Public Facilities with Small Municipal Separate Storm Sewer Systems (MS4) permitting.
- 15. Complete design, permitting and construction of the Congress Street Bridge replacement.
- 16. Procure funding through DEEP Clean Water funds for Citywide bioswale and green infrastructure projects.
- 17. Prioritize Citywide streets for yearly capital paving.
- 18. Coordinate with the Town of Fairfield to make improvements along Park Avenue for traffic calming and safety.

FY 2024 - 2025 LONG-TERM GOALS (To be achieved in greater than 5 years):

- 1. To maintain engineering maps, records and survey monument system, to aid and promote development in the City.
- 2. To provide technical assistance and data to City Departments, Commissions, Boards, residents and businesses of the City, and to respond efficiently to citizen requests and complaints to enhance the quality of life and aid in development.

- 3. Continue design and construction of the City 4 major flood control projects. Assist State representatives and other elected officials with bonding applications for Ox Brook, Island Brook, Northeast and Rooster River Flood Control projects.
- 4. Design and construction of bridge projects as established by Bridge priority index.
- 5. Continue to assist developers regarding Engineering best practices and City requirements for ongoing developments such as Steel Point, Downtown North, school building Committee and a multitude of private and private/public enterprises.
- 6. Coordinate with the Town of Trumbull, Town of Stratford and the Town of Fairfield to make improvements along Old Town Road for traffic calming and safety.

### FY 2023 – 2024 SHORT TERM GOALS STATUS UPDATE:

- 1. Begin construction of replacement of Congress Street Bridge as a fixed span. *Delayed due to funding*.
- 2. Complete construction of Seaside Landfill RCRA site in accordance with DEEP mandate. **90%** *complete.*
- 3. Complete construction for the replacement of the Elton Rogers Park Dam as part of Phase 1 of the Ox Brook Flood Control Project. *Delayed due to DEEP permit.*
- 4. Begin Construction for the replacement of the State Street/Commerce Drive Bridge. *Delayed due to Army Corp Permit.*
- 5. Complete design and permitting and begin construction for the replacement Woodrow Avenue Bridge Replacement. *Design on schedule.*
- 6. Complete design and permitting for the replacement Chopsey Hill Road Bridge Replacement. *Design on schedule.*
- 7. Complete design and permitting for a Roundabout on Noble Avenue at Beardsley Park Drive. *Delayed due to lack of funding but is now funded.*
- 8. Assist Public Facilities and OPED in administering Federal Aid and Capital Improvement projects such as South Park Ave streetscapes and Ash Creek Pedestrian bridge. *Ongoing.*
- 9. Complete design and permitting on the 15-368 Lafayette Circle Realignment project. *Delayed due to DOT sewer separation project.*
- 10. Complete construction on the 15-371 Seaview Avenue Corridor project. *Will be complete this year.*
- 11. Complete construction of federally funded traffic signal project replacing 7 signals on Park Avenue. *Delayed due to DOT DBE requirements. Will begin construction this year.*
- 12. Assist the School Board in implementing a school zone signage requirement for all new schools and to retrofit existing schools with the appropriate signage. *Ongoing*.
- 13. Assist Public Facilities in Citywide paving. *Complete for 2023. 2024 planning in progress.*
- 14. Complete demolition of Pleasure Beach Bridge. Project complete.
- 15. Complete design and reconstruction of Newfield Boat ramp. *Design complete and permitting in process, 2024 construction.*

### FY 2024 – 2025 MEDIUM-TERM GOALS STATUS UPDATE:

- 1. Complete construction for the replacement of the Elton Rogers Park Dam as part of Phase 1 of the Ox Brook Flood Control Project. *On schedule with some delays due to permits.*
- 2. Complete construction of the replacement of the State Street/Commerce Drive Bridge. **On** *schedule.*
- 3. Complete design and construction for the replacement Woodrow Avenue Bridge Replacement. *On schedule.*

#### ENGINEERING

- PROGRAM HIGHLIGHTS
- 4. Complete design and construction for the replacement Chopsey Hill Road Bridge Replacement. *On schedule.*
- 5. Complete design and permitting for a Roundabout on Noble Avenue at Beardsley Park Drive. **On** *schedule with some delays due to funding.*
- 6. Continue with enhancements to the City's traffic signal network and work with State officials to secure funding for traffic signal replacements. *Ongoing.*
- 7. Continue to prioritize bridge construction projects based on priority list developed through Bridge selection RFQ. *Ongoing.*
- 8. Design and construction of bridge projects as established by Bridge priority index. *Ongoing.*
- 9. Complete construction of Seaview Avenue Corridor project (15-371). Will be complete 2024.
- Complete design, permitting and construction of the Lafayette Circle Realignment project (15-368). *Delayed due to DOT sewer separation project.*
- 11. Complete construction of the Park Avenue traffic signal corridor. At a minimum 7 signals will be constructed in this time frame. Additional funding will be applied for and design of the remaining signals along the corridor will be completed along with the associated construction. *First phase* **2024.** *Subsequent phases in next 5 years.*
- 12. Assist the School Board in implementing a school zone signage requirement for all new schools and retrofit existing school with the appropriate signage. As par to this we will look to develop a plan to install solar powered school zone flashers in City schools. **Ongoing.**
- 13. Finalize application to FEMA's CRS (Community Rating System) for flood insurance premium reduction. Through this program City residents can save between 5 and 40% on flood insurance premiums based on administrative functions within various departments and through the City's permitting process. *Delayed due to FEMA resources*.
- 14. Continue to assist WPCA and Public Facilities with MS4 permitting. *Ongoing*.
- 15. Complete design, permitting and construction of the Congress Street Bridge replacement. *Delayed due to funding.*
- 16. Procure funding through DEEP Clean Water funds for Citywide bioswale and green infrastructure projects. *Ongoing*.
- 17. Prioritize Citywide streets for yearly capital paving. *Ongoing*.

### 2023 – 2024 LONG-TERM GOALS STATUS UPDATE:

- 1. To maintain engineering maps, records and survey monument system, to aid and promote development in the City. *Ongoing*.
- 2. To provide technical assistance and data to City Departments, Commissions, Boards, residents and businesses of the City, and to respond efficiently to citizen requests and complaints to enhance the quality of life and aid in development. **Ongoing.**
- 3. Continue design and construction of the City's 4 major flood control projects. Assist State representatives and other elected officials with bonding applications for Ox Brook, Island Brook, Northeast and Rooster River Flood Control projects. **Ongoing.**
- 4. Design and construction of bridge projects as established by Bridge priority index. *Ongoing*.
- 5. Continue to assist developers regarding Engineering best practices and City requirements for ongoing developments such as Steel Point, Downtown North, school building Committee and a multitude of private and private/public enterprises. *Ongoing*.
- 6. Coordinate with the Town of Trumbull, Town of Stratford and the Town of Fairfield to make improvements along Old Town Road for traffic calming and safety. **Ongoing.**

# ENGINEERING

# FY 2024-2025 PROPOSED GENERAL FUND BUDGET NG PROGRAM HIGHLIGHTS

Goals	Original target percentage (%)	Actual or Estimated	Reason for shortfall/success.
	of goals to be	percentage (%) of	
	completed July	goals achieved	
	- June (2023-	July-June (2023-	
	2024).	2024).	
FY 2020-2021 Short-Term			
Goals (Less than 1 year). ST#1	20%	0%	Will be bid in 2024. Delay funding.
ST#2	90%	100%	Will be completed 2024.
ST#3	50%	25%	Delayed by DEEP permit/EIE.
ST#4	50%	25%	Delayed due to ROW issues.
ST#5	50%	50%	
ST#6	50%	50%	
ST#7	25%	25%	
ST#8	50%	0%	Delayed due to other Local Transportation Capital Improvement Program (LOTCIP).
ST#9	90%	60%	DOT separation – Funding gap.
ST#10	100%	100%	
ST#11	50%	25%	Delayed by DOT DBE.
ST#12	100%	100%	
ST#13	100%	100%	
ST#14	100%	100%	
ST#15	100%	100%	
FY 2020-2021 Medium-Term			
<u>Goals (1-5 Years).</u>			
MT#1	50%	25%	Project delayed by DEEP contract EIE.
MT#2	50%	25%	Delayed due to ROW issues.
MT#3 MT#4	25% 25%	25% 25%	
MT#5	25%	0%	Other LOTCIP priorities.
MT#6	100%	100%	
MT#7	100%	100%	
MT#8	50%	50%	
MT#9	100%	100%	
MT#10	40%	20%	Delayed due to Funding gap DOT Sewer separation.
MT#11	25%	25%	
MT#12	100%	100%	Project required rebid.
MT#13	100%	75%	FEMA delayed due to Covid.
MT#14	100%	100%	
MT#15	35%	35%	Delayed due to funding.

ENGINEERING

### PROGRAM HIGHLIGHTS

MT#16	20%	20%	
MT#17	100%	100%	
FY 2021-2022 Long-Term (LT) Goals (Greater than 5 years).			
LT#1	100%	100%	
LT#2	100%	100%	
LT#3	10%	10%	
LT#4	20%	20%	
LT#5	100%	100%	
LT#6	5%	5%	

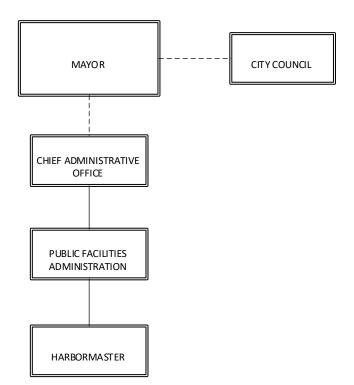
### APPROPRIATION SUPPLEMENT

							FY 2025	
					FY 2024	FY 2025	Mayor	FY25 Mayor
			FY 2022	FY 2023	Modified	Requested	Proposed	Prop. Vs FY24
Org#	Object#	# Object Description	Actuals	Actuals	Budget	Budget	Budget	Mod. Budget
01385	ENGINEERING	ì						
	51000	FULL TIME EARNED PAY	751,492	794,885	1,224,887	1,241,703	1,222,392	2,495
01	PERSONNEL S	ERVICES	751,492	794,885	1,224,887	1,241,703	1,222,392	2,495
	51106	REGULAR STRAIGHT OVERTIME	20	0	0	0	0	C
	51108	REGULAR 1.5 OVERTIME PAY	907	248	0	0	0	0
	51140	LONGEVITY PAY	4,695	4,980	6,015	7,275	7,275	-1,260
	51156	UNUSED VACATION TIME PAYOU	10,521	1,229	0	0	0	C
02	OTHER PERSO	NNEL SERV	16,144	6,458	6,015	7,275	7,275	-1,260
	52360	MEDICARE	10,278	10,746	14,513	16,798	16,485	-1,972
	52385	SOCIAL SECURITY	799	1,432	10,330	8,060	11,647	-1,317
	52504	MERF PENSION EMPLOYER CONT	141,704	168,156	312,157	254,667	238,961	73,196
	52917	HEALTH INSURANCE CITY SHARE	145,542	175,115	279,718	222,915	222,876	56,842
03	FRINGE BENE	FITS	298,323	355,449	616,717	502,440	489,969	126,748
	53605	MEMBERSHIP/REGISTRATION FEES	2,359	2,984	3,500	4,000	4,000	-500
	53610	TRAINING SERVICES	955	1,310	3,000	4,500	4,500	-1,500
	53705	ADVERTISING SERVICES	600	0	600	600	600	C
	53905	EMP TUITION AND/OR TRAVEL REIM	77	114	500	500	500	0
	54555	COMPUTER SUPPLIES	1,169	1,149	1,200	1,500	1,500	-300
	54640	HARDWARE/TOOLS	4,216	685	1,500	1,500	1,500	0
	54675	OFFICE SUPPLIES	4,758	4,788	4,800	4,800	4,800	C
	54705	SUBSCRIPTIONS	0	0	400	400	400	C
	55015	ENGINEERING EQUIPMENT	1,993	1,982	2,000	2,000	2,000	C
	55155	OFFICE EQUIPMENT RENTAL/LEAS	7,169	7,004	8,000	8,000	8,000	C
04	OPERATIONA	L EXPENSES	23,296	20,015	25,500	27,800	27,800	-2,300
	56175	OFFICE EQUIPMENT MAINT SRVCS	780	2,023	2,200	2,200	2,200	(
	59005	VEHICLE MAINTENANCE SERVICES	95	0	180	180	180	C
05	SPECIAL SERV	ICES	875	2,023	2,380	2,380	2,380	0
01385	ENGINEERING	i	1,090,130	1,178,831	1,875,499	1,781,598	1,749,816	125,683

This page left blank intentionally.

#### MISSION STATEMENT

The Harbormaster is responsible for the safe and efficient operation of Bridgeport's harbors and navigable waters. The Harbormaster works to ensure that all Homeland Security directives, as they pertain to port security, are implemented.



#### Ryan Conrad Manager

#### **REVENUE SUMMARY**

Not Applicable

#### APPROPRIATION SUMMARY

Org#	<b>Object Description</b>					FY 2025	
				FY 2024	FY 2025	Mayor	FY25 Mayor
		FY 2022	FY 2023	Modified	Requested	Proposed	Prop. Vs FY24
		Actuals	Actuals	Budget	Budget	Budget	Mod. Budget
01390 HARB	OR MASTER						
01	PERSONNEL SERVICES	0	0	80,943	87,194	87,194	-6,251
03	FRINGE BENEFITS	25,098	25,926	52,645	33,538	33,713	18,932
06	OTHER FINANCING USES	146,608	259,567	250,000	264,500	264,500	-14,500
		171,706	285,493	383,588	385,232	385,407	-1,819

PERSONNEL SUMMARY										
							FY24	FY25	FY25 Mayor	FY25 Mayor
		FY24	FY25				Modified	Requested	Proposed	Prop. Vs FY24
Org Code	Title	Budget	Budget	VAC.	NEW	UNF.	Budget	Budget	Budget	Mod. Budget
01390000 HARBO	RMASTER	1.00	1.00	0.00	0.00	0.00	80,943	87,194	87,194	-6,251
HARBORMASTER		1.00	1.00	0.00	0.00	0.00	80,943	87,194	87,194	-6,251

FY 2024-2025 PROPOSEI	) GENERAL FUND BUDGET
HARBOR MASTER	PROGRAM HIGHLIGHTS

			_				
	ACTUAL	ACTUAL	ACTUAL	ACTUAL		ESTIMATED	
SERVICE INDICATORS	2019-2020	2020-2021	2021-2022	2022-2023	2023-2024	2023-2024	2024-2025
HARBORMASTER							
Coastline patrolled (miles)	17	17	17	17	17	17	17
Area patrolled (sq. miles)	30	30	30	30	30	30	30
No. of staff hours 2*	2,720	2,720	2,720	2,720	2,720	2,720	2,720
Harbormaster fleet 1*	3+2+1	3+2	1+2	1+2	1+2	1+2	1+2
Boats moored	137	136	129	135	133	133	N/A
Mooring applications processed	137	136	129	135	133	133	N/A
Approved	137	136	129	135	133	133	N/A
New	24	21	26	19	32	32	N/A
Denied	1	3	6	2	1	1	N/A
REGULATORY ACTIVITIES							
Inspections/Mooring tackle 4*	154	0	140	155	6	6	160
Safety checks	23	20	14	12	7	7	N/A
Passed	16	14	7	4	4	4	N/A
Failed	4	6	7	8	6	4	N/A
Warnings	4	10	12	12	8	8	N/A
MARITIME ACTIVITIES							
General assistance	26	18	24	13	8	10	N/A
Navigational hazard assistance	9	12	11	18	10	14	N/A
Call backs	NA	N/A	N/A	N/A	N/A	N/A	N/A
Marine assisted requests	26	18	21	14	7	12	N/A
Vessels in distress	15	12	8	7	6	9	N/A
Search and rescue	4	7	5	6	3	4	N/A
Pump outs	3	1	3	4	2	3	N/A
Assistance to other agencies	11	4	5	8	4	6	N/A
HOMELAND SECURITY (4)							
Facility Security Officer No. of staff hours 3*	0	0	0	0	0	0	0
Conduct required Security Drills/Exercises	2	4	2	2	1+4	1+4	2
Administer Facility Security Plan 3*	0	0	0	0	0	0	0
Bridgeport Port Security Committee meetings	12	12	12	10	6	12	12
Area Maritime Security Committee meetings	12	12	12	10	6	12	12
Supervise installation of port security systems 3'	0	0	0	0	2	2	N/A

\*1 - Used vessels to assist Marine Police, Marine Fire, Parks Dept., Public Facilities and Lifeguards.

\*2 - Number of Staff hours - 1 Full time and 1 Seasonal

\*3 - There are no hours for Security Plan for the harbormaster because there is a Security Facilities Administrator in place.

Mooring Inspections are being conducted every other year, which leads to fluctuation in these numbers. , All moorings including moored docks will be inspected.

### FY 2024 - 2025 SHORT TERM GOALS (To be achieved within one (1) year or less):

- 1. Replace 17' vessel with 20'-22' Patrol Vessel. The current 17' is past its safe working life to fulfill the needs of this department. It is used for patrol, search and rescue, shallow water missions and to get under low bridges. This vessel will be purchased through the Harbor Commission. (MG1)
- 2. Replace engines on the Pleasure Beach Water Taxi "Lewis Howard Latimer" prior to opening in the Spring. These engines have very high hours and are in need of replacement. One engine blew at the end of the 2023 season. Awaiting United States Coast Guard (USCG) approval. (MG1)
- 3. Minimize the number of abandoned boats within the City of Bridgeport. This has become a major issue over the past few years. (MG3)

# FY 2024-2025 PROPOSED GENERAL FUND BUDGETHARBOR MASTERPROGRAM HIGHLIGHTS

- 4. Have the Newfield Ave boat ramp open for public use. Storms have damaged and undermined the ramp causing it to be shut down. The city is waiting for permits to be approved. (MG1)
- 5. Inspect all moorings for both Yacht Clubs and nonaffiliated applicants. (MG3)

FY 2024 - 2025 MEDIUM-TERM GOALS (To be achieved within 1-5 years):

- 1. Have the Pleasure Beach Water Taxi's Hull painted. The Water Taxi's hull is in need of paint due to constant docking in quick currents. The fenders have rubbed through parts of the paint. (MG3)
- 2. Apply for future Port Security Grants for vessel sustainability. (MG1, MG3)

### FY 2023 – 2024 ADDITIONAL TARGETED ACCOMPLISHMENTS:

- 1. Keep up with the annual recertification by United States Coast Guard on Search and Rescue.
- 2. Replaced engines on the 40' Landing Craft with new Suzuki 350's with no interruptions to service.
- 3. Had 133 mooring applicants with only one denial due to it being oversized.
- 4. Had a safe 2023 summer season on Pleasure Beach.
- 5. Recreational boater incidents in Bridgeport were low this year even with the expanding marinas and events.

Goals	Original target percentage (%) of goals to be completed July - June (2023- 2024).	Actual or Estimated percentage (%) of goals achieved July- June (2023- 2024).	Reason for shortfall/success.
FY 2023-2024 Short-Term (ST) Goals (Less than 1 year).			
ST#1	75	0	Storms damaged the ramp and had to be temporarily closed.
ST#2	100	100	Dock was replaced that was damaged during TS Isaias.
ST#3	100	100	Both engines were replaced.
ST#4	100	100	Successful season.
ST#5	100	100	
ST#6	100	100	
ST#7	100	100	
ST#8	100	100	No incidents.
ST#9	100	100	
ST#10	25	25	Most stops are due to lack of knowledge of rules and regulations.
ST#11	100	100	
ST#12	100	100	Attend biweekly meetings.
ST#13	100	100	Attend commission meetings along with biweekly High Speed Ferry meetings.
ST#14	10	10	Inspected private docks this year. 2024 will be the inspection of all moorings.

#### HARBOR MASTER

PROGRAM HIGHLIGHTS

FY 2023-2024 Medium-Term			
<u>(MT) Goals (1-5 Years).</u>			
MT#1	100	100	Replaced engines with new Suzuki's.
MT#2	0	0	Should be done in near future.
MT#3	0	0	Last year's Port Security Grant
			Program (PSGP) grant was limited.

#### APPROPRIATION SUPPLEMENT

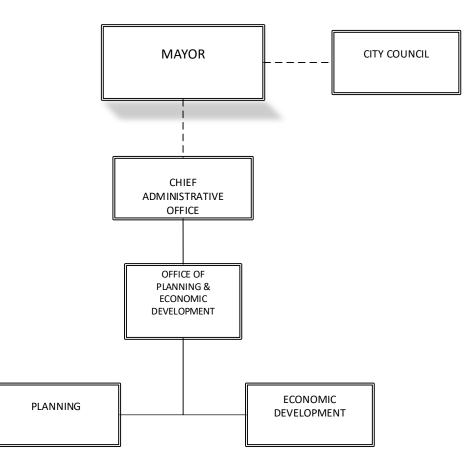
							FY 2025	
					FY 2024	FY 2025	Mayor	FY25 Mayor
			FY 2022	FY 2023	Modified	Requested	Proposed	Prop. Vs FY24
Org#	Object	# Object Description	Actuals	Actuals	Budget	Budget	Budget	Mod. Budget
01390	HARBOR MAS	STER						
	51000	FULL TIME EARNED PAY	0	0	80,943	87,194	87,194	-6,251
01	PERSONNEL S	ERVICES	0	0	80,943	87,194	87,194	-6,251
	52360	MEDICARE	0	0	1,174	1,176	1,176	-2
	52385	SOCIAL SECURITY	0	0	5,018	5,018	5,018	0
	52504	MERF PENSION EMPLOYER CONT	0	0	20,527	17,779	17,954	2,573
	52917	HEALTH INSURANCE CITY SHARE	25,098	25,926	25,926	9,565	9,565	16,361
03	FRINGE BENE	FITS	25,098	25,926	52,645	33,538	33,713	18,932
	53200	PRINCIPAL & INTEREST DEBT SERV	146,608	259,567	250,000	264,500	264,500	-14,500
06	OTHER FINAN	CING USES	146,608	259,567	250,000	264,500	264,500	-14,500
01390	HARBOR MAS	TER	171,706	285,493	383,588	385,232	385,407	-1,819

This page left blank intentionally.

# PLANNING & ECONOMIC DEVELOPMENT DIVISIONS OFFICE OF PLANNING & ECONOMIC DEVELOPMENT

#### MISSION STATEMENT

In direct support of Mayoral goals, and consistent with the objectives of *Plan Bridgeport* (the City's Master Plan of Conservation and Development), our mission is to advance the revitalization and redevelopment of the City by working to increase the tax base, to encourage job growth, to attract investment, to expand economic opportunity, to improve the built environment, and to enhance the natural environment so that Bridgeport may continue to become an ever more equitable, prosperous and desirable place to live, work, invest, and play.



# FY 2024-2025 PROPOSED GENERAL FUND BUDGET ECONOMIC DEVELOPMENT BUDGET DETAIL

## Thomas Gill Manager

#### REVENUE SUMMARY

Org#	Object Description			FY 2024		FY 2025	FY25 Mayor
		FY 2022	FY 2023	Modified	FY 2025	Mayor	Prop. Vs FY24
		Actuals	Actuals	Budget	Requested	Proposed	Mod. Budget
01450 OPED	ADMINISTRATION						
41318	3 1057 CONNECTICUT AVENUE RENT	6,002	6,002	0	0	0	0
41642	PARKING REVENUE-STATE	0	78,554	50,000	50,000	50,000	0
41686	5 PARKING REVENUE-ARENA	0	47,999	75,000	75,000	75,000	0
41687	7 PARKING REVENUE-AMPHITHEATER	0	0	85,000	85,000	85,000	0
41688	3 % OF TICKET SALES	0	54,574	0	0	0	0
45138	3 ANNUAL RENT-ARENA	281,944	300,000	300,000	300,000	300,000	0
45140	) ANNUAL PILOT-AMPHITHEATER	196,118	350,000	250,000	250,000	250,000	0
45142	NAMING RIGHT- ARENA	0	0	0	0	0	0
45142	2 AMPHITHEATER BILL BOARD	0	0	50,000	50,000	50,000	0
4532	7 LAMAR	26,589	26,669	25,000	25,000	25,000	0
01450 OPEC	ADMINISTRATION	510,654	863,798	835,000	835,000	835,000	0

#### APPROPRIATION SUMMARY

Org#	<b>Object Description</b>					FY 2025	
				FY 2024	FY 2025	Mayor	FY25 Mayor
		FY 2022	FY 2023	Modified	Requested	Proposed	Prop. Vs FY24
		Actuals	Actuals	Budget	Budget	Budget	Mod. Budget
01450 OPED	ADMINISTRATION						
01	PERSONNEL SERVICES	1,180,861	1,102,289	1,228,775	1,278,100	1,278,100	-49,325
02	OTHER PERSONNEL SERV	20,787	19,071	6,300	5,100	5,100	1,200
03	FRINGE BENEFITS	573,081	511,796	588,363	513,501	516,068	72,295
04	OPERATIONAL EXPENSES	37,231	36,478	40,250	40,250	40,250	0
05	SPECIAL SERVICES	348,593	142,324	170,500	180,500	180,500	-10,000
06	OTHER FINANCING USES	6,844,754	7,625,698	8,280,000	9,290,000	9,290,000	-1,010,000
		9,005,307	9,437,655	10,314,188	11,307,451	11,310,018	-995,830

# FY 2024-2025 PROPOSED GENERAL FUND BUDGET ECONOMIC DEVELOPMENT BUDGET DETAIL

# PERSONNEL SUMMARY

							FY24	FY25	FY25 Mayor	FY25 Mayor
		FY24	FY25				Modified	Requested	Proposed	Prop. Vs FY24
Org Code	Title	Budget	Budget	VAC.	NEW	UNF.	Budget	Budget	Budget	Mod. Budget
	PROJECT MANAGER*	0.00	1.00	0.00	1.00	0.00	0	105,129	105,129	-105,129
	SPECIAL PROJECT COORDINATOR	1.00	1.00	0.00	0.00	0.00	83,842	83,842	83,842	C
	ASSISTANT SPECIAL PROJECT MANG	1.00	1.00	0.00	0.00	0.00	72,504	79,227	79,227	-6,723
	DESIGN REVIEW COORDINATOR	1.00	1.00	0.00	0.00	0.00	83,215	90,930	90,930	-7,715
	DEPUTY DIRECTOR - OPED	2.00	2.00	1.00	0.00	0.00	245,824	245,824	245,824	C
	CLERK	1.00	1.00	0.00	0.00	0.00	32,346	35,344	35,344	-2,998
	PLANNER 2	1.00	1.00	0.00	0.00	0.00	66,853	73,053	73,053	-6,200
	DIRECTOR - OPED	1.00	1.00	0.00	0.00	0.00	138,740	138,740	138,740	C
	PLANNING DIRECTOR	1.00	1.00	1.00	0.00	0.00	117,506	117,506	117,506	(
	EXECUTIVE ASSISTANT	1.00	1.00	0.00	0.00	0.00	75,000	81,418	81,418	-6,418
	PLANNER OPED	1.00	1.00	0.00	0.00	0.00	59,348	64,851	64,851	-5,503
	DIRECTOR EOD*	1.00	0.00	0.00	0.00	1.00	105,129	0	0	105,129
01450000	SR. ECONOMIC DEVELOPMENT ASSOC	2.00	2.00	0.00	0.00	0.00	148,468	162,236	162,236	-13,768
OPED ADM	<b>MINISTRATION</b>	14.00	14.00	2.00	1.00	1.00	1,228,775	1,278,100	1,278,100	-49,325

\* The Director Of EOD position has been reclassified into Project Manager position in FY25 to correspond with the employee responsibility.

# FY 2024-2025 PROPOSED GENERAL FUND BUDGET ECONOMIC DEVELOPMENT PROGRAM HIGHLIGHTS

	ACTUAL	ACTUAL	ACTUAL	ACTUAL	6 MONTH	ESTIMATED	ESTIMATED
SERVICE INDICATORS	2019-2020	2020-2021	2021-2022	2022-2023	2023-2024	2023-2024	2024-2025
OFFICE OF PLANNING & ECONOMIC DEVELOPMENT							
ASSISTANCE							
Properties demolished (Marina Village contains multiple buildings)*	12	2	3	n/a	3	5	6
7 Year Enterprise Zone tax deferrals processed ^			0	0	0	0	1
Urban Jobs tax abatements processed (5 yr) ^			5	6	4	4	8
\$ value of proceeds; OPED managed property revenues (city owned)			\$135,000	\$1,264,000	\$1,464,000	\$1,464,000	\$1,264,000
# of grant funded projects managed (by # of grants)			14	4	13	13	13
RFPs/RFQs administered			1	4	3	3	3
# of new companies opened or relocated to BPT from staff action			5	1	2	2	3
# of companies expanded as a result of staff assistance			4	4	0	3	3
# of brownfields undergoing assessment under OPED direction			9	5	4	4	6
# of brownfields undergoing some form of remediation under OPED			5	3	4	7	4

# FY 2024 - 2025 SHORT TERM GOALS (To be achieved within one (1) year or less):

1. *Hotel Development* (MG2) - support development of a new hotel to the beginning of construction.

- Steelpointe Housing (MG2) support \$100MM, 420-unit project through substantial completion of construction.
- 3. *Davidson Fabrics (MG2)* support the commencement of \$6MM restoration of historic structure.
- 4. *McLevy Hall Stabilization & Exterior Restoration (MG2)* commence \$1.5MM grant funded project.
- 5. *Mt. Growmore (MG2)* complete pre-development site work for \$3MM East End agricultural campus.
- 6. Public Art Installations (MG2) continue downtown program & expand to interested neighborhoods.
- 7. Remington Arms Demolition (MG3) complete \$10MM Phase 2 demolition (Barnum Ave).
- 8. Waltersville School Affordable Housing (MG2) support to closing on financing of 77-unit project.
- 9. Crescent Crossings 1C (MG2) support completion of 85-unit, \$40MM affordable housing project.
- 10. Former Harding High School (MG2 & MG3) complete demolition and remediation.
- 11. Ostermoor Block & Warnoco Block (MG2 & MG3) complete demolition and gain site control.

# FY 2024 - 2025 MEDIUM-TERM GOALS (To be achieved within 1-5 years):

- 1. Congress Street Bridge (MG3) support Engineering Department and pursue funding to commencement of construction.
- 2. *Cannabis Industry (MG2)* establish local Equity Council to distribute municipal cannabis revenue.
- 3. *Bridgeport Boatworks (MG2)* support Bridgeport Port Authority's use of \$10MM US Maritime Administration (MARAD) grant to develop maritime infrastructure for wind energy facilities.
- 4. CT United Soccer Facility & AGI Site (MG2) support pre-development through to construction.
- 5. *Complete Streets (MG3)* finalize Design Manual & establish appropriate ordinances, regulations, and implementation and budgeting plans for right-of-way improvements.
- 6. Arts & Tourism Commission (MG2) support reinvigorated commission with appropriate ordinances, regulations and funding strategies, including "Percent for Art" program.
- 7. *Plan Bridgeport & Affordable Housing Plan (MG 2,3,6)* establish reporting on progress toward goals.
- 8. *Emissions Reduction & Climate Change Adaptation Initiative (MG6)* implement ordinances, policies, reporting practices, infrastructure investments, regulatory reforms in such areas as building codes, transportation policies, and energy sourcing in order to advance this initiative in measurable ways.
- 9. *Park Ave South Complete Street Improvements (MG3)* design and implement improvements from Railroad Ave to Seaside Park as funded under Transportation Alternatives Program (TAP) grant.
- 10. Downtown Sidewalks & Decorative Lighting (MG3) continue upgrades in targeted areas.

# FY 2024 - 2025 LONG-TERM GOALS (To be achieved in greater than 5 years):

- 1. Remington Woods Conservation (MG 3,6) support remediation and conservation of site.
- 2. *Greene Homes Redevelopment (MG 2,3,6)* support Park City Communities ("PCC") in creation of HUD Choice Neighborhoods plan; support PCC's private co-developer toward redevelopment.
- 3. *PSEG Coal Plant Reuse (MG 2,3)* administer \$22.5MM Community Investment Fund Grant to completion of the demolition of the plant.
- 4. *Continuous Public Waterfront Access Pathway (MG 2,3,6)* per *Bridgeport Waterfront Plan*, continue to seek funding to build out the continuous public waterfront pathway.

# FY 2023 – 2024 GOALS STATUS UPDATE:

- 1. ST1. Hartford Health Care Amphitheater and Sound on Sound Concert Series (MG2) **Both firmly** established, attracting major acts, performing above financial projections.
- 2. ST3. Steelpointe Housing Development (MG2, MG4) *\$100MM project financing secured to provide 420 units, including 160 (38%) affordable workforce housing units. Construction underway.*
- 3. ST4. Congress Plaza (MG2, MG4) *\$25MM mixed-use downtown development is underway with occupancy on 92 units expected in Autumn of 2024.*
- 4. ST8. Neighborhood Lighting (MG3) *Together with Public Facilities Department, we repaired and upgraded lighting on commercial corridors at Stratford Ave, Connecticut Ave, Newfield Ave, Park Ave.*
- 5. ST10. Downtown Ferry Dock and Terminal Repair & High-Speed Ferry Development (MG2) *High speed dock under construction; Port Authority seeking state grant to repair traditional ferry dock.*
- 6. ST11. Congress Street Bridge (MG3) Engineering Department's public bid produced contractor responses that exceeded budget. Engineering Department is working with AECOM to value engineer for rebid. OPED is seeking additional grant funding.
- 7. ST12. Honey Locust Square (MG2) Secured \$3.5MM CIF Grant to complete construction of \$11MM, 35,000 sf retail plaza.
- 8. ST14. Public Art Installations (MG2) *completed some 32 distinct works over the past two years in the downtown arts district; we have prepared to expand public art program citywide.*
- 9. ST15. Remington Arms Demolition (MG3) *\$5MM demolition of Phase 1 (Helen St) is complete; \$10MM demolition of the final phase (Barnum Ave) is underway.*
- 10. ST16. Madison Ave Wakeman Boys & Girls Club (MG3) \$20MM project completed & operational.
- 11. ST19. Black Rock Brewster Street (MG3) Fairfield Ave Intersection Improvements completed.
- 12. ST22. AT&T Building Restoration (MG2, MG4) *Mixed-income, mixed-use project (with 77 apartments, including 11 affordable) is closing on financing; construction expected Q2 2024.*
- 13. MT2. Crescent Crossings 3 & Windward 2 (MG2, MG4) *\$40MM Crescent Crossings Phase 3 (85 units mixed-income affordable housing) is under construction; Windward Phase 2 is securing financing.*
- 14. MT4. Hotel Development (MG2) privately funded downtown hotel secured zoning approval in January of 2024.
- 15. MT11. PSEG Coal Plant Site (MG2, MG3): *City secured \$23MM Community Investment Fund grant to demolish and reposition for clean redevelopment; grant-funded MetroCog Reuse Study underway.*
- 16. MT15. Greene Homes (MG2, MG3, MG4): with City as co-applicant, Park City Communities received \$500K Choice Neighborhoods Initiative grant to plan to reposition and redevelop the property.

# FY 2024-2025 PROPOSED GENERAL FUND BUDGETECONOMIC DEVELOPMENTPROGRAM HIGHLIGHTS

# FY 2023 – 2024 ADDITIONAL TARGETED ACCOMPLISHMENTS:

- 1. Received \$2.25MM Place-Making Grant from CT DECD to redevelop Post Office Square. (MG2,3)
- 2. Secured \$15MM State of CT Bond allocation for Arena capital repair program. (MG2)
- 3. Achieved record attendance of 55,000 for Sound-on-Sound Music Festival. (MG2)
- 4. Advanced construction of new Bassick High School. (MG1,3)
- 5. Established successful Bridgeport Restaurant Week. (MG2)
- 6. Secured \$800K grant-funding for ADA compliance work on the East Side. (MG3)
- 7. Secured \$1MM grant for pedestrian safety improvement on East Main Street. (MG3)
- 8. Began development of City's first Complete Streets Policy. (MG3)

Goals	Original target percentage (%) of goals to be completed July - June (2023- 2024).	Actual or Estimated percentage (%) of goals achieved July- June (2023- 2024).	Reason for shortfall/success.
FY 2023-2024 Short-Term (ST) Goals (Less than 1 year).			
ST#1Steelpointe Housing	100%	100%	CTDOH affordable housing funds.
ST#2New Hotel	70%	70%	Zoning secured for boutique hotel.
ST#3Honey Locust Sq	100%	80%	Funding need met by City, DECD.
ST#4Wakeman Club	100%	100%	Public-private partnership.
ST#5Waltersville School	50%	20%	High costs: financing not secured.
FY 2023-2024 Medium-Term			
<u>(MT) Goals (1-5 Years).</u>			
MT#1Cherry St Housing	50%	20%	Private lawsuits delaying progress.
MT#2Ferry Dock	50%	40%	Port Jeff Ferry litigation.
MT#3Congress St Bridge	50%	20%	Cost inflation.
MT#4Crescent Cross 1C	20%	100%	Public-private partnership.
MT#5Windward Ph 2	20%	20%	On schedule for financing.
FY 2023-2024 Long-Term (LT)			
Goals (Greater than 5 years).			
LT#1PSEG Site	5%	20%	CT CIF grant of \$22.5MM.
LT#2Greene Homes	5%	10%	HUD Choice Neighborhoods grant.
LT#3Bridgeport Brass	5%	15%	DECD Brownfields planning grant.
LT#4Remington Woods	5%	10%	City-Corteva positive discussions.

# FY 2024-2025 PROPOSED GENERAL FUND BUDGET ECONOMIC DEVELOPMENT APPROPRIATION SUPPLEMENT

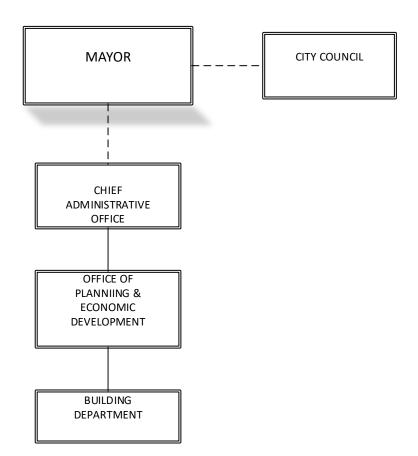
#### APPROPRIATION SUPPLEMENT

							FY 2025	
					FY 2024	FY 2025	Mayor	FY25 Mayor
			FY 2022	FY 2023	Modified	Requested	Proposed	Prop. Vs FY24
Org#	Object	# Object Description	Actuals	Actuals	Budget	Budget	Budget	Mod. Budget
01450	OPED ADMIN	ISTRATION						
	51000	FULL TIME EARNED PAY	1,180,861	1,102,289	1,228,775	1,278,100	1,278,100	-49,325
01	PERSONNEL S	ERVICES	1,180,861	1,102,289	1,228,775	1,278,100	1,278,100	-49,325
	51140	LONGEVITY PAY	7,800	7,631	6,300	5,100	5,100	1,200
	51156	UNUSED VACATION TIME PAYOU	12,987	11,440	0	0	0	0
02	OTHER PERSO	NNEL SERV	20,787	19,071	6,300	5,100	5,100	1,200
	52360	MEDICARE	16,046	14,808	15,969	17,341	17,341	-1,372
	52385	SOCIAL SECURITY	7,019	2,324	10,008	14,906	14,906	-4,898
	52399	UNIFORM ALLOWANCE	0	0	400	400	400	0
	52504	MERF PENSION EMPLOYER CONT	203,956	230,789	294,829	261,644	264,211	30,618
	52917	HEALTH INSURANCE CITY SHARE	346,061	263,875	267,158	219,210	219,210	47,948
03	FRINGE BENE	FITS	573,081	511,796	588,363	513,501	516,068	72,295
	53605	MEMBERSHIP/REGISTRATION FEES	2,965	4,380	4,000	4,000	4,000	0
	53610	TRAINING SERVICES	0	0	1,000	1,000	1,000	0
	53705	ADVERTISING SERVICES	19,120	10,356	10,000	10,000	10,000	0
	53750	TRAVEL EXPENSES	0	1,463	2,000	2,000	2,000	0
	53905	EMP TUITION AND/OR TRAVEL REIM	866	485	2,500	2,500	2,500	0
	54555	COMPUTER SUPPLIES	0	401	500	500	500	0
	54640	HARDWARE/TOOLS	215	17	250	250	250	0
	54675	OFFICE SUPPLIES	6,669	6,833	7,000	7,000	7,000	0
	55155	OFFICE EQUIPMENT RENTAL/LEAS	7,395	12,543	13,000	13,000	13,000	0
04	OPERATIONA	L EXPENSES	37,231	36,478	40,250	40,250	40,250	0
	56010	ENGINEERING SERVICES	6,297	8,600	15,000	15,000	15,000	0
	56085	FOOD SERVICES	118	870	1,000	1,000	1,000	0
	56095	APPRAISAL SERVICES	10,500	24,275	25,000	35,000	35,000	-10,000
	56110	FINANCIAL SERVICES	4,717	8,739	20,000	20,000	20,000	0
	56130	LEGAL SERVICES	3,555	25,000	25,000	25,000	25,000	0
	56160	MARKETING SERVICES	264,467	48,561	40,000	40,000	40,000	0
	56175	OFFICE EQUIPMENT MAINT SRVCS	0	1,600	2,000	2,000	2,000	0
	56180	OTHER SERVICES	58,855	24,593	40,000	40,000	40,000	0
	59010	MAILING SERVICES	158	85	1,000	1,000	1,000	0
	59015	PRINTING SERVICES	-74	0	1,500	1,500	1,500	0
05	SPECIAL SERV	ICES	348,593	142,324	170,500	180,500	180,500	-10,000
	53200	PRINCIPAL & INTEREST DEBT SERV	6,767,439	7,570,111	8,230,000	9,240,000	9,240,000	-1,010,000
	59500	SUPPORTIVE CONTRIBUTIONS	77,315	55,587	50,000	50,000	50,000	0
06	OTHER FINAN	ICING USES	6,844,754	7,625,698	8,280,000	9,290,000	9,290,000	-1,010,000
01450	OPED ADMIN	ISTRATION	9,005,307	9,437,655	10,314,188	11,307,451	11,310,018	-995,830

This page left blank intentionally.

# MISSION STATEMENT

The Building Department issues permits and inspects work done to all buildings and other structures. Permits include building, electrical, plumbing, heating, air conditioning, fire protection sprinklers and extinguishing systems, refrigeration, demolition, and signs. Applications for permits are reviewed for conformance to all applicable laws, codes, and ordinances. A permit constitutes permission to proceed with the approved work. The purpose of permits and inspections is to ensure public safety, health, and welfare insofar as they are affected by building construction, through structural strength, adequate exit facilities, fire safety, light and ventilation and sanitary equipment. The Building Department function is to secure safety to life and property from hazards incident to the design, erection, repair, removal, demolition or planned occupancy of buildings, structures, or premises.



# FY 2024-2025 PROPOSED GENERAL FUND BUDGET BUILDING DEPARTMENT BUDGET DETAIL

# Arben Kica Manager

#### REVENUE SUMMARY

Org#	<b>Object Description</b>			FY 2024		FY 2025	FY25 Mayor
		FY 2022	FY 2023	Modified	FY 2025	Mayor	Prop. Vs FY24
		Actuals	Actuals	Budget	Requested	Proposed	Mod. Budget
01455 BUILD	DING DEPARTMENT						
41524	SIGN LICENSE	3,500	4,205	3,300	3,300	3,300	0
41525	5 SIGN / LICENSE RENEWAL PERMIT	36,150	32,730	9,000	8,000	8,000	-1,000
41526	6 RESIDENTIALADDITIONSANDALTERAT	488,065	563,628	600,000	500,000	500,000	-100,000
41527	NON-RESIDENTIALADDITIONSANDALT	1,180,301	1,376,480	1,000,000	750,000	750,000	-250,000
41528	8 NEWSINGLEFAMILYHOUSEPERMITS	70,770	12,540	10,000	10,000	10,000	0
41529	TWO-UNIT HOUSING PERMITS	50,940	51,480	10,000	10,000	10,000	0
41530	THREEORMORE-UNITSHOUSINGPERMIT	1,080	106,020	2,000,000	2,400,000	2,482,124	482,124
41531	POOL, TENTS, GARAGES-OTHERBUILDI	15,270	9,210	10,000	10,000	10,000	0
41532	2 NEW-NON RESIDENTIAL	824,250	2,314,314	350,000	350,000	350,000	0
41533	B ELECTRICAL PERMITS	581,815	682,184	550,000	500,000	500,000	-50,000
41534	PLUMBING PERMITS	128,220	128,548	100,000	80,000	80,000	-20,000
41535	5 HEATING PERMITS	147,100	103,130	100,000	80,000	80,000	-20,000
41536	5 AIR CONDITIONING PERMITS	80,130	83,500	65,000	60,000	60,000	-5,000
41537	7 DEMOLITION PERMITS	75,449	166,290	40,000	40,000	40,000	0
41538	3 COPIES	56	12	30	50	50	20
41539	REFRIGERATION PERMITS	1,290	390	1,000	760	760	-240
41540	) CERTIFICATE OF OCCUPANCY	102,625	104,870	90,000	80,000	80,000	-10,000
44386	5 FIRE PROTECTION	0	0	25,000	25,000	25,000	0
44387	VENTILATION	0	0	3,500	3,500	3,500	0
01455 BUILI	DING DEPARTMENT	3,787,010	5,739,531	4,966,830	4,910,610	4,992,734	25,904

## APPROPRIATION SUMMARY

Org#	<b>Object Description</b>					FY 2025	
				FY 2024	FY 2025	Mayor	FY25 Mayor
		FY 2022	FY 2023	Modified	Requested	Proposed	Prop. Vs FY24
		Actuals	Actuals	Budget	Budget	Budget	Mod. Budget
01455 BUILDI	NG DEPARTMENT						
01	PERSONNEL SERVICES	1,045,647	1,124,265	1,419,123	1,514,284	1,514,284	-95,161
02	OTHER PERSONNEL SERV	15,663	15,269	6,975	7,425	7,425	-450
03	FRINGE BENEFITS	494,777	512,203	669,711	576,707	579,566	90,145
04	OPERATIONAL EXPENSES	5,666	8,622	10,020	9,900	9,900	120
05	SPECIAL SERVICES	1,895	1,895	2,000	4,500	4,500	-2,500
		1,563,647	1,662,254	2,107,829	2,112,816	2,115,675	-7,846

# FY 2024-2025 PROPOSED GENERAL FUND BUDGET BUILDING DEPARTMENT BUDGET DETAIL

# PERSONNEL SUMMARY

							FY24	FY25	FY25 Mayor	FY25 Mayor
		FY24	FY25				Modified	Requested	Proposed	Prop. Vs FY24
Org Code	Title	Budget	Budget	VAC.	NEW	UNF.	Budget	Budget	Budget	Mod. Budget
	BUILDING OFFICIAL	1.00	1.00	0.00	0.00	0.00	123,643	123,643	123,643	0
	SPECIAL PROJECT COORDINATOR	1.00	1.00	0.00	0.00	0.00	76,866	76,866	76,866	0
	ADMINISTRATIVE SPECIALIST	1.00	1.00	0.00	0.00	0.00	84,312	92,129	92,129	-7,817
	DEPUTY BUILDING OFFICIAL (40 HRS )	1.00	1.00	0.00	0.00	0.00	96,563	99,222	99,222	-2,659
	ELECTRICAL INSPECTOR (40 HRS)	3.00	3.00	1.00	0.00	0.00	296,117	290,338	290,338	5,779
	PLAN REVIEWER (40 HRS)*	3.00	4.00	1.00	1.00	0.00	288,183	382,327	382,327	-94,144
	MECHANICAL INSPECTOR (40 HRS)	2.00	2.00	0.00	0.00	0.00	202,343	193,910	193,910	8,433
	ASSISTANT BUILDING INSPECTOR	2.00	2.00	0.00	0.00	0.00	199,846	199,846	199,846	0
01455000	SECRETARIAL ASSISTANT	1.00	1.00	0.00	0.00	0.00	51,250	56,003	56,003	-4,753
BUILDING	DEPARTMENT	15.00	16.00	2.00	1.00	0.00	1,419,123	1,514,284	1,514,284	-95,161

\* One additional Plan Reviewer position is being funded in FY25 to help clear and maintain low backlogs with plan reviews in the department.

BUILDING DEPARTME	PRO	GRAM	HIGHLI	GHTS			
	ACTUAL	ACTUAL	ACTUAL	ACTUAL	6 MONTH	ESTIMATED	ESTIMATED
SERVICE INDICATORS	2019-2020	2020-2021	2021-2022	2022-2023	2023-2024	2023-2024	2024-2025
BUILDING DEPARTMENT							
PERMITS ISSUED							
Residential new	48	65	63	26	13 li	ndeterminable I	ndeterminable
Residential alterations	548	653	529	598	297 li	ndeterminable I	ndeterminable
Commercial new	5	11	13	7	4	ndeterminable I	ndeterminable
Commercial alterations	166	216	173	168	66 li	ndeterminable I	ndeterminable
Demolition permits	34	18	13	31	13 li	ndeterminable I	ndeterminable
All other permits (incl. municipal/institutional)	2126	1947	2101	2219	973 li	ndeterminable I	ndeterminable
Total of all building permits	767	941	751	799	380	710	735
Total of all permits	2927	2888	2865	3049	1366	2828	2890
PERMIT VALUES AND REVENUES							
Total value of work	\$95,674,308	\$109,079,980	\$122,307,889	\$250,945,143	\$76,946,927	\$159,937,777	\$184,842,620
Total of permit fees	\$3,319,113	\$3,920,720	\$3,818,083	\$5,728,330	\$2,129,820	\$4,690,730	\$4,910,620
INSPECTIONS							
Inspections	3451	4994	3361	3773	2893	4412	4120
CERTIFICATE OF OCCUPANCY							
Number	432	394	444	653	339 li	ndeterminable I	ndeterminable
Value of work	\$70,233,149.00	\$63,164,688.00	157032571	\$50,663,529.00	52849594 I	ndeterminable	Indeterminable

FY 2024-2025 PROPOSED GENERAL FUND BUDGET BUILDING DEPARTMENT PROGRAM HIGHLIGHT

6 Months 2023-2024 represents statistics to 12/31/2023

FY 2024 – 2025 SHORT TERM GOALS (To be achieved within one (1) year or less):

- 1. Streamline the permitting process by implementation of the electronic permitting system allowing applicants to apply and track permits more easily and efficiently. (MG1)
- 2. Grow the City's tax base through the issuance of permits and Certificates of Occupancy. (MG2)
- 3. Improve the quality of life for Bridgeport residents by responding to illegal construction complaints and protecting the public by enforcing all Building Code requirements. (MG4)
- 4. Reducing the City's carbon footprint through the issuance of alternative renewable energy systems such as Solar Arrays and Fuel Cell installations. (MG6)

## FY 2023 – 2024 GOALS STATUS UPDATE:

- 1. Protect the health and safety of the public through the enforcement and education of all applicable Building Codes, City Ordinances and State Statutes. *The enforcement of Building Code requirements through plan review and inspections provides a path to a healthy and safe environment.*
- 2. Grow the City's tax base by reducing permit back log and increasing issuance of Certificates of Occupancy. *The Building Department's focus on backlog of permits and Certificates of Occupancy has improved through filling vacancies in the department.*
- 3. Improve quality of life for Bridgeport residents by responding to illegal construction complaints and protecting the public by the enforcement of all Building Code requirements. *The department diligently responded to complaints and performed plan review to reduce the amount of field errors that would require corrections.*
- 4. Reducing the City's carbon footprint through the issuance of alternative renewable energy systems such as Solar Arrays and Fuel Cell installations. *The Building Department continues to review, issue, and inspect 470 solar permits.*

# FY 2024-2025 PROPOSED GENERAL FUND BUDGET BUILDING DEPARTMENT PROGRAM HIGHLIGHTS

5. Work towards filling all vacant positions to shorten plan review process time. *The Building Department focused on the backlog of applications for review by filling vacancies in the department.* 

# FY 2023 - 2024 ADDITIONAL TARGETED ACCOMPLISHMENTS:

- 1. Responded to approximately 160 complaints.
- 2. Responded to approximately 1130 Freedom of Information requests.

Goals	Original target percentage (%) of goals to be completed July - June (2023- 2024).	Actual or Estimated percentage (%) of goals achieved July- June (2023- 2024).	Reason for shortfall/success.
FY 2023-2024 Short-Term (ST) Goals (Less than 1 year).			
ST#1	100%	100%	Diligent plan review and inspections to achieve the goal.
ST#2	100%	100%	Filling of vacancies has allowed department to achieve the goal.
ST#3	100%	100%	Filling of vacancies has allowed department to achieve the goal.
ST#4	100%	100%	Issued 470 solar permits.
ST#5	100%	95%	Final vacancy is in the interview process.

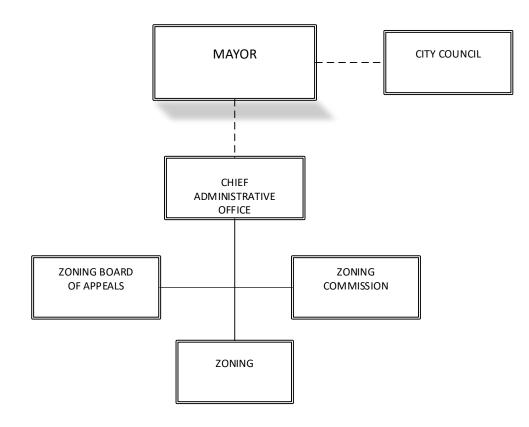
# FY 2024-2025 PROPOSED GENERAL FUND BUDGETBUILDING DEPARTMENTAPPROPRIATION SUPPLEMENT

# APPROPRIATION SUPPLEMENT

							FY 2025	
					FY 2024	FY 2025	Mayor	FY25 Mayor
			FY 2022	FY 2023	Modified	Requested	Proposed	Prop. Vs FY24
Org#	Object	# Object Description	Actuals	Actuals	Budget	Budget	Budget	Mod. Budget
01455	BUILDING DE	PARTMENT						
	51000	FULL TIME EARNED PAY	1,045,647	1,124,265	1,419,123	1,514,284	1,514,284	-95,161
01	PERSONNEL S	ERVICES	1,045,647	1,124,265	1,419,123	1,514,284	1,514,284	-95,161
	51108	<b>REGULAR 1.5 OVERTIME PAY</b>	-1,188	-226	0	0	0	0
	51140	LONGEVITY PAY	8,300	6,525	6,975	7,425	7,425	-450
	51156	UNUSED VACATION TIME PAYOU	8,550	8,970	0	0	0	0
02	OTHER PERSO	INNEL SERV	15,663	15,269	6,975	7,425	7,425	-450
	52360	MEDICARE	14,544	15,593	18,942	20,473	20,473	-1,531
	52385	SOCIAL SECURITY	2,896	8,913	13,953	11,836	11,836	2,117
	52504	MERF PENSION EMPLOYER CONT	192,612	213,367	361,659	291,623	294,482	67,177
	52917	HEALTH INSURANCE CITY SHARE	284,725	274,330	275,157	252,775	252,775	22,382
03	FRINGE BENE	FITS	494,777	512,203	669,711	576,707	579,566	90,145
	53605	MEMBERSHIP/REGISTRATION FEES	1,040	1,190	2,220	1,900	1,900	320
	54675	OFFICE SUPPLIES	1,987	3,955	4,000	4,200	4,200	-200
	54700	PUBLICATIONS	2,638	3,477	3,600	3,600	3,600	0
	55080	ELECTRICAL EQUIPMENT	0	0	200	200	200	0
04	OPERATIONA	L EXPENSES	5,666	8,622	10,020	9,900	9,900	120
	56175	OFFICE EQUIPMENT MAINT SRVCS	1,895	1,895	2,000	2,000	2,000	0
	56180	OTHER SERVICES	0	0	0	2,500	2,500	-2,500
05	SPECIAL SERV	ICES	1,895	1,895	2,000	4,500	4,500	-2,500
01455	BUILDING DE	PARTMENT	1,563,647	1,662,254	2,107,829	2,112,816	2,115,675	-7,846

# MISSION STATEMENT

To continue to promote quality projects complying with the health, safety, and the general welfare of the community through the application and enforcement of the Zoning regulations.



# FY 2024-2025 PROPOSED GENERAL FUND BUDGET ZONING BOARD OF APPEALS BUDGET DETAIL

#### Paul Boucher Manager

#### **REVENUE SUMMARY**

Org#	<b>Object Description</b>			FY 2025 FY25 Mayor			
		FY 2022	FY 2023	Modified	FY 2025	Mayor	Prop. Vs FY24
		Actuals	Actuals	Budget	Requested	Proposed	Mod. Budget
01456 ZONING	, BOARD OF APPEALS						
41253	PUBLIC HEARING FEES	8,870	8,710	23,000	0	0	-23,000
01456 ZONING	, BOARD OF APPEALS	8,870	8,710	23,000	0	0	-23,000

#### APPROPRIATION SUMMARY

Org#	<b>Object Description</b>					FY 2025	
				FY 2024	FY 2025	Mayor	FY25 Mayor
		FY 2022	FY 2023	Modified	Requested	Proposed	Prop. Vs FY24
		Actuals	Actuals	Budget	Budget	Budget	Mod. Budget
01456 ZONIN	IG, BOARD OF APPEALS						
01	PERSONNEL SERVICES	54,860	57,876	55,197	0	0	55,197
02	OTHER PERSONNEL SERV	1,425	1,500	1,575	1,650	0	1,575
03	FRINGE BENEFITS	22,053	25,029	26,842	336	0	26,842
04	OPERATIONAL EXPENSES	25,791	12,908	38,500	0	0	38,500
05	SPECIAL SERVICES	2,494	2,683	3,500	0	0	3,500
		106,623	99,996	125,614	1,986	0	125,614

#### PERSONNEL SUMMARY

							FY24	FY25	FY25 Mayor	FY25 Mayor
		FY24	FY25				Modified	Requested	Proposed	Prop. Vs FY24
Org Code	Title	Budget	Budget	VAC.	NEW	UNF.	Budget	Budget	Budget	Mod. Budget
01456000 DATA AN	IALYST*	1.00	0.00	0.00	0.00	1.00	55,197	0	0	55,197
ZONING BOARD OF	APPEALS	1.00	0.00	0.00	0.00	1.00	55,197	0	0	55,197

\* The Data Analyst position in this department has been transferred to Zoning Commission budget account number 01457000-51000 in FY25 in order to consolidate both departments because the Zoning Board of Appeals responsibility and management is under the Zoning Commission Department Director.

Also, the operational accounts in this department have been equally consolidated with the Zoning Commission department operational accounts in FY25.

# FY 2024-2025 PROPOSED GENERAL FUND BUDGET ZONING BOARD OF APPEALS PROGRAM HIGHLIGHTS

	ACTUAL	ACTUAL	ACTUAL	ACTUAL	6 MONTH	ESTIMATED	ESTIMATED
SERVICE INDICATORS	2019-2020	2020-2021	2021-2022	2022-2023	2023-2024	2023-2024	2024-2025
ZONING BOARD OF APPEALS							
Meetings Held	8	10	8	10	6	12	12
Scheduled Meetings	13	12	14	12	8	12	12
Applications Received	56	64	51	29	18	36	40
Applications Heard	55	63	45	27	15	30	35
Applications Granted	35	29	36	25	8	16	25
Denied	16	29	9	4	5	10	10
Avg. length of time from received to complet	35 days						
Applications Withdrawn	2	1	5	2	2	4	5
Modification of Conditions	1	5	1	0	0	0	0
Motor Vehicle Facilities	2	6	12	4	3	6	7
Consent Agenda	0	3	1	0	0	0	0
Other: deferred, continued, tabled, no actior	17	20	12	10	3	6	4

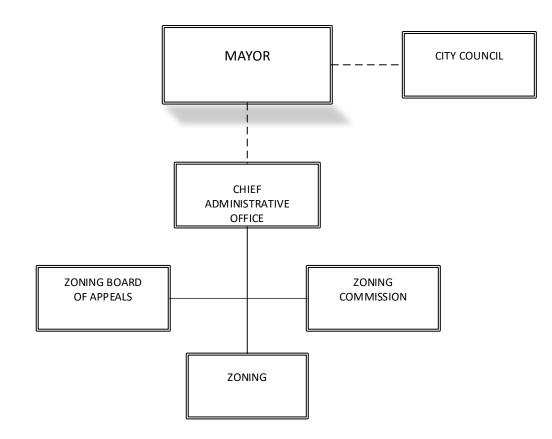
# APPROPRIATION SUPPLEMENT

							FY 2025	
					FY 2024	FY 2025	Mayor	FY25 Mayor
			FY 2022	FY 2023	Modified	Requested	Proposed	Prop. Vs FY24
Org#	Object	# Object Description	Actuals	Actuals	Budget	Budget	Budget	Mod. Budget
01456	ZONING, BOA	RD OF APPEALS						
	51000	FULL TIME EARNED PAY	54,860	57,876	55,197	0	0	55,197
01	PERSONNEL S	ERVICES	54,860	57,876	55,197	0	0	55,197
	51140	LONGEVITY PAY	1,425	1,500	1,575	1,650	0	1,575
02	OTHER PERSO	NNEL SERV	1,425	1,500	1,575	1,650	0	1,575
	52360	MEDICARE	771	860	769	0	0	769
	52504	MERF PENSION EMPLOYER CONT	10,754	13,520	14,397	336	0	14,397
	52917	HEALTH INSURANCE CITY SHARE	10,528	10,648	11,676	0	0	11,676
03	FRINGE BENE	FITS	22,053	25,029	26,842	336	0	26,842
	53705	ADVERTISING SERVICES	24,542	11,534	35,000	0	0	35,000
	54675	OFFICE SUPPLIES	1,249	1,374	1,400	0	0	1,400
	55150	OFFICE EQUIPMENT	0	0	2,100	0	0	2,100
04	OPERATIONA	L EXPENSES	25,791	12,908	38,500	0	0	38,500
	56175	OFFICE EQUIPMENT MAINT SRVCS	2,494	2,683	3,500	0	0	3,500
05	SPECIAL SERV	ICES	2,494	2,683	3,500	0	0	3,500
01456	ZONING, BOA	RD OF APPEALS	106,623	99,996	125,614	1,986	0	125,614

This page left blank intentionally.

# MISSION STATEMENT

To implement the policies and goals of the master plan of conservation and development and to promote the health, safety and general welfare of the community through zoning regulations.



# FY 2024-2025 PROPOSED GENERAL FUND BUDGET ZONING COMMISSION BUDGET DETAIL

# Paul Boucher Manager

#### REVENUE SUMMARY

Org#	Object Description			FY 2024		FY 2025	FY25 Mayor
•		FY 2022	FY 2023	Modified	FY 2025	Mayor	Prop. Vs FY24
		Actuals	Actuals	Budget	Requested	Proposed	Mod. Budget
01457	ZONING COMMISSION						
	41253 PUBLIC HEARING FEES	0	0	0	23,000	23,000	23,000
	41254 PETITIONTOTHEP&ZCOMMISSIONFEE	243,671	204,484	60,000	60,000	60,000	0
	41255 ZONING COMPLIANCE	6,380	88,096	195,000	195,000	195,000	0
	41256 LIQUOR CERTIFICATION FEE	1,560	2,600	5,500	5,500	5,500	0
	41257 PURCHASE OF ZONING REGULATIONS	735	0	0	0	0	0
	41259 STATECONSERVATIONAPPLICATIONFE	4,020	316	5,500	5,500	5,500	0
	41344 LAND USE FEES	24,962	25,832	15,000	15,000	15,000	0
	41538 COPIES	0	25	0	0	0	0
01457	ZONING COMMISSION	281,329	321,352	281,000	304,000	304,000	23,000

# APPROPRIATION SUMMARY

Org#	<b>Object Description</b>					FY 2025	
				FY 2024	FY 2025	Mayor	FY25 Mayor
		FY 2022	FY 2023	Modified	Requested	Proposed	Prop. Vs FY24
		Actuals	Actuals	Budget	Budget	Budget	Mod. Budget
01457 ZONI	NG COMMISSION						
01	PERSONNEL SERVICES	456,014	376,216	452,843	536,828	536,828	-83,985
02	OTHER PERSONNEL SERV	16,050	11,757	3,675	4,650	4,650	-975
03	FRINGE BENEFITS	193,782	180,976	224,251	219,788	220,731	3,519
04	OPERATIONAL EXPENSES	25,665	26,650	51,900	95,700	95,700	-43,800
05	SPECIAL SERVICES	0	976	2,000	5,500	5,500	-3,500
		691,511	596,574	734,669	862,466	863,409	-128,741

# FY 2024-2025 PROPOSED GENERAL FUND BUDGET ZONING COMMISSION BUDGET DETAIL

# PERSONNEL SUMMARY

							FY24	FY25	FY25 Mayor	FY25 Mayor
		FY24	FY25				Modified	Requested	Proposed	Prop. Vs FY24
Org Code	Title	Budget	Budget	VAC.	NEW	UNF.	Budget	Budget	Budget	Mod. Budget
	DATA ANALYST*	0.00	1.00	0.00	1.00	0.00	0	59,730	59,730	-59,730
	ZONING OFFICIAL	1.00	1.00	0.00	0.00	0.00	86,357	88,649	88,649	-2,292
	ZONING ADMINISTRATOR	1.00	1.00	0.00	0.00	0.00	112,153	116,547	116,547	-4,394
	ZONING ENFORCEMENT OFFICER	1.00	1.00	0.00	0.00	0.00	76,866	78,906	78,906	-2,040
01457000	ZONING INSPECTOR	3.00	3.00	0.00	0.00	0.00	167,467	182,996	182,996	-15,529
ZONING C	COMMISSION	6.00	7.00	0.00	1.00	0.00	442,843	526,828	526,828	-83,985

\* The Data Analyst position in this department has been transferred from the Zoning Board of Appeals budget account number 01456000-51000 into Zoning Commission budget in FY25 as indicated above because the employee reports to the Zoning Commission Director.

Also, the operational accounts from the Zoning Board of Appeals have equally been transferred/consolidated with the Zoning Commission department operational accounts in FY25.

# FY 2024-2025 PROPOSED GENERAL FUND BUDGET ZONING COMMISSION PROGRAM HIGHLIGHTS

ZONING COMMISSION				TRO	JKAM		
	ACTUAL	ACTUAL	ACTUAL	ACTUAL		ESTIMATED	
SERVICE INDICATORS	2019-2020	2020-2021	2021-2022	2022-2023	2023-2024	2023-2024	2024-2025
PLANNING & ZONING COMMISSION							
Meetings Held	8	10	8	11	3	10	10
Scheduled Meetings	11	11	14	12	6	12	11
Applications Received	60	32	51	57	28	25	45
Applications Withdrawn	1	5	4	1	0	1	1
Applications Heard	50	28	45	55	25	24	49
Approved (with/without conditions)	38	8	18	44	15	14	29
Favorable Recommendations	0	4	0	3	4	3	7
Continued/Deferred/Tabled	16	8	26	15	6	6	12
Denied	3	4	3	8	5	5	10
No Action Required	0	1	5	0	0	1	1
Special Permits	18	16	14	13	4	6	10
Site Plan Reviews	30	18	19	25	10	10	20
Coastal Site Plan Review	13	5	8	14	5	5	10
Certificate of Location - Liquor	1	13	2	4	0	1	1
Certificate of Location - Cannabis	New Tracking			3	2	2	4
Adaptive Re-use	2	1	0	0	0	0	0
8-24 Referrals/City Business	1	4	2	3	5	2	7
Amendments	3	5	2	1	1	2	3
Zone Changes	1	2	1	6	3	3	6
Modification of Conditions	1	2	3	0	0	0	C
Time Extension of Special Permit/Coastal Rev	5	12	6	3	6	3	g
Consent Agenda/Other Business	7	0	3	0	0	0	C
Average Length of Time from Received to Co	35 days	35 days	35 days	35 days	35 days	35 days	35days
OFFICE ACTIVITY: APPLICATION PROCESSING							
New Houses / Housing Units	23/300	7 / 59	37/285	27/439	7/185	14/370	20/400
Residential add/alt/acc structures	586	113	598	598	284	560	500
New Tenant/Solar	370	n/a	615	601	320	640	600
New Commercial Construction	New Tracking		11	7	7	5	5
Commercial Additions / Alterations	249	196	246	219	115	230	200
Liquor	130	43	48	55	16	32	45
Letter of Zoning Compliance	122	128	143	169	74		150
Signs	20	23	38	39	16	32	35
Temporary Fair/Festivals	New Tracking		13	24	13	26	25
INSPECTION ACTIVITY: CERTIFICATES ISSUED							
New Houses / Housing Units	27/29	26/33	48/172	39/116	16/285	24/305	30/220
Signs	20	23	-/ 38	34	35		35
Residential add/alt/acc structures	238	136	264	668	260		310
Commercial Alterations	135	150	109	205	60		112
New Commercial Construction	18	15	6	12	4	12	14
ENFORCEMENT ACTIVITY			-	_			
Complaints	368	646	329	320	143	275	305
Inspections	1688	1994	1809	2180	889		1885
No Violation	96	97	103	95	28		75
Inquiry	11	41	39	10	0		15
Order to Comply	138	436	120	63	28		
Prosecutor's Summons	3	n/a	10	03	0		2
	3	11/ d	10	0	0	2	3

# FY 2024-2025 PROPOSED GENERAL FUND BUDGET ZONING COMMISSION PROGRAM HIGHLIGHTS

## FY 2024 - 2025 SHORT TERM GOALS (To be achieved within one (1) year or less):

- 1. Promote public health and safety with the implementation and enforcement of zoning regulations. (MG3)
- 2. Work with developers and encourage affordable housing units within the development. (MG2, MG4)

FY 2024 - 2025 MEDIUM-TERM GOALS (To be achieved within 1-5 years):

- 1. Identify zoning regulations that need to be amended to meet changing circumstances. (MG5)
- 2. Continue staff training in the new 2022 Zoning Regulations. (MG1)

FY 2024 - 2025 LONG-TERM GOALS (To be achieved in greater than 5 years):

- 1. Begin the process of updating the Master Plan of Conservation and Development. (MG6)
- 2. Begin the process of updating the Zoning Regulations. (MG3)

## FY 2023 - 2024 GOALS STATUS UPDATE:

- 1. Zoning Board of Appeals (ZBA), Planning and Zoning Commission (PZC), Inland Wetlands & Watercourses Agency (IWWA) & Historic are fully staffed, PZC still needs 1 or 2 alternates as spares.
- 2. The city has gone 100% to on-line permitting. No more paper storage issues.
- 3. Transitioning to hybrid in-person and virtual public hearings is still on the table.
- 4. The hiring of two new personnel allows for the sharing and learning of multiple tasks required in the Zoning Department.

## FY 2023 - 2024 ADDITIONAL TARGETED ACCOMPLISHMENTS:

- 1. Cashiering has been assigned to one person.
- 2. The two commissions of Historic and IWWA have been consolidated into the functions of the department.

Goals	Original target percentage (%) of goals to be completed July - June (2023- 2024).	Actual or Estimated percentage (%) of goals achieved July-June (2023- 2024).	Reason for shortfall/success.
FY 2023-2024 Short-Term (ST)			
Goals (Less than 1 year).			
ST#1	100%	100%	
ST#2	100%	100%	
ST#3	100%	100%	
ST#4	100%	100%	
ST#5	100%	0%	
FY 2023-2024 Medium-Term (MT) Goals (1-5 Years).			
MT#1	100%	100%	

# FY 2024-2025 PROPOSED GENERAL FUND BUDGET ZONING COMMISSION APPROPRIATION SUPPLEMENT

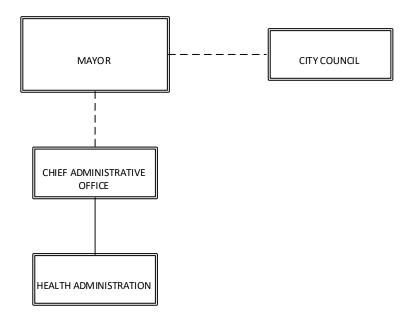
MT#2	100%	100%	
FY 2023-2024 Long-Term (LT) Goals (Greater than 5 years).			
LT#1	0%	0%	
LT#2	0%	0%	

# APPROPRIATION SUPPLEMENT

							FY 2025	
					FY 2024	FY 2025	Mayor	FY25 Mayor
			FY 2022	FY 2023	Modified	Requested	Proposed	Prop. Vs FY24
Org#	Object	# Object Description	Actuals	Actuals	Budget	Budget	Budget	Mod. Budget
01457	ZONING COM	IMISSION						
	51000	FULL TIME EARNED PAY	456,014	376,006	442,843	526,828	526,828	-83,985
	51099	CONTRACTED SALARIES	0	210	10,000	10,000	10,000	0
01	PERSONNEL S	ERVICES	456,014	376,216	452,843	536,828	536,828	-83,985
	51140	LONGEVITY PAY	6,900	6,319	3,675	4,650	4,650	-975
	51156	UNUSED VACATION TIME PAYOU	9,150	5,438	0	0	0	0
02	OTHER PERSO	ONNEL SERV	16,050	11,757	3,675	4,650	4,650	-975
	52360	MEDICARE	6,380	5,255	5,752	6,256	6,256	-504
	52385	SOCIAL SECURITY	0	2,703	2,375	2,375	2,375	0
	52399	UNIFORM ALLOWANCE	600	1,600	600	900	900	-300
	52504	MERF PENSION EMPLOYER CONT	88,423	72,579	113,237	96,190	97,133	16,104
	52917	HEALTH INSURANCE CITY SHARE	98,379	98,839	102,287	114,067	114,067	-11,780
03	FRINGE BENE	FITS	193,782	180,976	224,251	219,788	220,731	3,519
	53610	TRAINING SERVICES	0	0	500	500	500	0
	53705	ADVERTISING SERVICES	21,798	22,584	47,000	87,000	87,000	-40,000
	54675	OFFICE SUPPLIES	1,608	1,996	2,000	3,400	3,400	-1,400
	55150	OFFICE EQUIPMENT	0	0	0	2,400	2,400	-2,400
	55155	OFFICE EQUIPMENT RENTAL/LEAS	2,258	2,070	2,400	2,400	2,400	0
04	OPERATIONA	L EXPENSES	25,665	26,650	51,900	95,700	95,700	-43,800
	56175	OFFICE EQUIPMENT MAINT SRVCS	0	0	1,000	4,500	4,500	-3,500
	56180	OTHER SERVICES	0	976	1,000	1,000	1,000	0
05	SPECIAL SERV	'ICES	0	976	2,000	5,500	5,500	-3,500
01457	ZONING CON	IMISSION	691,511	596,574	734,669	862,466	863,409	-128,741

# MISSION STATEMENT

The Health Administration Department is responsible for ensuring the delivery of public health services within the City of Bridgeport. Our mission is to work with local partners to fulfill Connecticut General Statutes and Regulations thereby providing citywide essential public health services.



# Elizabeth Rivera-Rodriguez Manager

**REVENUE SUMMARY** 

Not Applicable

#### APPROPRIATION SUMMARY

Org#	<b>Object Description</b>					FY 2025	
				FY 2024	FY 2025	Mayor	FY25 Mayor
		FY 2022	FY 2023	Modified	Requested	Proposed	Prop. Vs FY24
		Actuals	Actuals	Budget	Budget	Budget	Mod. Budget
01550 HEALT	H & SOCIAL SERVICES ADM						
01	PERSONNEL SERVICES	190,595	213,831	301,218	308,826	451,069	-149,851
02	OTHER PERSONNEL SERV	2,067	2,100	2,175	2,250	2,250	-75
03	FRINGE BENEFITS	209,611	198,687	237,251	196,506	284,583	-47,332
04	OPERATIONAL EXPENSES	16,920	12,312	32,845	34,845	34,845	-2,000
05	SPECIAL SERVICES	17,067	12,984	18,215	18,215	18,215	0
		436,259	439,915	591,704	560,641	790,962	-199,258

# FY 2024-2025 PROPOSED GENERAL FUND BUDGET HEALTH ADMINISTRATION BUDGET DETAIL

							FY24	FY25	FY25 Mayor	FY25 Mayor
		FY24	FY25				Modified	Requested	Proposed	Prop. Vs FY24
Org Code	Title	Budget	Budget	VAC.	NEW	UNF.	Budget	Budget	Budget	Mod. Budget
	DATA ANALYST*	0.00	1.00	0.00	1.00	0.00	0	59,730	59,730	-59,730
	DIRECTOR OF PUBLIC HEALTH*	1.00	1.00	0.00	0.00	0.00	43,453	43,453	49,050	-5,597
	DEPUTY DIRECTOR OF HSS**	1.00	2.00	1.00	1.00	0.00	121,441	117,335	234,670	-113,229
	ADMINISTRATIVE ASSISTANT***	1.00	0.00	0.00	0.00	1.00	63,240	69,104	0	63,240
	DATA ANALYST	1.00	1.00	0.00	0.00	0.00	63,084	68,934	68,934	-5,850
01550000	SPECIAL PROJECTS COORDINATOR***	0.00	1.00	0.00	1.00	0.00	0	0	88,415	-88,415
HEALTH &	SOCIAL SERVICES ADMIN	4.00	5.00	1.00	2.00	1.00	291,218	298,826	441,069	-149,851

#### PERSONNEL SUMMARY

\* Additional \$107,559 of the Health Director salary will be paid by Per Capita Grant in FY25.

\*\* The newly funded Deputy Director of Health and Social Services position will be responsible for overseeing the Housing Code, Environmental Health, Weights and Measures, Fair Rent Commission divisions; while the second Deputy Director of Health and Social Services position will be responsible for overseeing the Vital Statistics, Aging, Veterans and the rest of health department divisions.

Please note that most of the funding for the second Deputy Director of Health position was derived by eliminating the Deputy Director Code Enforcement in the Housing Code department account #01556000-51000 in FY25 budget.

\*\*\* The Special Projects Coordinator position is being transferred from Engineering Department account #01385000-51000 into the Health Department Administration Department account #01550000-51000 in FY25 to help reduce the backlog and maintain a low volume of permits in Health Department; while the Administrative Assistant position is being transferred from Health Department Administration account #01550000-51000 into the Engineering Department account #013850000-51000-which has lower work volume.

# FY 2024-2025 PROPOSED GENERAL FUND BUDGET HEALTH ADMINISTRATION PROGRAM HIGHLIGHTS

	ACTUAL	ACTUAL	ACTUAL	ACTUAL	6 MONTH	ESTIMATED	ESTIMATED
SERVICE INDICATORS	2019-2020	2020-2021	2021-2022	2022-2023	2023-2024	2023-2024	2024-2025
HEALTH ADMINISTRATION							
Community Education Events	10	13	12	62	47	65	68
Quality Improvement Projects	2	2	5	1	2	4	4
National and Local Board Memb	4	1	3	6	8	8	9
Policy Changes	0	0	3	1	0	1	2

# FY 2024 - 2025 SHORT TERM GOALS (To be achieved within one (1) year or less):

- 1. By December 2024, fill 100% of vacancies within the department to ensure the mission of the department can be accomplished. (MG1, MG3)
- 2. By December 2024, fulfill reaccreditation requirements for the Bridgeport Health Department. (MG1, MG3)
- 3. By June 2025, implement Opioid programs using Opioid grant funds. (MG1)
- 4. By June 2025, offer 2 Emergency Preparedness trainings to Health Department employees. (MG1)
- 5. By December 2024, establish a quality improvement committee. (MG1)

# FY 2024 – 2025 MEDIUM-TERM GOALS (To be achieved within 1-5 years):

- 1. By September 2025, align with Healthy Connecticut 2025 goals. (MG1, MG3)
- 2. By December 2025, develop Health Equity objectives and metrics to track and report to the community. (MG1, MG3)
- 3. By December 2025, develop and implement a community-based opioid crisis response plan to ensure effective community coordination. (MG1, MG3)
- 4. By June 2025, reorganize Environmental division. (MG3)
- 5. By December 2025, implement programs based on Community Health Needs Assessment. (MG1)
- 6. By June 2026, establish a permanent Research Division. (MG1)

FY 2024 - 2025 LONG-TERM GOALS (To be achieved in greater than 5 years):

- 1. Monitor the ongoing status of the Ten Essential Public Health Services. (MG1, MG3)
- 2. Develop and engage the community in ongoing public health forums and training. (MG1, MG3)
- 3. Build strong partnerships with community stakeholders to address health inequity and social drivers of health. (MG1, MG3)

# FY 2023 – 2024 GOALS STATUS UPDATE:

- 1. By September 2023, fill 100% of vacancies within the department to ensure the mission of the department can be accomplished. *Vacancies within the department are filled except a few due to a shortage of nurses throughout the nation.*
- 2. By July 2023, achieve accreditation for the Bridgeport Health Department. *Completed on time as the only one of the four Public Health Accreditation Board (PHAB) accredited local health departments in the State of Connecticut.*
- 3. By July 2023, have Health Department representatives in each of the Task Force for Community Health Improvement Plan. *Completed.*
- 4. By July 2023, offer Emergency Preparedness training to Health Department employees. *Offered two training courses on CPR and Mental Health First Aid.*

# FY 2024-2025 PROPOSED GENERAL FUND BUDGET HEALTH ADMINISTRATION PROGRAM HIGHLIGHTS

5. By September 2024, the construction phase of a new location for the Communicable Disease Clinic will be completed. *Goal modified and relocated to a state-of-the-art rental facility.* 

# FY 2023 - 2024 ADDITIONAL TARGETED ACCOMPLISHMENTS:

- 1. Offered a significant number, 62 in total, of community education events.
- 2. Increased the presence of the health department on 8 Boards in various community organizations.
- 3. Secured a United States Conference of Mayors (USCM) award to fund the farmers market for the upcoming year.
- 4. Participated as one of 4 panelists in the Connecticut Commissioner of Health panel discussion on workforce development and PHAB accreditation.

Goals	Original target percentage (%) of goals to be completed July - June (2023- 2024).	Actual or Estimated percentage (%) of goals achieved July- June (2023- 2024).	Reason for shortfall/success.
FY 2023-2024 Short-Term (ST) Goals (Less than 1 year).			
ST#1	100%	100%	Competitive salary and benefits.
ST#2	100%	100%	One of the 4 PHAB accredited local health departments in the state of CT.
ST#3	100%	20%	Notice of funding never came out of internal discussions and plans have been worked on.
ST#4	100%	100%	Completed.
ST#5	100%	100%	Two training courses were offered to employees.
FY 2023-2024 Medium-Term (MT) Goals (1-5 Years).			
MT#1	50%	50%	Community needs assessment has been published and is being considered in program planning.
MT#2	50%	15%	Ongoing goal with plans to review all divisions has been laid out.
MT#3	100%	25%	The plan is in a draft version and further discussion is needed at this time.
MT#4	100%	25%	The goal is extended due to needing more time to do an evaluation.
MT#5	100%	50%	Community Needs Assessment has been published and health literacy has been the area of focus.
MT#6	100%	50%	The research division continues to be funded by grants.
MT#7	100%	100%	Relocated at a state-of-the-art rental facility.

# FY 2024-2025 PROPOSED GENERAL FUND BUDGET HEALTH ADMINISTRATION APPROPRIATION SUPPLEMENT

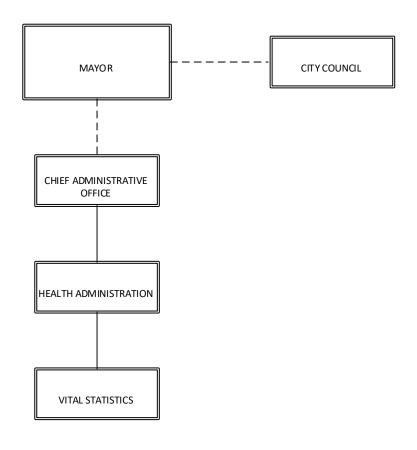
FY 2023-2024 Long-Term (LT) Goals (Greater than 5 years).			
LT#1	100%	100%	Ongoing through daily public health functions.
LT#2	100%	100%	Ongoing health literacy efforts via community events and research chronicles.
LT#3	100%	100%	On going with partnering with community organizations to tackle complex social issues.

# APPROPRIATION SUPPLEMENT

							FY 2025	
					FY 2024	FY 2025	Mayor	FY25 Mayor
			FY 2022	FY 2023	Modified	Requested	Proposed	Prop. Vs FY24
Org#	Object#	# Object Description	Actuals	Actuals	Budget	Budget	Budget	Mod. Budget
01550	HEALTH & SO	CIAL SERVICES ADM						
	51000	FULL TIME EARNED PAY	190,595	213,831	291,218	298,826	441,069	-149,851
	51099	CONTRACTED SALARIES	0	0	10,000	10,000	10,000	C
01	PERSONNEL S	ERVICES	190,595	213,831	301,218	308,826	451,069	-149,851
	51106	REGULAR STRAIGHT OVERTIME	42	0	0	0	0	0
	51140	LONGEVITY PAY	2,025	2,100	2,175	2,250	2,250	-75
02	OTHER PERSO	NNEL SERV	2,067	2,100	2,175	2,250	2,250	-75
	52272	WORKERS' COMP INDM - HEALT	47,000	47,000	47,000	47,000	47,000	0
	52288	WORKERS' COMP MED - HEALTH	65,000	65,000	65,000	65,000	65,000	0
	52360	MEDICARE	2,878	3,168	3,950	4,310	5,932	-1,982
	52385	SOCIAL SECURITY	2,756	0	6,462	6,462	10,873	-4,411
	52399	UNIFORM ALLOWANCE	0	214	500	500	500	0
	52504	MERF PENSION EMPLOYER CONT	29,114	46,827	74,405	61,389	91,279	-16,874
	52917	HEALTH INSURANCE CITY SHARE	62,863	36,478	39,934	11,845	63,999	-24,065
03	FRINGE BENER	FITS	209,611	198,687	237,251	196,506	284,583	-47,332
	53605	MEMBERSHIP/REGISTRATION FEES	2,994	2,621	12,000	14,000	14,000	-2,000
	53610	TRAINING SERVICES	59	50	400	400	400	0
	53905	EMP TUITION AND/OR TRAVEL REIM	1,310	0	1,500	1,500	1,500	0
	54555	COMPUTER SUPPLIES	194	0	595	595	595	0
	54595	MEETING/WORKSHOP/CATERING FOOD	2,000	1,660	4,000	4,000	4,000	0
	54675	OFFICE SUPPLIES	2,972	1,536	3,000	3,000	3,000	0
	54680	OTHER SUPPLIES	2,518	1,683	2,000	2,000	2,000	0
	54700	PUBLICATIONS	0	0	3,250	3,250	3,250	0
	54725	POSTAGE	0	0	352	352	352	0
	54745	UNIFORMS	724	0	748	748	748	0
	55155	OFFICE EQUIPMENT RENTAL/LEAS	4,148	4,762	5,000	5,000	5,000	0
04	OPERATIONAL	L EXPENSES	16,920	12,312	32,845	34,845	34,845	-2,000
	56165	MANAGEMENT SERVICES	0	0	300	300	300	0
	56180	OTHER SERVICES	12,368	8,222	12,000	12,000	12,000	0
	56225	SECURITY SERVICES	3,699	4,762	4,762	4,762	4,762	0
	59010	MAILING SERVICES	0	0	153	153	153	0
	59015	PRINTING SERVICES	1,000	0	1,000	1,000	1,000	0
05	SPECIAL SERV	ICES	17,067	12,984	18,215	18,215	18,215	0
01550		CIAL SERVICES ADM	436,259	439,915	591,704	560,641	790,962	-199,258

# MISSION STATEMENT

To receive, certify, file, maintain, protect, and preserve the City's Vital Records as dictated by law and to provide excellent customer service to the public in an efficient, professional, courteous manner and to be considered by others both in and outside the working environment as an outstanding department staffed by highly competent municipal employees.



#### FY 2024-2025 PROPOSED GENERAL FUND BUDGET VITAL STATISTICS BUDGET DETAIL

		Jessica I	Baldwin				
		Man	ager				
REVEN	UE SUMMARY		-				
Org#	Object Description			FY 2024		FY 2025	FY25 Mayor
		FY 2022	FY 2023	Modified	FY 2025	Mayor	Prop. Vs FY24
		Actuals	Actuals	Budget	Requested	Proposed	Mod. Budget
01552 VITAL	STATISTICS						
41244	NOTARY COMMISSION	1,110	890	1,500	1,500	1,500	0
41247	MARRIAGE LICENSE FEE	16,576	26,492	13,000	13,000	20,000	7,000
41248	BIRTH CERTIFICATES	150,400	155,180	150,000	150,000	150,000	0
41249	DEATH CERTIFICATES	205,280	135,100	195,000	195,000	135,000	-60,000
41250	BURIAL PERMITS	10,075	9,615	6,000	6,000	6,000	0
41251	CREMATION PERMITS	3,475	2,815	2,500	2,500	2,500	0
41272	MARRIAGE LICENSE SURCHARGE	29,240	39,260	25,000	25,000	40,000	15,000
41278	MUNICIPAL ID FEE	7,755	9,090	9,000	9,000	9,000	0
41409	AFFIDAVIT FEE	1,800	1,200	2,500	2,500	2,500	0
41411	OTHER TOWN FEES	0	5,888	1,500	1,500	1,500	0
41413	ADULT ADOPTION FEE	4,355	1,950	900	900	900	0
41414	AGENCY EXPEDITE FEE	0	5,375	3,000	3,000	3,000	0

#### APPROPRIATION SUMMARY

41538 COPIES

01552 VITAL STATISTICS

Org#	<b>Object Description</b>					FY 2025	
				FY 2024	FY 2025	Mayor	FY25 Mayor
		FY 2022	FY 2023	Modified	Requested	Proposed	Prop. Vs FY24
		Actuals	Actuals	Budget	Budget	Budget	Mod. Budget
01552 VITAL	STATISTICS						
01	PERSONNEL SERVICES	307,616	309,246	305,592	288,656	344,659	-39,067
02	OTHER PERSONNEL SERV	4,164	4,125	4,275	750	750	3,525
03	FRINGE BENEFITS	135,886	148,005	162,588	101,957	132,925	29,663
04	OPERATIONAL EXPENSES	19,692	20,161	22,133	23,800	23,800	-1,667
05	SPECIAL SERVICES	13,960	8,840	14,100	11,100	11,100	3,000
		481,318	490,376	508,688	426,263	513,234	-4,546

3,180

433,246

3,480

396,335

4,000

413,900

4,000

413,900

4,000

375,900

0

-38,000

#### PERSONNEL SUMMARY

							FY24	FY25	FY25 Mayor	FY25 Mayor
		FY24	FY25				Modified	Requested	Proposed	Prop. Vs FY24
Org Code	Title	Budget	Budget	VAC.	NEW	UNF.	Budget	Budget	Budget	Mod. Budget
	ASSISTANT REGISTRAR OF VITAL	1.00	1.00	0.00	0.00	0.00	108,212	89,501	89,501	18,711
	SR VITAL RECORD CUST SVC CLK	1.00	1.00	0.00	0.00	0.00	53,590	54,610	54,610	-1,020
	VITAL RECORDS CUST SVC CLK	3.00	3.00	0.00	0.00	0.00	143,790	144,545	144,545	-755
01552000	SECRETARIAL ASSISTANT*	0.00	1.00	0.00	1.00	0.00	0	0	56,003	-56,003
VITAL STA	TISTICS	5.00	6.00	0.00	1.00	0.00	305,592	288,656	344,659	-39,067

\* The Secretarial Assistant position is being transferred from the Environmental Health Department budget account #015550000-51000 into this department in

FY25 for better service coverage to the public.

CITY OF BRIDGEPORT, CONNECTICUT

VITAL STATISTICS PROGRAM HIGHLIGHTS								
	ACTUAL	ACTUAL	ACTUAL	ACTUAL	6 MONTH	ESTIMATED	ESTIMATED	
SERVICE INDICATORS	2019-2020	2020-2021	2021-2022	2022-2023	2023-2024	2023-2024	2024-2025	
VITAL STATISTICS								
Birth Certificates Sold	5,353	7,902	7,520	7,759	4,053	8,106	8,187	
Birth Certificates Received	3,100	3,500	3,652	3,942	1,966	3,932	3,971	
Marriage Certificate Sold	618	2,025	828	836	418	836	844	
Licenses Issued	650	1,061	965	2,950	1,475	2,950	2,980	
Death Certificates Sold	9,086	9,720	10,264	10,366	5,183	10,366	10,469	
Death Certificates Received	3,000	1,906	3,847	1,590	795	1,590	1,596	
Burials Issued	1,484	1,597	2,015	1,024	512	1,024	1,035	
Cremations Issued (1)	686	760	695	564	282	564	1,580	
Notary Commission	176	180	220	60	30	60	152	
Affidavits	48	68	72	48	24	48	53	
Wallet Size Births	206	65	48	52	26	52	57	
Other Towns' Fees (2)	240	211	0	2,944	1,472	2,944	2,973	
Total:	24,926	28,995	30,126	32,135	16,236	32,472	33,897	
Vital Record Amendments	20	42	38	53	27	53	42	
In Person Customer Visits	7,500	6,100	6,500	8,300	4,150	8,300	8,383	
Telephone Calls for Information	2,000	5,000	3,600	3,800	1,900	3,800	4,180	
Responses to E-Mail	1,000	1,300	750	790	395	790	798	
Municipal ID's	130	562	233	155	78	155	170	
Vital Check Requests (on-line)	1,050	1,500	780	810	405	810	891	
Mail Pieces Processed	4,500	4,800	2,300	2,500	1,250	2,500	2,525	
TOTAL:	16,200	19,304	14,201	16,408	8,205	16,408	16,989	

FY 2024-2025 PROPOSED GENERAL FUND BUDGET

(1) City is now responsible for issuing cremation permits

(2) 192 towns in CT interchange marriage certificates by state statue

FY 2024 - 2025 SHORT TERM GOALS (To be achieved within one (1) year or less):

1. Replace aging Municipal ID Card equipment. (MG1.)

2. Reorganize marriage license processing by streamlining the application process online. (MG1,7.)

FY 2024 - 2025 MEDIUM-TERM GOALS (To be achieved within 1-5 years):

- 1. Develop a plan for regularly scheduled division staff meetings to enable all staff to participate. (MG1.)
- 2. To enhance the division website with fillable forms with ID attachments. (MG1.)

FY 2024 – 2025 LONG-TERM GOALS (To be achieved in greater than 5 years):

- 1. Manage by setting an example and abiding by the highest ethical standards, always showing respect, understanding, and compassion for my subordinates and colleagues. (MG3.)
- 2. Develop a numerical customer number system to serve the public more efficiently. MG1,7.)

FY 2023 – 2024 GOALS STATUS UPDATE:

1. By July 1<sup>st</sup>, 2023, continue in the dual role of Assistant Registrar of Vital Statistics and City Archivist/Records Manager. *Completed. Assistant Registrar hired for Vital Statistics only.* 

#### FY 2024-2025 PROPOSED GENERAL FUND BUDGET

# VITAL STATISTICS

- By July 1<sup>st</sup>, 2024, continue to promote the City's Municipal ID Program through a partnership with City's Municipal ID Program through partnership with the City's Communication Department. Ongoing.
- 3. By January 1, 2024, designate and appoint additional staff for Notary Public certification. *Completed.*
- 4. By July 1, 2024, advocate to resolve the Archive Succession Plan. *Completed.*
- 5. By January 1, 2025, develop a plan for scheduled division staff meetings so that all staff can participate. *Ongoing.*
- 6. By January 1, 2025, provide a safe and healthy work environment by conducting internal assessments. *Ongoing.*
- 7. By January 1, 2024, encourage access to division-wide training programs which promote skillbuilding and cross-training staff. *Completed.*
- 8. By June 2025, develop Rules of Customer Conduct for public display, incorporating customer service feedback. *Ongoing.*
- 9. By June 2025, revise and redevelop the division's website. *Completed.*
- 10. Organize, list, and develop a plan for the preservation of the City's oldest historical records. *Ongoing.*

# FY 2023 – 2024 ADDITIONAL TARGETED ACCOMPLISHMENTS:

1. The department exceeded its projected revenue goal collection for 2023.

Goals	Original target percentage (%) of goals to be completed July - June (2023- 2024).	Actual or Estimated percentage (%) of goals achieved July-June (2023- 2024).	Reason for shortfall/success.
FY 2023-2024 Short-Term (ST)			
Goals (Less than 1 year).			
ST#1	100%	100%	Completed.
ST#2	100%	100%	Completed.
ST#3	100%	100%	Completed.
ST#4	100%	100%	Completed.
FY 2023-2024 Medium-Term			
(MT) Goals (1-5 Years).			
MT#1	100%	100%	Completed.
MT#2	0%	10%	Staffing logistic.
MT#3	50%	50%	On Going.
MT#4	100%	100%	Completed.
FY 2023-2024 Long-Term (LT)			
Goals (Greater than 5 years).			
LT#1	0%	0%	Goal re-evaluated.
LT#2	100%	100%	Completed.
LT#3	100%	100%	Completed.

# FY 2024-2025 PROPOSED GENERAL FUND BUDGETVITAL STATISTICSAPPROPRIATION SUPPLEMENT

# APPROPRIATION SUPPLEMENT

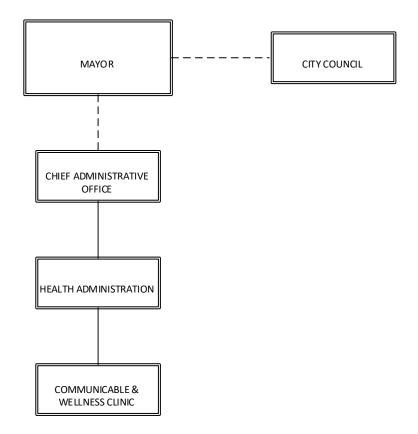
							FY 2025	
					FY 2024	FY 2025	Mayor	FY25 Mayor
			FY 2022	FY 2023	Modified	Requested	Proposed	Prop. Vs FY24
Org#	Object	# Object Description	Actuals	Actuals	Budget	Budget	Budget	Mod. Budget
01552	VITAL STATIS	TICS						
	51000	FULL TIME EARNED PAY	307,616	309,246	305,592	288,656	344,659	-39,067
01	PERSONNEL S	ERVICES	307,616	309,246	305,592	288,656	344,659	-39,067
	51140	LONGEVITY PAY	2,250	4,125	4,275	750	750	3,525
	51156	UNUSED VACATION TIME PAYOU	1,914	0	0	0	0	0
02	OTHER PERSO	NNEL SERV	4,164	4,125	4,275	750	750	3,525
	52360	MEDICARE	3,392	3,465	3,244	3,960	4,569	-1,325
	52385	SOCIAL SECURITY	0	0	0	3,117	5,722	-5,722
	52504	MERF PENSION EMPLOYER CONT	58,432	67,814	78,582	48,759	49,237	29,345
	52917	HEALTH INSURANCE CITY SHARE	74,063	76,726	80,761	46,121	73,397	7,364
03	FRINGE BENE	FITS	135,886	148,005	162,588	101,957	132,925	29,663
	54675	OFFICE SUPPLIES	7,988	8,305	8,000	8,000	8,000	0
	54680	OTHER SUPPLIES	4,500	4,328	4,500	4,500	4,500	0
	55055	COMPUTER EQUIPMENT	1,633	1,629	1,633	3,300	3,300	-1,667
	55150	OFFICE EQUIPMENT	2,096	1,338	2,000	2,000	2,000	0
	55155	OFFICE EQUIPMENT RENTAL/LEAS	3,475	4,561	6,000	6,000	6,000	0
04	OPERATIONA	L EXPENSES	19,692	20,161	22,133	23,800	23,800	-1,667
	56040	BOOKBINDING SERVICES	6,000	1,565	6,000	3,000	3,000	3,000
	56055	COMPUTER SERVICES	4,960	4,908	5,000	5,000	5,000	0
	56175	OFFICE EQUIPMENT MAINT SRVCS	2,040	1,741	2,000	2,000	2,000	0
	56210	RECYCLING SERVICES	0	0	100	100	100	0
	59015	PRINTING SERVICES	960	625	1,000	1,000	1,000	0
05	SPECIAL SERV	ICES	13,960	8,840	14,100	11,100	11,100	3,000
01552	VITAL STATIS	TICS	481,318	490,376	508,688	426,263	513,234	-4,546

This page left blank intentionally.

# HEALTH DIVISIONS: HEALTH & SOCIAL SERVICES COMMUNICABLE & WELLNESS CLINIC

# MISSION STATEMENT

To identify, treat and prevent the spread of communicable disease within the City of the Bridgeport.



# Natashia C. Haley MSc Manager

#### REVENUE SUMMARY

Org#	Object Description			FY 2024		FY 2025	FY25 Mayor
		FY 2022	FY 2023	Modified	FY 2025	Mayor	Prop. Vs FY24
		Actuals	Actuals	Budget	Requested	Proposed	Mod. Budget
01554 COMM	UNICABLE & WELLNESS CLINIC						
41549	BILLED SERVICES	457,725	3,497	100,000	100,000	25,000	-75,000
01554 COMM	UNICABLE & WELLNESS CLINIC	457,725	3,497	100,000	100,000	25,000	-75,000

#### APPROPRIATION SUMMARY

Org#	<b>Object Description</b>					FY 2025	
				FY 2024	FY 2025	Mayor	FY25 Mayor
		FY 2022	FY 2023	Modified	Requested	Proposed	Prop. Vs FY24
		Actuals	Actuals	Budget	Budget	Budget	Mod. Budget
01554 COMM	/IUNICABLE & WELLNESS CLIN	IC					
01	PERSONNEL SERVICES	295,692	149,210	319,098	323,883	323,883	-4,785
02	OTHER PERSONNEL SERV	1,726	0	1,500	1,500	1,500	0
03	FRINGE BENEFITS	140,857	138,856	163,533	117,099	117,747	45,786
04	OPERATIONAL EXPENSES	20,567	6,317	75,594	82,091	82,091	-6,497
05	SPECIAL SERVICES	10,393	0	18,277	18,877	18,877	-600
		469,236	294,382	578,002	543,450	544,098	33,904

## PERSONNEL SUMMARY

							FY24	FY25	FY25 Mayor	FY25 Mayor
		FY24	FY25				Modified	Requested	Proposed	Prop. Vs FY24
Org Code	Title	Budget	Budget	VAC.	NEW	UNF.	Budget	Budget	Budget	Mod. Budget
	CLERICAL ASSISTANT	1.00	1.00	0.00	0.00	0.00	42,575	46,523	46,523	-3,948
	PUBLIC HEALTH NURSE I	1.00	1.00	0.00	0.00	0.00	76,406	77,934	77,934	-1,528
	NURSE PRACTITIONER	1.00	1.00	1.00	0.00	0.00	112,603	114,855	114,855	-2,252
	PUBLIC HEALTH NURSE SUPERVISOR*	0.00	1.00	1.00	1.00	0.00	0	84,571	84,571	-84,571
01554000	HEALTHCARE ADMINISTRATOR*	1.00	0.00	0.00	0.00	1.00	87,514	0	0	87,514
COMMUNICABLE/WELLNESS CLINIC		4.00	4.00	2.00	1.00	1.00	319,098	323,883	323,883	-4,785

\* The Health Care Administrator position is being eliminated in FY25 and it is being replaced with Public Health Nurse Supervisor position for better management and supervision of the nurses in the clinic.

#### FY 2024-2025 PROPOSED GENERAL FUND BUDGET COMMUNICABLE & WELLNESS CLINIC PROGRAM HIGHLIGHTS

	ACTUAL	ACTUAL	ACTUAL	ACTUAL	6 MONTH	ESTIMATED	ESTIMATED
SERVICE INDICATORS	2019-2020	2020-2021	2021-2022	2022-2023	2023-2024	2023-2024	2024-2025
COMMUNICABLE DISEASES							
DISEASES REPORTED							
Screening for Sexually Transmitted Diseases	512	322	130	350	223	275	350
Treatment of Sexually Transmitted Diseases	293	260	64	300	28	60	63
Category I*	872	15	15	15	15	20	25
Tuberculosis - Active Disease	11	7	4	5	7	9	5
Category II*	481	15,801	7,444	****24968	0	0	0
Sexually Transmitted Diseases (STD) Syphilis	284	190	49	210	0	5	8
Sexually Transmitted Diseases (STD) Gonorrhea	391	390	111	410	4	325	410
Sexually Transmitted Diseases (STD) Chlamydia	1,823	1,765	480	1,800	8	502	510
SERVICES PERFORMED							
Outreach: Directly Observed Therapy	11	7	4	4	7	9	9
Contact Investigations	33	21	6	10	17	8	10
Epidemiological Follow-Up	47	56	6	0	0	0	0
CLINIC VISITS							
TB Clinic Visits	401	304	68	159	2	50	55
PPD Clinic Visits	139	42	17	25	10	10	15
STD REPORTS							
Male	397	275	107	106	48	75	100
Female	98	47	23	130	4	25	100
Total	495	322	130	236	4	100	200
Follow-Up visits	299	103	41	21	0	25	30
HIV Test Offered	495	322	130	223	10	225	430
OTHER SERVICES							
College Vaccinations**	0	0	0	0	0	0	0
Covid-19 Contact Tracing	994	6570	4600	3550	2360	1700	4300
Covid-19 Testing	887	800	800	111	0	100	100
Covid-19 Vaccinations	0	23,183	2,187	478	8	0	0
Homebound Vaccinations	0	506	175	0	0	25	150
Community Clinics - Mobile	0	71	94	0	0	17	50
Firefighter Blood Draws***	0	0	0	0	0	0	0
Firefighter Physicals	297	148	113	0	0	0	0
Flu Vaccinations	349	439	439	136	4	102	240
Travel Clinic Visits**	0	0	0	0	0	0	0
Employee Hepatitis B Vaccinations**	0	0	0	0	0	0	0

\*Covid-19 diagnosis formerly counted in category I- now category II

\*\*Program no longer provided by Communicable Diseases

\*\*\*Program was Special Project 2019, restart on hold due to Covid 19 Pandemic

\*\*\*\*Omnicron variant cases caused major surge

### FY 2024 - 2025 SHORT TERM GOALS (To be achieved within one (1) year or less):

- 1. Hire a Nurse Practitioner for Communicable & Wellness Clinic to ensure clinical leadership for nursing staff and clinical services are administered safely & effectively. (MG1)
- Focus concentration efforts on a health awareness campaign, with the deployment of the City's Clinical Mobile Unit, audio and digital marketing, community health and educational events and a direct referral-based approach with local City healthcare organizations and healthcare partners.

- 3. Develop plan of service including cost estimate for the continuation of community care via homebound visits and mobile outreach. (MG1) (MG3)
- 4. Add Medical Assistant to staff for billing. (MG1)

#### FY 2024 - 2025 MEDIUM-TERM GOALS (To be achieved within 1-5 years):

- 1. Become the City's vaccine catch-up ambassador for school age residents and immigrants to reduce the spread of childhood disease and infection. Remove extended school enrollment restrictions for adolescent populations and guarantee the assurance to a health safety vaccine campaign, to improve quality of life and longevity. (MG1) (MG3)
- 2. Promote the development for the state's first HIV PREP clinical control program where all City and local town residents can receive prophylaxis services and supplies to lower their chance of contracting and spreading HIV Aids through sexual activity. (MG1) (MG3)
- Secure Ryan White and HIV Aids Grant funding from HRSA to implement specific HIV control and treatment services marketed to educate and promote awareness of the spread of HIV. (MG1) (MG3)

#### FY 2024 - 2025 LONG-TERM GOALS (To be achieved in greater than 5 years):

- 1. Provide a Linkage to Care Model to advance in the quality-of-care services offered to the Bridgeport community in alignment with local healthcare partners and programs. (MG1) (MG3)
- Collaborate with community health partners including FQHC's and hospitals around disease prevention and infection control in an effort to coordinate services for the community and become better prepared in the event of disease outbreak or other types of emergencies. (MG1) (MG3)
- 3. Foster relationships with the local health systems to establish an Allied Health Float Pool in collaboration with local health care programs which have students, residents and medical providers who need clinical rotational experience to complete their medical program/fellowship requirements. (MG1) (MG3)

## FY 2023 – 2024 GOALS STATUS UPDATE:

- 1. Develop plan of service including cost estimate for continued community care via homebound visits and mobile community outreach. *Ongoing goal. Homebound list being created for flu vaccine.*
- 2. Hire a Nurse Practitioner for Communicable & Wellness Clinic to ensure healthcare & clinical services are administered safely and efficiently to reduce risk. *Nurse Practitioner position posted and actively being recruited.*
- 3. Develop plan for ongoing community education and awareness campaign around chronic disease. *Ongoing goal. Community education is being done with the help of Health Educators.*

#### FY 2023 – 2024 ADDITIONAL TARGETED ACCOMPLISHMENTS:

- 1. Relocated STD/TB Clinic to new location of 99 Middle Street.
- 2. Passed State of Connecticut DPH licensing inspection for new clinical location.
- 3. Nursing team successfully re-enrolled Communicable & Wellness Clinic into the CVP (Connecticut Vaccine Program) 2023.

## FY 2024-2025 PROPOSED GENERAL FUND BUDGET COMMUNICABLE & WELLNESS CLINIC PROGRAM HIGHLIGHTS

		-	1
Goals	Original target	Actual or	Reason for shortfall/success.
	percentage (%)	Estimated	
	of goals to be	percentage (%)	
	completed July	of goals achieved	
	- June (2023-	July- June (2023-	
	2024).	2024).	
FY 2023-2024 Short-Term			
(ST) Goals (Less than 1			
<u>year).</u>			
ST#1	100%	0%	Grant Funded MA Assistant/Billing contract
			ended Jan 2023.
ST#2	100%	75%	Outreach of flu vaccine ongoing.
ST#3	100%	25%	Position posted and advertised. The nursing
			shortage has been challenging.
ST#4	100%	100%	Ongoing granted epidemiologist performs
			disease surveillance.
FY 2023-2024 Medium-			
<u>Term (MT) Goals (1-5</u>			
<u>Years).</u>			
MT#1	100%	100%	Goal completed August 2023.
MT#2	100%	25%	Internal conversations have taken place and
			ongoing.
FY 2023-2024 Long-Term			
(LT) Goals (Greater than			
<u>5 years).</u>			
LT#1	100%	100%	Community education is ongoing utilizing the
			Health Educator under grant funds.
LT#2	100%	100%	CureMD is the electronic health record
			management system for the clinic.

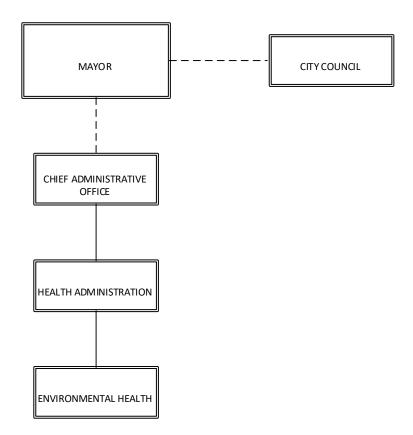
## FY 2024-2025 PROPOSED GENERAL FUND BUDGET COMMUNICABLE & WELLNESS CLINIC APPROPRIATION SUPP

## APPROPRIATION SUPPLEMENT

							FY 2025	
					FY 2024	FY 2025	Mayor	FY25 Mayor
			FY 2022	FY 2023	Modified	Requested	Proposed	Prop. Vs FY24
Org#	Object	# Object Description	Actuals	Actuals	Budget	Budget	Budget	Mod. Budget
01554	COMMUNICA	BLE & WELLNESS CLINIC						
	51000	FULL TIME EARNED PAY	295,692	149,210	192,098	323,883	323,883	-131,785
	51099	CONTRACTED SALARIES	0	0	127,000	0	0	127,000
01	PERSONNEL S	ERVICES	295,692	149,210	319,098	323,883	323,883	-4,785
	51108	<b>REGULAR 1.5 OVERTIME PAY</b>	301	0	0	0	0	0
	51140	LONGEVITY PAY	1,425	0	1,500	1,500	1,500	0
02	OTHER PERSO	NNEL SERV	1,726	0	1,500	1,500	1,500	0
	52360	MEDICARE	3,920	2,141	4,281	4,513	4,513	-232
	52385	SOCIAL SECURITY	0	2,713	10,240	12,364	12,364	-2,124
	52504	MERF PENSION EMPLOYER CONT	55,792	22,968	80,924	66,040	66,688	14,236
	52917	HEALTH INSURANCE CITY SHARE	81,145	111,033	68,088	34,182	34,182	33,906
03	FRINGE BENE	FITS	140,857	138,856	163,533	117,099	117,747	45,786
	53050	PROPERTY RENTAL/LEASE	0	0	55,000	60,000	60,000	-5,000
	53610	TRAINING SERVICES	0	0	100	500	500	-400
	53905	EMP TUITION AND/OR TRAVEL REIM	1,800	950	1,000	1,000	1,000	0
	54595	MEETING/WORKSHOP/CATERING FOOD	0	0	0	500	500	-500
	54670	MEDICAL SUPPLIES	16,503	3,938	15,128	15,128	15,128	0
	54675	OFFICE SUPPLIES	1,781	1,428	3,763	3,763	3,763	0
	55135	MEDICAL EQUIPMENT	0	0	3	600	600	-597
	55155	OFFICE EQUIPMENT RENTAL/LEAS	483	0	600	600	600	0
04	OPERATIONA	L EXPENSES	20,567	6,317	75,594	82,091	82,091	-6,497
	56055	COMPUTER SERVICES	0	0	1,000	1,000	1,000	0
	56150	MEDICAL EQUIPMENT MAINT SRVC	1,341	0	900	1,500	1,500	-600
	56155	MEDICAL SERVICES	5,245	0	13,000	13,000	13,000	0
	56175	OFFICE EQUIPMENT MAINT SRVCS	2,145	0	2,877	2,877	2,877	0
	59015	PRINTING SERVICES	1,662	0	500	500	500	0
05	SPECIAL SERV	ICES	10,393	0	18,277	18,877	18,877	-600
01554	COMMUNICA	BLE & WELLNESS CLINIC	469,236	294,382	578,002	543,450	544,098	33,904

## MISSION STATEMENT

To provide licenses and inspections in accordance with the Connecticut General Statutes and local ordinances for restaurant and food establishments, swimming pools, barber and beauty shops, and childcare and nursery schools.



## FY 2024-2025 PROPOSED GENERAL FUND BUDGET ENVIRONMENTAL HEALTH BUDGET DETAIL

## Sumit Sharma Manager

#### **REVENUE SUMMARY**

Org#	Object Description			FY 2024		FY 2025	FY25 Mayor
		FY 2022	FY 2023	Modified	FY 2025	Mayor	Prop. Vs FY24
		Actuals	Actuals	Budget	Requested	Proposed	Mod. Budget
01555 ENVI	RONMENTAL HEALTH						
41308	8 RODENT INSPECTION FEES	19,550	3,175	15,000	15,000	15,000	0
41309	9 FLOOR PLAN REVIEW	2,195	2,500	5,500	5,500	5,500	0
41332	2 TATTOO SHOPS	525	875	1,000	1,000	1,000	0
41335	5 HAIR BRAIDING	1,750	3,500	2,500	2,500	2,500	0
41337	7 MASSAGE ESTABLISHMENT PERMITS	175	1,425	150	150	150	0
41371	RETAIL TOBACCO LICENSE	22,050	26,100	27,000	27,000	27,000	0
41412	2 LATE FEES	2,800	2,175	10,000	10,000	10,000	0
41566	5 FOOD HANDLING COURSE	2,635	6,105	5,000	5,000	5,000	0
41567	7 BARBER SHOP LICENSE	9,625	6,650	10,000	10,000	10,000	0
41568	BEAUTY SHOP LICENSE	16,100	11,550	12,000	12,000	12,000	0
41569	9 BEVERAGE LICENSE	0	0	2,000	2,000	2,000	0
41570	DAYCARE FACILITY LICENS	690	0	9,000	9,000	9,000	0
41571	L ELDERLY CARE FACILITY LICENSE	0	0	200	200	200	0
41572	FOOD ESTABLISHMENT LIC CLASS 1	43,100	70,295	85,000	85,000	85,000	0
41574	4 MILK DEALER LICENSE	0	0	115	115	115	0
41575	5 NAIL SALON LICENSE	6,300	5,250	4,500	4,500	4,500	0
41576	5 SWIMMING POOL LICENSE	4,600	3,910	5,000	5,000	5,000	0
41577	7 POULTRY LICENSE	0	0	175	175	175	0
41579	SANDWICH SHOP LICENSE	0	0	2,000	2,000	2,000	0
41580	TEMPORARY VENDOR LICENSE	4,375	12,250	12,000	12,000	12,000	0
41581	L VENDOR LICENSE	0	25,500	8,000	8,000	8,000	0
41582	2 SEWAGE DISPOSAL SITE LICENSE	500	300	175	175	175	0
41605	5 REFUSE FEE	0	0	1,000	1,000	1,000	0
41615	5 FOOD ESTABLISHMENT LIC CLASS 2	8,935	8,100	35,000	35,000	35,000	0
41616	5 FOOD ESTABLISHMENT LIC CLASS 3	54,095	54,255	55,000	55,000	55,000	0
41617	7 FOOD ESTABLISHMENT LIC CLASS 4	64,915	61,535	60,000	60,000	60,000	0
41618	8 RETAIL GROCERY LICENSE	0	1,200	10,000	10,000	10,000	0
41619	P REINSPECTION FEE	0	0	2,000	2,000	2,000	0
41631	1 INVALID LICENSE FINE	0	0	2,000	2,000	2,000	0
1555 ENVI	RONMENTAL HEALTH	264,915	306,650	381,315	381,315	381,315	0

# FY2024-2025 PROPOSED GENERAL FUND BUDGETENVIRONMENTAL HEALTHBUDGET DETAIL

## APPROPRIATION SUMMARY

Org#	<b>Object Description</b>					FY 2025	
				FY 2024	FY 2025	Mayor	FY25 Mayor
		FY 2022	FY 2023	Modified	Requested	Proposed	Prop. Vs FY24
		Actuals	Actuals	Budget	Budget	Budget	Mod. Budget
01555 ENVIR	ONMENTAL HEALTH						
01	PERSONNEL SERVICES	597,318	722,816	586,875	638,927	582,924	3,951
02	OTHER PERSONNEL SERV	3,910	5,278	13,450	13,825	13,825	-375
03	FRINGE BENEFITS	250,172	331,897	328,134	300,136	244,347	83,787
04	OPERATIONAL EXPENSES	16,095	14,936	17,507	22,000	22,000	-4,493
05	SPECIAL SERVICES	2,235	3,635	5,000	5,500	5,500	-500
		869,731	1,078,563	950,966	980,388	868,596	82,370

#### PERSONNEL SUMMARY

							FY24	FY25	FY25 Mayor	FY25 Mayor
		FY24	FY25				Modified	Requested	Proposed	Prop. Vs FY24
Org Code	Title	Budget	Budget	VAC.	NEW	UNF.	Budget	Budget	Budget	Mod. Budget
	DATA ANALYST	1.00	1.00	0.00	0.00	0.00	55,197	60,316	60,316	-5,119
	REGISTERED SANITARIAN/INSPECTO	1.00	0.00	0.00	0.00	1.00	85,356	93,272	0	85,356
	REGISTERED SANITARIAN/INSPECTO	5.00	6.00	0.00	1.00	0.00	395,072	429,336	522,608	-127,536
01555000	SECRETARIAL ASSISTANT*	1.00	0.00	0.00	0.00	1.00	51,250	56,003	0	51,250
ENVIRON	MENTAL HEALTH	8.00	7.00	0.00	1.00	2.00	586,875	638,927	582,924	3,951

\* The Secretarial Assistant position in this department is being transferred to the Vital Statistics Department in FY25 for better service coverage to the public.

#### FY 2024-2025 PROPOSED GENERAL FUND BUDGET ENVIRONMENTAL HEALTH PROGRAM HIGHLIGHTS

	ACTUAL	ACTUAL	ACTUAL	ACTUAL	6 MONTH	ESTIMATED	ESTIMATED
SERVICE INDICATORS	2019-2020	2020-2021	2021-2022	2022-2023	2023-2024	2023-2024	2024-2025
ENVIRONMENTAL HEALTH							
Complaints	175	14	250	176	80	200	215
Restaurant/Food Establishments (1)	1,011	641	862	929	708	975	1,023
Day Care Centers	47	31	40	44	53	56	59
Barber/Beauty Shops (2)	110	125	144	169	86	177	185
Water Samples	121	131	131	165	100	173	181
Swimming Pools	12	21	23	19	12	20	21
Summons	0	3	3	0	0	2	3
Sewer/Septic	0	3	26	3	2	4	5
Vendor- Push Carts (3)	116	52	80	160	91	168	176

Please note:

(1) Class 1-4, Retail Grocery, Liquor Stores, Tobacco, Food Handler Course, Plan Review were combined to Restaurant and Food Establishments.

(2) Nail Salons, Tattoo, Hair Braiding, and Sexually Oriented Businesses were added to Barber Shop and Beauty.

(3) Temporary Vendors were added to Vendor/Push Carts. Restaurant and food establishments are inspected 1-4 times a year annually, not including reinspections. All other establishments, including beauty shops, barber shops, nail salons, hair braiders, tattoo shops, daycare centers, vendors and itinerant vendors are inspected at least once annually.

#### FY 2024 - 2025 SHORT TERM GOALS (To be achieved within one (1) year or less):

- 1. Inspect all beauty shops/barber shops, nail salons, and tattoo shops once a year. (MG3)
- 2. Inspect all school cafeterias twice a year. (MG3)
- 3. By Dec 2024, update the food establishment application. (MG3)

#### FY 2024 - 2025 MEDIUM-TERM GOALS (To be achieved within 1-5 years):

- 1. By June 30, 2025, add a part-time data analyst to cover the front office. (MG1)
- 2. By June 30, 2025, add food inspector positions to support sanitarians. (MG1)
- 3. By June 30, 2025, create 3 webinars on Environmental Health Topics. (MG1)
- 4. By June 30, 2025, create an ordinance for shared-use kitchen. (MG3)

FY 2024 - 2025 LONG-TERM GOALS (To be achieved in greater than 5 years):

- 1. All regulatory inspection forms must be completed electronically by June 30, 2026. (MG1)
- 2. By June 30, 2026, evaluate and amend municipal health and safety ordinances. (MG3)

#### FY 2023 – 2024 GOALS STATUS UPDATE:

- 1. Inspect all daycares (12 kids +) annually. *Completed.*
- 2. Inspect all school cafeterias twice a year. Ongoing. About half of the cafeterias have been inspected and on par with 100% inspection by the end of June 2024.
- 3. Inspect all indoor pools once throughout the year. Completed.
- 4. All regulatory inspection forms must be completed electronically by June 2025. *Ongoing. Feasibility discussions have been taking place.*

#### FY 2023 - 2024 ADDITIONAL TARGETED ACCOMPLISHMENTS:

- 1. Sexually oriented business ordinance updated.
- 2. New FDA food code inspection form adopted.

## FY 2024-2025 PROPOSED GENERAL FUND BUDGET ENVIRONMENTAL HEALTH PROGRAM HIGHLIGHTS

Goals	Original target percentage (%) of goals to be completed July - June (2023- 2024).	Actual or Estimated percentage (%) of goals achieved July-June (2023- 2024).	Reason for shortfall/success.
FY 2023-2024 Short-Term (ST) Goals (Less than 1 year).			
ST#1	100%	100%	
ST#2	100%	55%	On schedule to be completed by the end of the fiscal year.
ST#3	100%	100%	
ST#4	100%	45%	Ongoing and will be completed on time.
FY 2023-2024 Medium-Term (MT) Goals (1-5 Years).			
MT#1	100%	5%	Discussion of the logistics is taking place.
MT#2	100%	10%	New position is being proposed in the budget.
MT#3	100%	10%	Three topics are being discussed.
FY 2023-2024 Long-Term (LT) Goals (Greater than 5 years).			
LT#1	100%	5%	Electronic forms are being considered.
LT#2	100%	50%	Ordinance is being reviewed.

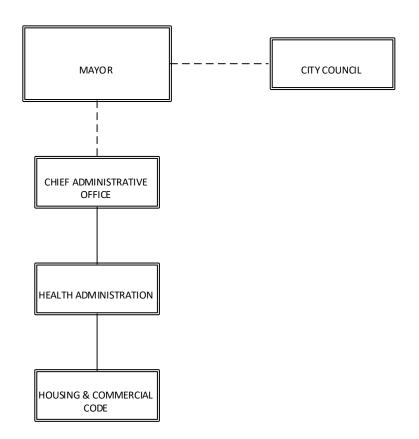
## FY2024-2025 PROPOSED GENERAL FUND BUDGETENVIRONMENTAL HEALTHAPPROPRIATION SUPPLEMENT

## APPROPRIATION SUPPLEMENT

							FY 2025	
					FY 2024	FY 2025	Mayor	FY25 Mayor
			FY 2022	FY 2023	Modified	Requested	Proposed	Prop. Vs FY24
Org#	Object#	Object Description	Actuals	Actuals	Budget	Budget	Budget	Mod. Budget
01555	ENVIRONMEN	ITAL HEALTH						
	51000	FULL TIME EARNED PAY	597,318	722,816	586,875	638,927	582,924	3,951
01	PERSONNEL S	ERVICES	597,318	722,816	586,875	638,927	582,924	3,951
	51106	REGULAR STRAIGHT OVERTIME	0	0	0	0	0	0
	51108	REGULAR 1.5 OVERTIME PAY	-1,181	-3,538	7,000	7,000	7,000	0
	51116	HOLIDAY 2X OVERTIME PAY	0	330	300	300	300	0
	51140	LONGEVITY PAY	4,050	5,775	6,150	6,525	6,525	-375
	51156	UNUSED VACATION TIME PAYOU	1,041	2,711	0	0	0	0
02	OTHER PERSO	NNEL SERV	3,910	5,278	13,450	13,825	13,825	-375
	52360	MEDICARE	8,054	10,171	7,652	8,655	7,962	-310
	52385	SOCIAL SECURITY	1,488	1,730	8,671	8,671	5,801	2,870
	52399	UNIFORM ALLOWANCE	1,400	1,200	1,200	1,800	2,100	-900
	52504	MERF PENSION EMPLOYER CONT	106,758	151,599	150,392	131,607	102,163	48,229
	52917	HEALTH INSURANCE CITY SHARE	132,472	167,197	160,219	149,403	126,321	33,898
03	FRINGE BENER	ITS	250,172	331,897	328,134	300,136	244,347	83,787
	53605	MEMBERSHIP/REGISTRATION FEES	1,405	533	1,000	3,000	3,000	-2,000
	53610	TRAINING SERVICES	3,881	2,082	2,878	4,500	4,500	-1,622
	54675	OFFICE SUPPLIES	4,693	4,009	4,507	5,000	5,000	-493
	54680	OTHER SUPPLIES	2,494	2,288	2,500	3,500	3,500	-1,000
	54745	UNIFORMS	90	1,278	1,000	1,500	1,500	-500
	55155	OFFICE EQUIPMENT RENTAL/LEAS	3,533	4,746	5,622	4,500	4,500	1,122
04	OPERATIONAL	L EXPENSES	16,095	14,936	17,507	22,000	22,000	-4,493
	56055	COMPUTER SERVICES	0	635	2,000	2,000	2,000	0
	59015	PRINTING SERVICES	2,235	3,000	3,000	3,500	3,500	-500
05	SPECIAL SERV	CES	2,235	3,635	5,000	5,500	5,500	-500
01555	ENVIRONMEN	ITAL HEALTH	869,731	1,078,563	950,966	980,388	868,596	82,370

#### MISSION STATEMENT

Housing & Commercial Code/Anti Blight engage in enforcement actions that ensure compliance with applicable federal, state and municipal mandates relative to the interior, exterior and surrounding perimeters of structures; to promote safe, clean and habitable housing. Assuring quality living standards in homes and neighborhoods citywide by interacting with other agencies such as Fire Marshal, Police, Building Official, Zoning, Tax Collector, Environmental Health and Lead Paint Poisoning and illegal dumping which ensures a comprehensive investigation.



## FY 2024-2025 PROPOSED GENERAL FUND BUDGET HOUSING CODE BUDGET DETAIL

## Elizabeth Rivera-Rodriguez Manager

#### **REVENUE SUMMARY**

Org#	Object Description			FY 2024		FY 2025	FY25 Mayor
		FY 2022 FY 2023 Modified FY 2025		Mayor Prop. Vs FY24			
		Actuals	Actuals	Budget	Requested	Proposed	Mod. Budget
01556	HOUSING CODE						
	41607 CERTIFICATEOFAPARTMENTRENTAL/O	21,920	7,280	30,000	30,000	30,000	0
	41608 ROOMINGHOUSE/HOTELLICENSES	4,775	5,600	7,500	7,500	7,500	0
	41609 HOTELLICENSECOMBINEDWITHROOMIN	820	0	3,000	3,000	3,000	0
01556	HOUSING CODE	27,515	12,880	40,500	40,500	40,500	0

### APPROPRIATION SUMMARY

Org#	<b>Object Description</b>					FY 2025	
				FY 2024	FY 2025	Mayor	FY25 Mayor
		FY 2022	FY 2023	Modified	Requested	Proposed	Prop. Vs FY24
		Actuals	Actuals	Budget	Budget	Budget	Mod. Budget
01556 HOUS	NG CODE						
01	PERSONNEL SERVICES	950,357	844,197	765,632	865,445	711,888	53,744
02	OTHER PERSONNEL SERV	24,128	25,106	11,325	11,775	11,775	-450
03	FRINGE BENEFITS	415,678	385,530	338,059	324,925	282,525	55,534
04	OPERATIONAL EXPENSES	3,792	3,755	7,365	9,000	9,000	-1,635
05	SPECIAL SERVICES	193	0	1,100	3,500	3,500	-2,400
		1,394,148	1,258,589	1,123,481	1,214,645	1,018,688	104,793

#### FY 2024-2025 PROPOSED GENERAL FUND BUDGET HOUSING CODE BUDG

### BUDGET DETAIL

#### PERSONNEL SUMMARY

							FY24	FY25	FY25 Mayor	FY25 Mayor
		FY24	FY25				Modified	Requested	Proposed	Prop. Vs FY24
Org Code	Title	Budget	Budget	VAC.	NEW	UNF.	Budget	Budget	Budget	Mod. Budget
	SPECIAL PROJECT COORDINATOR	1.00	1.00	0.00	0.00	0.00	83,842	83,842	83,842	0
	DATA ANALYST	1.00	1.00	0.00	0.00	0.00	63,084	68,934	68,934	-5,850
	HOUSING CODE INSPECTOR	2.00	2.00	0.00	0.00	0.00	154,213	166,142	166,142	-11,929
	DEPUTY HOUSING CODE ENFORCEMEN*	1.00	0.00	0.00	0.00	1.00	104,497	105,018	0	104,497
	CONDEMNATION/ANTI-BLIGHT SPECI	2.00	1.00	0.00	0.00	1.00	121,885	63,992	63,992	57,893
	HEALTH CODE ENFORCEMENT INSP	0.00	2.00	0.00	2.00	0.00	0	141,496	141,496	-141,496
	SALARY ADJUSTMENT-CODE ENFORCE	0.00	0.00	0.00	0.00	0.00	18,000	0	0	18,000
	HOUSING CODE INSPECTOR	2.00	2.00	0.00	0.00	0.00	171,572	187,482	187,482	-15,910
01556000	CLERICAL ASSISTANT (40 HRS)	1.00	0.00	0.00	0.00	1.00	48,539	48,539	0	48,539
HOUSING	CODE	10.00	9.00	0.00	2.00	3.00	765,632	865,445	711,888	53,744

\*The Deputy Housing Code Enforcement Officer position is being eliminated from this department in FY25 and a new Deputy Director of Health and Social Services is being funded under Health Department Administration budget account #01550000-51000 in FY25. Two Deputy Director positions are being funded under the Health Administration budget in FY25.

One of the Deputy Director positions will be responsible for overseeing the Environmental Health, Housing Code, Weights & Measures, Fair Rent Commission divisions, while the second Deputy Director of Health and Social Services will be responsible for overseeing Vital Statistics and other health department divisions.

## FY 2024-2025 PROPOSED GENERAL FUND BUDGET HOUSING CODE PROGRAM HIGHLIGHTS

			1				
	ACTUAL	ACTUAL	ACTUAL	ACTUAL	6 MONTH	ESTIMATED	ESTIMATED
SERVICE INDICATORS	2019-2020	2020-2021	2021-2022	2022-2023	2023-2024	2023-2024	2024-2025
HOUSING CODE & BLIGHT							
Complaints Processed	2,515	1,487	3,289	2,822	1,429	2,856	2,989
Complaints Resolved	2314	1437	2984	2,588	1,024	2,591	2,721
Blight Hearings	12*	3	13				
HOUSING CODE							
Submitted	679	417	1,158	999	590	1,179	1,112
Progress	177	35	251	212	304	248	237
ANTI BLIGHT							
Submitted	1,836	1,070	2,131	1,823	839	1,677	1,877
Progress	24	14	54	22	101	17	31
COMPLIANCE							
Housing Code	502	382	907	787	286	931	875
Blight	1,812	1,055	2,077	1,801	738	1,660	1,846
CAOS	68	59	64	16	2		
ROOMING HOUSES	12	35	48	39	9		
HOTELS	3	2	4	0	0	0	0

## FY 2024 – 2025 SHORT TERM GOALS:

- 1. **Conduct complaint driven Housing Code inspections** Conduct inspections for all City residents to ascertain the validity of complaints and provide appropriate follow-up per finding and bring 75% of all valid findings into compliance. *Complaints are received via walk-ins, phone calls, email, SeeClickFix and referrals from other code enforcement agencies. (MG3)*
- 2. **Conduct complaint driven Anti-blight inspections** Conduct inspections for all complaints to ascertain the validity of the complaint and provide appropriate follow -up per findings and bring 75% of all valid findings into compliance. *Complaints are received via walk-ins, phone calls, email, SeeClickFix and referrals from other code enforcement agencies. (MG3)*
- 3. **Conduct proactive Code Enforcement inspections** Per State Statutes governing the existence and condition of hotels and rooming houses and in accordance with the municipal Certificate of Occupancy ordinance, proactive inspections will be conducted at all hotel housing and rooming housing and at 85% of non-owner occupied three family housing throughout the City. (MG4)
- 4. **Conduct proactive Anti-Blight inspections** Per State, federal and local mandates governing blight, the inspectors will canvass assigned districts/neighborhoods daily to promote the elimination of blight throughout the City. (MG3)
- 5. **Increase Revenue** By enforcing the Certificate of Apartment Occupancy Ordinance and Rooming House/Hotel Ordinances, program personnel will produce a per annum increase in revenue in increments of 25%. (MG2)
- 6. **Increase accurate entry of all findings into designated database** Personnel will enter all findings from every visit daily and update upon reinspection. (MG1)

#### FY 2024 – 2025 MEDIUM-TERM GOALS:

- 1. Increase revenue recorded in the previous fiscal period by 25%. (MG2)
- 2. Reduce the median blood lead level in children by 20%. (MG1)
- 3. Secure funds that will assure activities to accomplish goals. (MG7)

## FY 2024-2025 PROPOSED GENERAL FUND BUDGET HOUSING CODE PROGRAM HIGHLIGHTS

- 4. Reduce inspection to compliance timeline by 14-days in 80% of all inspections resulting in sending an order letter. (MG1)
- 5. Implement Housing Code hearings. (MG1)

#### FY 2024 – 2025 LONG-TERM GOALS:

- 1. Eliminate sources of blight in neighborhoods. (MG3)
- 2. Eradicate substandard housing. (MG3)

#### FY 2023 - 2024 GOALS STATUS UPDATE:

- 1. Increase revenue by enforcing Certificate of Apartment Occupancy Ordinance and Rooming House/Hotel Ordinance.
  - In addition to the usual issuance of more than 100 CAO's per annum, large tenement buildings were spotlighted and an additional 90 CAO's were issued.
- 2. Anti -Blight & Housing Code complaints (July to Dec 2023)

Status (Anti-Blight)

- 839 new anti-blight cases submitted.
  - 740 closed (compliance or liened)
  - 99 in progress
  - 6 hearings from July to December 2023.
  - 1654 older cases closed

Status (Housing Code)

- 590 new housing code cases submitted
  - o 286 Closed
  - o 304 In progress
  - 70 Older cases closed
- 3. Streamline process Including implementing uniform code compliance database Energov and cross training between Housing Code and Environmental Health Data Analyst and reduction in extraneous steps in the procedures for both offices.

Status:

- a) All requested workflow processes for Energov have been submitted.
- *b)* All housing code/blight inspectors are completing actions for Anti-Blight and Housing Code and entering all findings into Q-Alert.
- c) Inspectors process their own notices.
- d) Housing Code and Environmental Health Data Analysts as well as Blight Special Projects Coordinator have completed cross-training and assist each other when needed.

#### FY 2023 – 2024 ADDITIONAL ACCOMPLISHMENTS:

- 1. New Anti-Blight Ordinance pending approval and implementation.
- 2. Accrued \$76,375 Anti-Blight revenue and \$10,000 Housing Code revenue from December-July 2023.

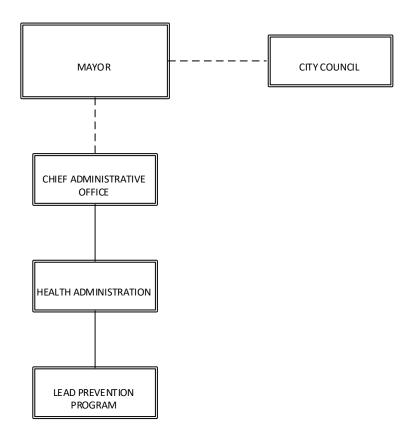
## FY 2024-2025 PROPOSED GENERAL FUND BUDGET HOUSING CODE APPROPRIATION SUPPLEMENT

## APPROPRIATION SUPPLEMENT

							FY 2025	
					FY 2024	FY 2025	Mayor	FY25 Mayor
			FY 2022	FY 2023	Modified	Requested	Proposed	Prop. Vs FY24
Org#	Object	# Object Description	Actuals	Actuals	Budget	Budget	Budget	Mod. Budget
01556	HOUSING CO	DE						
	51000	FULL TIME EARNED PAY	950,357	844,197	765,632	865,445	711,888	53,744
01	PERSONNEL S	ERVICES	950,357	844,197	765,632	865,445	711,888	53,744
	51106	REGULAR STRAIGHT OVERTIME	0	538	0	0	0	0
	51108	<b>REGULAR 1.5 OVERTIME PAY</b>	2,383	0	0	0	0	0
	51140	LONGEVITY PAY	10,425	11,625	11,325	11,775	11,775	-450
	51156	UNUSED VACATION TIME PAYOU	11,320	12,943	0	0	0	0
02	OTHER PERSO	NNEL SERV	24,128	25,106	11,325	11,775	11,775	-450
	52360	MEDICARE	11,640	10,368	8,821	10,570	9,866	-1,045
	52385	SOCIAL SECURITY	1,460	0	0	19	19	-19
	52399	UNIFORM ALLOWANCE	1,000	1,200	1,200	2,400	2,400	-1,200
	52504	MERF PENSION EMPLOYER CONT	178,618	187,590	192,472	178,866	149,002	43,470
	52917	HEALTH INSURANCE CITY SHARE	222,960	186,372	135,567	133,070	121,238	14,329
03	FRINGE BENE	FITS	415,678	385,530	338,059	324,925	282,525	55,534
	53605	MEMBERSHIP/REGISTRATION FEES	245	245	245	500	500	-255
	53610	TRAINING SERVICES	1,090	520	1,120	2,000	2,000	-880
	53905	EMP TUITION AND/OR TRAVEL REIM	58	0	1,000	1,000	1,000	0
	54550	COMPUTER SOFTWARE	0	979	2,500	1,000	1,000	1,500
	54675	OFFICE SUPPLIES	2,399	2,011	2,500	3,000	3,000	-500
	54680	OTHER SUPPLIES	0	0	0	1,500	1,500	-1,500
04	OPERATIONA	L EXPENSES	3,792	3,755	7,365	9,000	9,000	-1,635
	56175	OFFICE EQUIPMENT MAINT SRVCS	193	0	1,100	1,500	1,500	-400
	56180	OTHER SERVICES	0	0	0	2,000	2,000	-2,000
05	SPECIAL SERV	ICES	193	0	1,100	3,500	3,500	-2,400
01556	HOUSING CO	DE	1,394,148	1,258,589	1,123,481	1,214,645	1,018,688	104,793

### MISSION STATEMENT

The mission of the Lead Poisoning Prevention Program is to systematically prevent and protect Bridgeport's youngest and most vulnerable population (children under the age of 6) from the neurological effects of lead toxicity and to assure compliance with Federal, State, and local mandates. Program personnel take proactive measures to engage tenants and homeowners to implement healthy life style habits, to provide lead awareness and education to prevent the effects of lead poisoning; identify children under the age of six with elevated blood lead levels and surveillance of children affected; detect sources of toxic exposure and reduce and/or eliminate lead hazards in residential properties to treat and minimize the detrimental effects of lead poisoning; and, provide counseling and relocation of families with lead poisoned children and financial referrals and maintenance strategy to homeowners cited for lead hazards to prevent further lead poisoning.



#### Elizabeth Rivera-Rodriguez Manager

#### REVENUE SUMMARY

Not Applicable

#### APPROPRIATION SUMMARY

Org#	<b>Object Description</b>					FY 2025	
				FY 2024	FY 2025	Mayor	FY25 Mayor
		FY 2022	FY 2023	Modified	Requested	Proposed	Prop. Vs FY24
		Actuals	Actuals	Budget	Budget	Budget	Mod. Budget
01558 LEAD	PREVENTION PROGRAM						
01	PERSONNEL SERVICES	58,920	47,958	51,356	56,119	56,119	-4,763
02	OTHER PERSONNEL SERV	0	0	900	900	900	0
03	FRINGE BENEFITS	35,960	39,289	27,110	25,780	25,892	1,218
04	OPERATIONAL EXPENSES	2,348	1,926	2,352	2,352	2,352	0
05	SPECIAL SERVICES	2,088	551	2,088	2,088	2,088	0
		99,317	89,723	83,806	87,239	87,351	-3,545

#### PERSONNEL SUMMARY

							FY24	FY25	FY25 Mayor	FY25 Mayor
		FY24	FY25				Modified	Requested	Proposed	Prop. Vs FY24
Org Code	Title	Budget	Budget	VAC.	NEW	UNF.	Budget	Budget	Budget	Mod. Budget
01558000	EPIDEMIOLOGICAL INSPECTOR	1.00	1.00	1.00	0.00	0.00	51,356	56,119	56,119	-4,763
LEAD PRE	/ENTION PROGRAM	1.00	1.00	1.00	0.00	0.00	51,356	56,119	56,119	-4,763

## FY 2024-2025 PROPOSED GENERAL FUND BUDGET LEAD PREVENTION PROGRAM HIGHLIGHTS

	ACTUAL	ACTUAL	ACTUAL	ACTUAL	6 MONTH	ESTIMATED	ESTIMATED
SERVICE INDICATORS	2019-2020	2020-2021	2021-2022	2022-2023	2023-2024	2023-2024	2024-2025
LEAD PREVENTION							
Children Screened	68	75	91	203	111	150	157
Children testing Positive	63	69	76	116	102	95	100
Screenings Confirmed	50	63	70	109	98	80	85
Children with reduced blood le	11	17	22	41	31	30	32
Inspections	77	142	147	162	82	175	180
Hazards Found	65	135	136	153	78	150	155
Hazards Reduced/Abated	39	129	118	141	70	135	140
Abatement Plans Submitted	33	131	129	125	73	145	149
Management Plans Submitted	20	104	115	102	55	144	152
Educational Sessions	155	100	103	109	61	150	155

FY 2024-2025 SHORT TERM GOALS (Achieving in 1 year or less):

- 1. **Reduce Toxic Sources of Lead** Throughout the fiscal year beginning July 1, 2024, and ending June 30, 2025, Health Department personnel will identify and eliminate toxic sources of lead citywide. Actions will be taken in accordance with state federal and local mandate to cause remediation and or abatement in 70% of the units where hazards are identified. (MG3, MG4)
- Educate Program personnel will provide lead awareness education to parents, property owners, property managers, professional groups, construction contractors and social service agencies capable of assisting with the delivery of the lead safe living message to those they serve. Program personnel will provide 100 lead awareness education sessions. An additional 25 will be provided by partnering social service agencies. The curriculum for the educational sessions is made available through the Centers for Disease Control. (MG3)
- 3. Code Enforcement Personnel will take actions to assure compliance with all mandates: HUD guidelines, EPA rules, State statutes, and local ordinances as it pertains to the existence, elimination, disposal, and transportation of toxic levels of lead. Inspections will be conducted upon referral from a doctor, parent request, or concerned citizen reporting an alleged toxic source of lead. Actions to address all referrals will be taken. Orders to abate will be issued when lead hazards are found. Compliance with all orders issued will be sought to the fullest extent of the law. It is projected that 85% of all orders issued will be closed and/or in compliance or in progress by June 30, 2025. (MG3, MG4)
- 4. Elevate the Number of Blood Lead Screenings –Provide lead awareness literature to directors of daycares, organizers of community events, and schools that contain pre-K and Kindergarten classrooms. The literature will provide information about the causes of elevated blood lead, how to detect elevated blood lead levels in children and how to prevent toxic levels of lead exposure. It is hopeful that the literature distribution will inform parents to ask for a blood lead test from their physician. (MG3)
- 5. **Case Management** –Assure up to date entry into the required database and provide follow up on environmental and medical cases ensuring the Centers for Disease Control recommended actions of all environmental and medical cases under management. (MG3)
- 6. Assure Blood Lead Levels Reduce Take actions that can reduce blood lead levels in children. A reduction of 10% in blood lead levels of the children currently under management will be dropped from management as negative, (435 children are currently under management).

## FY 2024-2025 PROPOSED GENERAL FUND BUDGET LEAD PREVENTION PROGRAM HIGHLIGHTS

7. **Assure Safe Hazard Removal** –Program personnel will monitor lead abatement activity and assure safe removal methods are applied citywide. (MG3, MG4)

### FY 2024- 2025 MEDIUM-TERM GOALS (Achieving within 1-5 years):

- Within 5 years, the number of children under the age of six, screened for elevated blood lead levels will increase to 85% of the at-risk population. To accomplish this goal, the Health Department will network with pediatric health care providers and encourage more screening through highlighting the State of Connecticut Universal Screen mandate. (MG3)
- Within 5 years, reduce friction sources of toxic lead in housing built prior to 1978. This goal will be accomplished by providing financial assistance to property owners to remove and replace friction sources of toxic lead in rental housing. The attainment of this goal will render 50% of the city's pre-1978 housing rental stock free of interior friction surfaces that contain toxic levels of lead. (MG3, MG4)
- 3. Implement activities to develop partnerships to address social determinants of health and health equity. (MG3)

#### FY 2024 - 2025 LONG-TERM GOALS (Achieving in greater than 5 years):

- Within 10 years, the number of children under the age of six, screened for elevated blood lead levels will increase to 100% of the at-risk population. To accomplish this goal, the Health Department will network with pediatric health care providers and encourage more screening through highlighting the State of Connecticut Universal Screen mandate. (MG3)
- 2. Within 10 years, 75% of the city's housing stock built prior to 1978 will have no interior friction surfaces that contain lead. This goal will be accomplished by providing financial assistance to property owners to remove and replace friction sources of toxic lead in rental housing. (MG3)
- 3. Greater than 10 years, eradicate lead poisoning through the advancements of efforts to prevent lead poisoning and toxic sources of lead to include partnerships with other social service agencies and community leaders for a greater impact. (MG3)

## FY 2023 – 2024 GOALS STATUS UPDATE:

- 1. Prevent lead exposures by identifying existing and potential lead hazards before children are affected. Conduct comprehensive lead inspection at all properties built prior to December 1978 where children dwell or frequent. *From 7/1/23 through 12/31/23, 82 inspections were completed.*
- Educate provide general lead awareness knowledge so that parents, property owners, and property managers can identify lead hazards and the potential of lead hazards in their homes. Assist property owners and lead contractors with the selection of lead hazard control methods that are safe, effective, feasible and sustainable. From 7/1/23 through 12/31/23, 61 educational sessions were completed.
- 3. Code Enforcement assure homeowners, contractors, and other parties subject to lead hazard control mandates achieve and maintain compliance. Assure compliance of HUD regulations, EPA rules, state statutes and local ordinances. *From 7/1/23 through 12/31/23, 56 inspections were completed.*
- 4. **Identify children with elevated blood lead levels** via blood screenings held in schools, homes, daycares, health promotion events and office walk-ins. Assure that children identified with

## FY 2024-2025 PROPOSED GENERAL FUND BUDGET LEAD PREVENTION PROGRAM HIGHLIGHTS

positive lead screenings obtain a confirmatory lead test. 7/1/23 through 12/31/23, 111 children were screened of which 102 were found to require follow up testing and monitoring.

- 5. Case Management environmental and medical actions, maintain Surveillance Maven. From 7/1/23 through 12/31/23 case management was delivered on 142 cases.
- 6. Assure blood lead levels reduce elevation identified in a child will reduce annually. *From 7/1/23 through 12/31/23, 31 children had reductions in their blood lead levels.*
- 7. Assure safe hazard removal of sources identified in homes where children dwell or locations they frequent. From 7/1/23 through 12/31/23, 82 hazards were identified of which 71 were eliminated with the assistance of HUD funds.

#### FY 2023 – 2024 ADDITIONAL ACCOMPLISHMENT:

1. The HUD Grant, Bridgeport Lead Hazard Control, maintains benchmarks. Two and a half of the three-year Grant is complete with a total of **80** units being completed of the contracted 120. The grant will exceed the number of units under contract to complete.

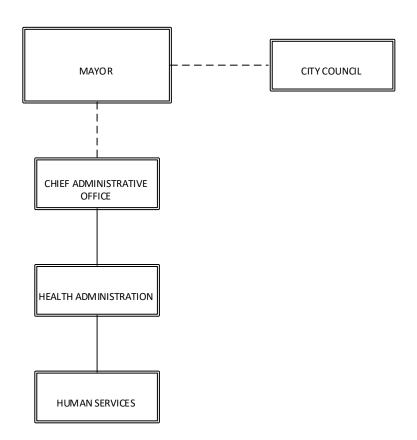
							FY 2025	
					FY 2024	FY 2025	Mayor	FY25 Mayor
			FY 2022	FY 2023	Modified	Requested	Proposed	Prop. Vs FY24
Org#	Object	# Object Description	Actuals	Actuals	Budget	Budget	Budget	Mod. Budget
01558	LEAD PREVEN	TION PROGRAM						
	51000	FULL TIME EARNED PAY	58,920	47,958	51,356	56,119	56,119	-4,763
01	PERSONNEL S	ERVICES	58,920	47,958	51,356	56,119	56,119	-4,763
	51140	LONGEVITY PAY	0	0	900	900	900	0
02	OTHER PERSO	NNEL SERV	0	0	900	900	900	0
	52360	MEDICARE	780	663	667	818	818	-151
	52385	SOCIAL SECURITY	1,470	11	3,184	3,184	3,184	0
	52399	UNIFORM ALLOWANCE	0	400	200	300	300	-100
	52504	MERF PENSION EMPLOYER CONT	6,098	10,602	13,024	11,443	11,555	1,469
	52917	HEALTH INSURANCE CITY SHARE	27,612	27,612	10,035	10,035	10,035	0
03	FRINGE BENE	FITS	35,960	39,289	27,110	25,780	25,892	1,218
	53610	TRAINING SERVICES	420	0	420	420	420	0
	54675	OFFICE SUPPLIES	1,022	1,726	1,732	1,732	1,732	0
	54680	OTHER SUPPLIES	907	200	200	200	200	0
04	OPERATIONA	L EXPENSES	2,348	1,926	2,352	2,352	2,352	0
	56180	OTHER SERVICES	0	551	1,377	1,377	1,377	0
	59015	PRINTING SERVICES	2,088	0	711	711	711	0
05	SPECIAL SERV	ICES	2,088	551	2,088	2,088	2,088	0
01558	LEAD PREVEN	TION PROGRAM	99,317	89,723	83,806	87,239	87,351	-3,545

#### APPROPRIATION SUPPLEMENT

This page left blank intentionally.

#### MISSION STATEMENT

Per the City Charter, the purpose of Human Services (formerly Human Resources Development) is "to plan and/or coordinate programs of the city pertaining to manpower development, including training, job placement and employment and job counseling; welfare; day care; drug abuse control and prevention; services to youth for the prevention of delinquency; programs for the aging; the problems of the physically handicapped; and such other programs for the development of the full potential of individuals as may be assigned to it from time to time by ordinance or executive direction."



#### Sumit Sharma Manager

#### **REVENUE SUMMARY**

Not Applicable

#### APPROPRIATION SUMMARY

Org#	<b>Object Description</b>					FY 2025	
				FY 2024	FY 2025	Mayor	FY25 Mayor
		FY 2022	FY 2023	Modified	Requested	Proposed	Prop. Vs FY24
		Actuals	Actuals	Budget	Budget	Budget	Mod. Budget
01575 HUMA	N SERVICES ADMINISTRATION	J					
01	PERSONNEL SERVICES	51,076	51,736	169,284	175,835	175,835	-6,551
02	OTHER PERSONNEL SERV	900	975	1,050	1,125	1,125	-75
03	FRINGE BENEFITS	19,941	21,788	72,112	65,586	65,940	6,172
04	OPERATIONAL EXPENSES	2,881	3,694	3,770	7,350	7,350	-3,580
		74,798	78,194	246,216	249,896	250,250	-4,034

#### PERSONNEL SUMMARY

							FY24	FY25	FY25 Mayor	FY25 Mayor
		FY24	FY25				Modified	Requested	Proposed	Prop. Vs FY24
Org Code	Title	Budget	Budget	VAC.	NEW	UNF.	Budget	Budget	Budget	Mod. Budget
	DATA COORDINATOR	1.00	1.00	0.00	0.00	0.00	51,390	56,156	56,156	-4,766
	COMMUNITY PROJECT COORDINATOR	1.00	1.00	0.00	0.00	0.00	58,204	58,198	58,198	6
	${\sf ASSISTANTSPECIALPROJECTMANAGER}^*$	0.00	1.00	0.00	1.00	0.00	0	61,481	61,481	-61,481
01575000	<b>OPERATION SPECIALIST*</b>	1.00	0.00	0.00	0.00	1.00	59,690	0	0	59,690
HUMAN S	ERVICES ADMINISTRATION	3.00	3.00	0.00	1.00	1.00	169,284	175,835	175,835	-6,551

\* The Operation Specialist position has been reclassified into the Assistant Special Project Manager in FY25. The Assistant Special Project Manager will be responsible for overseeing the Fair Rent Commission department and activities that have been newly established by the City.

# FY 2024-2025 PROPOSED GENERAL FUND BUDGETHUMAN SERVICESAPPROPRIATION SUPPLEMENT

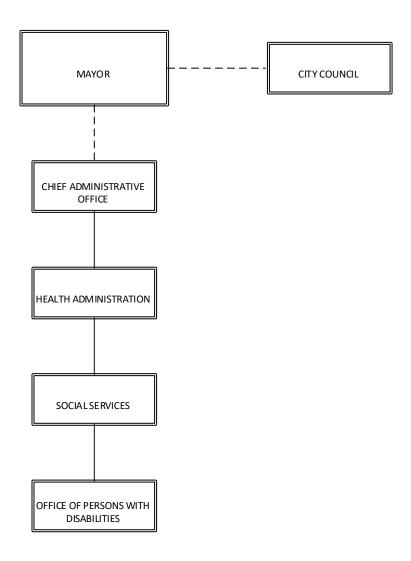
#### APPROPRIATION SUPPLEMENT

							FY 2025	
					FY 2024	FY 2025	Mayor	FY25 Mayor
			FY 2022	FY 2023	Modified	Requested	Proposed	Prop. Vs FY24
Org#	Object	# Object Description	Actuals	Actuals	Budget	Budget	Budget	Mod. Budget
01575	HUMAN SERV	ICES ADMINISTRATION						
	51000	FULL TIME EARNED PAY	51,076	51,736	169,284	175,835	175,835	-6,551
01	PERSONNEL S	ERVICES	51,076	51,736	169,284	175,835	175,835	-6,551
	51140	LONGEVITY PAY	900	975	1,050	1,125	1,125	-75
02	OTHER PERSO	NNEL SERV	900	975	1,050	1,125	1,125	-75
	52360	MEDICARE	692	726	2,265	2,510	2,510	-245
	52385	SOCIAL SECURITY	0	0	3,701	3,608	3,608	93
	52504	MERF PENSION EMPLOYER CONT	9,931	11,665	28,060	36,082	36,436	-8,376
	52917	HEALTH INSURANCE CITY SHARE	9,317	9,398	38,086	23,386	23,386	14,700
03	FRINGE BENE	FITS	19,941	21,788	72,112	65,586	65,940	6,172
	54595	MEETING/WORKSHOP/CATERING FOOD	0	500	500	1,500	1,500	-1,000
	54675	OFFICE SUPPLIES	891	917	920	2,000	2,000	-1,080
	54680	OTHER SUPPLIES	1,990	2,277	2,000	3,500	3,500	-1,500
	55155	OFFICE EQUIPMENT RENTAL/LEAS	0	0	350	350	350	0
04	OPERATIONA	L EXPENSES	2,881	3,694	3,770	7,350	7,350	-3,580
01575	HUMAN SERV	ICES ADMINISTRATION	74,798	78,194	246,216	249,896	250,250	-4,034

This page left blank intentionally.

## MISSION STATEMENT

Our mission is to provide advocacy/protective/safeguard services for persons with disabilities and their families when necessary to prevent abuse, neglect and/or exploitation. We also seek to provide community outreach and education around disability laws.



## Elizabeth Rivera-Rodriguez Manager

#### **REVENUE SUMMARY**

## Not Applicable

#### APPROPRIATION SUMMARY

Org#	<b>Object Description</b>					FY 2025	
				FY 2024	FY 2025	Mayor	FY25 Mayor
		FY 2022	FY 2023	Modified	Requested	Proposed	Prop. Vs FY24
		Actuals	Actuals	Budget	Budget	Budget	Mod. Budget
01576 PERSO	NS WITH DISABILITIES						
01	PERSONNEL SERVICES	0	34,537	48,539	48,539	48,539	0
03	FRINGE BENEFITS	44,099	48,166	57,112	10,628	10,725	46,387
04	OPERATIONAL EXPENSES	400	175	11,100	11,100	11,100	0
		44,499	82,878	116,751	70,267	70,364	46,387

#### PERSONNEL SUMMARY

							FY24	FY25	FY25 Mayor	FY25 Mayor
		FY24	FY25				Modified	Requested	Proposed	Prop. Vs FY24
Org Code	Title	Budget	Budget	VAC.	NEW	UNF.	Budget	Budget	Budget	Mod. Budget
01576000	CLERICAL ASSISTANT (40 HRS)	1.00	1.00	0.00	0.00	0.00	48,539	48,539	48,539	0
PERSONS V	VITH DISABILITIES	1.00	1.00	0.00	0.00	0.00	48,539	48,539	48,539	0

## FY 2024-2025 PROPOSED GENERAL FUND BUDGET PERSONS WITH DISABILITIES PROGRAM HIGHLIGHTS

PERSONS WITH DISABILITIES							
	ACTUAL	ACTUAL	ACTUAL	ACTUAL	6 MONTH	ESTIMATED	ESTIMATED
SERVICE INDICATORS	2019-2020	2020-2021	2021-2022	2022-2023	2023-2024	2023-2024	2024-2025
PERSONS WITH DISABILITIES							
Case Management	17	25	300	20	50	120	250
Information and referrals	200	156	350	20	60	85	300
Handicapped Parking Signs	35	62	140	20	35	45	55
Accommodation Requests	2	10	20	0	0	5	5

## FY 2024 - 2025 SHORT TERM GOALS (To be achieved within one (1) year or less):

- 1. By September 30, 2024, provide Americans with Disabilities Act (ADA) training to administrators and staff. (MG3)
- 2. By September 30, 2024, provide an ADA Notice that is placed in view of employees, published biannually in the newspaper, and advertised on local radio. (MG3)
- 3. By June 30, 2025, establish a grievance procedure in accordance with the Americans with Disabilities Act (ADA).
- 4. By June 30, 2025, secure interpreter contracts. (MG1)

#### FY 2024 - 2025 MEDIUM-TERM GOALS (To be achieved within 1-5 years):

- 1. By September 30, 2025, secure grants to support division objectives. (MG3)
- 2. By September 30, 2025, conduct the self-evaluation required by ADA. (MG3)
- 3. By June 30, 2027, coordinate with Public Facilities to remove existing barriers and establish accessibility for individuals with disabilities throughout the City of Bridgeport. (MG3)
- 4. By June 30, 2026, coordinate with the Police Department to discuss barriers or concerns when addressing individuals with disabilities within the community in an effort to expand on existing community efforts. (MG3)

## FY 2024 - 2025 LONG-TERM GOALS (To be achieved in greater than 5 years):

- 1. By June 30, 2026, establish a plan for the Commission for Persons with Disabilities to meet with the Director of Health or his/her designee quarterly to discuss plans to address community concerns. (MG3)
- 2. By September 30, 2026, ensure that the Commission for People with Disabilities is fully prepared to advise the Mayor on issues concerning individuals with disabilities, recommendation for creating an accessible environment. (MG3)
- 3. By September 30, 2026, establish policy/procedure regarding badges for City Commission members. (MG3)
- 4. By September 30, 2026, Commission for Persons with Disabilities to have two (2) annual community initiatives to allow for active engagement in the community as well as create community awareness. (MG3)
- 5. By June 30, 2029, ensure that the City of Bridgeport in its entirety is following Title II of the Americans with Disabilities Act (ADA) and other related statutes that afford protection to individuals with disabilities. (MG3)
- 6. By June 30, 2029, conduct the Transition Plan required by the Americans with Disabilities Act. (ADA) (MG3)

## FY 2024-2025 PROPOSED GENERAL FUND BUDGET PERSONS WITH DISABILITIES PROGRAM HIGHLIGHTS

### FY 2023 – 2024 GOALS STATUS UPDATE:

- 1. By September 30, 2023, provide ADA training to administrators and staff. *Ongoing.*
- 2. By June 30, 2024, secure interpreter contracts. *Ongoing.*
- 3. By September 30, 2024, secure grants to support division objectives. Ongoing.

### FY 2023 - 2024 ADDITIONAL TARGETED ACCOMPLISHMENTS:

- 1. Additional targeted goals are not reflected due to the changes in structure and placement under the Social Services Department. The division has gone without direct service.
- 2. Two social workers are being trained by March 30, 2024 in best practices for the deliverance of American Disabilities ACT (ADA) services.

Goals	Original target percentage (%) of goals to be completed July - June (2023-	Actual or Estimated percentage (%) of goals achieved July-	Reason for shortfall/success.
	2024).	June (2023-	
FY 2023-2024 Short-Term (ST)		2024).	
Goals (Less than 1 year).			
ST#1	100%	50%	Ongoing.
ST#2	100%	50%	Ongoing.
ST#3	100%	50%	Ongoing.
ST#4	100%	50%	Ongoing.
FY 2023-2024 Medium-Term			
(MT) Goals (1-5 Years).			
MT#1	100%	0%	Incomplete due to staffing change.
MT#2	100%	0%	Incomplete due to staffing change.
MT#3	100%	0%	Incomplete due to staffing change.
MT#4	100%	0%	Incomplete due to staffing change.
FY 2023-2024 Long-Term (LT)			
Goals (Greater than 5 years).			
LT#1	100%	50%	Ongoing.
LT#2	100%	100%	Goal met.
LT#3	100%	0%	Ongoing.
LT#4	100%	50%	Ongoing.
LT#5	100%	10%	Ongoing.
LT #6	100%	50%	Ongoing.

## FY 2024-2025 PROPOSED GENERAL FUND BUDGET PERSONS WITH DISABILITIES APPROPRIATION SUPPLEMENT

#### APPROPRIATION SUPPLEMENT

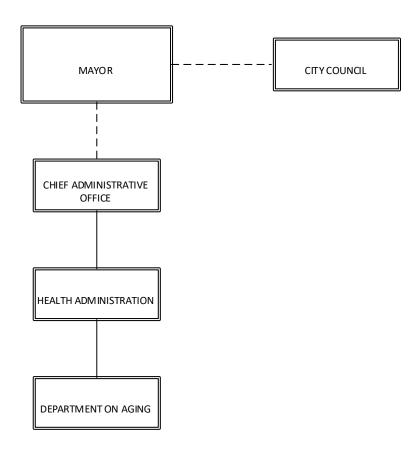
							FY 2025	
					FY 2024	FY 2025	Mayor	FY25 Mayor
			FY 2022	FY 2023	Modified	Requested	Proposed	Prop. Vs FY24
Org#	Object#	# Object Description	Actuals	Actuals	Budget	Budget	Budget	Mod. Budget
01576	PERSONS WIT	'H DISABILITIES						
	51000	FULL TIME EARNED PAY	0	34,537	48,539	48,539	48,539	0
01	PERSONNEL S	ERVICES	0	34,537	48,539	48,539	48,539	0
	52360	MEDICARE	0	501	704	704	704	0
	52385	SOCIAL SECURITY	0	1,563	0	0	0	0
	52504	MERF PENSION EMPLOYER CONT	0	2,003	12,309	9,897	9,994	2,315
	52917	HEALTH INSURANCE CITY SHARE	44,099	44,099	44,099	27	27	44,072
03	FRINGE BENE	FITS	44,099	48,166	57,112	10,628	10,725	46,387
	53605	MEMBERSHIP/REGISTRATION FEES	400	0	500	500	500	0
	53610	TRAINING SERVICES	0	0	2,500	2,500	2,500	0
	53705	ADVERTISING SERVICES	0	0	1,000	1,000	1,000	0
	54675	OFFICE SUPPLIES	0	0	1,500	1,500	1,500	0
	54680	OTHER SUPPLIES	0	0	1,000	1,000	1,000	0
	54705	SUBSCRIPTIONS	0	0	300	300	300	0
	54725	POSTAGE	0	0	800	800	800	0
	54730	PRINTING SUPPLIES	0	175	1,000	1,000	1,000	0
	55155	OFFICE EQUIPMENT RENTAL/LEAS	0	0	2,500	2,500	2,500	0
04	OPERATIONA	L EXPENSES	400	175	11,100	11,100	11,100	0
01576	PERSONS WIT	TH DISABILITIES	44,499	82,878	116,751	70,267	70,364	46,387

This page left blank intentionally.

## HEALTH DIVISIONS DEPARTMENT ON AGING PROGRAM

### MISSION STATEMENT

To ensure that all Bridgeport Seniors will be able to reach their full potential by providing opportunities for socialization, elderly education, information and referrals and other supportive services. To increase awareness of nutrition, health and wellness, transportation, fitness, preparedness, social services, recreation, and leisure activities that promote an appropriate level of independence.



## Marie Heller

Manager

#### REVENUE SUMMARY

Not Applicable

#### APPROPRIATION SUMMARY

Org#	<b>Object Description</b>					FY 2025	
				FY 2024	FY 2025	Mayor	FY25 Mayor
		FY 2022	FY 2023	Modified	Requested	Proposed	Prop. Vs FY24
		Actuals	Actuals	Budget	Budget	Budget	Mod. Budget
01577 DEPAR	TMENT ON AGING						
01	PERSONNEL SERVICES	431,327	403,317	475,346	572,855	524,336	-48,990
02	OTHER PERSONNEL SERV	10,719	7,872	8,400	6,675	6,675	1,725
03	FRINGE BENEFITS	191,042	192,580	183,083	192,628	189,593	-6,510
04	OPERATIONAL EXPENSES	3,241	3,579	9,700	9,900	9,900	-200
05	SPECIAL SERVICES	0	2,800	10,100	10,100	10,100	0
06	OTHER FINANCING USES	0	0	1,000	1,000	1,000	0
		636,330	610,148	687,629	793,158	741,604	-53,975

PERSONNEL SUMMARY

							FY24	FY25	FY25 Mayor	FY25 Mayor
		FY24	FY25				Modified	Requested	Proposed	Prop. Vs FY24
Org Code	Title	Budget	Budget	VAC.	NEW	UNF.	Budget	Budget	Budget	Mod. Budget
	CLERICAL ASSISTANT (PART-TIME)	1.00	1.00	0.00	0.00	0.00	42,664	47,944	47,944	-5,280
	SECRETARIAL ASSISTANT	1.00	1.00	1.00	0.00	0.00	41,065	44,873	44,873	-3,808
	RECEPTIONIST	0.00	0.00	0.00	0.00	0.00	0	48,519	0	0
	SENIOR AIDE (PART-TIME)	0.50	0.50	0.00	0.00	0.00	24,700	24,700	24,700	0
	CUSTODIAN'S HELPER (PART-TIME)	0.50	0.50	0.50	0.00	0.00	20,000	20,000	20,000	0
	CUSTODIAN I	1.00	1.00	0.00	0.00	0.00	42,471	46,409	46,409	-3,938
	SENIOR CENTER COORDINATOR	2.00	2.00	0.00	0.00	0.00	108,072	118,094	118,094	-10,022
	PROJECT DIRECTOR (PART-TIME)	0.50	0.50	0.00	0.00	0.00	34,580	34,580	34,580	0
	SENIOR BUS DRIVER	1.00	1.50	0.00	0.50	0.00	40,923	56,425	56,425	-15,502
	SECRETARIAL ASSISTANT	1.00	1.00	0.00	0.00	0.00	47,799	52,231	52,231	-4,432
01577000	OPERATION SPECIALIST	1.00	1.00	0.00	0.00	0.00	64,790	70,798	70,798	-6,008
DEPARTM	ENT ON AGING	9.50	10.00	1.50	0.50	0.00	467,064	564,573	516,054	-48,990

## FY 2024-2025 PROPOSED GENERAL FUND BUDGET DEPARTMENT ON AGING PROGRAM HIGHLIGHTS

	ACTUAL	ACTUAL	ACTUAL	ACTUAL	6 MONTH	ESTIMATED	ESTIMATED
SERVICE INDICATORS	2019-2020	2020-2021	2021-2022	2022-2023	2023-2024	2023-2024	2024-2025
DEPARTMENT ON AGING							
Volunteer Placements	3	8	4	5	3	3	5
Meals Provided	11,211	804	2,094	14,370	7,110	14,220	14,515
*Health Services-approx. units incl. Outreach (1)	544	10,400	3,940	1,643	1,187	2,374	2,400
Transportation Provided (2)	11,200	-	5,620	14,940	8,060	16,120	16,200
Recreation unduplicated (3)	5,207	1,350	1,342	1,462	1,537	3,074	3,500
Social Services and Referrals	7,079	2,685	2,370	3,650	2,050	4,100	4,050
Senior Activity Excursions & luncheons: Units	452	520	378	402	265	420	450
Total Seniors Served FY	5,346	4,256	2,256	3,576	1,916	3,892	4,500

(1) Count includes number of participants including duplicates

(2) To and From the Senior Centers

(3) Activities include Tai Chi, Line Dancing, exercise Crochet, Field Trip, etc

FY 2024 - 2025 SHORT TERM GOALS (To be achieved within one (1) year or less):

- 1. Bring in Matter of Balance class which is an eight-week program to enhance fall prevention among our older population. This program is an award-winning program that is designed to reduce the fear of falling, increase confidence and improves seniors' activity levels.
- 2. Collaborating with the Health Department to provide health educational sessions to seniors.

## FY 2024 - 2025 MEDIUM-TERM GOALS (To be achieved within 1-5 years):

- 1. Restructure Renter's Rebate program for the purpose of expanding and reaching seniors and disabled individuals who are unaware of the program.
- 2. To use the money we are receiving from American Rescue Plan Act to refurnish the centers with new chairs, tables and lockers.

## FY 2024 - 2025 LONG-TERM GOALS (To be achieved in greater than 5 years):

- 1. Parking for seniors who drive is still a huge issue. Our goal is to find a solution to this problem.
- 2. To improve senior citizens' quality of life by continuing to increase recreational opportunities that will help enhance memory, cognitive ability concentration and overall mental and physical wellness.

## FY 2023 – 2024 GOALS STATUS UPDATE:

- 1. Memory workshop that will challenge the seniors' mind, teach them the importance of diet and nutrition, find meaningful engagement in the aging process, importance of sleep and lessons on living longer. Held a seminar on "Healthy Brain Series" that was provided by Hartford HealthCare/Center for Healthy Aging. This was a five-week session with different topics regarding how to keep your brain healthy.
- The Department on Aging in collaboration with Cardinal Shehan Center will hold a senior cooking class once a week to teach the importance of healthy cooking. Seniors attended classes at Cardinal Shehan Center for 3 months, twice a week, to learn the importance of cooking healthy as a senior.
- 3. Bring in a dietitian on a quarterly basis to teach the seniors healthy eating. *CW Resources, our Café Managers, bring in a Nutritionist on a quarterly basis that teaches seniors what foods to avoid and those they should eat based on their dietary restrictions.*

### FY 2024-2025 PROPOSED GENERAL FUND BUDGET DEPARTMENT ON AGING PROGRAM HIGHLIGHTS

#### FY 2023 – 2024 ADDITIONAL TARGETED ACCOMPLISHMENTS:

- 1. We were able to provide new cell phones and tablets to our seniors through Affordable Connectivity.
- 2. Collaborated with Fones Dental Clinic to provide dental screenings for the seniors. They also check blood pressure and glucose.
- 3. Hired a new Community Project Coordinator to assess the community needs.

Goals	Original target percentage (%) of goals to be completed July - June (2023-2024).	Actual or Estimated percentage (%) of goals achieved July- June (2023-2024).	Reason for shortfall/success.
FY 2023-2024 Short-Term (ST)			
Goals (Less than 1 year).			
ST#1	100%	100%	
ST#2	100%	100%	
FY 2023-2024 Medium-Term (MT) Goals (1-5 Years).			
MT#1	100%	100%	
MT#2	100%	100%	
FY 2023-2024 Long-Term (LT)			
Goals (Greater than 5 years).			
LT#1	50%	50%	This is an ongoing goal.
LT#2	50%	50%	This is an ongoing goal.

## FY 2024-2025 PROPOSED GENERAL FUND BUDGETDEPARTMENT ON AGINGAPPROPRIATION SUPPLEMENT

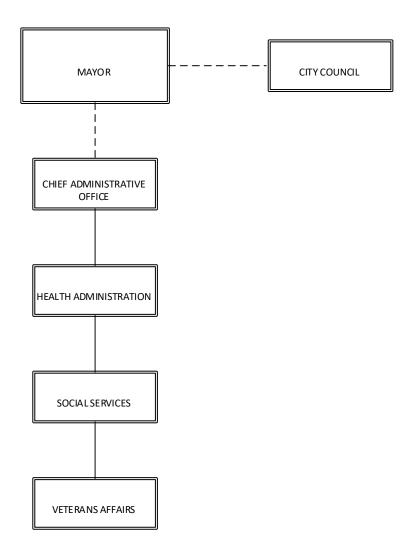
#### APPROPRIATION SUPPLEMENT

					FY 2024	FY 2025	Mayor	FY25 Mayor
			FY 2022	FY 2023	Modified	Requested	Proposed	Prop. Vs FY24
Org#	Object#	Object Description	Actuals	Actuals	Budget	Budget	Budget	Mod. Budget
01577	DEPARTMENT	ON AGING						
	51000	FULL TIME EARNED PAY	431,327	403,317	467,064	564,573	516,054	-48,990
	51099	CONTRACTED SALARIES	0	0	1,002	1,002	1,002	0
	51100	PT TEMP/SEASONAL EARNED PA	0	0	7,280	7,280	7,280	0
01	PERSONNEL S	ERVICES	431,327	403,317	475,346	572,855	524,336	-48,990
	51140	LONGEVITY PAY	7,800	6,675	8,400	6,675	6,675	1,725
	51156	UNUSED VACATION TIME PAYOU	2,919	1,197	0	0	0	0
02	OTHER PERSO	NNEL SERV	10,719	7,872	8,400	6,675	6,675	1,725
	52360	MEDICARE	5,089	4,777	4,987	6,935	6,231	-1,244
	52385	SOCIAL SECURITY	3,450	4,029	3,777	7,746	4,738	-961
	52504	MERF PENSION EMPLOYER CONT	61,478	63,258	68,504	69,140	69,817	-1,313
	52917	HEALTH INSURANCE CITY SHARE	121,025	120,515	105,814	108,807	108,807	-2,993
03	FRINGE BENER	FITS	191,042	192,580	183,083	192,628	189,593	-6,510
	53725	TELEVISION SERVICES	0	0	3,700	3,700	3,700	0
	53905	EMP TUITION AND/OR TRAVEL REIM	50	0	0	0	0	0
	54595	MEETING/WORKSHOP/CATERING FOOD	0	0	2,000	2,000	2,000	0
	54675	OFFICE SUPPLIES	2,222	2,756	2,800	3,000	3,000	-200
	55010	ARTS & CRAFT EQUIPMENT	969	823	1,200	1,200	1,200	0
04	OPERATIONA	L EXPENSES	3,241	3,579	9,700	9,900	9,900	-200
	56170	OTHER MAINTENANCE & REPAIR S	0	0	100	100	100	0
	56180	OTHER SERVICES	0	2,800	10,000	10,000	10,000	0
05	SPECIAL SERV	ICES	0	2,800	10,100	10,100	10,100	0
	59500	SUPPORTIVE CONTRIBUTIONS	0	0	1,000	1,000	1,000	0
06	OTHER FINAN	CING USES	0	0	1,000	1,000	1,000	0
01577	DEPARTMENT	ON AGING	636,330	610,148	687,629	793,158	741,604	-53,975

This page left blank intentionally.

## MISSION STATEMENT

To ensure the provision and coordination of human services for the City's Armed Forces Veterans. Assist, educate, and advocate for Bridgeport Veterans and families with benefits, programs and all information to which they are entitled on a City, State and Federal level.



### Cindy D. Anderson Manager

#### **REVENUE SUMMARY**

Not Applicable

#### APPROPRIATION SUMMARY

Org#	<b>Object Description</b>					FY 2025			
				FY 2024	FY 2025	Mayor	FY25 Mayor		
		FY 2022	FY 2023	Modified	Requested	Proposed	Prop. Vs FY24		
		Actuals	Actuals	Budget	Budget	Budget	Mod. Budget		
01578 VETERANS' AFFAIRS									
01	PERSONNEL SERVICES	97,059	74,519	112,108	115,703	115,703	-3,595		
02	2 OTHER PERSONNEL SERV	1,275	1,350	1,425	1,500	1,500	-75		
03	3 FRINGE BENEFITS	65,468	62,178	62,905	58,487	77,808	-14,903		
04	OPERATIONAL EXPENSES	8,796	9,140	18,482	19,982	19,982	-1,500		
05	5 SPECIAL SERVICES	0	0	729	729	729	0		
		172,598	147,188	195,649	196,401	215,722	-20,073		

#### PERSONNEL SUMMARY

							FY24	FY25	FY25 Mayor	FY25 Mayor
		FY24	FY25				Modified	Requested	Proposed	Prop. Vs FY24
Org Code	Title	Budget	Budget	VAC.	NEW	UNF.	Budget	Budget	Budget	Mod. Budget
	DIRECTOR OF VETERANS AFFAIRS*	0.00	1.00	1.00	1.00	0.00	0	0	73,343	-73,343
	SPECIAL PROJECT COORDINATOR*	1.00	0.00	0.00	0.00	1.00	73,343	73,343	0	73,343
01578000	TRANSPORTATION COORDINATOR(35 HRS)	1.00	1.00	0.00	0.00	0.00	38,765	42,360	42,360	-3,595
VETERANS AFFAIRS		2.00	2.00	1.00	1.00	1.00	112,108	115,703	115,703	-3,595

\* The Special Project Coordinator position has been reclassified into the Director of Veterans Affairs position after the City and LIUNA union modified the job responsibilities and duties.

DDOOD AN A LITOLITI LOTITO

VETERANS AFFAIRS PROGRAM HIGHLIGHTS									
	ACTUAL	ACTUAL	ACTUAL	ACTUAL	6 MONTH	ESTIMATED	ESTIMATED		
SERVICE INDICATORS	2019-2020	2020-2021	2021-2022	2022-2023	2023-2024	2023-2024	2024-2025		
VETERANS AFFAIRS									
Veterans Assisted (1)	547	475	350	375	228	456	500		
New Programs Implemented	7	4	5	5	3	6	6		
Transportation Provided (2)	4,010	2,990	2,000	2,025	1,532	3,064	3,500		
Veterans Activities (3)	3305	1682	1500	1,252	692	1385	1400		
Case Mangement	495	153	180	193	203	406	425		
Specal Events	313	25	15	20	19	38	43		
Stand Down	73	129	100	200	66	132	145		
Sold Sailor Marine Fund	105	129	150	113	87	175	180		
State Veterans Service Office	14	16	10	32	33	65	75		
Food Pantry	495	195	200	278	239	478	480		
DD214		7		14	14	28	35		

(1) Veterans assisted are unduplicated

(2) Transportation provided numbers are units of service, and this is duplicated

(3) Number of Veterans participating in Veterans activities

### FY 2024 - 2025 SHORT TERM GOALS (To be achieved within one (1) year or less):

- 1. Continue to make wellness calls assuring we're staying connected to the Veterans, at the same time continuing to educate and answer questions related to COVID-19. (MG3)
- 2. Continue to provide Quarterly Health and Wellness Workshops. (MG3)
- 3. Increase number of younger Veterans and female Veterans' participation. (MG3)
- 4. Acknowledge Veterans' birthdays by celebrating with a cake once a month.

## FY 2024 - 2025 MEDIUM-TERM GOALS (To be achieved within 1-5 years):

- 1. Become a member of a CT Food Bank/Share and/or a reputable food bank. (MG3)
- 2. Establish annual military ceremonies commemorating Memorial and Veterans' Day.
- 3. Provide shuttle transportation to Veterans for Take a Vet Fishing on specified Saturdays and holiday events. (MG3)
- 4. Provide Quarterly Technology Training for Veterans so they're not left behind as the world turns to digitization. (MG3)
- 5. Educate Veterans on the importance of recycling, reusing and implement a green initiative program eliminating plastic bags and recycling plastics. It will help towards harnessing solar energy for sustainable solutions for our city. (MG3, MG6)

## FY 2024 - 2025 LONG-TERM GOALS (To be achieved in greater than 5 years):

- 1. Reinforce the Military's 5 Pillars of Health: Physical, Emotional, Social, Spiritual, Family. (MG3)
- 2. Schedule recreational outings within the Connecticut/Tri-State areas. (MG3)
- 3. Reinstate a one-stop shop featuring City, State and Federal personnel for the City of Bridgeport Veterans to access the services they need, to include certified VA counseling. (MG3)

## FY 2023 – 2024 GOALS STATUS UPDATE:

1. The Veterans were extremely pleased to have Dental Care provided by dentists in a Dental Office, and not by practicing students. They said they felt respected, and the care was done in private, not out in the open. They were offered a choice between a cleaning, filing or extraction.

#### **VETERANS AFFAIRS**

- 2. Veterans and their families expressed gratitude as they received free backpacks filled with school supplies.
- 3. Veterans enjoyed the Holiday festivities as they received a scrumptious Holiday luncheon with all the trimmings, along with toys and gift cards from Operation Home Front.
- 4. Continued collaboration with Supportive Services for Veteran Families (SSVF) and 211, engaging Veterans who are at risk of homelessness, or housed in substandard housing and/or conditions.

## FY 2023 - 2024 ADDITIONAL TARGETED ACCOMPLISHMENTS:

- 1. Veterans and their family members beamed with self-confidence, as they were transformed receiving free haircuts, while chatting it up, listening to music and sharing lunch together. Conducted four (4) outreach programs to bring awareness to the services we offer Veterans and Family Members and also educated employers at the Connecticut Department of Corrections, Bridgeport Correctional Center; Greater Bridgeport Area Prevention Program, Inc. (GBAPP); The Greater Bridgeport Opportunities Industrialization Center (BPT. OIC); and the Veterans Affairs Supportive Housing (VASH) at the West Haven, VA.
- 2. Hosted six (6) workshops addressing quality of life issues that the Veterans expressed concern about or interest in.
- 3. Even though we're no longer with the CT Food Bank/Share, we still managed to provide exceptional quality of 478 bagged groceries to Veterans and their family members, with the help of Veteran organizations to include the Annual Columbus Day Festival and Parade featuring the Marine Band at the Klein Memorial, several community-based businesses and food drives.
- 4. Completed Basic CPR Training and held a Basic CPR Q&A for Veterans.

Goals	Original target percentage (%) of goals to be completed July - June (2023- 2024).	Actual or Estimated percentage (%) of goals achieved July-June (2023- 2024).	Reason for shortfall/success.
<u>FY 2023-2024 Short-Term (ST)</u>			
Goals (Less than 1 year).			
ST#1	100%	100%	Goal met.
ST#2	100%	100%	Goal met.
ST#3	100%	50%	Ongoing.
FY 2023-2024 Medium-Term			
(MT) Goals (1-5 Years).			
MT#1	100%	50%	Ongoing.
MT#2	100%	100%	Goal met.
MT#3	100%	75%	Ongoing.
FY 2023-2024 Long-Term (LT)			
Goals (Greater than 5 years).			
LT#1	100%	50%	Ongoing.
LT#2	100%	50%	Ongoing.
LT#3	100%	50%	Ongoing.
LT#4	100%	50%	Ongoing.







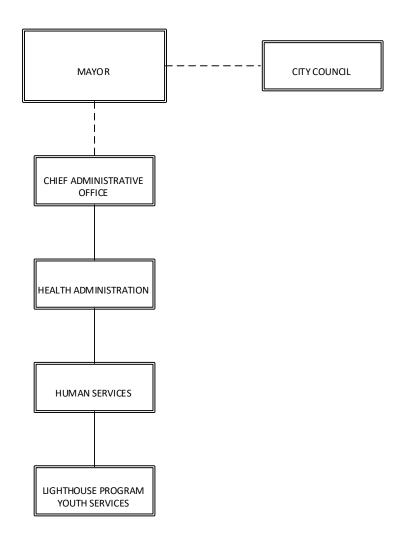
# FY 2024-2025 PROPOSED GENERAL FUND BUDGETVETERANS AFFAIRSAPPROPRIATION SUPPLEMENT

## APPROPRIATION SUPPLEMENT

						FY 2025			
					FY 2024	FY 2025	Mayor	FY25 Mayor	
			FY 2022	FY 2023	Modified	Requested	Proposed	Prop. Vs FY24	
Org#	Object	# Object Description	Actuals	Actuals	Budget	Budget	Budget	Mod. Budget	
01578	VETERANS' A	FFAIRS							
	51000	FULL TIME EARNED PAY	97,059	74,519	112,108	115,703	115,703	-3,595	
01	PERSONNEL S	ERVICES	97,059	74,519	112,108	115,703	115,703	-3,595	
	51140	LONGEVITY PAY	1,275	1,350	1,425	1,500	1,500	-75	
02	OTHER PERSO	NNEL SERV	1,275	1,350	1,425	1,500	1,500	-75	
	52360	MEDICARE	1,159	876	1,515	1,566	1,403	112	
	52385	SOCIAL SECURITY	714	206	4,547	4,547	3,850	697	
	52504	MERF PENSION EMPLOYER CONT	16,588	14,566	28,792	23,896	9,031	19,761	
	52917	HEALTH INSURANCE CITY SHARE	47,007	46,530	28,051	28,478	63,524	-35,473	
03	FRINGE BENE	FITS	65,468	62,178	62,905	58,487	77,808	-14,903	
	54595	MEETING/WORKSHOP/CATERING FOOD	0	0	1,000	2,000	2,000	-1,000	
	54615	GASOLINE	0	0	4,000	4,000	4,000	0	
	54650	LANDSCAPING SUPPLIES	322	848	875	875	875	0	
	54675	OFFICE SUPPLIES	874	1,491	1,500	2,000	2,000	-500	
	54680	OTHER SUPPLIES	6,601	6,801	6,802	6,802	6,802	0	
	54745	UNIFORMS	999	0	1,155	1,155	1,155	0	
	55155	OFFICE EQUIPMENT RENTAL/LEAS	0	0	3,150	3,150	3,150	0	
04	OPERATIONA	L EXPENSES	8,796	9,140	18,482	19,982	19,982	-1,500	
	56170	OTHER MAINTENANCE & REPAIR S	0	0	729	729	729	0	
05	SPECIAL SERV	ICES	0	0	729	729	729	0	
01578	VETERANS' A	FFAIRS	172,598	147,188	195,649	196,401	215,722	-20,073	

## MISSION STATEMENT

To provide a safe environment that complements school day learning and fosters intellectual, artistic, cultural, physical, social and emotional development of children by partnering with and supporting the efforts of family, school and community. Children, youth, and adults will be provided opportunities to become independent lifetime learners as well as innovative, creative and productive citizens.



## Regina Vermont Manager

#### **REVENUE SUMMARY**

## Not Applicable

#### APPROPRIATION SUMMARY

Org#	<b>Object Description</b>					FY 2025	
				FY 2024	FY 2025	Mayor	FY25 Mayor
		FY 2022	FY 2023	Modified	Requested	Proposed	Prop. Vs FY24
		Actuals	Actuals	Budget	Budget	Budget	Mod. Budget
01579 LIGHT	HOUSE/YOUTH SERVICES						
01	PERSONNEL SERVICES	250,981	317,459	332,152	482,504	336,504	-4,352
02	OTHER PERSONNEL SERV	19,281	8,612	5,550	5,475	5,475	75
03	FRINGE BENEFITS	115,184	146,238	141,027	164,570	124,285	16,742
04	OPERATIONAL EXPENSES	7,611	8,088	10,831	10,831	10,831	0
05	SPECIAL SERVICES	1,480,570	1,377,072	1,379,000	1,379,000	1,379,000	0
		1,873,627	1,857,469	1,868,560	2,042,380	1,856,095	12,465

#### PERSONNEL SUMMARY

							FY24	FY25	FY25 Mayor	FY25 Mayor
		FY24	FY25				Modified	Requested	Proposed	Prop. Vs FY24
Org Code	Title	Budget	Budget	VAC.	NEW	UNF.	Budget	Budget	Budget	Mod. Budget
	DIRECTOR LIGHTHOUSE PROGRAM	1.00	1.00	0.00	0.00	0.00	119,878	108,864	108,864	11,014
	SPECIAL PROJECT COORDINATOR	0.00	0.00	0.00	0.00	0.00	0	85,000	0	0
	ASSISTANT SPECIAL PROJECT MNGR	1.00	1.00	0.00	0.00	0.00	59,756	119,967	58,967	789
	<b>PROGRAM SITE MONITOR*</b>	0.00	1.00	0.00	1.00	0.00	0	54,369	54,369	-54,369
	ADMINISTRATIVE ASSISTANT	1.00	1.00	0.00	0.00	0.00	56,983	65,049	65,049	-8,066
	YOUTH PROGRAM MANAGER	1.00	1.00	0.00	0.00	0.00	31,348	34,255	34,255	-2,908
01579000	PROGRAM SITE MONITOR*	1.00	0.00	0.00	0.00	1.00	49,188	0	0	49,188
LIGHT HOU	JSE YOUTH SERVICES	5.00	5.00	0.00	1.00	1.00	317,152	467,504	321,504	-4,352

\*The Program Site Monitor position was moved from a non-union position into a union position with salary adjustment because the duties the employee is fulfilling are union position duties.

#### FY 2024-2025 PROPOSED GENERAL FUND BUDGET LIGHTHOUSE/YOUTH SERVICES PROGRAM HIGHLIGHTS

,								
	ACTUAL	ACTUAL	ACTUAL	ACTUAL	6 MONTH	ESTIMATED	ESTIMATED	
SERVICE INDICATORS	2019-2020	2020-2021	2021-2022	2022-2023	2023-2024	2023-2024	2024-2025	
LIGHTHOUSE PROGRAM								
After-School Program Participants	2,350	1,374	2,248	2,094	2,054	2,075	2,300	
Summer Program Participants	2,453	300	1,768	1,833	1,866	1,900	2,000	
Volunteers	300	13	31	13	25	30	75	
Summer Youth Employment Participants	113	100	163	227	240	250	275	
Parental Involvement	1,895	1,712	2,890	2,500	1331	1,500	1,800	
Outreach Efforts Conducted	15	9	78*	24	30	100	200	

\*Focus was and is on increased community outreach not only for enrollment but for staff and volunteers. Many seasoned staff chose not to return after COVID

### FY 2024 - 2025 SHORT TERM GOALS (To be achieved within one (1) year or less):

- 1. By June 30, 2025, develop a strategic plan for Lighthouse. (MG3)
- 2. By December 31, 2024 the Youth Services Department will broaden its community footprint by 25% outside of afterschool through youth summits, forums and events that support and educate students and parents beyond afterschool programming. (MG3)
- 3. By September 2024 the Youth Services Department will routinely capitalize on interdepartmental resources to strengthen its connection within the cohort of the Department of Health\ Social Services. Examples: Fielding workshop facilitators, screenings, referrals. (MG3)
- 4. As an effort to enhance the Director's ability to engage youth, family, community members, partners, and stakeholders as well as maximize the potential of program standards and departmental operations, Youth Services aims to hire a Deputy Director of Youth Services (or Grants Manager) to focus on fiduciary management & grants management. In the event of absence, the Deputy Director will perform the duties of the Director. (MG3)

## FY 2024 – 2025 MEDIUM-TERM GOALS (To be achieved within 1-5 years):

- 1. By September 25, 2025, the Youth Services Department aims to add a parent educator that will focus on assisting parents in setting goals and education development for their children as well serve as a direct liaison to community resources. Rationale: Engaging and supporting parents contribute to positive youth development.
- 2. By September 25, 2025 the Department of Youth Services will incorporate early youth ages 0-4 as an area of focus by having its parent educator trained in the evidenced-based program Parents as *Teachers.* "To promote the optimal early development, learning and health of children by supporting and engaging their parents and caregivers. This program will serve as an early measure to support our youth from cradle to college. Parents as Teachers Affiliates are organizations whose home visiting program is designed to implement the Parents as Teachers model. The Parents as Teachers evidence-based home visiting model is backed by nearly 40 years of independent research with proven outcomes on: 1.) Increasing parent knowledge of early childhood development and improving parent practices. 2.) Providing early detection of developmental delays and health issues 3.) Preventing child abuse and neglect 4.) Increasing children's school readiness and success 5.) Improving maternal and child health."

#### FY 2024 - 2025 LONG-TERM GOALS (To be achieved in greater than 5 years):

- 1. By June 30, 2027, incorporate the vision of true community learning centers into 100% of existing Lighthouse sites by expansion of services to include additional community partnerships that can better meet the needs of students and their families. (MG3)
- 2. By June 30, 2028, work with a select area provider to better align the work of the Juvenile Review Board with the Youth Service Bureau. Doing so will strengthen the work of the YSB and therefore better serve youth and their families at one time. (MG3)

#### FY 2023 – 2024 GOALS STATUS UPDATE:

- 1. By December 1, 2023, work with Lighthouse agency providers to ensure proper training and full staffing for all sites in which they manage. (MG3) *While consistent staffing remains a challenge at a number of schools, we are currently fully staffed. All new coordinators receive a flash drive and on-site training from their providers when they begin and all staff have the opportunity to participate in approximately 12-18 trainings offered by our office throughout the course of the year.*
- By March 1, 2024, complete reviews of parent fee collection paperwork at all sites. (MG3) Lighthouse contracts require agency review of parent fee collection on a regular basis. Lighthouse will spot check over the course of the next few months to ensure all processes for fee collection are consistent with accounting expectations.
- 3. By June 30, 2024, develop a Lighthouse reference manual for tasks associated with applying for grants and contracts including signature process, procurement, account set up and draw down. (MG3) *This goal is currently being worked on and should be completed by the due date.*
- 4. By June 30, 2024, work with internal auditing and finance to move parent payment collection from manual to electronic. (MG3) *Lighthouse is in the "gathering information" phase of this goal and will set up a meeting with the Finance Department once a decision on which product(s) might work best for our fee collection.*
- 5. By June 30, 2025, develop a strategic plan for Lighthouse. (MG3) *We are currently putting a list of individuals and organizations together as part of a strategic planning team.*
- 6. By June 30, 2027, incorporate the vision of true community learning centers into 100% of existing Lighthouse sites by expansion of services to include additional community partnerships that can better meet the needs of students and their families. (MG3) *In order to accomplish this goal, serious consideration needs to be given to the request for a Deputy Director whose sole responsibility is program development.*
- 7. By June 30, 2028, work with a select area provider to better align the work of the Juvenile Review Board with the Youth Service Bureau. Doing so will strengthen the work of the YSB and therefore better serve youth and their families at one time. (MG3) *While this goal is being worked on, a consistent standard operating procedure around meeting the needs of JRB and YSB referred individuals needs to be developed and agreed to by all parties.*

## FY 2023 - 2024 ADDITIONAL TARGETED ACCOMPLISHMENTS:

- 1. Recipient of three state afterschool grants totaling over \$480,000.
- 2. Transitioning from one Director to the next.
- 3. Expansion of Community Outreach Activities to enhance program services.
- 4. Sustained year-round employment opportunities for young people.

# FY 2024-2025 PROPOSED GENERAL FUND BUDGET LIGHTHOUSE/YOUTH SERVICES PROGRAM HIGHLIGHTS

Goals	Original target	Actual or	Reason for shortfall/success.
Goals	percentage	Estimated	Reason for shortran/success.
	(%) of goals to	percentage	
	be completed	(%) of goals	
	July - June	achieved	
	(2022-2023).	July-June	
	(2022-2023).	(2022-2023).	
FY 2022-2023 Short-Term (ST)		(2022-2023).	
Goals (Less than 1 year).			
ST#1	100%	100%	Currently fully staffed and offering a wide array
	100/0	10070	of professional development opportunities for staff participation.
ST#2	100%	60%	Still need to come up with a process for holding contractors responsible and currently working on spot checks to complete by deadline. It is likely this goal may need to be moved to June 30, 2024.
ST#3	100%	50%	This goal was initiated by the former Director who started a reference manual. Remaining topics include account set up and draw down. This goal should be completed by the deadline.
FY 2022-2023 Medium-Term			
(MT) Goals (1-5 Years).			
MT#1	100%	50%	This goal has proved challenging in the past due to back-end issues. We are currently collecting data on various fee collection software and should be in a position to meet with Finance over the next several months.
MT#2	50%	10%	While this goal is over 18 months away, we have begun the process of looking at potential strategic planning committee members. A timeline of activities is being developed.
FY 2023-2024 Long-Term (LT) Goals (Greater than 5 years)			
LT#1	25%	10%	Through current outreach efforts, we are starting to enhance services at afterschool locations. A dedicated program person is essential to ensure this goal can be achieved. Once this individual is in place, it will take time to foster relationships with afterschool staff and community agencies to ensure services offered meet the needs of our students and their families.
LT#2	10%	10%	Youth Services and the JRB have already begun to collaborate on family intakes. We are hoping to develop standard operating procedures on how these referrals and intakes happen.

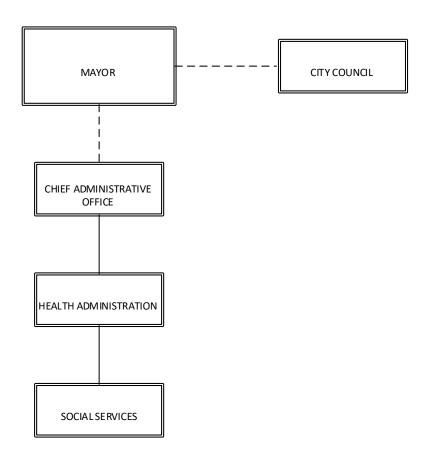
## FY 2024-2025 PROPOSED GENERAL FUND BUDGETLIGHTHOUSE/YOUTH SERVICESAPPROPRIATION SUPPLEMENT

## APPROPRIATION SUPPLEMENT

							FY 2025	
					FY 2024	FY 2025	Mayor	FY25 Mayor
			FY 2022	FY 2023	Modified	Requested	Proposed	Prop. Vs FY24
Org#	Object	# Object Description	Actuals	Actuals	Budget	Budget	Budget	Mod. Budget
01579	LIGHTHOUSE/	YOUTH SERVICES						
	51000	FULL TIME EARNED PAY	250,981	317,459	317,152	467,504	321,504	-4,352
	51099	CONTRACTED SALARIES	0	0	15,000	15,000	15,000	0
01	PERSONNEL S	ERVICES	250,981	317,459	332,152	482,504	336,504	-4,352
	51102	ACTING PAY	13,316	0	0	0	0	0
	51140	LONGEVITY PAY	1,500	5,130	5,550	5,475	5,475	75
	51156	UNUSED VACATION TIME PAYOU	4,464	3,483	0	0	0	0
02	OTHER PERSO	NNEL SERV	19,281	8,612	5,550	5,475	5,475	75
	52360	MEDICARE	3,674	4,552	4,410	6,618	4,500	-90
	52385	SOCIAL SECURITY	0	0	3,705	12,454	3,402	303
	52504	MERF PENSION EMPLOYER CONT	50,785	69,550	81,838	96,440	67,325	14,513
	52917	HEALTH INSURANCE CITY SHARE	60,724	72,136	51,074	49,058	49,058	2,016
03	FRINGE BENE	FITS	115,184	146,238	141,027	164,570	124,285	16,742
	53605	MEMBERSHIP/REGISTRATION FEES	855	0	650	650	650	0
	53610	TRAINING SERVICES	0	0	175	175	175	0
	53705	ADVERTISING SERVICES	500	750	750	750	750	0
	53750	TRAVEL EXPENSES	0	985	1,000	1,000	1,000	0
	53905	EMP TUITION AND/OR TRAVEL REIM	0	97	2,000	2,000	2,000	0
	54675	OFFICE SUPPLIES	2,500	2,500	2,500	2,500	2,500	0
	55155	OFFICE EQUIPMENT RENTAL/LEAS	3,756	3,756	3,756	3,756	3,756	0
04	OPERATIONA	L EXPENSES	7,611	8,088	10,831	10,831	10,831	0
	56085	FOOD SERVICES	2,878	3,000	3,000	3,000	3,000	0
	56115	HUMAN SERVICES	1,476,692	1,373,072	1,375,000	1,375,000	1,375,000	0
	56175	OFFICE EQUIPMENT MAINT SRVCS	1,000	1,000	1,000	1,000	1,000	0
05	SPECIAL SERV	ICES	1,480,570	1,377,072	1,379,000	1,379,000	1,379,000	0
01579	LIGHTHOUSE,	YOUTH SERVICES	1,873,627	1,857,469	1,868,560	2,042,380	1,856,095	12,465

## MISSION STATEMENT

The mission of Social Services is to make the principles, values, and ethics of the Social Work profession an integral part of the Department and to ensure that the residents are aware and connected to the supportive services available in the City of Bridgeport.



### Elizabeth Rivera-Rodriguez Manager

#### **REVENUE SUMMARY**

## Not Applicable

#### APPROPRIATION SUMMARY

Org#	<b>Object Description</b>					FY 2025	
				FY 2024	FY 2025	Mayor	FY25 Mayor
		FY 2022	FY 2023	Modified	Requested	Proposed	Prop. Vs FY24
		Actuals	Actuals	Budget	Budget	Budget	Mod. Budget
01585 SOCIA	L SERVICES						
01	PERSONNEL SERVICES	72,831	326,461	553,837	555,654	642,654	-88,817
02	OTHER PERSONNEL SERV	0	0	750	750	750	0
03	FRINGE BENEFITS	47,477	212,578	203,828	166,978	217,416	-13,588
04	OPERATIONAL EXPENSES	8,709	6,383	11,300	16,300	16,300	-5,000
05	SPECIAL SERVICES	46,089	22,023	96,000	151,500	106,500	-10,500
		175,107	567,446	865,715	891,182	983,620	-117,905

#### PERSONNEL SUMMARY

							FY24	FY25	FY25 Mayor	FY25 Mayor
		FY24	FY25				Modified	Requested	Proposed	Prop. Vs FY24
Org Code	Title	Budget	Budget	VAC.	NEW	UNF.	Budget	Budget	Budget	Mod. Budget
	DIRECTOR OF HEALTH& SOC. SERV. (P/T)*	0.00	0.50	0.00	0.50	0.00	0	0	87,000	-87,000
	PROJECT MANAGER**	0.00	1.00	0.00	1.00	0.00	0	95,448	95,448	-95,448
	SPECIAL PROJECT COORDINATOR	4.00	4.00	0.00	0.00	0.00	320,087	312,000	312,000	8,087
	CODE ENFORCEMENT RELOCATION COORD	1.00	1.00	0.00	0.00	0.00	65,000	71,028	71,028	-6,028
	DATA ANALYST	1.00	1.00	1.00	0.00	0.00	47,750	52,178	52,178	-4,428
01585000	DIRECTOR EOD**	1.00	0.00	0.00	0.00	1.00	96,000	0	0	96,000
SOCIAL SE	RVICES	7.00	7.50	1.00	1.50	1.00	528,837	530,654	617,654	-88,817

\* The Director Of Health and Social Services will be overseeing the Social Service employees. This is a part-time position with average weekly hours of twenty five (25) hours.

\*\* The Director Of EOD position has been reclassified into the Project Manager position in FY25 so it will align with the duties and responsibilities of the employee.

#### FY 2024-2025 PROPOSED GENERAL FUND BUDGET SOCIAL SERVICES PROGRAM HIGHLIGHTS

							2101110
	ACTUAL	ACTUAL	ACTUAL	ACTUAL	6 MONTH	ESTIMATED	ESTIMATED
SERVICE INDICATORS	2019-2020	2020-2021	2021-2022	2022-2023	2023-2024	2023-2024	2024-2025
SOCIAL SERVICES							
Referrals	N/A	N/A	N/A	925	492	700	950
Case Management (Closed)	N/A	N/A	N/A	794	387	850	900
Community Eduction/Events	N/A	N/A	N/A	18	26	30	35
Rental Assistance/Relocation	N/A	N/A	N/A	348	45	90	100
Fair Rent Comission	N/A	N/A	N/A	N/A	52	150	300

## FY 2024 - 2025 SHORT TERM GOALS (To be achieved within one (1) year or less):

- 1. By June 30, 2025, provide at least five (5) community education activities. This will include education on financial literacy, mental health, health homes, and renters' insurance.
- 2. By June 30, 2025, collaborate with the Police Department to respond to mental health calls and reduce mental health calls by 20%.
- 3. By June 30, 2025, assist three-hundred and fifty (350) families with rental assistance applications.
- 4. By June 30, 2025, establish Board of Rent Commissions.

## FY 2024 - 2025 MEDIUM-TERM GOALS (To be achieved within 1-5 years):

- 1. By June 30, 2025, work with community partners and Emergency Preparedness Coordinator on an emergency preparedness plan to address which entity will be responsible for meeting the needs of individuals experiencing emergency situations due to fire, flood, storm damage, trauma, disease, etc. (MG3)
- 2. By June 30, 2026, work with community partners and supervisors within respective divisions to create a plan that will address inequities that exist among our residents including but not limited to food insecurity, healthcare, access to transportation and youth services. (MG3)
- 3. By June 30, 2026, conduct quarterly meetings with community partners addressing outcomes of inequities plan. (MG3)

## FY 2024 – 2025 LONG-TERM GOALS (To be achieved in greater than 5 years):

- 1. By June 30, 2026, examine where the division is and create a strategic plan to address ongoing equity issues among Bridgeport residents. (MG3)
- 2. By June 30, 2027, ensure a fully functional division meeting the social service needs of Bridgeport's residents. (MG3)
- 3. By June 30, 2028, continue a partnership with the Police Department to reduce police contact by 100%, for those who are experiencing non-violent crisis situations. (MG3)

## FY 2023 – 2024 GOALS STATUS UPDATE:

## Please see table summary below...

## FY 2023 - 2024 ADDITIONAL TARGETED ACCOMPLISHMENTS:

- 1. Increased City of Bridgeport Social Service department's collaborations through outreach, trainings, and meeting/coalition involvement.
- 2. Identified gaps in services and created program to address residents' needs through needs assessment.

## FY 2024-2025 PROPOSED GENERAL FUND BUDGET SOCIAL SERVICES PROGRAM HIGHLIGHTS

- 3. Became fully staffed by August 2023, with four licensed Social Workers. Able to assist mental health concerns and basic needs of residents both at the Bridgeport Police Department and those visiting MMGC.
- 4. By November 2023 completed three educational enriched programs addressing financial wellbeing, seniors' program, and awareness of services offered through the Social Services Department.

Goals	Original target	Actual or	Reason for shortfall/success.
Goals	percentage (%)	Estimated	Reason for shortrail/success.
	of goals to be	percentage (%)	
	completed July	of goals achieved	
	- June (2023-	July-June (2023-	
	2024).	2024).	
FY 2023-2024 Short-Term (ST)	2024).	2024).	
Goals (Less than 1 year).			
ST#1	100%	100%	Completed - exceeded goal and was able
			to engage in the delivery of 18 community
			educational activities/meetings.
ST#2	100%	100%	Completed- having a fully staffed
			department allowed for goal achievement
			as we have been able to have two social
			workers embedded within the Police
			Department and supported by two Social
			Worker within the MMGC.
ST#3	100%	100%	Met- successfully able to meet the needs
			of more than 250 families within the
			Bridgeport community with the use of
			rental assistance, access to appropriate
			care through community partnerships and
			development.
ST#4	100%	50%	Ongoing- Due to personnel changes this
			goal has not been achieved.
FY 2023-2024 Medium-Term			
(MT) Goals (1-5 Years).	4.000/	500/	
MT#1	100%	50%	Ongoing
MT#2	100%	50%	Ongoing. Continuing to connect families
			with food pantries and community
			services.
MT#3	100%	50%	Ongoing.
FY 2023-2024 Long-Term (LT)			
Goals (Greater than 5 years).			
LT#1	100%	50%	Ongoing
LT#2	100%	100%	Ongoing. Social Services division
			established, and community needs are
			being met.

## FY 2024-2025 PROPOSED GENERAL FUND BUDGET SOCIAL SERVICES APPROPRIATION SUPPLEMENT

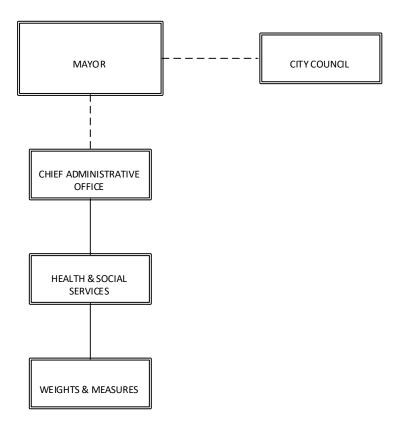
## APPROPRIATION SUPPLEMENT

							FY 2025	
					FY 2024	FY 2025	Mayor	FY25 Mayor
			FY 2022	FY 2023	Modified	Requested	Proposed	Prop. Vs FY24
Org#	Object	# Object Description	Actuals	Actuals	Budget	Budget	Budget	Mod. Budget
01585	SOCIAL SERVI	CES						
	51000	FULL TIME EARNED PAY	62,897	310,217	528,837	530,654	617,654	-88,817
	51099	CONTRACTED SALARIES	0	0	25,000	25,000	25,000	0
	51100	PT TEMP/SEASONAL EARNED PA	9,935	16,244	0	0	0	0
01	PERSONNEL S	ERVICES	72,831	326,461	553,837	555,654	642,654	-88,817
	51140	LONGEVITY PAY	0	0	750	750	750	0
02	OTHER PERSO	NNEL SERV	0	0	750	750	750	0
	52360	MEDICARE	1,015	4,753	7,104	7,198	8,239	-1,135
	52385	SOCIAL SECURITY	2,025	11,345	6,368	3,235	7,688	-1,320
	52504	MERF PENSION EMPLOYER CONT	7,641	30,727	122,003	97,563	116,430	5,573
	52917	HEALTH INSURANCE CITY SHARE	36,796	165,753	68,352	58,982	85,059	-16,707
03	FRINGE BENE	FITS	47,477	212,578	203,828	166,978	217,416	-13,588
	53605	MEMBERSHIP/REGISTRATION FEES	0	0	1,000	4,500	4,500	-3,500
	53750	TRAVEL EXPENSES	23	0	1,000	1,000	1,000	0
	54595	MEETING/WORKSHOP/CATERING FOOD	0	957	2,000	2,000	2,000	0
	54675	OFFICE SUPPLIES	5,106	1,998	2,000	3,500	3,500	-1,500
	54725	POSTAGE	10	27	300	300	300	0
	55155	OFFICE EQUIPMENT RENTAL/LEAS	3,570	3,402	5,000	5,000	5,000	0
04	OPERATIONA	L EXPENSES	8,709	6,383	11,300	16,300	16,300	-5,000
	56000	RELOCATION	15,809	-800	60,000	100,000	70,000	-10,000
	56180	OTHER SERVICES	30,280	22,823	35,000	50,000	35,000	0
	59015	PRINTING SERVICES	0	0	1,000	1,500	1,500	-500
05	SPECIAL SERV	ICES	46,089	22,023	96,000	151,500	106,500	-10,500
01585	SOCIAL SERVI	CES	175,107	567,446	865,715	891,182	983,620	-117,905

This page left blank intentionally.

## MISSION STATEMENT

The Department of Weights and Measures protects the public consumer by maintaining and monitoring all scales, gas pump meters, oil truck meters, taxicab meters, measured materials, and cords of wood; by randomly selecting and testing packages for weight accuracy; and by enforcing laws and regulations regarding weights and measures; by investigating consumer complaints, and by issuing licenses in accordance with Connecticut State Statutes.



## FY 2024-2025 PROPOSED GENERAL FUND BUDGET WEIGHTS & MEASURES BUDGET DETAIL

## Michael Sampieri Manager

#### **REVENUE SUMMARY**

Org#	Object Description			FY 2024		FY 2025	FY25 Mayor
		FY 2022	FY 2023	Modified	FY 2025	Mayor	Prop. Vs FY24
		Actuals	Actuals	Budget	Requested	Proposed	Mod. Budget
01586 WEI	IGHTS & MEASURES						
4125	52 ANNUALCOMMERCIALSSCALECERTIFIC	94,195	90,536	100,000	100,000	100,000	0
01586 WEI	IGHTS & MEASURES	94,195	90,536	100,000	100,000	100,000	0

#### APPROPRIATION SUMMARY

Org#	<b>Object Description</b>					FY 2025	
				FY 2024	FY 2025	Mayor	FY25 Mayor
		FY 2022	FY 2023	Modified	Requested	Proposed	Prop. Vs FY24
		Actuals	Actuals	Budget	Budget	Budget	Mod. Budget
01586 WEIGI	HTS & MEASURES						
01	PERSONNEL SERVICES	125,708	127,291	126,804	126,804	126,804	0
02	OTHER PERSONNEL SERV	6,570	6,797	2,100	2,250	2,250	-150
03	FRINGE BENEFITS	61,352	60,235	70,596	64,109	64,367	6,229
04	OPERATIONAL EXPENSES	0	0	466	466	466	0
		193,630	194,323	199,965	193,629	193,887	6,078

## PERSONNEL SUMMARY

							FY24	FY25	FY25 Mayor	FY25 Mayor
		FY24	FY25				Modified	Requested	Proposed F	Proposed Vs FY24
Org Code	Title	Budget	Budget	VAC.	NEW	UNF.	Budget	Budget	Budget	Mod. Budget
	SEALER OF WEIGHTS AND MEASURES	1.00	1.00	0.00	0.00	0.00	83,241	83,241	83,241	0
01586000	DEPUTY SEALER WEIGHTS AND MEAS	1.00	1.00	0.00	0.00	0.00	43,563	43,563	43,563	0
WEIGHTS A	ND MEASURES	2.00	2.00	0.00	0.00	0.00	126,804	126,804	126,804	0

## FY 2024-2025 PROPOSED GENERAL FUND BUDGET WEIGHTS & MEASURES PROGRAM HIGHLIGHTS

	ACTUAL	ACTUAL	ACTUAL	ACTUAL	6 MONTH	ESTIMATED	ESTIMATED
SERVICE INDICATORS	2019-2020	2020-2021	2021-2022	2022-2023	2023-2024	2023-2024	2024-2025
Department of Weights & Measures							
Number of Scales Inspected	480	480	480	480	221	480	225
Number of Gas Pump Meters serviced.	700	700	700	700	356	700	360
Number of Taxi Cab Meters Inspected	32	32	32	12	6	12	6
Number of Scales Upgraded	20	20	20	10	10	10	10
Other Technological Advancements implemented							
Number of customer complaints received	20	20	20	10	10	10	10
Number of customer complaints investigated	20	20	20	10	10	10	10
Number of customer complaints resolved	20	20	20	10	10	10	10
Improvements in detecting weighting accuracy etc.							
Number of Licenses Issued in accordance with CT	300	300	300	300	300	300	300
Deposit Funds 2019-2020	300	300	300	300	300	300	300

FY 2024 - 2025 SHORT TERM GOALS (To be achieved within one (1) year or less):

1. Increase inspections by 3% to ensure compliance with all new businesses. (MG1, MG3, MG5)

## FY 2024 - 2025 MEDIUM-TERM GOALS (To be achieved within 1-5 years):

1. Establish a procedure with other departments to be notified of new businesses with scales. (MG5)

## FY 2024 - 2025 LONG-TERM GOALS (To be achieved in greater than 5 years):

 Decrease the number of stores/businesses operating without proper registration with the city. (MG3)

Goals	Original target percentage (%) of goals to be completed July - June (2023- 2024).	Actual or Estimated percentage (%) of goals achieved July-June (2023- 2024).	Reason for shortfall/success.
FY 2023-2024 Short-Term (ST)			
Goals (Less than 1 year).			
ST#1	100	100	
FY 2023-2024 Medium-Term			
(MT) Goals (1-5 Years).			
MT#1	100	40	
FY 2023-2024 Long-Term (LT)			
Goals (Greater than 5 years).			
LT#1	100	100	

## FY 2024-2025 PROPOSED GENERAL FUND BUDGET WEIGHTS & MEASURES APPROPRIATION SUPPLEMENT

## APPROPRIATION SUPPLEMENT

							FY 2025	
					FY 2024	FY 2025	Mayor	FY25 Mayor
			FY 2022	FY 2023	Modified	Requested	Proposed	Prop. Vs FY24
Org#	Object	# Object Description	Actuals	Actuals	Budget	Budget	Budget	Mod. Budget
01586	WEIGHTS & N	<b>MEASURES</b>						
	51000	FULL TIME EARNED PAY	125,708	127,291	126,804	126,804	126,804	0
01	PERSONNEL S	ERVICES	125,708	127,291	126,804	126,804	126,804	0
	51140	LONGEVITY PAY	1,800	1,950	2,100	2,250	2,250	-150
	51156	UNUSED VACATION TIME PAYOU	4,770	4,847	0	0	0	0
02	OTHER PERSO	INNEL SERV	6,570	6,797	2,100	2,250	2,250	-150
	52360	MEDICARE	1,671	1,689	1,581	1,570	1,570	11
	52385	SOCIAL SECURITY	0	0	3,247	3,247	3,247	0
	52504	MERF PENSION EMPLOYER CONT	24,363	27,862	32,690	26,314	26,572	6,118
	52917	HEALTH INSURANCE CITY SHARE	35,318	30,684	33,078	32,978	32,978	100
03	FRINGE BENE	FITS	61,352	60,235	70,596	64,109	64,367	6,229
	54675	OFFICE SUPPLIES	0	0	466	466	466	0
04	OPERATIONA	L EXPENSES	0	0	466	466	466	0
01586	WEIGHTS & N	<b>NEASURES</b>	193,630	194,323	199,965	193,629	193,887	6,078

## NON-DEPARTMENTAL DEBT SERVICE BUDGET DETAIL

## Ken Flatto Manager

### **REVENUE SUMMARY**

## Not Applicable

#### APPROPRIATION SUMMARY

Org#	<b>Object Description</b>					FY 2025	
				FY 2024	FY 2025	Mayor	FY25 Mayor
		FY 2022	FY 2023	Modified	Requested	Proposed	Prop. Vs FY24
		Actuals	Actuals	Budget	Budget	Budget	Mod. Budget
01600 GENE	RAL PURPOSE BONDS PAYAB						
05	5 SPECIAL SERVICES	52,815	292,743	65,000	65,000	65,000	0
06	5 OTHER FINANCING USES	3,489,980	4,239,117	5,250,245	5,250,218	5,250,218	27
		3,542,795	4,531,860	5,315,245	5,315,218	5,315,218	27

### APPROPRIATION SUPPLEMENT

							FY 2025	
					FY 2024	FY 2025	Mayor	FY25 Mayor
			FY 2022	FY 2023	Modified	Requested	Proposed	Prop. Vs FY24
Org#	Object	# Object Description	Actuals	Actuals	Budget	Budget	Budget	Mod. Budget
01600	GENERAL PU	RPOSE BONDS PAYAB						
	56110	FINANCIAL SERVICES	44,000	285,706	30,000	30,000	30,000	0
	56130	LEGAL SERVICES	8,815	7,037	35,000	35,000	35,000	0
05	SPECIAL SERV	ICES	52,815	292,743	65,000	65,000	65,000	0
	53210	INTEREST PAYMENTS	3,435,521	4,191,348	5,150,245	5,150,218	5,150,218	27
	53212	NEW MONEY INTEREST	47,200	0	50,000	50,000	50,000	0
	53213	TAX ANTICIPATION NOTES	7,259	47,769	50,000	50,000	50,000	0
06	OTHER FINAN	CING USES	3,489,980	4,239,117	5,250,245	5,250,218	5,250,218	27
01600	GENERAL PU	RPOSE BONDS PAYAB	3,542,795	4,531,860	5,315,245	5,315,218	5,315,218	27

This page left blank intentionally.

## NON-DEPARTMENTAL OTHER FINANCING BUDGET DETAIL

## Ken Flatto Manager

#### **REVENUE SUMMARY**

Org#	Object Description			FY 2024		FY 2025	FY25 Mayor
		FY 2022	FY 2023	Modified	FY 2025	Mayor	Prop. Vs FY24
		Actuals	Actuals	Budget	Requested	Proposed	Mod. Budget
01610	OTHER FINANCING USES						
	41544 SALE OF CITY PROPERTY	289,297	558,617	5,062,760	100,000	3,100,000	-1,962,760
	44518 FEDERAL STIMULUS REIMBURSEMENT	5,000,000	5,000,000	10,000,000	10,000,000	12,000,000	2,000,000
01610	OTHER FINANCING USES	5,289,297	5,558,617	15,062,760	10,100,000	15,100,000	37,240

### APPROPRIATION SUMMARY

Org#	<b>Object Description</b>					FY 2025	
				FY 2024	FY 2025	Mayor	FY25 Mayor
		FY 2022	FY 2023	Modified	Requested	Proposed	Prop. Vs FY24
		Actuals	Actuals	Budget	Budget	Budget	Mod. Budget
01610 OTHER	FINANCING USES						
01	PERSONNEL SERVICES	0	0	-1,375,000	-1,375,000	-1,375,000	0
04	OPERATIONAL EXPENSES	700,000	0	0	0	0	0
06	OTHER FINANCING USES	4,856,915	4,837,896	9,718,066	9,718,066	8,823,217	894,849
		5,556,915	4,837,896	8,343,066	8,343,066	7,448,217	894,849

## APPROPRIATION DETAIL

							FY 2025	
					FY 2024	FY 2025	Mayor	FY25 Mayor
			FY 2022	FY 2023	Modified	Requested	Proposed	Prop. Vs FY24
Org#	Object	# Object Description	Actuals	Actuals	Budget	Budget	Budget	Mod. Budget
01610	OTHER FINAN	CING USES						
	50700	ATTRITION/CONCESSIONS	0	0	-1,375,000	-1,375,000	-1,375,000	0
01	PERSONNEL S	ERVICES	0	0	-1,375,000	-1,375,000	-1,375,000	0
	53010	PERSONAL PROPERTY CLAIMS ATTY	700,000	0	0	0	0	0
04	OPERATIONA	L EXPENSES	700,000	0	0	0	0	0
	53200	PRINCIPAL & INTEREST DEBT SERV	-19,680	0	0	0	0	0
	57005	CONTINGENCY	1,000,000	200,000	1,000,000	1,000,000	1,000,000	0
	57010	REQUIRED RESERVE	3,397,125	6,374,152	8,194,849	8,194,849	2,350,000	5,844,849
	57017	STATE BUDGET CONTINGENCY	0	-2,200,000	0	0	5,000,000	-5,000,000
	59400	PROBATE	85,167	107,322	165,000	165,000	115,000	50,000
	59450	BARNUM MUSEUM	276,521	221,217	221,217	221,217	221,217	0
	59500	SUPPORTIVE CONTRIBUTIONS	117,783	135,205	137,000	137,000	137,000	0
06	OTHER FINAN	CING USES	4,856,915	4,837,896	9,718,066	9,718,066	8,823,217	894,849
01610	OTHER FINAN	CING USES	5,556,915	4,837,896	8,343,066	8,343,066	7,448,217	894,849

CITY OF BRIDGEPORT, CONNECTICUT

This page left blank intentionally.

## NON-DEPARTMENTAL SUPPORTIVE/MEMBERSHIPS BUDGET DETAIL

### Nestor Nkwo Manager

#### **REVENUE SUMMARY**

#### Not Applicable

#### APPROPRIATION SUMMARY

Org#	<b>Object Description</b>					FY 2025	
				FY 2024	FY 2025	Mayor	FY25 Mayor
		FY 2022	FY 2023	Modified	Requested	Proposed	Prop. Vs FY24
		Actuals	Actuals	Budget	Budget	Budget	Mod. Budget
01620 SUPPC	DRTIVE CONTRIBUTIONS						
04	OPERATIONAL EXPENSES	17	652	0	0	0	0
05	SPECIAL SERVICES	33,905	39,896	42,964	42,964	42,964	0
06	OTHER FINANCING USES	224,512	209,055	275,000	350,000	350,000	-75,000
		258,434	249,603	317,964	392,964	392,964	-75,000
01630 CITYW	IDE MEMBERSHIPS						
04	OPERATIONAL EXPENSES	39,332	39,332	40,000	40,000	40,000	0
		39,332	39,332	40,000	40,000	40,000	0

#### APPROPRIATION SUPPLEMENT

							FY 2025	
					FY 2024	FY 2025	Mayor	FY25 Mayor
			FY 2022	FY 2023	Modified	Requested	Proposed	Prop. Vs FY24
Org#	Object	# Object Description	Actuals	Actuals	Budget	Budget	Budget	Mod. Budget
01620	SUPPORTIVE	CONTRIBUTIONS						
	53750	TRAVEL EXPENSES	0	652	0	0	0	0
	54675	OFFICE SUPPLIES	17	0	0	0	0	0
04	OPERATIONA	L EXPENSES	17	652	0	0	0	0
	56085	FOOD SERVICES	3,804	593	1,000	1,000	1,000	0
	56160	MARKETING SERVICES	0	0	2,000	2,000	2,000	0
	56165	MANAGEMENT SERVICES	0	4,500	5,495	5,495	5,495	0
	56240	TRANSPORTATION SERVICES	10,167	10,573	10,800	10,800	10,800	0
	56250	TRAVEL SERVICES	0	4,230	3,669	3,669	3,669	0
	56255	CONSULTANT REIMBURSED EXPENS	19,934	20,000	20,000	20,000	20,000	0
05	SPECIAL SERV	ICES	33,905	39,896	42,964	42,964	42,964	0
	59500	SUPPORTIVE CONTRIBUTIONS	224,512	209,055	275,000	350,000	350,000	-75,000
06	OTHER FINAN	CING USES	224,512	209,055	275,000	350,000	350,000	-75,000
01620	SUPPORTIVE	CONTRIBUTIONS	258,434	249,603	317,964	392,964	392,964	-75,000
01630	CITYWIDE ME	MBERSHIPS						
	53605	MEMBERSHIP/REGISTRATION FEES	39,332	39,332	40,000	40,000	40,000	0
04	OPERATIONA	L EXPENSES	39,332	39,332	40,000	40,000	40,000	0
01630	CITYWIDE ME	MBERSHIPS	39,332	39,332	40,000	40,000	40,000	0

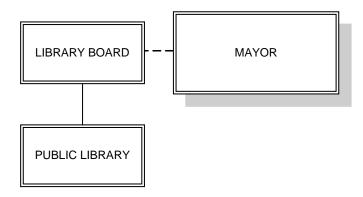
Supportive Contributions/Memberships support Bridgeport's inclusion in regional & national organizations such as the greater Bridgeport Transit Authority, The Greater Bridgeport Regional Planning Agency, RYASAP (Regional Youth/Adult Substance Abuse Project) and provide support for various local organizations such as the Barnum Museum.

CITY OF BRIDGEPORT, CONNECTICUT

This page left blank intentionally.

## MISSION STATEMENT

The mission of the Bridgeport Public Library is to provide open access to free resources and programs through knowledgeable staff that promote literacy in all its forms – written, financial, and civic – to transform and connect communities, enable lifelong learning, enrich lives, and cultivate curiosity.



## FY 2024-2025 PROPOSED GENERAL FUND BUDGET LIBRARY SERVICES BUDGET DETAIL

#### Elaine Braithwaite Librarian

#### REVENUE SUMMARY

## Not Applicable

### APPROPRIATION SUMMARY

Org#	<b>Object Description</b>					FY 2025	
				FY 2024	FY 2025	Mayor	FY25 Mayor
		FY 2022	FY 2023	Modified	Requested	Proposed	Prop. Vs FY24
		Actuals	Actuals	Budget	Budget	Budget	Mod. Budget
01700 LIBRA	RY ADMINISTRATION						
01	PERSONNEL SERVICES	3,856,878	3,753,563	4,256,183	4,278,090	4,278,090	-21,907
02	OTHER PERSONNEL SERV	178,144	181,251	118,125	114,750	114,750	3,375
03	FRINGE BENEFITS	1,826,546	2,075,550	2,430,353	2,042,694	2,087,898	342,455
04	OPERATIONAL EXPENSES	1,405,871	1,398,311	1,376,956	1,460,956	1,460,956	-84,000
05	SPECIAL SERVICES	1,676,557	1,614,801	903,364	1,016,438	1,129,768	-226,404
06	OTHER FINANCING USES	870,375	905,079	902,675	918,864	918,864	-16,189
		9,814,370	9,928,555	9,987,656	9,831,792	9,990,326	-2,670

#### PERSONNEL SUMMARY

							FY24	FY25	FY25 Mayor	FY25 Mayor
		FY24	FY25				Modified	Requested	Proposed	Prop. Vs FY24
Org Code	Title	Budget	Budget	VAC.	NEW	UNF.	Budget	Budget	Budget	Mod. Budge
	CITY LIBRARIAN	1.00	1.00	0.00	0.00	0.00	131,676	136,676	136,676	-5,00
	ADMINISTRATIVE ASSISTANT	1.00	1.00	0.00	0.00	0.00	91,899	91,899	91,899	(
	DATA ANALYST	1.00	1.00	0.00	0.00	0.00	55,197	60,316	60,316	-5,119
	ACCOUNTING CLERK I (40 HOURS)	1.00	1.00	1.00	0.00	0.00	46,657	50,984	50,984	-4,327
	ACCOUNTING CLERK II	1.00	1.00	1.00	0.00	0.00	63,083	66,609	66,609	-3,526
	LIBRARY PAGE (PART-TIME)	0.00	0.00	0.00	0.00	0.00	55,000	55,000	55,000	(
	LIBRARY ASSISTANT I	11.00	13.00	3.00	2.00	0.00	406,297	498,447	498,447	-92,150
	LIBRARY ASSISTANT II	9.00	9.00	2.00	0.00	0.00	391,923	416,947	416,947	-25,024
	LIBRARY ASSISTANT III	7.00	7.00	0.00	0.00	0.00	331,767	359,482	359,482	-27,71
	JUNIOR LIBRARIAN	2.00	2.00	1.00	0.00	0.00	99,322	100,898	100,898	-1,576
	LIBRARY ASSISTANT I (PART TIME	0.00	0.00	0.00	0.00	0.00	88,400	88,400	88,400	(
	LIBRARIAN I	7.00	7.00	1.00	0.00	0.00	476,111	456,394	456,394	19,71
	LIBRARIAN II	7.00	7.00	0.00	0.00	0.00	581,779	583,583	583,583	-1,804
	LIBRARIAN III	7.00	7.00	0.00	0.00	0.00	634,830	628,537	628,537	6,293
	LIBRARIAN V	1.00	1.00	0.00	0.00	0.00	113,849	104,650	104,650	9,19
	MAINTAINER I (GRADE I)	1.00	1.00	0.00	0.00	0.00	35,969	37,863	37,863	-1,894
	CUSTODIAN I	4.00	4.00	0.00	0.00	0.00	174,632	189,530	189,530	-14,898
	CUSTODIAN III	2.00	2.00	0.00	0.00	0.00	91,974	100,504	100,504	-8,530
	CUSTODIAN IV	1.00	1.00	0.00	0.00	0.00	62,226	62,226	62,226	(
	LIBRARY MAINTENANCE MANAGER	1.00	1.00	0.00	0.00	0.00	83,592	84,611	84,611	-1,019
01700000	SUPPORT SPECIALIST II (35 HRS)	0.00	1.00	0.00	1.00	0.00	0	61,608	61,608	-61,60
LIBRARY		65.00	68.00	9.00	3.00	0.00	4,016,183	4,235,164	4,235,164	-218,98

CITY OF BRIDGEPORT, CONNECTICUT 428

## FY 2024-2025 PROPOSED GENERAL FUND BUDGET LIBRARY SERVICES PROGRAM HIGHLIGHTS

	ACTUAL	ACTUAL	ACTUAL	ACTUAL	6 MONTH	ESTIMATED	ESTIMATED
SERVICE INDICATORS	2019-2020	2020-2021	2021-2022	2022-2023	2023-2024	2023-2024	2024-2025
LIBRARIES							
Circulation	157,761	63,841	117,701	246,235	73,073	250,000	260,000
Reference desk transactions	64,061	7,000	114,532	117,594	63,722	120,000	120,000
Electronic resources users	65,789	35,000	44,431	53,029	24,092	54,000	55,000
Cardholders	20,494	21,000	13,041	14,893	17,585	18,464	19,250
Books	472,970	480,000	591,297	566,987	562,228	567,000	567,000
Periodical subscriptions (paper)	435	435	445	445	445	445	445
Audio/Video resources	58,177	57 <i>,</i> 000	65,404	63,885	61,918	62,500	62,700
Public Computers, Public (1)	267	267	307	307	307	307	307
Public Computers, Staff	91	95	95	95	95	95	95
PROGRAM INFORMATION							
Number of Adult Programs	347	40	595	237	295	382	395
Adult Program Total Attendance	5,008	3,000	24,171	1,280	2,980	3,465	3,500
Number of Young Adult Programs	84	5	154	328	142	172	175
Young Adult Program Total Attendance	533	40	1,824	1,762	1,026	1,334	1,550
Number of Children's Programs	453	125	225	607	482	624	640
Children's Programs Total Attendance	7,969	4,000	1,915	9,556	9,128	11,886	12,500
ICMA SERVICE INDICATORS							
Number of libraries (3)	5	5	5	6	6	6	6
Central library	1	1	1	1	1	1	1
Branches	4	4	4	5	5	5	5
Bookmobile	1	1	1	1	1	1	1
Number of library materials/holdings							
books in circulating book collection	425,664	428,000	571,297	566,987	562,228	567,000	567,000
reference materials	47,741	47,780	25,875	55,087	54,478	54,400	55,000
audio/visual materials	58,177	59 <i>,</i> 000	65,004	63 <i>,</i> 885	61,918	62,500	62,700
subscriptions to periodicals	435	445	445	445	445	445	445
subscriptions to online databases (2)	20	20	21	19	19	19	
Annual Circulation	182,940	79 <i>,</i> 350					
Central library	47,328	47,800	24,783	29,127	17,235	32,000	34,000
Branches	110,433	47,800	55,801	84,006	55,838	90,000	91,000
Bookmobile	N/A	N/A	N/A	N/A	N/A	N/A	N/A
Annual in-library materials use	25,179	1,750	2,554	2,437	1,843	2,500	2,550

FY 2024 - 2025 SHORT TERM GOALS (To be achieved within one (1) year or less):

1. The Library will complete the renovation of its East Side Branch. (MG3)

2. The Library will support professional development of its staff with an emphasis on providing excellent customer service in the delivery of its programs and services. (MG1)

FY 2024 - 2025 MEDIUM-TERM GOALS (To be achieved within 1-5 years):

- 1. The Library will implement its plan to install solar panels at the Burroughs Library and North Branch. (MG6)
- 2. The Library will replace aging windows at Burroughs Library with energy efficient windows that maintain the aesthetics of the original windows. (MG6)
- 3. The Library will transform space formerly known as the "Technology and Business Room" at Burroughs Library into a state-of-the-art space to support the entrepreneurial/creative community and the general public. (MG2)

## FY 2024-2025 PROPOSED GENERAL FUND BUDGET LIBRARY SERVICES PROGRAM HIGHLIGHTS

#### FY 2024 - 2025 LONG-TERM GOALS (To be achieved in greater than 5 years):

- 1. The library will modernize infrastructure at Burroughs Library, Black Rock Branch and North Branch to accommodate present and future needs, (i.e., continued upgrade of electrical and cable wiring, roof and HVAC improvements, and flooring). (MG3)
- 2. The Library will restructure its bookmobile services by purchasing a new vehicle that will be customized to provide WiFi, computing, traditional book delivery service to senior centers, daycares, schools and neighborhoods not served by a library branch. (MG3)

#### FY 2023 – 2024 GOALS STATUS UPDATE:

- 1. The Library completed its upgrade of computer inventory for staff and the public.
- 2. The Library has established its Digital Navigator program as an ongoing service.
- 3. Solar panels have been delivered and the installation process has begun.

#### FY 2023 - 2024 ADDITIONAL TARGETED ACCOMPLISHMENTS:

- 1. The Library revitalized its partnership with the Klein Memorial Auditorium to jointly sponsor free concerts for the public.
- 2. The Library has restructured its staff to meet expanding public service needs.
- 3. The Library is preparing to source bids for the East side Phase II Renovation Project.
- 4. The Library is collaborating with several libraries on a two-year State Library administered grant program aimed at expanding multi-lingual digital skills among eight cooperating public libraries. This project is funded by a grant from the Institute for Museum and Library Services.

Goals	Original target percentage (%) of goals to be completed July - June (2023- 2024).	Actual or Estimated percentage (%) of goals achieved July- June (2023- 2024).	Reason for shortfall/success.
<u>FY 2023-2024 Short-Term (ST)</u> <u>Goals (Less than 1 y</u> ear).			
ST#1	100	100	New Hire in Information Tech.
ST#2	100	100	Hired Coordinator for the program.
ST#3	80	80	Ongoing project.
<u>FY 2023-2024 Medium-</u> <u>Term (MT) Goals (1-5</u> <u>Years).</u>			
MT#1	75	75	East Side: Ready to bid the project.
MT#2	100	100	Burroughs: Project ongoing.
MT#3	100	100	Staffing goals complete.
<u>FY 2023-2024 Long-</u> <u>Term (LT) Goals (</u> Greater than 5 years).			
LT#1	N/A	N/A	Project TBD.
LT#2	100	100	E-rate ongoing project.

## FY 2024-2025 PROPOSED GENERAL FUND BUDGET LIBRARY SERVICES APPROPRIATION SUPPLEMENTS

## APPROPRIATION SUPPLEMENTS

							FY 2025	
					FY 2024	FY 2025	Mayor	FY25 Mayor
			FY 2022	FY 2023	Modified	Requested	Proposed	Prop. Vs FY24
Org#	Object#	t Object Description	Actuals	Actuals	Budget	Budget	Budget	Mod. Budget
01700	LIBRARY ADM	INISTRATION						
	51000	FULL TIME EARNED PAY	3,714,000	3,518,439	4,016,183	4,235,164	4,235,164	-218,981
	51099	CONTRACTED SALARIES	142,878	235,123	240,000	42,926	42,926	197,074
01	PERSONNEL S	ERVICES	3,856,878	3,753,563	4,256,183	4,278,090	4,278,090	-21,907
	51106	REGULAR STRAIGHT OVERTIME	187	1,074	27,000	27,000	27,000	0
	51108	REGULAR 1.5 OVERTIME PAY	17,213	24,604	45,000	40,000	40,000	5,000
	51122	SHIFT 2 - 1.5X OVERTIME	11,551	24,770	0	5,000	5,000	-5,000
	51124	SHIFT 2 - 2X OVERTIME	0	358	0	0	0	0
	51128	SHIFT 3 - 1.5X OVERTIME	4,918	7,590	0	0	0	0
	51138	NORMAL STNDRD SHIFT DIFFER	10,035	12,523	0	0	0	0
	51140	LONGEVITY PAY	45,750	43,800	46,125	42,750	42,750	3,375
	51154	UNUSED SICK TIME PAYOUT	56,941	38,157	0	0	0	0
	51156	UNUSED VACATION TIME PAYOU	13,276	13,039	0	0	0	0
	51314	UNUSED VACATION PAY RETIREMENT	15,301	12,371	0	0	0	0
	51318	PERSONAL DAY PAYOUT RETIREMENT	1,158	527	0	0	0	0
	51324	LONGEVITY RETIREMENT	1,813	2,438	0	0	0	0
02	OTHER PERSO	NNEL SERV	178,144	181,251	118,125	114,750	114,750	3,375
	52258	STATE OF CT ANNUAL ASMT FEE	400	400	400	400	400	0
	52260	CT 2ND INJURY FUND ASSESSM	600	600	600	600	600	0
	52262	WORKERS' COMP ADM FEE	4,420	4,420	4,420	4,420	4,420	0
	52316	WORKERS' COMP MED - LIBRARY	8,000	8,000	8,000	8,000	8,000	0
	52318	WORKERS' COMP INDM LIBRARY	8,000	8,000	8,000	8,000	8,000	0
	52360	MEDICARE	41,024	45,600	48,969	55,303	55,303	-6,334
	52385	SOCIAL SECURITY	9,067	19,944	37,092	29,087	29,087	8,005
	52399	UNIFORM ALLOWANCE	1,901	0	3,000	3,000	3,000	0
	52436	RX CLAIMS - CITY RET & COBRA	142,884	142,884	142,884	142,884	155,029	-12,145
	52504	MERF PENSION EMPLOYER CONT	689,262	760,710	970,932	819,049	827,088	143,844
	52890	CLAIMS DR/HSPTLS-CITY RETIREES	294,340	294,340	294,340	294,340	319,360	-25,020
	52917	HEALTH INSURANCE CITY SHARE	626,648	790,651	911,717	677,611	677,611	234,106
03	FRINGE BENER		1,826,546	2,075,550	2,430,353	2,042,694	2,087,898	342,455
	53110	WATER UTILITY	12,859	14,345	21,000	16,000	16,000	5,000
	53120	SEWER USER FEES	6,366	5,317	9,000	9,000	9,000	0
	53130	ELECTRIC UTILITY SERVICES	225,000	131,440	215,000	215,000	215,000	0
	53140	GAS UTILITY SERVICES	71,413	80,995	95,000	95,000	95,000	0
	53601	ADMINISTRATIVE FEES	150,000	150,000	150,000	150,000	150,000	0
	53605	MEMBERSHIP/REGISTRATION FEES	1,169	1,140	6,000	3,000	3,000	3,000
	53705	ADVERTISING SERVICES	-398	_,	5,000	5,000	5,000	0
	53710	OTHER COMMUNICATION SERVICES	7,799	38,993	13,000	13,000	13,000	0
	53720	TELEPHONE SERVICES	40,836	47,177	51,256	36,256	36,256	15,000
	53725	TELEVISION SERVICES	0	0	600	600	600	13,000
	54020	COMPUTER PARTS	0	41	3,000	8,000	8,000	-5,000
	54545	CLEANING SUPPLIES	26,454	30,609	40,000	30,000	30,000	10,000
	54550	COMPUTER SOFTWARE	19,403	24,474	20,000	20,000	20,000	10,000
	54555	COMPUTER SUPPLIES	3,167	2,888	25,000	8,000	8,000	17,000
	54560	COMMUNICATION SUPPLIES	356	2,888 484	600	600	600	17,000

## FY 2024-2025 PROPOSED GENERAL FUND BUDGET LIBRARY SERVICES APPROPRIATION SUPPLEMENTS

## APPROPRIATION SUPPLEMENTS

							FY 2025	
					FY 2024	FY 2025	Mayor	FY25 Mayor
			FY 2022	FY 2023	Modified	Requested	Proposed	Prop. Vs FY24
Org#	Object#	Object Description	Actuals	Actuals	Budget	Budget	Budget	Mod. Budget
	54615	GASOLINE	3,415	4,968	5,500	5,500	5,500	0
	54660	LIBRARY SUPPLIES	44,150	83,055	58,000	55,000	55,000	3,000
	54675	OFFICE SUPPLIES	21,108	23,894	14,000	25,000	25,000	-11,000
	54680	OTHER SUPPLIES	0	7,764	9,000	0	0	9,000
	54700	PUBLICATIONS	395,000	348,343	320,000	415,000	415,000	-95,000
	54705	SUBSCRIPTIONS	214,092	216,924	200,000	220,000	220,000	-20,000
	55055	COMPUTER EQUIPMENT	133,928	126,165	54,000	90,000	90,000	-36,000
	55145	EQUIPMENT RENTAL/LEASE	18,200	30,443	32,000	31,000	31,000	1,000
	55525	LIBRARY FURNITURE	11,554	28,853	30,000	10,000	10,000	20,000
04	OPERATIONAL	- EXPENSES	1,405,871	1,398,311	1,376,956	1,460,956	1,460,956	-84,000
	56040	BOOKBINDING SERVICES	0	0	0	2,993	2,993	-2,993
	56045	BUILDING MAINTENANCE SERVICE	137,139	225,095	260,000	276,818	276,818	-16,818
	56055	COMPUTER SERVICES	102,117	103,282	139,000	115,000	115,000	24,000
	56160	MARKETING SERVICES	86,717	0	75,000	75,000	75,000	0
	56170	OTHER MAINTENANCE & REPAIR S	898	4,728	3,000	3,000	3,000	0
	56175	OFFICE EQUIPMENT MAINT SRVCS	3,145	0	8,000	8,000	8,000	0
	56180	OTHER SERVICES	116,000	129,240	103,000	50,000	50,000	53,000
	56265	OUTSIDE PROGRAMMING	9,774	19,790	35,000	25,000	25,000	10,000
	56270	LITERACY	12,188	8,438	30,000	25,000	25,000	5,000
	56998	SPECIAL SERVICES FREEZE	1,206,092	1,122,648	243,864	430,127	543,457	-299,593
	59005	VEHICLE MAINTENANCE SERVICES	2,488	1,582	5,500	5,500	5,500	0
	59015	PRINTING SERVICES	0	0	1,000	0	0	1,000
05	SPECIAL SERVI	CES	1,676,557	1,614,801	903,364	1,016,438	1,129,768	-226,404
	53200	PRINCIPAL & INTEREST DEBT SERV	870,375	905,079	902,675	918,864	918,864	-16,189
06	OTHER FINAN	CING USES	870,375	905,079	902,675	918,864	918,864	-16,189
01700	LIBRARY ADM	INISTRATION	9,814,370	9,928,555	9,987,656	9,831,792	9,990,326	-2,670

## EDUCATION DIVISIONS BOARD OF EDUCATION BUDGET DETAIL

### Carmela Levy-David Superintendent of Schools

#### **REVENUE SUMMARY**

Org#		Object Description			FY 2024		FY 2025	FY25 Mayor
			FY 2022	FY 2023	Modified	FY 2025	Mayor	Prop. Vs FY24
			Actuals	Actuals	Budget	Requested	Proposed	Mod. Budget
01863	BOE AD	MINISTRATION						
	41375	STATE FISCAL STABILIZATION FUN	2,823,501	2,823,501	0	0	0	0
	41522	SUMMER SCHOOL TUITION	25,000	25,000	25,000	25,000	25,000	0
	44517	AID TO NON-PUBLIC SCHOOLS	191,593	191,633	195,000	195,000	195,000	0
	44520	EDUCATION COST SHARING	164,103,048	164,200,066	164,195,344	164,195,344	164,195,344	0
01863	BOE AD	MINISTRATION	167,143,142	167,240,200	164,415,344	164,415,344	164,415,344	0

### APPROPRIATION SUMMARY

\*MBR=Minimum Budget Requirement, a provision of Connecticut's State Support for Education that sets a minimum sum per pupil that school districts must spend. ECS or Education Cost Sharing, aims to equalize some of substantial school funding disparities that municipalities with a large number of needy students encounter when trying to provide services. ECS provides for grants based on a formula that multiplies three factors: (1) a base aid ratio of each town's wealth to a designated state guaranteed wealth level (GWL), (2) the foundation, and (3) the number of each town's resident students adjusted for educational and economic need ("need students"). A per-student bonus is added for towns that are part of regional school districts. (A recent report from the Office of Legislative Research (OLR) on Education Cost Sharing reports on the present funding situation: http://www.cga.ct.gov/2012/rpt/2012-R-0101.htm )

	Function			FY 2024	FY 2025	FY 2025 Mayor	FY25 Mayor
Functior	n Description	FY 2022	FY 2023	Modified	Requested	Proposed	Prop. Vs FY24
		Actuals	Actuals	Budget	Budget	Budget	Mod. Budget
08	EDUCATION	225 225 077	227 225 702	220 725 092	256,435,982	242.735.982	-3,000,000

							FY 2025	
					FY 2024	FY 2025	Mayor	FY25 Mayor
			FY 2022	FY 2023	Modified	Requested	Proposed	Prop. Vs FY24
Org#	Object#	# Object Description	Actuals	Actuals	Budget	Budget	Budget	Mod. Budget
01800	PRINCIPALS							
	51000	FULL TIME EARNED PAY	8,371,386	8,517,869	8,667,907	9,112,855	9,112,855	-444,948
	51100	PT TEMP/SEASONAL EARNED PA	420	15,300	21,600	34,200	34,200	-12,600
01	PERSONNEL S		8,371,806	8,533,169	8,689,507	9,147,055	9,147,055	-457,548
	51140	LONGEVITY PAY	50,300	50,300	57,200	50,300	50,300	6,900
	51154	UNUSED SICK TIME PAYOUT	89,942	36,331	0	0	0	0
	51400	GENERAL STIPENDS	0	0	900	0	0	900
02	OTHER PERSO		140,242	86,631	58,100	50,300	50,300	7,800
	52360	MEDICARE	115,439	118,770	122,786	124,334	124,334	-1,548
	52385	SOCIAL SECURITY	0	0	0	18	18	-18
	52917	HEALTH INSURANCE CITY SHARE	1,146,176	1,221,277	1,354,701	1,407,915	1,407,915	
03	FRINGE BENER	FITS	1,261,615	1,340,047	1,477,487	1,532,267	1,532,267	-54,779
	PRINCIPALS		9,773,663	9,959,847	10,225,094	10,729,622	10,729,622	-504,527
01801	ELEMENTARY							
	51000	FULL TIME EARNED PAY	24,551,872	25,223,538	26,152,222	32,366,862	32,366,862	-6,214,641
01	PERSONNEL S		24,551,872	25,223,538	26,152,222	32,366,862	32,366,862	
	51140	LONGEVITY PAY	154,100	184,700	180,866	150,500	150,500	
	51154	UNUSED SICK TIME PAYOUT	43,225	91,975	397,006	756,899	756,899	
02	OTHER PERSO	NNEL SERV	197,325	276,675	577,872	907,399	907,399	
	52360	MEDICARE	345,093	342,498	361,082	350,383	350,383	10,699
	52385	SOCIAL SECURITY	9,053	24,418	33,591	31,755	31,755	1,836
	52397	UNEMPLOYMENT	1,640	0	0	0	0	
	52917	HEALTH INSURANCE CITY SHARE	5,685,903	5,905,064	5,912,919	10,420,847	10,420,847	-4,507,928
03	FRINGE BENER	FITS	6,041,688	6,271,980	6,307,592	10,802,985	10,802,985	-4,495,393
01801	ELEMENTARY		30,790,885	31,772,193	33,037,685	44,077,246	44,077,246	-11,039,560
01802	SUBSTITUTES							0
	56115	HUMAN SERVICES	1,435,471	1,228,489	1,391,854	1,483,798	1,483,798	-91,944
05	SPECIAL SERV	ICES	1,435,471	1,228,489	1,391,854	1,483,798	1,483,798	-91,944
01802	SUBSTITUTES		1,435,471	1,228,489	1,391,854	1,483,798	1,483,798	-91,944
01803	PARAPROFESS	5						
	51000	FULL TIME EARNED PAY	178,605	174,557	178,359	187,272	187,272	-8,913
01	PERSONNEL S	ERVICES	178,605	174,557	178,359	187,272	187,272	-8,913
	51140	LONGEVITY PAY	1,330	1,400	40,980	1,400	1,400	39,580
02	OTHER PERSO	NNEL SERV	1,330	1,400	40,980	1,400	1,400	39,580
	52360	MEDICARE	2,451	2,360	3,003	2,467	2,467	536
	52385	SOCIAL SECURITY	1,876	0	2,562	0	0	2,562
	52504	MERF PENSION EMPLOYER CONT	28,493	37,882	40,012	38,184	38,560	1,452
	52917	HEALTH INSURANCE CITY SHARE	32,024	37,816	45,505	45,345	45,345	160
	52920	HEALTH BENEFITS BUYOUT	750	1,000	917	1,000	1,000	-83
03	FRINGE BENER	FITS	65,594	79,057	91,999	86,996	87,372	4,627
01803	PARAPROFESS	5	245,529	255,014	311,338	275,668	276,044	35,294
01804	SCHOOL CLER	CALS						
	51000	FULL TIME EARNED PAY	3,131,580	3,201,594	3,316,446	3,405,223	3,405,223	-88,777
	51100	PT TEMP/SEASONAL EARNED PA	0	5,083	0	5,083	5,083	-5,083
01	PERSONNEL S	ERVICES	3,131,580	3,206,676	3,316,446	3,410,306	3,410,306	-93,859
	51106	REGULAR STRAIGHT OVERTIME	0	509	0	264	264	-264
	51108	<b>REGULAR 1.5 OVERTIME PAY</b>	0	305	0	0	0	0
	51140	LONGEVITY PAY	73,850	70,103	76,770	76,175	76,175	595
	51154	UNUSED SICK TIME PAYOUT	70,092	6,109	0	4,304	4,304	-4,304
	51156	UNUSED VACATION TIME PAYOU	17,679	22,691	0	0	0	
	51314	UNUSED VACATION PAY RETIREMENT	11,455	8,275	0	3,571	3,571	-3,571
	51318	PERSONAL DAY PAYOUT RETIREMENT	2,135	1,519	0	931	931	
02	OTHER PERSO	NNEL SERV	175,210	109,511	76,770	85,245	85,245	-8,475
			-,		-,9			2,0

							FY 2025	
					FY 2024	FY 2025	Mayor	FY25 Mayor
			FY 2022	FY 2023	Modified	Requested	Proposed	Prop. Vs FY24
Org#	Object#	Object Description	Actuals	Actuals	Budget	Budget	Budget	Mod. Budget
	52360	MEDICARE	40,884	42,819	45,652	44,298	44,298	1,354
	52385	SOCIAL SECURITY	6,497	1,870	1,997	6,118	6,118	-4,120
	52504	MERF PENSION EMPLOYER CONT	594,005	695,093	696,131	701,672	708,553	-12,422
	52917	HEALTH INSURANCE CITY SHARE	909,688	958,560	1,008,592	1,033,540	1,033,540	-24,948
	52920	HEALTH BENEFITS BUYOUT	7,792	10,167	12,833	10,000	10,000	2,833
03	FRINGE BENER	ITS	1,558,864	1,708,509	1,765,205	1,795,628	1,802,509	-37,304
01804	SCHOOL CLERI	CALS	4,865,654	5,024,696	5,158,421	5,291,178	5,298,059	-139,638
01805	INSTRUCTION	AL SUPPLIES						
	54580	SCHOOL SUPPLIES	105,831	96,357	88,827	85,337	85,337	3,490
	54675	OFFICE SUPPLIES	0	0	2,610	6,100	6,100	-3,490
04	OPERATIONAL	. EXPENSES	105,831	96,357	91,437	91,437	91,437	0
	59015	PRINTING SERVICES	6,014	2,524	20,050	20,050	20,050	0
05	SPECIAL SERVI	CES	6,014	2,524	20,050	20,050	20,050	0
01805	INSTRUCTION	AL SUPPLIES	111,845	98,881	111,487	111,487	111,487	0
01806	SUPPLIES							
	51106	REGULAR STRAIGHT OVERTIME	218	0	0	0	0	0
	51108	REGULAR 1.5 OVERTIME PAY	4,714	0	22	0	0	22
	51122	SHIFT 2 - 1.5X OVERTIME	2,315	334	373	139	139	234
	51400	GENERAL STIPENDS	12,155	6,206	13,368	12,762	12,762	605
02	OTHER PERSO	NNEL SERV	19,402	6,539	13,763	12,901	12,901	861
	52360	MEDICARE	275	95	26	2	2	24
	52385	SOCIAL SECURITY	6	0	0	0	0	0
	52504	MERF PENSION EMPLOYER CONT	1,452	85	203	30	30	173
03	FRINGE BENEF	ITS	1,733	180	229	32	32	197
	53605	MEMBERSHIP/REGISTRATION FEES	6,410	2,900	3,607	3,850	3,850	-243
	53610	TRAINING SERVICES	0	0	2,500	2,500	2,500	C
	54580	SCHOOL SUPPLIES	271,637	364,122	425,180	465,751	465,751	-40,570
	54675	OFFICE SUPPLIES	0	0	43,581	291	291	43,290
	54725	POSTAGE	13,774	12,607	32,479	32,171	32,171	308
	54760	TEXTBOOKS	0	0	408	0	0	408
	55075	SCHOOL EQUIPMENT	1,241	0	30	2,849	2,849	-2,819
04	OPERATIONAL	EXPENSES	293,062	379,629	507,785	507,412	507,412	374
	56180	OTHER SERVICES	40,618	42,326	47,757	45,550	45,550	2,207
	56240	TRANSPORTATION SERVICES	744	2,050	2,428	975	975	1,453
05	SPECIAL SERVI	CES	41,362	44,376	50,186	46,525	46,525	3,660
01806	SUPPLIES		355,559	430,725	571,963	566,871	566,871	5,093
01809	PRE-K-K							
	51000	FULL TIME EARNED PAY	2,414,815	2,315,718	2,898,490	4,661,171	4,661,171	-1,762,681
01	PERSONNEL SI	ERVICES	2,414,815	2,315,718	2,898,490	4,661,171	4,661,171	-1,762,681
	51140	LONGEVITY PAY	25,500	28,500	46,100	27,200	27,200	18,900
	51154	UNUSED SICK TIME PAYOUT	0	11,375	0	0	0	
02	OTHER PERSO	NNEL SERV	25,500	39,875	46,100	27,200	27,200	18,900
	52360	MEDICARE	59,069	60,447	54,425	62,882	62,882	-8,457
	52385	SOCIAL SECURITY	2,706	4,193	4,090	6,526	6,526	-2,436
	52397	UNEMPLOYMENT	3,189	8,628	4,632	4,632	4,632	0
	52917	HEALTH INSURANCE CITY SHARE	878,019	880,619	755,898	1,154,201	1,154,201	-398,302
03	FRINGE BENEF		942,983	953,887	819,045	1,228,240	1,228,240	
	PRE-K-K		3,383,299	3,309,480	3,763,635	5,916,611	5,916,611	

							FY 2025	<u> </u>
					FY 2024	FY 2025	Mayor	FY25 Mayor
			FY 2022	FY 2023	Modified	Requested	Proposed	Prop. Vs FY24
Org#	Object	# Object Description	Actuals	Actuals	Budget	Budget	Budget	Mod. Budget
01810	BILINGUAL ED	)						
	51000	FULL TIME EARNED PAY	4,989,635	4,729,555	5,097,282	5,281,956	5,281,956	-184,674
01	PERSONNEL S	ERVICES	4,989,635	4,729,555	5,097,282	5,281,956	5,281,956	-184,674
	51140	LONGEVITY PAY	28,500	32,200	37,400	28,500	28,500	8,900
	51154	UNUSED SICK TIME PAYOUT	0	22,750	0	0	0	0
02	OTHER PERSO	NNEL SERV	28,500	54,950	37,400	28,500	28,500	8,900
	52360	MEDICARE	66,112	61,980	70,603	69,088	69,088	1,515
	52385	SOCIAL SECURITY	4,969	5,037	7,260	6,284	6,284	976
	52917	HEALTH INSURANCE CITY SHARE	1,309,775	1,192,482	1,290,909	1,465,286	1,465,286	-174,377
03	FRINGE BENE		1,380,856	1,259,499	1,368,773	1,540,659	1,540,659	-171,886
	BILINGUAL ED		6,398,991	6,044,003	6,503,456	6,851,115	6,851,115	-347,659
01811	<b>BILINGUAL AI</b>	DES						
	51140	LONGEVITY PAY	0	0	11,120	0	0	11,120
02	OTHER PERSO	NNEL SERV	0	0	11,120	0	0	11,120
	52360	MEDICARE	0	0	160	0	0	160
	52504	MERF PENSION EMPLOYER CONT	0	0	2,267	0	0	2,267
03	FRINGE BENE		0	0	2,427	0	0	2,427
	<b>BILINGUAL AI</b>		0	0	13,547	0	0	13,547
01812	WORLD LANG							
	51000	FULL TIME EARNED PAY	1,580,517	1,353,778	1,215,802	1,323,912	1,323,912	-108,110
01	PERSONNEL S		1,580,517	1,353,778	1,215,802	1,323,912	1,323,912	-108,110
	51140	LONGEVITY PAY	3,100	4,000	3,100	4,000	4,000	-900
02	OTHER PERSO		3,100	4,000	3,100	4,000	4,000	-900
	52360	MEDICARE	20,251	18,618	16,636	16,711	16,711	-75
	52385	SOCIAL SECURITY	4,055	9,549	2,494	9,515	9,515	-7,021
	52917	HEALTH INSURANCE CITY SHARE	275,602	197,019	241,023	283,419	283,419	-42,396
03	FRINGE BENE		299,907	225,186	260,153	309,645	309,645	-49,492
	WORLD LANG		1,883,524	1,582,965	1,479,055	1,637,557	1,637,557	-158,502
01813	VISUAL ARTS		2 707 220	2 204 622	2 25 4 5 4 6	2 007 002	2 007 002	552 4 47
01	51000	FULL TIME EARNED PAY	2,787,339	3,204,622	3,254,546	3,807,693	3,807,693	-553,147
01	PERSONNEL S		2,787,339	3,204,622	3,254,546	3,807,693	3,807,693	-553,147
	51140	LONGEVITY PAY	16,500	16,000	16,400	14,900	14,900	1,500
	51154	UNUSED SICK TIME PAYOUT	22,750	3,900	0	0	0	0
02	51404	TRAVEL ALLOWANCE/STIPENDS	0	0	350	0	0	350
02	OTHER PERSO		39,250	19,900	16,750	14,900	14,900	1,850
	52360		39,260	43,625	45,505	50,890	50,890	-5,384
	52385	SOCIAL SECURITY	4,207	4,875	2,443	6,510	6,510	-4,067
02	52917	HEALTH INSURANCE CITY SHARE	733,849	757,397	756,380	1,074,273	1,074,273	-317,894
03	FRINGE BENE	FIIS	777,317	805,897	804,328	1,131,673	1,131,673	-327,345
	VISUAL ARTS PERFORMING		3,603,906	4,030,419	4,075,624	4,954,266	4,954,266	-878,642
01014	51000	FULL TIME EARNED PAY	2,153,814	1,967,173	1,752,640	2,142,984	2,142,984	-390,345
01	PERSONNEL S					2,142,984		
01	51140	LONGEVITY PAY	2,153,814 8,200	1,967,173 13,000	1,752,640 11,000	2,142,984 7,800	2,142,984 7,800	-390,345 3,200
	51140	UNUSED SICK TIME PAYOUT	11,375		11,000 0	7,800	7,800	
	51154 51404	TRAVEL ALLOWANCE/STIPENDS	11,375	11,375 50	475	0 50	50	0 425
02	OTHER PERSO	•	0 19,575	50 24,425	475 11,475	50 7,850	50 7,850	3,625
02	52360	MEDICARE	29,580	26,943	24,570	28,639	28,639	-4,069
	52385	SOCIAL SECURITY	4,209	26,943 3,891	24,570 11,433	3,813	28,639	-4,069 7,620
	52585	HEALTH INSURANCE CITY SHARE	4,209 543,905	485,333	392,488	5,815 667,452	667,452	-274,964
03	FRINGE BENE		577,695	485,555 516,167	428,490	699,905	699,905	-274,904 -271,414
	PERFORMING		<b>2,751,08</b> 4	2,507,765	<b>2,192,605</b>	<b>2,850,739</b>	<b>2,850,739</b>	-658,134
01014			2,731,004	2,307,703	2,192,003	2,030,739	2,030,733	-030,134

	Object# ENGLISH		EV 2022				Mayor	FY25 Mayor
01815			FY 2022	FY 2023	Modified	Requested	•	Prop. Vs FY24
	EINGLISH	Object Description	Actuals	Actuals	Budget	Budget	Buuger	Mod. Budget
01	51000	FULL TIME EARNED PAY	4,896,946	5,119,261	5,283,540		5,595,955	-312,415
01	PERSONNEL SI		4,896,946	5,119,201 5,119,261	5,283,540 5,283,540	5,595,955 5,595,955	5,595,955	-312,415
	51140	LONGEVITY PAY	4,890,940	19,800	5,285,540 22,600	5,595,955 19,800	5,595,955 19,800	-512,415
	51140	UNUSED SICK TIME PAYOUT	19,800	19,800 0	4,875	19,800	19,800	2,800 4,875
	51134	GENERAL STIPENDS	0	0	4,873	0	0	4,875
02 (	OTHER PERSO							500 8,175
02 0			19,800	19,800	27,975	19,800	19,800	
	52360		66,288	69,929	73,500	74,521	74,521	-1,021
	52385	SOCIAL SECURITY	3,977	2,759	7,764	3,565	3,565	4,199
00	52917	HEALTH INSURANCE CITY SHARE	1,117,150	1,198,873	1,319,701	1,606,014	1,606,014	-286,313
-	FRINGE BENEF	115	1,187,414	1,271,561	1,400,965	1,684,101	1,684,101	-283,136
	ENGLISH		6,104,160	6,410,622	6,712,480	7,299,855	7,299,855	-587,375
01816			4 005 074	5 000 504	4 000 005	F 202 202	5 202 262	200 507
	51000	FULL TIME EARNED PAY	4,895,071	5,066,584	4,906,695	5,203,262	5,203,262	-296,567
01	PERSONNEL S		4,895,071	5,066,584	4,906,695	5,203,262	5,203,262	-296,567
	51140	LONGEVITY PAY	18,000	19,000	22,700	16,100	16,100	6,600
	51154	UNUSED SICK TIME PAYOUT	11,375	22,425	0	0	0	0
02	OTHER PERSO		29,375	41,425	22,700	16,100	16,100	6,600
	52360	MEDICARE	62,895	69,382	67,764	66,702	66,702	1,062
	52385	SOCIAL SECURITY	11,664	5,034	2,356	7,559	7,559	-5,203
	52397	UNEMPLOYMENT	0	0	1,368	0	0	1,368
	52917	HEALTH INSURANCE CITY SHARE	1,216,564	1,239,511	1,261,927	1,527,514	1,527,514	-265,587
03	FRINGE BENER	ITS	1,291,124	1,313,927	1,333,415	1,601,776	1,601,776	-268,360
01816	MATH		6,215,570	6,421,936	6,262,810	6,821,138	6,821,138	-558,327
01817	SCIENCE							
	51000	FULL TIME EARNED PAY	4,658,072	3,864,440	3,675,650	3,735,154	3,735,154	-59,503
01 I	PERSONNEL SI	ERVICES	4,658,072	3,864,440	3,675,650	3,735,154	3,735,154	-59,503
	51140	LONGEVITY PAY	13,700	10,900	12,000	10,000	10,000	2,000
	51154	UNUSED SICK TIME PAYOUT	11,375	0	0	0	0	0
02	OTHER PERSO	NNEL SERV	25,075	10,900	12,000	10,000	10,000	2,000
	52360	MEDICARE	59,158	51,555	50,746	47,676	47,676	3,070
	52385	SOCIAL SECURITY	13,472	10,717	15,610	12,565	12,565	3,045
	52397	UNEMPLOYMENT	0	10,190	4,957	0	0	4,957
	52917	HEALTH INSURANCE CITY SHARE	1,013,776	868,966	811,533	997,247	997,247	-185,713
03 I	FRINGE BENER	ITS	1,086,406	941,428	882,847	1,057,488	1,057,488	-174,641
01817	SCIENCE		5,769,553	4,816,768	4,570,497	4,802,641	4,802,641	-232,144
01818	SOCIAL STUDI	ES						
	51000	FULL TIME EARNED PAY	4,452,753	4,324,447	4,457,270	4,690,715	4,690,715	-233,445
01	PERSONNEL SI	ERVICES	4,452,753	4,324,447	4,457,270	4,690,715	4,690,715	-233,445
	51140	LONGEVITY PAY	25,400	23,300	24,000	20,900	20,900	3,100
	51154	UNUSED SICK TIME PAYOUT	6,825	11,375	0	0	0	0
02	OTHER PERSO		32,225	34,675	24,000	20,900	20,900	3,100
	52360	MEDICARE	60,704	61,283	63,517	62,781	62,781	736
	52385	SOCIAL SECURITY	2,770	10,578	9,559	11,105	11,105	-1,546
	52917	HEALTH INSURANCE CITY SHARE	1,067,684	1,079,987	1,032,788	1,311,909	1,311,909	-279,122
03 I	FRINGE BENEF		1,131,157	1,151,847	1,105,863	1,385,795	1,385,795	-279,932
	SOCIAL STUDI		5,616,135	5,510,969	5,587,133	6,097,410	6,097,410	-510,277

							FY 2025	
					FY 2024	FY 2025	Mayor	FY25 Mayor
			FY 2022	FY 2023	Modified	Requested	Proposed	Prop. Vs FY24
Org#	Object#	<b>Object Description</b>	Actuals	Actuals	Budget	Budget	Budget	Mod. Budget
01819	PHYSICAL EDU	CATION						
	51000	FULL TIME EARNED PAY	3,315,146	3,517,291	3,707,279	3,982,129	3,982,129	-274,850
01	PERSONNEL SE	RVICES	3,315,146	3,517,291	3,707,279	3,982,129	3,982,129	-274,850
	51140	LONGEVITY PAY	14,700	19,800	26,300	17,100	17,100	9,200
	51154	UNUSED SICK TIME PAYOUT	11,375	0	6,175	0	0	6,175
	51404	TRAVEL ALLOWANCE/STIPENDS	250	0	0	0	0	0
02	OTHER PERSON	INEL SERV	26,325	19,800	32,475	17,100	17,100	15,375
	52360	MEDICARE	44,268	46,330	50,706	51,547	51,547	-841
	52385	SOCIAL SECURITY	1,059	3,849	8,025	6,469	6,469	1,556
	52397	UNEMPLOYMENT	1,176	2,184	2,184	2,184	2,184	0
	52917	HEALTH INSURANCE CITY SHARE	883,519	916,710	916,186	1,262,676	1,262,676	-346,490
03	FRINGE BENEF	ITS	930,022	969,074	977,102	1,322,876	1,322,876	-345,774
	55195	SPORTING EQUIPMENT	0	0	15,000	15,000	15,000	0
04	OPERATIONAL	EXPENSES	0	0	15,000	15,000	15,000	0
01819	PHYSICAL EDU	CATION	4,271,493	4,506,164	4,731,856	5,337,105	5,337,105	-605,249
01820	HEALTH							
	51000	FULL TIME EARNED PAY	476,980	586,666	566,686	537,041	537,041	29,645
01	PERSONNEL SE	RVICES	476,980	586,666	566,686	537,041	537,041	29,645
	51140	LONGEVITY PAY	2,100	3,300	3,300	3,300	3,300	0
02	OTHER PERSON	INEL SERV	2,100	3,300	3,300	3,300	3,300	0
	52360	MEDICARE	6,449	7,842	7,794	6,842	6,842	952
		SOCIAL SECURITY	2,590	2,798	2,682	3,286	3,286	-605
		HEALTH INSURANCE CITY SHARE	138,696	178,894	184,553	228,495	228,495	-43,942
03	FRINGE BENEF	ITS	147,735	189,534	195,028	238,623	238,623	-43,595
	HEALTH	-	626,815	779,500	765,014	778,964	778,964	-13,950
01822	TECHNOLOGY	EDUCATION			,	,	,	,
		FULL TIME EARNED PAY	412,427	493,277	612,385	644,197	644,197	-31,812
01	PERSONNEL SE		412,427	493,277	612,385	644,197	644,197	-31,812
	51140	LONGEVITY PAY	1,300	1,300	1,300	1,300	1,300	, 0
02	OTHER PERSON		1,300	1,300	1,300	1,300	1,300	0
		MEDICARE	5,581	7,329	8,518	8,631	8,631	-113
		SOCIAL SECURITY	1,101	434	223	434	434	-211
		HEALTH INSURANCE CITY SHARE	106,818	111,585	144,138	171,084	171,084	-26,946
03	FRINGE BENEF		113,500	119,348	152,879	180,149	180,149	-27,270
		BUILDING MATERIALS & SUPPLIE	2,408	3,042	2,785	4,660	4,660	-1,875
		SCHOOL SUPPLIES	7,448	3,274	6,680	6,180	6,180	500
		HARDWARE/TOOLS	0	1,871	4,135	2,135	2,135	2,000
		OFFICE SUPPLIES	0	68	4,135 75	75	2,135	2,000
		AUTOMOTIVE SHOP EQUIPMENT	7,452	4,693	4,206	5,106	5,106	-900
04	OPERATIONAL		17,309	12,948	4,200 17,881	18,156	18,156	-275
~		OTHER SERVICES	17,509	12,948	275	18,150	18,150	275
05	SPECIAL SERVIO		0	0	275	0	0	275
								-59,082
01022	TECHNOLOGY	EDUCATION	544,536	626,873	784,720	843,802	843,802	-59,0

Olaza         BUSINE           01         PERSON           01         PERSON           02         OTHER           02         OTHER           03         FRINGE           01823         BUSINE           012         OTHER           013         FRINGE           014         PERSON           0152         TALENT           012         OTHER           013         FRINGE           014         PERSON           0152         TALENT           0162         OTHER           01825         TALENT           01826         HOMEB           01827         TALENT           01826         HOMEB           01827         SPECIAL           01826         HOMEB           01827         SPECIAL           01826         HOMEB           01827         SPECIAL           01826         HOMEB           01827         SPECIAL           01         PERSON           012         OTHER I           013         FRINGE           014         ST           015         ST </th <th></th> <th></th> <th></th> <th></th> <th></th> <th></th> <th>FY 2025</th> <th></th>							FY 2025	
01823         BUSINE           01         PERSON           01         PERSON           02         OTHER           02         OTHER           03         FRINGE           012         OTHER           01323         BUSINE           01823         BUSINE           01823         BUSINE           01823         BUSINE           01823         BUSINE           01824         PERSON           02         OTHER           01825         TALENT           010         PERSON           012         OTHER           01325         TALENT           014         PERSON           0152         TALENT           01825         TALENT           01826         HOMEB           01327         FRINGE           01328         FRINGE           014         PERSON           0152         S2           01         PERSON           012         OTHER           01327         SPECIAL           014         PERSON           0152         S2           013         FRINGE </th <th></th> <th></th> <th></th> <th></th> <th>FY 2024</th> <th>FY 2025</th> <th>Mayor</th> <th>FY25 Mayor</th>					FY 2024	FY 2025	Mayor	FY25 Mayor
01823         BUSINE           01         PERSON           01         PERSON           02         OTHER           02         OTHER           03         FRINGE           01823         BUSINE           01823         BUSINE           01823         BUSINE           01823         BUSINE           01823         BUSINE           01824         TALENT           01         PERSON           02         OTHER           01825         TALENT           01826         HOMEB           01827         TALENT           01828         FRINGE           01826         HOMEB           01827         SPECIAI           01826         HOMEB           01827         SPECIAI           01826         HOMEB           01827         SPECIAI           01828         SPECIAI           01829         SPECIAI           01820         OTHER I           012         ST           013         FRINGE           014         ST           015         ST           016 <t< th=""><th></th><th></th><th>FY 2022</th><th>FY 2023</th><th>Modified</th><th>Requested</th><th>Proposed</th><th>Prop. Vs FY24</th></t<>			FY 2022	FY 2023	Modified	Requested	Proposed	Prop. Vs FY24
01     PERSON       01     PERSON       02     OTHER       03     FRINGE       01823     BUSINE       01825     TALENT       01     PERSON       01     PERSON       03     FRINGE       012     OTHER       03     FRINGE       014     PERSON       02     OTHER       03     FRINGE       014     PERSON       03     FRINGE       014     PERSON       015     ST       015     FRINGE       014     PERSON       015     ST       015     FRINGE       014     PERSON       015     ST       015     ST       016     PERSON       017     PERSON       01826     HOMEB       01827     SPECIAI       01     PERSON       01     PERSON       01     PERSON       01     PERSON       01     PERSON       01     PERSON       02     OTHER       03     FRINGE       04     PERSON	Object#	# Object Description	Actuals	Actuals	Budget	Budget	Budget	Mod. Budget
01 PERSON 52 02 OTHER 03 FRINGE 01823 BUSINE 01825 BUSINE 01825 TALENT 02 OTHER 0120 TALENT 010 PERSON 02 OTHER 0120 FRINGE 0120 FRINGE	SINESS ED							
02         OTHER I           02         OTHER I           03         FRINGE           01823         BUSINE           01825         TALENT           01         PERSON           01         PERSON           01         PERSON           01         PERSON           01         PERSON           01         PERSON           012         OTHER I           013         FRINGE           0140         PERSON           0152         TALENT           01826         HOMEB           013         FRINGE           0140         PERSON           0152         SC           01         PERSON           013         FRINGE           014         PERSON           0152         SC           01         PERSON           52         SC           01         PERSON           52         SC           52         SC           01         PERSON           52         SC           52         SC           52         SC           52	51000	FULL TIME EARNED PAY	97,549	98,344	200,106	102,758	102,758	97,348
02     OTHER       02     OTHER       03     FRINGE       01823     BUSINE       01825     TALENT       01     PERSON       01     PERSON       01     FRINGE       01825     TALENT       01     PERSON       01825     TALENT       01826     HOMEB       01827     TALENT       01828     HOMEB       01820     FRINGE       01821     HOMEB       01822     HOMEB       01823     FRINGE       01824     HOMEB       01825     SC       03     FRINGE       01826     HOMEB       01827     SPECIAI       01828     HOMEB       01829     SE       01820     FRINGE       01821     SE       01822     SE       01     PERSON       01827     SE       01     PERSON       02     OTHER       03     FRINGE       03     FRINGE       03     FRINGE       03     FRINGE       03     FRINGE       04     OPERAT	RSONNEL SI	ERVICES	97,549	98,344	200,106	102,758	102,758	97,348
02 OTHER 52 53 53 54 54 54 55 55 56 57 57 57 57 57 57 57 57 57 57	51140	LONGEVITY PAY	2,400	2,200	3,500	0	0	3,500
03         FRINGE           01823         BUSINE           01823         TALENT           01825         TALENT           01         PERSON           02         OTHER           01325         FRINGE           014         PERSON           0152         TALENT           01         PERSON           012         SPECIAL           013         FRINGE           014         PERSON           015         SI           01         PERSON           01         PERSON           01         PERSON           01         PERSON           02         OTHER I           52         SI           52         SI           53         SI           54         SI           55	51154	UNUSED SICK TIME PAYOUT	1,950	0	0	0	0	0
03         FRINGE           01823         BUSINE           01823         TALENT           01825         TALENT           01         PERSON           02         OTHER           03         FRINGE           01         PERSON           02         OTHER           03         FRINGE           012         PERSON           03         FRINGE           014         PERSON           03         FRINGE           014         PERSON           03         FRINGE           014         PERSON           03         FRINGE           014         PERSON           035         FOINER           036         FRINGE           037         FRINGE           038         FRINGE           039         FRINGE           0300         FRINGE           031         PERSON           032         STECAN           033         FRINGE           034         PERSON           035         STECAN           036         STECAN           037         STECAN	HER PERSO	NNEL SERV	4,350	2,200	3,500	0	0	3,500
03         FRINGE           01823         BUSINE           01825         TALENT           01825         TALENT           01         PERSON           02         OTHER           03         FRINGE           01825         TALENT           02         OTHER           03         FRINGE           01825         TALENT           01826         HOMEB           01827         PERSON           03         FRINGE           014         PERSON           03         FRINGE           014         PERSON           03         FRINGE           014         PERSON           035         G1           014         PERSON           03         FRINGE           03         FRINGE           03         FRINGE           03         PERSON           03         PERSON           03         PERSON           03         PERSON           03         FRINGE           03         FRINGE           03         FRINGE           03         FRINGE	52360	MEDICARE	1,438	1,353	2,972	1,429	1,429	1,543
03         FRINGE           01823         BUSINE           01825         TALENT           01         PERSON           02         OTHER           03         FRINGE           01825         TALENT           02         OTHER           03         FRINGE           01825         TALENT           01826         HOMEB           01827         SECON           03         FRINGE           014         PERSON           03         FRINGE           012         OTHER           013         PERSON           014         PERSON           015         SECON           016         PERSON           017         PERSON           01826         HOMEB           01827         SPECIAI           52         SE           01         PERSON           52         SE           01         PERSON           52         SE           52         SE           52         SE           53         SE           54         SE           52	52385	SOCIAL SECURITY	0	0	4,852	0	0	4,852
01823         BUSINE           01825         TALENT           01205         TALENT           01         PERSON           02         OTHER I           03         FRINGE           01825         TALENT           01826         FRINGE           01827         TALENT           01828         HOMEB           01327         FRINGE           01826         HOMEB           01827         SPECIAI           01827         SPECIAI           01827         SPECIAI           01827         SPECIAI           01827         SPECIAI           01827         SPECIAI           012         OTHER I           013         FRINGE           014         PERSON           015         S2           02         OTHER I           03         FRINGE           03         FRINGE           03         FRINGE           03         FRINGE           03         FRINGE           52         S2           03         FRINGE           52         S2           52         S2 <td>52917</td> <td>HEALTH INSURANCE CITY SHARE</td> <td>20,675</td> <td>14,394</td> <td>24,406</td> <td>15,061</td> <td>15,061</td> <td>9,345</td>	52917	HEALTH INSURANCE CITY SHARE	20,675	14,394	24,406	15,061	15,061	9,345
01825         TALENT           01         PERSON           01         PERSON           02         OTHER           03         FRINGE           01825         TALENT           01826         HOMEB           013         FRINGE           01425         TALENT           01826         HOMEB           01827         SPECIAL           01828         HOMEB           01829         FRINGE           01820         PERSON           01821         SPECIAL           018225         SI           01826         HOMEB           01827         SPECIAL           01828         FRINGE           01829         SI           01         PERSON           51         SI           02         OTHER I           52         SI           03         FRINGE           52         SI           52         SI           53         SI           54         SI           52         SI           53         SI           54         SI           54 <td>NGE BENEF</td> <td>FITS</td> <td>22,112</td> <td>15,747</td> <td>32,230</td> <td>16,490</td> <td>16,490</td> <td>15,740</td>	NGE BENEF	FITS	22,112	15,747	32,230	16,490	16,490	15,740
52 01 PERSON 52 02 OTHER 03 FRINGE 01825 TALENT 01826 HOMEB 01826 HOMEB 01827 SECIAL 01827 SECIAL 01828	SINESS ED		124,011	116,290	235,836	119,248	119,248	116,588
01 PERSON 52 02 OTHER I 52 52 52 03 FRINGE 01825 TALENT 01826 HOMEB 01826 HOMEB 01826 HOMEB 01827 SPECIAL 01 PERSON 01 PERSON 52 53 01 PERSON 53 53 01 PERSON 53 53 01 PERSON 53 53 01 PERSON 53 53 01 PERSON 53 53 01 PERSON 53 53 01 PERSON 53 53 53 02 OTHER I 53 53 53 03 FRINGE 54 53 54 54 54 54 54 54 54 54 54 54 54 54 54	LENTED							
02 OTHER 1 52 52 53 52 53 53 54 54 54 54 54 54 55 55 55 55 55 55 55	51000	FULL TIME EARNED PAY	156,610	189,589	193,720	207,196	207,196	-13,476
02 OTHER 52 03 FRINGE 01825 TALENT 01826 HOMEB 01826 HOMEB 01826 FRINGE 01826 FRINGE 01827 SPECIAL 01826 SPECIAL 01827 SPECIAL 01828 SPECIAL 01888 SPECIAL 018	RSONNEL SI	ERVICES	156,610	189,589	193,720	207,196	207,196	-13,476
03 FRINGE 01825 TALENT 01826 HOMEB 01826 HOMEB 01826 HOMEB 01826 HOMEB 01826 HOMEB 01827 SPECIAL 01 PERSON 01 PERSON 01 PERSON 02 OTHER I 52 52 02 OTHER I 52 52 03 FRINGE 52 52 03 FRINGE 52 52 03 FRINGE 52 52 52 03 FRINGE	51140	LONGEVITY PAY	0	2,100	2,100	2,100	2,100	0
03         FRINGE           01825         TALENT           01826         HOMEB           01327         PERSON           013         FRINGE           01326         HOMEB           01327         FRINGE           01326         FRINGE           01327         SPECIAI           01327         SPECIAI           01327         OTHER I           013         FRINGE           014         PERSON           02         OTHER I           03         FRINGE           03         FRINGE           03         FRINGE           04         OPERAT	HER PERSO	NNEL SERV	0	2,100	2,100	2,100	2,100	0
03         FRINGE           01825         TALENT           01826         HOMEB           013         PERSON           03         FRINGE           01826         HOMEB           01827         SPECIAL           01827         SPECIAL           01827         SPECIAL           01827         SPECIAL           01827         SPECIAL           01         PERSON           02         OTHER I           03         FRINGE           03         FRINGE           03         FRINGE           04         OPERAT	52360	MEDICARE	2,113	2,518	2,662	2,650	2,650	12
01825 TALENT 01826 HOMEB 52 01 PERSON 52 53 03 FRINGE 01826 HOMEB 01827 SPECIAI 53 53 01 PERSON 53 53 01 PERSON 53 53 02 OTHER I 53 53 53 53 53 53 53 53 53 54 54 54 54 54 54 54 54 54 54 54 54 54	52917	HEALTH INSURANCE CITY SHARE	40,542	64,898	69,214	85,694	85,694	-16,480
01826 HOMEB 52 01 PERSON 52 53 03 FRINGE 01826 HOMEB 01827 SPECIAL 53 01 PERSON 53 01 PERSON 53 02 OTHER I 53 53 02 OTHER 5 53 53 03 FRINGE 54 54 54 54 54 54 54 54 54 54	NGE BENEF	FITS	42,654	67,416	71,876	88,344	88,344	-16,469
01 PERSON 03 FRINGE 01826 HOMEB 01827 SPECIAL 01827 SPECIAL 01828 SPECIAL 0	LENTED		199,264	259,105	267,696	297,640	297,640	-29,944
01 PERSON 52 03 FRINGE 01826 HOMEB 01827 SPECIAL 52 01 PERSON 52 01 PERSON 52 52 02 OTHER I 52 52 03 FRINGE 54 54 54 54 54 54 54 54 54 54	MEBOUND	)	-					
03 FRINGE 01826 HOMEB 01827 SPECIAL 52 53 01 PERSON 52 53 02 OTHER I 53 54 55 55 55 55 55 55 55 55 55 55 55 55	51026	FT HOME BOUND PAY	66,626	102,750	92,512	75,096	75,096	17,415
03 FRINGE 01826 HOMEB 01827 SPECIAI 01827 SPECIAI 01 PERSON 01 PERSON 02 OTHER I 02 OTHER I 03 FRINGE 03 FRINGE 54 54 04 OPERAT	RSONNEL SI		66,626	102,750	92,512	75,096	75,096	17,415
03         FRINGE           01826         HOMEB           01827         SPECIAI           018         SPECIAI           01         PERSON           01         PERSON           02         OTHER I           03         FRINGE           52         52           03         FRINGE           54         54	52360	MEDICARE	933	1,437	1,324	1,068	1,068	256
01826 HOMEB 01827 SPECIAI 53 55 01 PERSON 53 53 52 02 OTHER I 52 52 52 03 FRINGE 54 54 54 04 OPERAT	52385	SOCIAL SECURITY	0	111	, 0	, 0	, 0	0
01827 SPECIAI 52 52 01 PERSON 52 52 02 OTHER 52 52 52 03 FRINGE 54 54 04 OPERAT	NGE BENEF	ITS	933	1,548	1,324	1,068	1,068	256
5: 5: 01 PERSON 5: 5: 02 OTHER 1 5: 5: 03 FRINGE 5: 03 FRINGE 5: 04 OPERAT	MEBOUND	)	67,559	104,298	93,835	76,164	76,164	17,672
5: 01 PERSON 5: 5: 5: 02 OTHER 1 5: 5: 5: 5: 5: 03 FRINGE 5: 5: 5: 5: 5: 5: 5: 5: 5: 5: 5: 5: 5:	ECIAL EDUC	ATION						
01 PERSON 52 52 02 OTHER 1 52 52 52 52 52 52 52 52 52 52 52 52 52	51000	FULL TIME EARNED PAY	11,139,362	11,625,600	10,472,604	10,659,486	10,659,486	-186,882
5: 5: 02 OTHER I 52 52 52 52 53 03 FRINGE 54 54 04 OPERAT	51026	FT HOME BOUND PAY	166,273	134,225	84,038	142,352	142,352	-58,314
5: 52 02 OTHER I 52 52 52 52 03 FRINGE 54 54 04 OPERAT	RSONNEL SI	ERVICES	11,305,635		10,556,642	10,801,838	10,801,838	-245,196
52 02 OTHER 1 52 52 52 52 52 03 FRINGE 54 54 04 OPERAT	51140	LONGEVITY PAY	44,600	70,100	66,300	47,400	47,400	18,900
02 OTHER 1 52 52 52 52 52 03 FRINGE 54 54 04 OPERAT	51154	UNUSED SICK TIME PAYOUT	21,775	45,175	0	0	0	0
02 OTHER 1 52 52 52 52 52 03 FRINGE 54 54 04 OPERAT	51404	TRAVEL ALLOWANCE/STIPENDS	425	450	475	250	250	225
52 52 52 52 52 52 03 FRINGE 54 54 04 OPERAT	HER PERSO	NNEL SERV	66,800	115,725	66,775	47,650	47,650	19,125
52 52 03 FRINGE 54 54 04 OPERAT	52360	MEDICARE	151,097	157,428	147,330	144,727	144,727	2,603
52 52 03 FRINGE 54 54 04 OPERAT	52385	SOCIAL SECURITY	18,319	6,398	5,531	3,918	3,918	
52 52 03 FRINGE 54 04 OPERAT	52397	UNEMPLOYMENT	31,751	4,114	1,806	0	0	1,806
52 03 FRINGE 54 54 04 OPERAT	52504	MERF PENSION EMPLOYER CONT	0	, 69	0	69	69	-69
03 FRINGE 54 54 04 OPERAT	52917	HEALTH INSURANCE CITY SHARE	2,497,917	2,705,275	2,434,362	2,872,320	2,872,320	-437,957
54 54 04 OPERAT	NGE BENEF		2,699,084	2,873,284	2,589,030	3,021,033	3,021,033	
54 04 OPERAT	54580	SCHOOL SUPPLIES	0	0	1,142	1,142	1,142	
04 OPERAT	54675	OFFICE SUPPLIES	1,017	434	1,055	1,055	1,055	0
		LEXPENSES	1,017	434	2,197	2,197	2,197	0
<b>5</b> 1	55540	BOE TUITION	19,677,048		19,488,407	15,065,763	15,065,763	
	55540 56115	HUMAN SERVICES	63,742	61,188	100,000	300,000	300,000	
	56130	LEGAL SERVICES	40,951	42,178	105,506	50,000	50,000	
	56155	MEDICAL SERVICES	2,874,817	2,697,259	2,832,122	2,250,000	2,250,000	582,122
	ECIAL SERVI		2,674,617			17,665,763	17,665,763	4,860,272
01827 SPECIAL			36,729,094		35,740,678	31,538,481	<b>31,538,481</b>	4,800,272

					FY 2024	FY 2025	FY 2025 Mayor	•
Org#	Object#	# Object Description	FY 2022 Actuals	FY 2023 Actuals	Modified Budget	Requested Budget	•	Prop. Vs FY24 Mod. Budget
	SPECIAL ED AI		Actuals	Actuals	Duugei	Duuget	Duuget	wou. Duuget
01979	51000	FULL TIME EARNED PAY	698,945	872,233	635,215	642,636	642,636	-7,421
01	PERSONNEL S		698,945 698,945	872,233	635,215	642,636 642,636	642,636	-7,421 -7,421
01							,	-7,421 200
	51140 51400		3,600	3,600	3,800	3,600	3,600	
		GENERAL STIPENDS	10,000	7,177	7,536	10,500	10,500	-2,964
00	51404	TRAVEL ALLOWANCE/STIPENDS	1,900	2,380	2,600	980	980	1,620
02	OTHER PERSO		15,500	13,157	13,936	15,080	15,080	-1,144
	52360	MEDICARE	7,978	12,557	9,080	8,957	8,957	123
	52917		54,320	88,150	68,060	64,628	64,628	3,432
03	FRINGE BENE		62,298	100,706	77,139	73,585	73,585	3,554
	SPECIAL ED AL		776,743	986,097	726,290	731,301	731,301	-5,011
01829	SPECIAL ED AI							
	51000	FULL TIME EARNED PAY	2,797,966	3,016,099	3,214,480	3,328,336	3,328,336	-113,856
01	PERSONNEL S		2,797,966	3,016,099	3,214,480	3,328,336	3,328,336	-113,856
	51106	REGULAR STRAIGHT OVERTIME	95	0	0	0	0	0
	51108	REGULAR 1.5 OVERTIME PAY	119	0	0	0	0	0
	51140	LONGEVITY PAY	66,568	61,263	196,025	69,120	69,120	126,905
	51318	PERSONAL DAY PAYOUT RETIREMENT	100	421	0	0	0	0
	51400	GENERAL STIPENDS	0	0	2,795	0	0	2,795
02	OTHER PERSO		66,883	61,684	198,820	69,120	69,120	129,700
	52360	MEDICARE	36,324	39,303	46,596	44,244	44,244	2,352
	52385	SOCIAL SECURITY	10,878	20,418	12,975	22,889	22,889	-9,914
	52397	UNEMPLOYMENT	6,118	7,163	7,593	7,163	7,163	430
	52504	MERF PENSION EMPLOYER CONT	510,160	584,565	666,171	681,506	688,088	-21,918
	52917	HEALTH INSURANCE CITY SHARE	908,737	899,629	889,414	997,919	997,919	-108,506
	52920	HEALTH BENEFITS BUYOUT	4,917	11,083	12,917	12,333	12,333	583
03	FRINGE BENE	FITS	1,477,133	1,562,162	1,635,666	1,766,055	1,772,637	-136,971
01829	SPECIAL ED AI	DES	4,341,981	4,639,944	5,048,966	5,163,511	5,170,093	-121,127
01830	SPECIAL ED CL	ERICALS						
	51000	FULL TIME EARNED PAY	247,875	249,143	181,847	178,423	178,423	3,424
01	PERSONNEL S	ERVICES	247,875	249,143	181,847	178,423	178,423	3,424
	51106	REGULAR STRAIGHT OVERTIME	0	0	669	0	0	669
	51108	<b>REGULAR 1.5 OVERTIME PAY</b>	0	0	139	0	0	139
	51140	LONGEVITY PAY	4,690	4,900	5,090	3,410	3,410	1,680
	51154	UNUSED SICK TIME PAYOUT	0	0	133	0	0	133
	51156	UNUSED VACATION TIME PAYOU	0	1,208	0	0	0	0
	51314	UNUSED VACATION PAY RETIREMENT	0	0	431	0	0	431
	51318	PERSONAL DAY PAYOUT RETIREMENT	0	421	164	421	421	-257
	51400	GENERAL STIPENDS	0	1,000	1,050	0	0	1,050
02	OTHER PERSO		4,690	7,530	7,676	3,831	3,831	3,845
	52360	MEDICARE	3,424	3,443	2,613	2,499	2,499	5,045 114
	52385	SOCIAL SECURITY	698	139	2,019	4,057	4,057	-4,057
	52505	MERF PENSION EMPLOYER CONT	46,145	54,497	38,281	37,076	37,439	-,037 842
	52917	HEALTH INSURANCE CITY SHARE	77,031	83,060	59,006	56,951	56,951	2,055
	52917	HEALTH BENEFITS BUYOUT	167	42	0	292	292	-292
			127,465		99,899			
03	FRINGE BENE	FITS	1 / / / / / / / / / / / / / / / / / / /	141,181	uu vuu	100,875	101,238	-1,339

							FY 2025	
					FY 2024	FY 2025	Mayor	FY25 Mayor
			FY 2022	FY 2023	Modified	Requested	•	Prop. Vs FY24
Org#	Object		Actuals	Actuals	Budget	Budget	Budget	Mod. Budget
01831			400.054	250 200	202 722	250.000	250 200	
	51100	PT TEMP/SEASONAL EARNED PA	193,354	258,298	202,738	258,298	258,298	-55,560
01	PERSONNEL S		193,354	258,298	202,738	258,298	258,298	-55,560
	52360	MEDICARE	2,635	3,689	2,922	3,689	3,689	-767
	52385	SOCIAL SECURITY	327	1,333	426	1,333	1,333	-907
	52504	MERF PENSION EMPLOYER CONT	6,872	12,429	9,541	12,429	12,429	-2,887
03	FRINGE BENE		9,834	17,451	12,890	17,451	17,451	-4,561
	56115	HUMAN SERVICES	1,099	92,034	127,842	90,846	90,846	36,996
05	SPECIAL SERV		1,099	92,034	127,842	90,846	90,846	36,996
		CATION EXTENDED YEA	204,287	367,783	343,469	366,595	366,595	-23,125
01832		NTRAL HIGH SCHOOL						
	51000	FULL TIME EARNED PAY	272,329	271,321	184,757	144,884	144,884	39,873
01	PERSONNEL S		272,329	271,321	184,757	144,884	144,884	39,873
	51140	LONGEVITY PAY	2,770	4,140	1,610	2,840	2,840	-1,230
	51154	UNUSED SICK TIME PAYOUT	0	9,425	0	0	0	0
	51404	TRAVEL ALLOWANCE/STIPENDS	500	850	950	300	300	650
02	OTHER PERSO	NNEL SERV	3,270	14,415	2,560	3,140	3,140	-580
	52360	MEDICARE	2,405	2,327	2,578	1,981	1,981	597
	52504	MERF PENSION EMPLOYER CONT	10,056	10,495	10,600	12,621	12,621	-2,020
	52917	HEALTH INSURANCE CITY SHARE	45,084	57,411	50,479	28,934	28,934	21,545
03	FRINGE BENE	FITS	57,545	70,232	63,657	43,536	43,536	20,122
01832	HEARING-CEN	ITRAL HIGH SCHOOL	333,143	355,968	250,974	191,560	191,560	59,414
01834	CENTRAL AT N	NGHT-CENTRAL						
	51140	LONGEVITY PAY	0	0	5,000	0	0	5,000
02	OTHER PERSO	NNEL SERV	0	0	5,000	0	0	5,000
	52360	MEDICARE	0	0	26	0	0	26
03	FRINGE BENE	FITS	0	0	26	0	0	26
01834	CENTRAL AT N	NGHT-CENTRAL	0	0	5,026	0	0	5,026
01835	VOCATIONAL	AQUA-AQUACULTURE						
	51000	FULL TIME EARNED PAY	1,329,826	1,330,713	1,384,096	1,446,988	1,446,988	-62,892
	51100	PT TEMP/SEASONAL EARNED PA	0	192	0	0	0	0
01	PERSONNEL S	ERVICES	1,329,826	1,330,905	1,384,096	1,446,988	1,446,988	-62,892
	51108	<b>REGULAR 1.5 OVERTIME PAY</b>	0	0	112	0	0	112
	51122	SHIFT 2 - 1.5X OVERTIME	0	0	117	0	0	117
	51140	LONGEVITY PAY	10,500	9,000	6,300	9,000	9,000	-2,700
	51154	UNUSED SICK TIME PAYOUT	22,001	11,375	0	11,375	11,375	-11,375
	51400	GENERAL STIPENDS	23,346	20,855	21,898	34,843	34,843	-12,944
	51404	TRAVEL ALLOWANCE/STIPENDS	0	1,551	850	1,001	1,001	-151
02	OTHER PERSO	•	55,847	42,782	29,277	56,219	56,219	-26,942
	52360	MEDICARE	15,121	17,447	19,163	18,405	18,405	758
	52385	SOCIAL SECURITY	1,426	0	0	0	10,100	0
	52505	MERF PENSION EMPLOYER CONT	1,420	0	47	0	0	47
	52917	HEALTH INSURANCE CITY SHARE	230,268	200,016	208,436	248,089	248,089	-39,653
03	FRINGE BENE		230,208	200,010	208,430	248,089	248,089	-38,849
05								-36,649
	53050	PROPERTY RENTAL/LEASE	8,000	8,000	8,000	8,000	8,000	
	53420		49,529	63,506	92,110	48,583	48,583	43,527
	53605	MEMBERSHIP/REGISTRATION FEES	0	1,295	2,495	1,400	1,400	1,095
	54555	COMPUTER SUPPLIES	70,221	89,514	5,091	65,233	65,233	-60,143
		SCHOOL SUPPLIES	32,663	12,742	8,300	13,699	13,699	-5,399
	54580	DIFCE		0	0	3,891	3,891	-3,891
	54610	DIESEL	560					
	54610 54615	GASOLINE	1,826	2,463	2,800	3,500	3,500	-700
	54610 54615 54640		1,826 3,832	2,463 4,550	250	3,500 2,650	3,500 2,650	-700 -2,400
	54610 54615	GASOLINE	1,826	2,463		3,500	3,500	-700

56170         OTHER MAINTENANCE & REPAIR S         65,565         37,378           56180         OTHER SERVICES         38,931         32,863           56240         TRANSPORTATION SERVICES         64,935         79,035           05         SPECIAL SERVICES         -2,118,475         -1,850,343           01835         VOCATIONAL AQUACULTURE         -28,212         3,155           01836         AQUACULTURE SPT STAFF         -1,850,343         34,853           51000         FULL TIME EARNED PAY         231,172         243,893           51100         PT TEMP/SEASONAL EARNED PAY         231,172         243,893           51100         PT TEMP/SEASONAL EARNED PAY         232,288         244,679           51106         REGULAR STRAIGHT OVERTIME         101         198           51108         REGULAR 1.5 OVERTIME PAY         8,089         13,676	<b>FY 2024</b> <b>Modified</b> <b>Budget</b> 5,400 10,496	FY 2025 Requested Budget 3,574	•	FY25 Mayor Prop. Vs FY24
Org#         Object#         Object Description         Actuals         Actuals           54675         OFFICE SUPPLIES         5,186         7,239           54680         OTHER SUPPLIES         15,633         26,527           54725         POSTAGE         0         0           54760         TEXTBOOKS         15,602         0           55205         TRANSPORTATION EQUIPMENT         5,112         0           04         OPERATIONAL EXPENSES         297,776         262,349           55540         BOE TUITION         -2,287,906         -1,999,619           56170         OTHER MAINTENANCE & REPAIR S         65,565         37,378           56180         OTHER SERVICES         38,931         32,863           56240         TRANSPORTATION SERVICES         64,935         79,035           05         SPECIAL SERVICES         -2,118,475         -1,850,343           01835         VOCATIONAL AQUACULTURE         -188,212         3,155           01836         AQUACULTURE SPT STAFF         1,115         786           01         PERSONNEL SERVICES         232,288         244,679           51100         FULL TIME EARNED PAY         232,288         244,679           51	<b>Budget</b> 5,400	Budget	•	•
54675         OFFICE SUPPLIES         5,186         7,239           54680         OTHER SUPPLIES         15,633         26,527           54725         POSTAGE         0         0           54760         TEXTBOOKS         15,602         0           5205         TRANSPORTATION EQUIPMENT         5,112         0           04         OPERATIONAL EXPENSES         297,776         262,349           55540         BOE TUITION         -2,287,906         -1,999,619           56170         OTHER MAINTENANCE & REPAIR S         65,565         37,378           56180         OTHER SERVICES         38,931         32,863           56240         TRANSPORTATION SERVICES         64,935         79,035           05         SPECIAL SERVICES         -2,118,475         -1,850,343           01836         AQUACULTURE SPT STAFF         -1,850,343         31,555           01836         AQUACULTURE SPT STAFF         231,172         243,893           51100         FULL TIME EARNED PAY         231,172         243,893           51100         PUL TIMP/SEASONAL EARNED PA         1,115         786           01         PERSONNEL SERVICES         232,288         244,679           51106	5,400		Budget	Mad Do 1
54680         OTHER SUPPLIES         15,633         26,527           54725         POSTAGE         0         0           54760         TEXTBOOKS         15,602         0           55205         TRANSPORTATION EQUIPMENT         5,112         0           04         OPERATIONAL EXPENSES         297,776         262,349           55540         BOE TUITION         -2,287,906         -1,999,619           56170         OTHER MAINTENANCE & REPAIR S         65,565         37,378           56180         OTHER SERVICES         38,931         32,863           56240         TRANSPORTATION SERVICES         64,935         79,035           05         SPECIAL SERVIES         -2,118,475         -1,850,343           01835         VOCATIONAL AUACULTURE         -188,212         3,155           01836         AQUACULTURE SPT STAFF         211,00         FULL TIME EARNED PAY         231,172         243,893           010         FURSONNEL SERVICES         232,288         244,679         31106         REGULAR STRAIGHT OVERTIME         101         198           51106         REGULAR STRAIGHT OVERTIME PAY         8,089         13,676         34,676		2 57/		Mod. Budget
54725         POSTAGE         0         0           54760         TEXTBOOKS         15,602         0           55205         TRANSPORTATION EQUIPMENT         5,112         0           04         OPERATIONAL EXPENSES         297,776         262,349           55540         BOE TUITION         -2,287,906         -1,999,619           56170         OTHER MAINTENANCE & REPAIR S         65,565         37,378           56180         OTHER SERVICES         38,931         32,863           56240         TRANSPORTATION SERVICES         64,935         79,035           05         SPECIAL SERVICES         -2,118,475         -1,850,343           01835         VOCATIONAL AQUACULTURE         -188,212         3,155           01836         AQUACULTURE SPT STAFF         -1,850,343         51100           51100         FUT EMP/SEASONAL EARNED PAY         231,172         243,893           51100         PT TEMP/SEASONAL EARNED PA         1,115         786           01         PERSONNEL SERVICES         232,288         244,679           51106         REGULAR STRAIGHT OVERTIME         101         198           51108         REGULAR 1.5 OVERTIME PAY         8,089         13,676	10,496	5,574	3,574	1,826
54760         TEXTBOOKS         15,602         0           55205         TRANSPORTATION EQUIPMENT         5,112         0           04         OPERATIONAL EXPENSES         297,776         262,349           55540         BOE TUITION         -2,287,906         -1,999,619           56170         OTHER MAINTENANCE & REPAIR S         65,565         37,378           56180         OTHER SERVICES         38,931         32,863           56240         TRANSPORTATION SERVICES         64,935         79,035           05         SPECIAL SERVICES         -2,118,475         -1,850,343           01835         VOCATIONAL AQUACULTURE         -188,212         3,155           01836         AQUACULTURE SPT STAFF         51000         FULL TIME EARNED PAY         231,172         243,893           010         PERSONNEL SERVICES         232,288         244,679         51106         REGULAR STRAIGHT OVERTIME         101         198           51100         REGULAR STRAIGHT OVERTIME PAY         8,089         13,676         13,676		32,812	32,812	-22,316
55205         TRANSPORTATION EQUIPMENT         5,112         0           04         OPERATIONAL EXPENSES         297,776         262,349           55540         BOE TUITION         -2,287,906         -1,999,619           56170         OTHER MAINTENANCE & REPAIR S         65,565         37,378           56180         OTHER SERVICES         38,931         32,863           56240         TRANSPORTATION SERVICES         64,935         79,035           05         SPECIAL SERVIE         -2,118,475         -1,850,343           01835         VOCATIONAL AUACULTURE         -2,218,475         -1,850,343           01836         AQUACULTURE         -2,218,475         -2,43,893           01837         S1000         FULL TIME EARNED PAY         231,172         243,893           0130         FULL TIME EARNED PAY         231,172         243,893           014         PERSONNEL SERVICES         232,288         244,679           51100         REGULAR STRAIGHT OVERTIME         101         198           51108         REGULAR 1.5 OVERTIME PAY         8,089         13,676	13	201	201	-188
04         OPERATIONAL EXPENSES         297,776         262,349           55540         BOE TUITION         -2,287,906         -1,999,619           56170         OTHER MAINTENANCE & REPAIR S         65,565         37,378           56180         OTHER SERVICES         38,931         32,863           56240         TRANSPORTATION SERVICES         64,935         79,035           05         SPECIAL SERVICES         -2,118,475         -1,850,343           01835         VOCATIONAL AQUACULTURE         -28,212         3,155           01836         AQUACULTURE SPT STAFF         231,172         243,893           51100         PT TEMP/SEASONAL EARNED PAY         231,172         243,893           013         PERSONNEL SERVICES         232,288         244,679           51106         REGULAR STRAIGHT OVERTIME         101         198           51108         REGULAR 1.5 OVERTIME PAY         8,089         13,676	0	17,466	17,466	-17,466
55540         BOE TUITION         -2,287,906         -1,999,619           56170         OTHER MAINTENANCE & REPAIR S         65,565         37,378           56180         OTHER SERVICES         38,931         32,863           56240         TRANSPORTATION SERVICES         64,935         79,035           05         SPECIAL SERVICES         -2,118,475         -1,850,343           01835         VOCATIONAL AQUACULTURE         -188,212         3,155           01836         AQUACULTURE SPT STAFF         51000         FULL TIME EARNED PAY         231,172         243,893           51100         PT TEMP/SEASONAL EARNED PAY         231,175         786           01         PERSONNEL SERVICES         232,288         244,679           51106         REGULAR STRAIGHT OVERTIME         101         198           51108         REGULAR 1.5 OVERTIME PAY         8,089         13,676	0	15,000	15,000	-15,000
56170         OTHER MAINTENANCE & REPAIR S         65,565         37,378           56180         OTHER SERVICES         38,931         32,863           56240         TRANSPORTATION SERVICES         64,935         79,035           05         SPECIAL SERVICES         -2,118,475         -1,850,343           01835         VOCATIONAL AQUACULTURE         -288,212         3,155           01836         AQUACULTURE SPT STAFF         -1,850,343         34,893           51100         FULL TIME EARNED PAY         231,172         243,893           51100         PT TEMP/SEASONAL EARNED PAY         1,115         786           01         PERSONNEL SERVICES         232,288         244,679           51106         REGULAR STRAIGHT OVERTIME         101         198           51108         REGULAR 1.5 OVERTIME PAY         8,089         13,676	162,455	270,403	270,403	-107,948
56180         OTHER SERVICES         38,931         32,863           56240         TRANSPORTATION SERVICES         64,935         79,035           05         SPECIAL SERVICES         -2,118,475         -1,850,343           01835         VOCATIONAL AQUACULTURE         -2,118,475         -1,850,343           01836         AQUACULTURE SPT STAFF         -2         -	-1,739,464	-1,998,615	-1,998,615	259,151
56240         TRANSPORTATION SERVICES         64,935         79,035           05         SPECIAL SERVICES         -2,118,475         -1,850,343           01835         VOCATIONAL AQUACULTURE         -188,212         3,155           01836         AQUACULTURE SPT STAFF         51000         FULL TIME EARNED PAY         231,172         243,893           51100         PT TEMP/SEASONAL EARNED PAY         1,115         786           01         PERSONNEL SERVICES         232,288         244,679           51106         REGULAR STRAIGHT OVERTIME         101         198           51108         REGULAR 1.5 OVERTIME PAY         8,089         13,676	26,000	37,134	37,134	-11,134
05         SPECIAL SERVICES         -2,118,475         -1,850,343           01835         VOCATIONAL AQUACULTURE         -188,212         3,155           01836         AQUACULTURE SPT STAFF         -231,172         243,893           51100         FULL TIME EARNED PAY         231,172         243,893           01         PERSONNEL SERVICES         232,288         244,679           51106         REGULAR STRAIGHT OVERTIME         101         198           51108         REGULAR 1.5 OVERTIME PAY         8,089         13,676	20,000	19,288	19,288	712
01835         VOCATIONAL AQUACULTURE         -188,212         3,155           01836         AQUACULTURE SPT STAFF         -188,212         3,155           51000         FULL TIME EARNED PAY         231,172         243,893           51100         PT TEMP/SEASONAL EARNED PA         1,115         786           01         PERSONNEL SERVICES         232,288         244,679           51106         REGULAR STRAIGHT OVERTIME         101         198           51108         REGULAR 1.5 OVERTIME PAY         8,089         13,676	70,424	70,424	70,424	0
01836         AQUACULTURE SPT STAFF           51000         FULL TIME EARNED PAY         231,172         243,893           51100         PT TEMP/SEASONAL EARNED PA         1,115         786           01         PERSONNEL SERVICES         232,288         244,679           51106         REGULAR STRAIGHT OVERTIME         101         198           51108         REGULAR 1.5 OVERTIME PAY         8,089         13,676	-1,623,040	-1,871,770	-1,871,770	248,730
51000         FULL TIME EARNED PAY         231,172         243,893           51100         PT TEMP/SEASONAL EARNED PA         1,115         786           01         PERSONNEL SERVICES         232,288         244,679           51106         REGULAR STRAIGHT OVERTIME         101         198           51108         REGULAR 1.5 OVERTIME PAY         8,089         13,676	180,432	168,333	168,333	12,099
51100         PT TEMP/SEASONAL EARNED PA         1,115         786           01         PERSONNEL SERVICES         232,288         244,679           51106         REGULAR STRAIGHT OVERTIME         101         198           51108         REGULAR 1.5 OVERTIME PAY         8,089         13,676				
01         PERSONNEL SERVICES         232,288         244,679           51106         REGULAR STRAIGHT OVERTIME         101         198           51108         REGULAR 1.5 OVERTIME PAY         8,089         13,676	249,093	252,696	252,696	-3,603
51106         REGULAR STRAIGHT OVERTIME         101         198           51108         REGULAR 1.5 OVERTIME PAY         8,089         13,676	1,067	786	786	281
51108 REGULAR 1.5 OVERTIME PAY 8,089 13,676	250,159	253,482	253,482	-3,323
	4,918	198	198	4,720
	2,272	13,726	13,726	-11,454
51140 LONGEVITY PAY 1,967 1,050	1,125	1,900	1,900	-775
51154 UNUSED SICK TIME PAYOUT 8,661 0	0	0	0	0
51314 UNUSED VACATION PAY RETIREMENT 3,390 0	0	0	0	0
51318 PERSONAL DAY PAYOUT RETIREMENT 210 0	0	0	0	0
51400 GENERAL STIPENDS 3,754 1,533	1,610	3,942	3,942	-2,332
<b>02 OTHER PERSONNEL SERV</b> 26,173 16,457	9,925	19,766	19,766	-9,841
52360 MEDICARE 3,640 3,606	3,619	3,482	3,482	137
52385 SOCIAL SECURITY 1,597 264	104	297	297	-192
52504 MERF PENSION EMPLOYER CONT 41,257 55,655	52,451	51,913	52,421	30
52917 HEALTH INSURANCE CITY SHARE 19,200 34,848	35,925	37,699	37,699	-1,774
52920 HEALTH BENEFITS BUYOUT 1,083 1,000	1,000	1,000	1,000	0
<b>03 FRINGE BENEFITS</b> 66,777 95,372	93,100	94,391	94,899	-1,799
01836 AQUACULTURE SPT STAFF 325,238 356,508	353,184	367,638	368,146	-14,962
01837 VOCATIONAL AGRICULTURE				
55540 BOE TUITION 307,035 300,702	310,918	378,855	378,855	-67,937
56240 TRANSPORTATION SERVICES 141,816 151,200	135,000	135,000	135,000	0
<b>05 SPECIAL SERVICES</b> 448,851 451,902	445,918	513,855	513,855	-67,937
01837 VOCATIONAL AGRICULTURE 448,851 451,902	445,918	513,855	513,855	-67,937
01838 MAGNET HIGH SCHOOLS	•	, -	, -	0
51000 FULL TIME EARNED PAY 0 0	0	0	0	0
01 PERSONNEL SERVICES 0 0	0	0	0	0
55540 BOE TUITION 0 0	0	0	0	0
05 SPECIAL SERVICES 0 0				
01838 MAGNET HIGH SCHOOLS 0 0	0	0	0	0

					FY 2024	FY 2025	FY 2025 Mayor	FY25 Mayor
			FY 2022	FY 2023	Modified	Requested	•	Prop. Vs FY24
Org#	Object	# Object Description	Actuals	Actuals	Budget	Budget	•	Mod. Budget
01839	DISCOVERY N	IAGNET						0
	51000	FULL TIME EARNED PAY	227,057	113,299	277,538	257,859	257,859	19,679
01	PERSONNEL S	ERVICES	227,057	113,299	277,538	257,859	257,859	19,679
	51140	LONGEVITY PAY	2,700	3,600	2,700	3,600	3,600	-900
02	OTHER PERSO	NNEL SERV	2,700	3,600	2,700	3,600	3,600	-900
	52360	MEDICARE	5,122	3,451	3,813	3,443	3,443	370
	52917	HEALTH INSURANCE CITY SHARE	98,414	80,403	69,322	71,545	71,545	-2,223
03	FRINGE BENE	FITS	103,536	83,854	73,135	74,988	74,988	-1,853
01839	DISCOVERY N	IAGNET	333,294	200,753	353,372	336,447	336,447	16,925
01840	6 TO 6 MAGN	ET SCHOOL						
	55540	BOE TUITION	1,172,521	1,153,789	1,211,478	956,400	956,400	255,078
	56240	TRANSPORTATION SERVICES	223,465	233,330	225,193	216, 193	216,193	9,000
05	SPECIAL SERV	ICES	1,395,986	1,387,119	1,436,672	1,172,593	1,172,593	264,078
01840	6 TO 6 MAGN	ET SCHOOL	1,395,986	1,387,119	1,436,672	1,172,593	1,172,593	264,078
01841	<b>REG CTR FOR</b>	PERFORMING ARTS						0
	55540	BOE TUITION	191,700	191,130	232,880	205,400	205,400	27,480
	56240	TRANSPORTATION SERVICES	52,670	74,214	56,830	56,830	56,830	0
05	SPECIAL SERV	ICES	244,370	265,344	289,710	262,230	262,230	27,480
01841	<b>REG CTR FOR</b>	PERFORMING ARTS	244,370	265,344	289,710	262,230	262,230	27,480
01842	EDUCATIONA	L TECHNOLOGY						
	51400	GENERAL STIPENDS	58,250	67,400	70,770	61,163	61,163	9,608
02	OTHER PERSO	NNEL SERV	58,250	67,400	70,770	61,163	61,163	9,608
	52360	MEDICARE	845	974	7	0	0	7
	52385	SOCIAL SECURITY	93	0	0	0	0	0
	52504	MERF PENSION EMPLOYER CONT	95	0	0	0	0	0
03	FRINGE BENE	FITS	1,033	974	7	0	0	7
01842	EDUCATIONA	L TECHNOLOGY	59,283	68,374	70,777	61,163	61,163	9,615
01843	ATHLETICS							
	51142	SPORT OFFICIAL PAY	29,897	21,025	11,595	10,120	10,120	1,475
	51144	EMPLOYEE COACHING PAY	273,517	321,811	331,465	260,000	260,000	71,465
	51400	GENERAL STIPENDS	0	0	0	30,000	30,000	-30,000
02	OTHER PERSO	NNEL SERV	303,414	342,836	343,060	300,120	300,120	42,940
	52360	MEDICARE	4,399	4,963	1,880	1,863	1,863	18
	52385	SOCIAL SECURITY	6,361	6,917	7,124	3,200	3,200	3,925
	52397	UNEMPLOYMENT	164	144	1,272	0	0	1,272
	52504	MERF PENSION EMPLOYER CONT	1,579	4,988	5,137	5,514	5,514	-377
03	FRINGE BENE	FITS	12,504	17,011	15,414	10,577	10,577	4,837
	53050	PROPERTY RENTAL/LEASE	1,050	1,215	950	950	950	0
	53420	LIABILITY INSURANCE	160,367	143,932	160,367	160,367	160,367	0
	53605	MEMBERSHIP/REGISTRATION FEES	12,325	5,560	16,660	9,360	9,360	7,300
	54670	MEDICAL SUPPLIES	4,663	182	2,050	2,050	2,050	0
	54675	OFFICE SUPPLIES	0	0	1,200	0	0	1,200
	54745	UNIFORMS	669	0	9,470	11,470	11,470	-2,000
	55195	SPORTING EQUIPMENT	53,184	107,750	112,493	118,993	118,993	
04	OPERATIONA	L EXPENSES	232,258	258,640	303,190	303,190	303,190	
	56170	OTHER MAINTENANCE & REPAIR S	9,723	0	425	425	425	0
	56180	OTHER SERVICES	104,467	159,789	234,743	234,743	234,743	0
	56240	TRANSPORTATION SERVICES	0	185,618	200,000	0	0	200,000
05	SPECIAL SERV	ICES	114,190	345,407	435,168	235,168	235,168	200,000
01042	ATHLETICS		662,365	963,894	1,096,832	849,054	849,054	

							FY 2025	
					FY 2024	FY 2025	Mayor	FY25 Mayor
			FY 2022	FY 2023	Modified	Requested	•	Prop. Vs FY24
Org#	Object	# Object Description	Actuals	Actuals	Budget	Budget	Budget	Mod. Budget
01844	INTRAMURA	LS						
	51400	GENERAL STIPENDS	0	77	81	0	0	81
02	OTHER PERSO	ONNEL SERV	0	77	81	0	0	81
	52360	MEDICARE	0	1	0	0	0	0
03	FRINGE BENE	FITS	0	1	0	0	0	0
	56180	OTHER SERVICES	0	0	0	510	510	-510
05	SPECIAL SERV		0	0	0	510	510	-510
01844	INTRAMURA	LS	0	78	81	510	510	-429
01845		CULAR ACTIVITIES						
	51400	GENERAL STIPENDS	116,775	142,197	149,307	122,614	122,614	
02	OTHER PERSO	DNNEL SERV	116,775	142,197	149,307	122,614	122,614	26,693
	52360	MEDICARE	1,671	2,025	0	0	0	0
	52385 SOCIAL SECURITY		192	273	0	0	0	0
	52504	MERF PENSION EMPLOYER CONT	1,900	907	0	0	0	0
03	FRINGE BENE		3,763	3,205	0	0	0	-
		CULAR ACTIVITIES	120,538	145,402	149,307	122,614	122,614	26,693
01846	ADULT ED							
	51000	FULL TIME EARNED PAY	813,279	862,343	575,337	598,790	598,790	,
01	PERSONNELS		813,279	862,343	575,337	598,790	598,790	
	51140	LONGEVITY PAY	7,180	7,465	7,250	4,410	4,410	2,840
	51156	UNUSED VACATION TIME PAYOU	2,427	1,513	0	0	0	
	51404	TRAVEL ALLOWANCE/STIPENDS	1,400	1,200	0	400	400	-400
02	OTHER PERSO	ONNEL SERV	11,007	10,178	7,250	4,810	4,810	2,440
	52360	MEDICARE	10,998	11,871	7,915	7,813	7,813	102
	52385	SOCIAL SECURITY	443	0	0	0	0	0
	52504	MERF PENSION EMPLOYER CONT	77,840	56,548	54,332	54,246	54,779	-447
	52917	HEALTH INSURANCE CITY SHARE	187,317	172,002	182,808	200,749	200,749	-17,941
03	FRINGE BENE	FITS	276,598	240,422	245,055	262,808	263,341	-18,286
	53050	PROPERTY RENTAL/LEASE	118,284	108,427	130,068	118,248	118,248	11,820
	53110	WATER UTILITY	3,675	5,557	11,125	11,125	11,125	0
	53120	SEWER USER FEES	3,812	6,069	0	0	0	0
	53130	ELECTRIC UTILITY SERVICES	110,971	119,612	117,629	117,629	117,629	0
	53140	GAS UTILITY SERVICES	46,930	62,290	49,103	49,103	49,103	0
	54540	BUILDING MATERIALS & SUPPLIE	1,306	525	0	0	0	0
	54640	HARDWARE/TOOLS	970	520	0	0	0	0
	54715	PLUMBING SUPPLIES	0	47	0	0	0	0
	55080	ELECTRICAL EQUIPMENT	39	191	0	0	0	0
	55110	HVAC EQUIPMENT	0	6,110	0	0	0	0
	55155	OFFICE EQUIPMENT RENTAL/LEAS	9,100	0	0	0	0	0
04	OPERATIONA	L EXPENSES	295,087	309,347	307,925	296,105	296,105	11,820
	56045	BUILDING MAINTENANCE SERVICE	3,013	4,778	0	0	0	0
	56060	CONSTRUCTION SERVICES	0	118	0	0	0	0
	56080	ENVIRONMENTAL SERVICES	7,725	760	0	0	0	0
	56125	LANDSCAPING SERVICES	4,558	6,593	0	0	0	0
	56170	OTHER MAINTENANCE & REPAIR S	5,784	3,844	0	0	0	0
	56180	OTHER SERVICES	11,067	1,130	0	0	0	0
	56215	REFUSE SERVICES	14,139	0	0	0	0	0
	56225	SECURITY SERVICES	22,432	12,762	0	0	0	0
05	SPECIAL SERV	/ICES	68,717	29,986	0	0	0	-
01846	ADULT ED		1,464,688	1,452,276	1,135,568	1,162,513	1,163,046	-27,478

			FY 2022	FY 2023	FY 2024 Modified	FY 2025 Requested	•	Prop. Vs FY24
Org#	Object#		Actuals	Actuals	Budget	Budget	Budget	Mod. Budget
01847								
	51108	REGULAR 1.5 OVERTIME PAY	0	0	0	0	0	0
	51122	SHIFT 2 - 1.5X OVERTIME	74,183	78,455	86,935	104,635	104,635	-17,700
	51140	LONGEVITY PAY	0	0	2,250	0	0	2,250
02	OTHER PERSO		74,183	78,455	89,185	104,635	104,635	-15,450
	52360	MEDICARE	1,072	1,135	1,259	1,517	1,517	-258
	52385	SOCIAL SECURITY	0	0	8	0	0	8
	52504	MERF PENSION EMPLOYER CONT	14,123	16,931	18,160	22,580	22,580	-4,421
03	FRINGE BENER		15,195	18,066	19,426	24,097	24,097	-4,671
		URITY OVERTIME	89,378	96,521	108,611	128,732	128,732	-20,121
01848	ADULT ED CUS	STODIAL OVERTIME						
	51122	SHIFT 2 - 1.5X OVERTIME	15,583	15,949	19,130	17,313	17,313	1,817
	51140	LONGEVITY PAY	0	0	1,650	0	0	1,650
02	OTHER PERSO	NNEL SERV	15,583	15,949	20,780	17,313	17,313	3,467
	52360	MEDICARE	226	230	300	250	250	50
	52504	MERF PENSION EMPLOYER CONT	2,964	3,442	4,237	3,736	3,736	501
03	FRINGE BENER	ITS	3,190	3,672	4,537	3,986	3,986	551
01848	ADULT ED CUS	TODIAL OVERTIME	18,773	19,621	25,317	21,299	21,299	4,017
01849	SUMMER SCHOOL - REGULAR EDUCAT							
	51100	PT TEMP/SEASONAL EARNED PA	68,402	97,555	15,017	60,482	60,482	-45,465
01	PERSONNEL SERVICES		68,402	97,555	15,017	60,482	60,482	-45,465
	52360	MEDICARE	993	1,413	218	876	876	-658
	52385	SOCIAL SECURITY	0	214	0	214	214	-214
03	FRINGE BENEF	ITS	993	1,626	218	1,090	1,090	-872
01849	SUMMER SCH	OOL - REGULAR EDUCAT	69,395	99,181	15,235	61,571	61,571	-46,336
01850	FRINGES							
	52024	DENTAL PPO - COBRA/RETIREE	39,200	41,160	41,160	41,160	41,160	0
	52120	VISION FEE - BOE RET/COBRA	1,600	1,600	1,600	1,600	1,600	0
	52138	DENTAL HMO - BOE RETIREES	6,000	6,500	6,800	6,800	6,800	0
	52153	LIFE INSURANCE BOE ACTIVE	363,732	483,632	511,655	511,655	511,655	0
	52163	CLMS DNTL- BOE RETIREES	943,300	971,600	725,000	725,000	725,000	0
	52258	STATE OF CT ANNUAL ASMT FEE	82,000	85,000	85,000	85,000	85,000	0
	52260	CT 2ND INJURY FUND ASSESSM	85,000	88,000	88,000	88,000	88,000	0
	52262	WORKERS' COMP ADM FEE	111,610	111,610	111,610	111,610	111,610	0
	52266	WORKERS' COMP INDM - CERTIFIED	3,738,044	1,471,716	1,471,716	1,471,716	1,471,716	0
	52282	WORKERS' COMP MED - CERTIFIED	3,462,844	1,827,360	1,827,360	1,827,360	1,827,360	0
	52397	UNEMPLOYMENT	77,175	16,981	61,900	213,560	213,560	-151,660
	52504	MERF PENSION EMPLOYER CONT	172,510	171,600	174,460	1,171,600	1,171,600	-997,140
	52886	CT PARTNERSHIP BOE RETIREES	9,800,000	8,000,000	11,000,000	11,000,000	11,000,000	0-337,140
	52896	MEDICAL MEDICARE RETIREES BOE	2,800,000	4,224,698	3,000,000	3,000,000	3,000,000	0
03	FRINGE BENEF			4,224,098		20,255,061	20,255,061	-1,148,800
05	56090	ACTUARIAL SERVICES	7,000	7,000	7,000	20,255,061 7,000	7,000	-1,148,800 0
	56165	MANAGEMENT SERVICES	7,000	72,604	7,000	7,000	7,000	0
	SPECIAL SERVI		72,604 79,604	72,604 79,604	72,604 79,604	72,604 79,604	72,604 79,604	0
05			/ Y NI/4	/ 9 004	/ 9.004	/ M DU/4	/ Y DU4	

FY 2023         PY 2023         Modified Requested         Requested Proget         Proget Budget         Modified Budget         Requested Budget         Pergoned Pudget         Modified Budget         Budget         Modified Budget         Budget         Modified Budget           01         PERSONNEL SERVICES         37,839         35,099         258,142         324,196         324,196           01         PERSONNEL SERVICES         37,839         35,099         258,142         324,196         324,196           01         PERSONNEL SERVICES         330         1,619         9,750         1,300         1,300           02         OTHER PERSONNEL SERVICES         403         360         3,788         4,523         4,523           52360         MEDICARE         7,558         5,317         28,317         36,778         36,778           01851         DIRECT & SUPERVISORS-SHB MAIN         45,767         42,03         59,015         64,193         64,193           01851         DIRECT & SUPERVISORS-SHB MAIN         7,558         5,317         28,377         36,778         36,778           01851         DIRECT & SUPERVISORS-SHB MAIN         7,558         5,317         28,317         36,013         64,193         64,193         64,193								FY 2025	
Org/         Object #         Object #         Object #         Object #         Number Mode           01081         DIRCET & SUPERVISORS-948 MAIN         -				FV 2022	EV 2023				•
Dissi         Direct & SUPERVISORS-948 MAIN         37,839         37,839         35,009         258,142         324,196         324,196           01         PROSONEL SERVICES         37,839         35,099         258,142         324,196         324,196           51140         LONCEVITY PAY         300         1,619         8,150         1,300         1,300           52140         LORCEVITY PAY         300         1,619         9,750         1,300         1,300           52360         MEDICARE         403         360         3,788         4,523         4,523           52520         MERE PENSIDNEM CENTOR DEVOCEN CONT         0         0         275         0         0           52317         HEALTH INSURANCE CITY SHARE         7,155         4,956         24,312         32,255         32,778         36,778         0         0           01315         DIRCET & SUPERVISORS-S48 MAIN         45,787         42,035         28,6267         362,774         362,774         362,774         362,774         362,774         362,774         362,774         362,774         362,774         362,774         362,774         362,774         362,774         362,774         362,778         363,778         1000         1,800	Ora#	Ohiect	# Object Description				•	•	•
51000         FULL TIME EARNED PAY         37,839         35,099         258,142         324,196         324,196           01         PERSONNEL SERVICES         37,839         35,009         258,142         324,196         324,196           01         PERSONNEL SERVICES         37,839         16,19         9,750         1,300         1,300           02         OTHER PERSONNEL SERV         390         16,19         9,750         1,300         1,300           52300         MEDICARE         493         360         3,788         4,523         4,523           52301         MERICAS MANN         45,767         40,95         24,312         32,255         332,278           0182         DIRECT & SUPERVISORS-948 MAIN         45,767         40,95         53,117         36,778         46,193           0182         CLERICAS-948 MAIN T         55,833         58,810         59,015         66,193         64,193           019         PERSONNEL SERVICES         55,833         58,810         59,015         66,193         64,193           01800         DLONGEVITY PAY         1,800         1,800         1,800         1,800           01800         DERSONNEL SERVICES         53,01         1,805 <t< td=""><td></td><td></td><td>, ,</td><td>Actuals</td><td>Actuals</td><td>Duuget</td><td>Duuget</td><td>Duuger</td><td>mou. Duuget</td></t<>			, ,	Actuals	Actuals	Duuget	Duuget	Duuger	mou. Duuget
01         PERSONNEL SERVICES         37,839         35,099         258,142         324,196         324,196           51140         LONGEVITY PAY         390         1,619         8,150         1,300         1,300           02         OTHER PERSONNEL SERV         390         1,619         9,750         1,300         1,300           52360         MEDICARE         403         360         3,788         4,523         4,523           525241         MEAL PENSION EMPLOYER CONT         0         0         275         36,778         323,75         36,778           03         FRINGE BENEFITS         7,558         5,317         236,75         36,778         436,78           01351         ORCT ASUPERVISORS-948 MAIN         4,577         4,205         296,267         362,274         366,193           0109         FRINGE BENEFITS         7,588         5,810         59,015         64,193         64,193           01         PRINGENNEL SERVICES         55,833         58,810         59,015         64,193         64,193           02         OTHER PERSONNEL SERV         1,800         1,800         3,675         1,800         1,800           1140         INGECAR         733         760 <td>01031</td> <td></td> <td></td> <td>37 839</td> <td>35 099</td> <td>258 142</td> <td>324 196</td> <td>324 196</td> <td>-66,054</td>	01031			37 839	35 099	258 142	324 196	324 196	-66,054
51140         LONGRVITY PAY         390         1,619         8,150         1,300         1,300           02         OTHER PRESONNEL SERV         390         1,619         9,750         1,300         1,300           52360         MEDICARE         403         360         3,788         4,523         4,523           52360         MERT PENSION EMPLOYER CONT         0         0         275         0,00         700         <	01							,	,
S1404         TRAVEL ALLOWANCE/STIPENDS         0         1         0         1         0         0         0           02         OTHER PERSONNEL SERV         330         1,619         9,750         1,300         1,300           S2350         MERF PENSION EMPLOYER CONT         0         0         275         0         0           S2917         HEALTHI INSURANCE CITY SHARE         7,155         4,352         36,778         36,778           D1851         DIRECT & SUPERVISORS-948 MAIN         45,787         42,035         296,267         362,274         362,274           D1852         CLERICALS-948 MAIN ST         51,140         IONGEVITY PAY         1,800         1,800         3,675         1,800         1,800           D1         PERSONNEL SERVICES         55,833         58,810         59,015         64,193         64,193           D140         IONGEVITY PAY         1,800         1,800         3,675         1,800         1,800           S2350         MERIP PENSION EMPLOYER CONT         11,016         13,065         12,782         13,456         13,88           D1852         CLERICALS-948 MAIN ST         94,041         39,426         38,733         26,203         26,335           <	01				,			,	
02         OTHER PERSONNEL SERV         390         1,619         9,750         1,300         1,300           52360         MERICARE         403         360         3,788         4,523         4,523           52391         HEALTH INSURANCE CITY SHARE         7,155         4,956         24,312         32,255         32,778         36,778           03         FINIGE BENEFTS         7,558         5,317         28,375         36,778         362,274           01831         DIRCE ASUPERVISONS-94 MAIN         45,787         42,035         296,267         64,193         64,193           010         PERSONNEL SERVICES         55,833         58,810         59,015         64,193         64,193           011         PERSONNEL SERVICES         53,833         58,610         3,675         1,800         1,800           02         OTHER PERSONNEL SERV         1,800         1,800         3,675         1,800         1,800           12305         MERICARE         733         760         841         90,223         52,335         52,335         52,335         50,335         52,030         1,500         1,500         1,500         1,500         1,500         1,500         1,500         1,500         1,500<					,		,		
S2360         MEDICARE         403         360         3,788         4,523         4,523           52504         MERP PENSION EMPLOYER CONT         0         0         275         0         0           5217         HEALTH INSURANCE CITY SHARE         7,558         5,317         28,375         36,778         36,778           01851         DIRECT & SUPERVISORS-948 MAIN         45,787         42,035         295,267         362,774         362,774           01852         CLERCAL-948 MAIN ST         55,833         58,810         55,015         64,193         64,193           019         PERSONNEL SERVICES         55,833         58,810         59,015         64,193         64,193           02         OTHER PERSONNEL SERV         1,800         1,800         3,675         1,800         1,800           52360         MEDICARE         733         760         841         902         902         5254         13,456         13,588         52917         HEALTH INSURANCE CITY SHARE         22,293         25,601         25,109         11,845         13,845         13,845           0382         CLERCAL-948 MAIN ST         91,674         100,066         101,422         92,196         92,328           010	02		•						8,450
S2504         MERF PENSION EMPLOYER CONT         0         0         275         0         0           52917         HEALTH INSURANCE CITY SHARE         7,155         4,595         24,312         32,275         32,275           01851         DIRECT & SUPERVISORS-948 MAIN         45,787         42,035         296,677         362,274         362,274         362,274           01852         CLERICALS-948 MAIN ST         55,833         58,810         59,015         64,193         64,193           01         PERSONNEL SERVICES         55,833         58,810         3,675         1,800         1,800           02         OTHER PERSONNEL SERV         1,800         1,800         3,675         1,800         1,800           52360         MEDICARE         733         760         841         902         902           52520         MERF PENSION EMPLOYER CONT         11,016         13,065         12,782         13,456         13,588           01823         CLERICALS-948 MAIN ST         91,674         100,036         101,422         92,196         92,328           01833         SOCIAL WORKERS         2,611,050         2,752,595         2,607,213         2,906,176         2,906,176         2,906,176         2,906,176 <td>02</td> <td></td> <td></td> <td></td> <td>,</td> <td></td> <td></td> <td></td> <td>-735</td>	02				,				-735
S2917         HEALTH INSURANCE CITY SHARE         7,155         4,956         24,312         32,255         32,255           01         PERNOE BENNEFTS         7,558         5,117         28,375         362,778         362,778           01361         DIRECT & SUPERVISORS-948 MAIN ST         42,035         296,267         362,274         362,274           01         PERSONNEL SERVICES         55,833         58,810         59,015         64,193         64,193           01         PERSONNEL SERVICES         55,833         58,810         59,015         64,193         64,193           02         OTHER PERSONNEL SERV         1,800         1,800         3,675         1,800         1,800           52360         MEDICARE         733         760         841         902         902           52350         MEDICARE         733         760         841         902         902           52357         HEALTH INSURANCE CITY SHARE         22,293         25,601         25,109         11,845         11,845           3038         FRINGE BENEFTS         34,041         39,426         38,733         26,033         26,035           3038         COLLENCALS-948 MAIN ST         91,674         100,036							,		
03         FRINGE BENEFITS         7,558         5,317         28,375         36,778         36,778           01851         DIRECT & SUPERVISORS-948 MAIN         47,877         42,035         296,267         362,274         362,274           01852         CLERICAL-948 MAIN         55,833         58,810         59,015         64,193         64,193           01         PERSONNEL SERVICES         55,833         58,810         59,015         64,193         64,193           02         OTHER PERSONNEL SERV         1,800         1,800         3,675         1,800         1,800           52360         MEDICARE         733         760         841         90,20         902           52360         MEDICARE         733         760         841         13,865         13,868           52301         HEALTH INSURANCE CITY SHARE         2,293         26,013         2,60,13         2,60,176         -           51030         FUILTIME EARNED PAY         2,611,050         2,752,595         2,607,213         2,906,176         -           51040         TRAVEL ALLOWANCE/STIPENDS         2,535         0,017,500         0         0         0         0           01         PERSONNEL SERVICES         2,611,									-7,943
D1851         DIRECT & SUPERVISORS-948 MAIN         45,787         42,035         296,267         362,274         362,274           D1852         CLERICALS-948 MAIN ST         51000         FULL TIME EARNED PAY         55,833         58,810         59,015         64,193         64,193           01         PERSONNEL SERVICES         55,833         58,810         59,015         64,193         64,193           02         OTHER PERSONNEL SERV         1,800         1,800         3,675         1,800         1,800           52300         MEDICARE         733         760         841         902         902           52304         MER PENSION EMPLOYER CONT         11,016         13,065         12,782         13,456         13,588           52917         HEALTH INSURANCE CITY SHARE         22,293         25,601         23,733         26,033         26,335           01825         CLERCALS-38 MAIN ST         9,674         100,065         10,422         92,106         52,335           01825         CLERCALS-38 MAIN ST         9,1674         100,065         10,422         92,06,176         -           01         PERSONNEL SERVICES         2,611,050         2,752,595         2,607,213         2,906,176         -	03								
01852         CLERICALS-948 MAIN ST           51000         FULL TIME EARNED PAY         55,833         58,810         59,015         64,193         64,193           01         PERSONNEL SERVICES         55,833         58,810         59,015         64,193         64,193           02         OTHER PERSONNEL SERV         1,800         3,675         1,800         1,800           52360         MEDICARE         733         700         841         902         902           52351         HEALTH INSURANCE CITY SHARE         2,233         2,560         12,782         13,456         13,588           01833         SOCIAL WORKERS         34,041         39,426         38,733         26,203         26,335           01833         SOCIAL WORKERS         2,611,050         2,752,595         2,607,213         2,906,176         2,906,176           01         PERSONNEL SERVICES         2,611,050         2,752,595         2,607,213         2,906,176         2,906,176           01         PERSONNEL SERVICES         2,611,050         2,752,595         2,607,213         2,906,176         2,906,176           01         PERSONNEL SERVICES         2,611,050         2,752,595         2,607,213         2,906,176         2,906,176 <td></td> <td></td> <td></td> <td></td> <td></td> <td></td> <td></td> <td></td> <td></td>									
51000         FULL TIME EARNED PAY         55,833         58,810         59,015         64,193         64,193           01         PERSONNEL SERV/CES         55,833         58,810         59,015         64,193         64,193           02         OTHER PERSONNEL SERV         1,800         1,800         3,675         1,800         1,800           52360         MEDICARE         733         760         841         902         902           52370         HEALTHI INSURANCE CITY SHARE         2,233         25,01         25,109         11,845         11,845           03         FRINGE BENEFITS         34,041         39,426         38,733         26,203         2,935           01833         SOCIAL WORKERS         2,01,150         2,752,595         2,607,213         2,906,176         2,906,176         2,906,176         2,906,176         2,906,176         1,00         51,40         IONGEVITY PAY         15,100         17,500				-3,707	42,000	250,207	502,274	302,274	-00,007
01         PERSONNEL SERVICES         55,833         58,810         59,015         64,193         64,193           51140         LONGEVITY PAY         1,800         1,800         3,675         1,800         1,800           02         OTHER PERSONNEL SERV         1,800         1,800         3,675         1,800         1,800           52306         MEDICARE         733         760         841         902         902           52504         MERF PENSION EMPLOYER CONT         11,016         13,065         12,782         13,456         13,588           52317         HEALTH INSURANCE CITY SHARE         22,293         25,601         12,782         2,806,176         2,906,176<	01052			55 833	58 810	50 015	6/ 103	6/ 103	-5,178
51140         LONGEVITY PAY         1,800         1,800         3,675         1,800         1,800           02         OTHER PERSONNEL SERV         1,800         1,800         3,675         1,800         1,800           52360         MEDICARE         733         760         841         902         902           52504         MERP PENSION EMPLOYER CONT         11,016         13,065         12,782         13,456         13,588           0387         FRINGE BENEFITS         34,041         39,426         38,733         26,203         26,335           01835         SOCIAL WORKERS         11,010         12,750         2,607,213         2,906,176         2,906,176         -           51400         FULITIME EARNED PAY         2,611,050         2,752,595         2,607,213         2,906,176         2,906,176         -           51404         INAVEL ALLOWANCE/STIPENDS         250         0         477         0         0         0         0         17,500         17,500         17,500         17,500         17,500         17,500         17,500         17,500         17,500         17,500         12,420         0         0         0         0         0         0         0         0	01								
02         OTHER PERSONNEL SERV         1,800         1,800         1,800         1,800           52360         MEDICARE         733         760         841         902         902           52504         MERF PENSION EMPLOYER CONT         11,016         13,065         12,782         13,456         13,588           03         FRINGE BENEFITS         34,041         39,426         38,733         26,203         26,335           01853         SOCIAL WORKERS         100,036         101,422         92,196         92,328           01853         SOCIAL WORKERS         2,611,050         2,752,595         2,607,213         2,906,176         2,906,176           51140         LONGEVITY PAY         15,100         17,500         20,300         17,500         17,500           51404         LONGEVITY PAY         15,100         17,500         20,707         17,500         17,500           52360         MEDICARE         35,730         37,718         36,466         38,657         38,657           52387         UNEMPLOYMENT         0         0         12,402         0         0           52387         UNEMPLOYMENT         144         0         0         0         0         0 <td>01</td> <td></td> <td></td> <td></td> <td></td> <td></td> <td></td> <td></td> <td></td>	01								
52360         MEDICARE         733         760         841         902         902           52504         MERF PENSION EMPLOYER CONT         11,016         13,065         12,782         13,456         13,588           52917         HEALTH INSURANCE CITY SHARE         22,293         25,601         25,103         11,845         11,845           03         FRINGE BENEFITS         34,041         39,426         38,733         26,203         26,335           01         PERSONNEL SERVICES         2,611,050         2,752,595         2,607,213         2,906,176	02								
52504         MERF PENSION EMPLOYER CONT 52917         11,016         13,065         12,782         13,456         13,588           03         FNINGE BENEFITS         34,041         39,426         38,733         26,033         26,335           01852         CLERICALS-948 MAIN ST         91,674         100,066         101,422         92,956         2,306,176         2,906,176         2           01853         SOCIAL WORKERS         2,511,050         2,752,595         2,607,213         2,906,176         2,906,176         5           01         PERSONNEL SERVICES         2,611,050         2,752,595         2,607,213         2,906,176         2,906,176         5           51140         LONGEVITY PAY         15,100         17,500         0         0         17,500           52360         MEDICARE         35,793         37,718         36,466         38,657         38,657           52385         SOCIAL SECURITY         211         1,659         548         0         0           52387         UNEMPLOYMENT         144         0         0         0         0           52387         UNEMPLOYMENT         144         0         0         0         0           52387 <td< td=""><td>02</td><td></td><td></td><td></td><td></td><td></td><td></td><td></td><td></td></td<>	02								
52917         HEALTH INSURANCE CITY SHARE         22,293         25,601         25,109         11,845         11,845           03         FRINGE BENEFITS         34,041         39,426         38,733         26,203         26,335           01852         CLERICALS-988 MAIN ST         91,674         100,036         101,422         92,196         92,328           01853         SOCIAL WORKERS         2,601,050         2,752,595         2,607,213         2,906,176         2,906,176         -           01         PERSONNEL SERVICES         2,611,050         2,752,595         2,607,213         2,906,176         2,906,176         -           51140         LONGEVITY PAY         15,100         17,500         17,500         17,500         17,500           52360         MEDICARE         35,793         37,718         36,466         38,657         38,657           52387         UNEMPLOYMENT         11         1,659         548         0         0           52397         UNEMPLOYMENT         0         0         12,402         0         0           52397         UNEMPLOYMENT         144         0         0         0         0         0           51300         FUILTIME EARNED PAY									
03         FRINGE BENEFITS         34,041         39,426         38,733         26,203         26,335           01852         CLERICALS-948 MAIN ST         91,674         100,036         101,422         92,196         92,328           01853         SOCIAL WORKERS         51000         FULL TIME EARNED PAY         2,611,650         2,752,595         2,607,213         2,906,176         2,917         NEN									
01852         CLERICALS-948 MAIN ST         91,674         100,036         101,422         92,196         92,328           01853         SOCIAL WORKERS         51000         FULL TIME EARNED PAY         2,611,050         2,752,595         2,607,213         2,906,176         2,906,176         -           01         PERSONNEL SERVICES         2,611,050         2,752,595         2,607,213         2,906,176         2,906,176         -           01         PERSONNEL SERVICES         2,611,050         2,752,595         2,607,213         2,906,176         2,906,176         -           01         PERSONNEL SERV         15,310         17,500         20,300         17,500	03								
01853         SOCIAL WORKERS         2,611,050         2,752,595         2,607,213         2,906,176         2,906,176         -           01         PERSONNEL SERVICES         2,611,050         2,752,595         2,607,213         2,906,176         2,906,176         -           01         PERSONNEL SERVICES         2,611,050         2,752,595         2,607,213         2,906,176         2,906,176         -           01         S1140         LONGEVITY PAY         15,100         17,500         20,300         17,500         17,500           02         OTHER PERSONNEL SERV         15,350         17,500         20,775         17,500         17,500           52360         MEDICARE         35,793         37,718         36,466         38,657         38,657           52387         UNEMPLOYMENT         0         0         12,402         0         0           52397         UNEMPLOYMENT         0         0         12,402         0         0           01853         SOCIAL WORKERS         3,222,816         3,405,991         3,306,880         3,805,588         3,805,588         -           01854         PSYCHOLOGISTS         51000         FULLTIME EARNED PAY         2,000,993         1,962,214 <t< td=""><td></td><td></td><td></td><td></td><td></td><td></td><td></td><td></td><td></td></t<>									
51000         FUIL TIME EARNED PAY         2,611,050         2,752,595         2,607,213         2,906,176         1,750         1,510         1,513         1,514         1,514				51,074	100,030	101,422	52,150	52,520	5,054
01         PERSONNEL SERVICES         2,611,050         2,752,595         2,607,213         2,906,176         2,906,176         -           51140         LONGEVITY PAY         15,100         17,500         20,300         17,500         17,500           02         OTHER PERSONNEL SERV         15,350         17,500         20,775         17,500         17,500           52360         MEDICARE         35,793         37,718         36,466         38,657         38,657           52385         SOCIAL SECURITY         211         1,659         548         0         0           52397         UNEMPLOYMENT         144         0         0         0         0           52917         HEALTH INSURANCE CITY SHARE         560,268         596,519         629,476         843,255         843,255           03         FRINGE BENEFITS         596,416         635,896         678,892         881,912         881,912         -           0183         SOCIAL WORKERS         3,222,816         3,405,991         3,306,880         3,805,588         3,805,588         -           0189         FWYCHOLOGISTS         -         51400         FRINGE BENEFITS         2,000,993         1,962,214         2,266,212         2,24	01055			2 611 050	2 752 595	2 607 213	2 906 176	2 906 176	-298,963
51140       LONGEVITY PAY       15,100       17,500       20,300       17,500       17,500         02       OTHER PERSONNEL SERV       15,350       17,500       20,775       17,500       17,500         52360       MEDICARE       35,793       37,718       36,466       38,657       38,657         52385       SOCIAL SECURITY       211       1,659       548       0       0         52397       UNEMPLOYMENT       144       0       0       0       0         52397       UNEMPLOYMENT       0       12,402       0       0       0         52397       UNEMPLOYMENT       0       0       12,402       0       0       0         52397       UNEMPLOYMENT       0       0       12,402       0	01								
51404         TRAVEL ALLOWANCE/STIPENDS         250         0         475         0         0           02         OTHER PERSONNEL SERV         15,350         17,500         20,775         17,500         17,500           52360         MEDICARE         35,793         37,718         36,466         38,657         38,657           52385         SOCIAL SECURITY         211         1,659         548         0         0           52397         UNEMPLOYMENT         144         0         0         0         0         0           52397         UNEMPLOYMENT         0         0         12,402         0 </td <td></td> <td></td> <td></td> <td></td> <td></td> <td></td> <td></td> <td></td> <td></td>									
02       OTHER PERSONNEL SERV       15,350       17,500       20,775       17,500       17,500         52360       MEDICARE       35,793       37,718       36,466       38,657       38,657         52385       SOCIAL SECURITY       211       1,659       548       0       0         52397       UNEMPLOYMENT       144       0       0       0       0         52397       UNEMPLOYMENT       0       0       12,402       0       0         52917       HEALTH INSURANCE CITY SHARE       560,268       596,519       629,476       843,255       843,255       843,255         01853       SOCIAL WORKERS       3,222,816       3,405,991       3,306,880       3,805,588       3,805,588       -         01854       PSYCHOLOGISTS       51000       FULL TIME EARNED PAY       2,000,993       1,962,214       2,266,212       2,249,071       2,249,071         01       PERSONNEL SERVICES       2,000,993       1,962,214       2,266,212       2,249,071       2,249,071         51400       GENERAL STIPENDS       7,6562       95,229       101,041       83,843       83,843         51404       TRAVEL ALLOWANCE/STIPENDS       2,545       620       620									
52360       MEDICARE       35,793       37,718       36,466       38,657       38,657         52385       SOCIAL SECURITY       211       1,659       548       0       0         52397       UNEMPLOYMENT       144       0       0       0       0         52397       UNEMPLOYMENT       0       0       12,402       0       0         52397       UNEMPLOYMENT       0       0       12,402       0       0         52397       HEALTH INSURANCE CITY SHARE       560,268       596,519       629,476       843,255       843,255       -         01853       SOCIAL WORKERS       3,222,816       3,405,991       3,306,880       3,805,588       -       -         0189       PSYCHOLOGISTS       3,222,816       3,405,991       3,306,880       3,805,588       -       -         01       PERSONNEL SERVICES       2,000,993       1,962,214       2,266,212       2,249,071       2,249,071         51140       LONGEVITY PAY       11,820       11,120       11,120       11,120       11,120         51404       TRAVEL ALLOWANCE/STIPENDS       2,625       1,730       2,545       620       620         02       OTHE PERS	02								
52385       SOCIAL SECURITY       211       1,659       548       0       0         52397       UNEMPLOYMENT       144       0       0       0       0         52397       UNEMPLOYMENT       0       0       12,402       0       0         52397       UNEMPLOYMENT       0       0       12,402       0       0         5217       HEALTH INSURANCE CITY SHARE       560,268       596,519       629,476       843,255       843,255       843,255         0185       SOCIAL WORKER       3,222,816       3,405,991       3,306,880       3,805,588       3,805,588       -         01854       PSYCHOLOGISTS       51000       FULL TIME EARNED PAY       2,000,993       1,962,214       2,266,212       2,249,071       2,249,071         01       PERSONNEL SERVICES       2,000,993       1,962,214       2,266,212       2,249,071       2,249,071         51140       LONGEVITY PAY       11,820       11,120       11,120       11,120         51404       TRAVEL ALLOWANCE/STIPENDS       7,6562       95,229       101,041       83,843       83,843         52360       MEDICARE       27,458       26,815       30,779       28,739       28,739 <td>02</td> <td></td> <td></td> <td></td> <td></td> <td></td> <td></td> <td></td> <td></td>	02								
52397         UNEMPLOYMENT         144         0         0         0           52397         UNEMPLOYMENT         0         0         12,402         0         0           52917         HEALTH INSURANCE CITY SHARE         560,268         596,519         629,476         843,255         843,255         843,255           03         FRINGE BENEFITS         596,416         635,896         678,892         881,912         881,912         9           0183         SOCIAL WORKERS         3,222,816         3,405,991         3,306,880         3,805,588         3,805,588         8         9           0184         PSYCHOLOGISTS         51000         FULL TIME EARNED PAY         2,000,993         1,962,214         2,266,212         2,249,071         2,249,071           01         PERSONNEL SERVICES         2,000,993         1,962,214         2,266,212         2,249,071         2,249,071           01         ONGEVITY PAY         11,820         11,120         11,120         11,120           51404         TRAVEL ALLOWANCE/STIPENDS         2,025         1,730         2,545         620         620           02         OTHER PERSONNEL SERV         90,407         108,079         115,106         95,583         95,583				,	,	,			
52397       UNEMPLOYMENT       0       0       12,402       0       0         52917       HEALTH INSURANCE CITY SHARE       560,268       596,519       629,476       843,255       843,255       -         03       FRINGE BENEFITS       596,416       635,896       678,892       881,912       881,912       -         01853       SOCIAL WORKER       3,222,816       3,405,991       3,306,880       3,805,588       3,805,588       3,805,588       3,805,588       -         01854       PSYCHOLOGISTS       51000       FULL TIME EARNED PAY       2,000,993       1,962,214       2,266,212       2,249,071       2,249,071       2,249,071       2,249,071       2,249,071       2,249,071       2,249,071       2,249,071       2,249,071       1,120       11,1									0-0
52917       HEALTH INSURANCE CITY SHARE       560,268       596,519       629,476       843,255       843,255       -         03       FRINGE BENEFITS       596,416       635,896       678,892       881,912       881,912       -         01853       SOCIAL WORKERS       3,222,816       3,405,991       3,306,880       3,805,588       3,805,588       3,805,588       -         0189       PSYCHOLOGISTS       51000       FULL TIME EARNED PAY       2,000,993       1,962,214       2,266,212       2,249,071       2,249,071         01       PERSONNEL SERVICES       2,000,993       1,962,214       2,266,212       2,249,071       2,249,071         51140       LONGEVITY PAY       11,820       11,120       11,120       11,120         51404       TRAVEL ALLOWANCE/STIPENDS       76,562       95,229       101,041       83,843       83,843         51404       TRAVEL ALLOWANCE/STIPENDS       2,025       1,730       2,545       6200       620         02       OTHER PERSONNEL SERV       90,407       108,079       115,106       95,583       95,583         52360       MEDICARE       27,458       26,815       30,779       28,739       28,739         52385       SOCI									
03       FRINGE BENEFITS       596,416       635,896       678,892       881,912       881,912       -         01853       SOCIAL WORKERS       3,222,816       3,405,991       3,306,880       3,805,588       3,805,588       -         01854       PSYCHOLOGISTS       51000       FULL TIME EARNED PAY       2,000,993       1,962,214       2,266,212       2,249,071       2,249,071         01       PERSONNEL SERVICES       2,000,993       1,962,214       2,266,212       2,249,071       2,249,071         51140       LONGEVITY PAY       11,820       11,120       11,520       11,120       11,120         51404       TRAVEL ALLOWANCE/STIPENDS       76,562       95,229       101,041       83,843       83,843         51404       TRAVEL ALLOWANCE/STIPENDS       2,025       1,730       2,545       620       620         02       OTHER PERSONNEL SERV       90,407       108,079       115,106       95,583       95,583         52360       MEDICARE       27,458       26,815       30,779       28,739       28,739         52385       SOCIAL SECURITY       195       0       0       0       0       0         03       FRINGE BENEFITS       415,937									, -
01853       SOCIAL WORKERS       3,222,816       3,405,991       3,306,880       3,805,588       3,805,588       -         01854       PSYCHOLOGISTS       51000       FULL TIME EARNED PAY       2,000,993       1,962,214       2,266,212       2,249,071       2,249,071         01       PERSONNEL SERVICES       2,000,993       1,962,214       2,266,212       2,249,071       2,249,071         51140       LONGEVITY PAY       11,820       11,120       11,120       11,120         51400       GENERAL STIPENDS       76,562       95,229       101,041       83,843       83,843         51404       TRAVEL ALLOWANCE/STIPENDS       2,025       1,730       2,545       620       620         02       OTHER PERSONNEL SERV       90,407       108,079       115,106       95,583       95,583         52360       MEDICARE       27,458       26,815       30,779       28,739       28,739         52385       SOCIAL SECURITY       195       0       0       0       0       0         52917       HEALTH INSURANCE CITY SHARE       388,285       429,081       465,949       587,890       587,890       587,890       587,890       587,890       587,890       587,890       0 <td>03</td> <td></td> <td></td> <td></td> <td></td> <td>,</td> <td></td> <td></td> <td></td>	03					,			
01854       PSYCHOLOGISTS         51000       FULL TIME EARNED PAY       2,000,993       1,962,214       2,266,212       2,249,071       2,249,071         01       PERSONNEL SERVICES       2,000,993       1,962,214       2,266,212       2,249,071       2,249,071         51140       LONGEVITY PAY       11,820       11,120       11,520       11,120       11,120         51400       GENERAL STIPENDS       76,562       95,229       101,041       83,843       83,843         51404       TRAVEL ALLOWANCE/STIPENDS       2,025       1,730       2,545       620       620         02       OTHER PERSONNEL SERV       90,407       108,079       115,106       95,583       95,583         52360       MEDICARE       27,458       26,815       30,779       28,739       28,739         52385       SOCIAL SECURITY       195       0       0       0       0       0         52917       HEALTH INSURANCE CITY SHARE       388,285       429,081       465,949       587,890       587,890       -         54675       OFFICE SUPPLIES       7,784       0       0       0       0       0         64075       EDUCATIONAL EXPENSES       54,821									
51000       FULL TIME EARNED PAY       2,000,993       1,962,214       2,266,212       2,249,071       2,249,071         01       PERSONNEL SERVICES       2,000,993       1,962,214       2,266,212       2,249,071       2,249,071         51140       LONGEVITY PAY       11,820       11,120       11,120       11,120       11,120         51404       GENERAL STIPENDS       76,562       95,229       101,041       83,843       83,843         51404       TRAVEL ALLOWANCE/STIPENDS       2,025       1,730       2,545       620       620         02       OTHER PERSONNEL SERV       90,407       108,079       115,106       95,583       95,583         52360       MEDICARE       27,458       26,815       30,779       28,739       28,739         52385       SOCIAL SECURITY       195       0       0       0       0       0         52917       HEALTH INSURANCE CITY SHARE       388,285       429,081       465,949       587,890       587,890       -         03       FRINGE BENEFITS       415,937       455,896       496,728       616,628       616,628       -         04       OPERATIONAL EXPENSES       7,784       0       0       0 <t< td=""><td></td><td></td><td></td><td>0,222,020</td><td>0,100,001</td><td>0,000,000</td><td>0,000,000</td><td>0,000,000</td><td>150,700</td></t<>				0,222,020	0,100,001	0,000,000	0,000,000	0,000,000	150,700
01         PERSONNEL SERVICES         2,000,993         1,962,214         2,266,212         2,249,071         2,249,071           51140         LONGEVITY PAY         11,820         11,120         11,520         11,120         11,120           51400         GENERAL STIPENDS         76,562         95,229         101,041         83,843         83,843           51404         TRAVEL ALLOWANCE/STIPENDS         2,025         1,730         2,545         620         620           02         OTHER PERSONNEL SERV         90,407         108,079         115,106         95,583         95,583           52360         MEDICARE         27,458         26,815         30,779         28,739         28,739           52385         SOCIAL SECURITY         195         0         0         0         0           52917         HEALTH INSURANCE CITY SHARE         388,285         429,081         465,949         587,890         587,890         -           03         FRINGE BENEFITS         415,937         455,896         496,728         616,628         616,628         -           54675         OFFICE SUPPLIES         7,784         0         0         0         0         0           65075         EDUCA				2,000,993	1.962.214	2,266,212	2,249,071	2,249,071	17,140
51140       LONGEVITY PAY       11,820       11,120       11,120       11,120         51400       GENERAL STIPENDS       76,562       95,229       101,041       83,843       83,843         51404       TRAVEL ALLOWANCE/STIPENDS       2,025       1,730       2,545       620       620         02       OTHER PERSONNEL SERV       90,407       108,079       115,106       95,583       95,583         52360       MEDICARE       27,458       26,815       30,779       28,739       28,739         52385       SOCIAL SECURITY       195       0       0       0       0         52917       HEALTH INSURANCE CITY SHARE       388,285       429,081       465,949       587,890       587,890       -         54675       OFFICE SUPPLIES       7,784       0       0       0       0       0         04       OPERATIONAL EXPENSES       7,784       0       0       0       0       0       0         56075       EDUCATIONAL SERVICES       54,821       11,368       62,633       62,633       62,633       62,633       62,633       62,633       62,633       62,633       62,633       62,633       62,633       62,633       62,633	01								
51400       GENERAL STIPENDS       76,562       95,229       101,041       83,843       83,843         51404       TRAVEL ALLOWANCE/STIPENDS       2,025       1,730       2,545       620       620         02       OTHER PERSONNEL SERV       90,407       108,079       115,106       95,583       95,583         52360       MEDICARE       27,458       26,815       30,779       28,739       28,739         52385       SOCIAL SECURITY       195       0       0       0       0         52917       HEALTH INSURANCE CITY SHARE       388,285       429,081       465,949       587,890       587,890       -         52365       OFFICE SUPPLIES       7,784       0       0       0       0       0         54675       OFFICE SUPPLIES       7,784       0       0       0       0       0         56075       EDUCATIONAL SERVICES       54,821       11,368       62,633       6									
51404       TRAVEL ALLOWANCE/STIPENDS       2,025       1,730       2,545       620       620         02       OTHER PERSONNEL SERV       90,407       108,079       115,106       95,583       95,583         52360       MEDICARE       27,458       26,815       30,779       28,739       28,739         52385       SOCIAL SECURITY       195       0       0       0       0         52917       HEALTH INSURANCE CITY SHARE       388,285       429,081       465,949       587,890       587,890       -         03       FRINGE BENEFITS       415,937       455,896       496,728       616,628       616,628       -         54675       OFFICE SUPPLIES       7,784       0       0       0       0       0         04       OPERATIONAL EXPENSES       7,784       0       0       0       0       0         56075       EDUCATIONAL SERVICES       54,821       11,368       62,633       62,633       62,633       62,633         05       SPECIAL SERVICES       54,821       11,368       62,633       62,633       62,633       62,633									
02         OTHER PERSONNEL SERV         90,407         108,079         115,106         95,583         95,583           52360         MEDICARE         27,458         26,815         30,779         28,739         28,739           52385         SOCIAL SECURITY         195         0         0         0         0           52917         HEALTH INSURANCE CITY SHARE         388,285         429,081         465,949         587,890         587,890         -           03         FRINGE BENEFITS         415,937         455,896         496,728         616,628         616,628         -           54675         OFFICE SUPPLIES         7,784         0									
52360       MEDICARE       27,458       26,815       30,779       28,739       28,739         52385       SOCIAL SECURITY       195       0       0       0       0         52917       HEALTH INSURANCE CITY SHARE       388,285       429,081       465,949       587,890       587,890       -         03       FRINGE BENEFITS       415,937       455,896       496,728       616,628       616,628       -         54675       OFFICE SUPPLIES       7,784       0 <td>02</td> <td></td> <td>•</td> <td></td> <td></td> <td></td> <td></td> <td></td> <td></td>	02		•						
52385       SOCIAL SECURITY       195       0       0       0       0         52917       HEALTH INSURANCE CITY SHARE       388,285       429,081       465,949       587,890       587,890       -         03       FRINGE BENEFITS       415,937       455,896       496,728       616,628       616,628       -         54675       OFFICE SUPPLIES       7,784       0       0       0       0       0         04       OPERATIONAL EXPENSES       7,784       0       0       0       0       0         56075       EDUCATIONAL SERVICES       54,821       11,368       62,633       62,633       62,633       62,633         05       SPECIAL SERVICES       54,821       11,368       62,633       62,633       62,633									
52917       HEALTH INSURANCE CITY SHARE       388,285       429,081       465,949       587,890       587,890       -         03       FRINGE BENEFITS       415,937       455,896       496,728       616,628       616,628       -         54675       OFFICE SUPPLIES       7,784       0       0       0       0         04       OPERATIONAL EXPENSES       7,784       0       0       0       0         56075       EDUCATIONAL SERVICES       54,821       11,368       62,633       62,633       62,633         05       SPECIAL SERVICES       54,821       11,368       62,633       62,633       62,633									
03       FRINGE BENEFITS       415,937       455,896       496,728       616,628       616,628       -         54675       OFFICE SUPPLIES       7,784       0       0       0       0       0         04       OPERATIONAL EXPENSES       7,784       0       0       0       0       0       0         56075       EDUCATIONAL SERVICES       54,821       11,368       62,633 <td< td=""><td></td><td></td><td></td><td></td><td></td><td></td><td></td><td></td><td></td></td<>									
54675         OFFICE SUPPLIES         7,784         0         0         0         0           04         OPERATIONAL EXPENSES         7,784         0         0         0         0         0           56075         EDUCATIONAL SERVICES         54,821         11,368         62,633 <td>03</td> <td></td> <td></td> <td></td> <td></td> <td></td> <td></td> <td></td> <td></td>	03								
04         OPERATIONAL EXPENSES         7,784         0         0         0           56075         EDUCATIONAL SERVICES         54,821         11,368         62,633         62,633         62,633           05         SPECIAL SERVICES         54,821         11,368         62,633         62,633         62,633					,	,	,		
56075         EDUCATIONAL SERVICES         54,821         11,368         62,633         62,633         62,633           05         SPECIAL SERVICES         54,821         11,368         62,633         62,633         62,633	04								
<b>05 SPECIAL SERVICES</b> 54,821 11,368 62,633 62,633 62,633									
	05								
01854 PSYCHOLOGISTS 2,569,942 2,537,557 2,940,679 3,023,915 3,023,915				2,569,942	2,537,557	2,940,679	3,023,915	3,023,915	

Org#	Object#	bject Description	FY 2022 Actuals	FY 2023 Actuals	FY 2024 Modified Budget	FY 2025 Requested Budget	-	FY25 Mayor Prop. Vs FY24 Mod. Budget
	GUIDANCE		7.000.0.0		244844	244800	244800	
01000	51000	FULL TIME EARNED PAY	1,490,070	1,476,073	1,526,716	1,719,317	1,719,317	-192,601
01	PERSONNEL SI		1,490,070	1,476,073	1,526,716	1,719,317	1,719,317	-192,601
•1	51140	LONGEVITY PAY	9,300	12,900	13,400	8,600	8,600	4,800
	51140	UNUSED SICK TIME PAYOUT	0,500 0	11,375	10,400	0,000	0,000	4,000
	51400	GENERAL STIPENDS	1,722	13,903	14,598	23,563	23,563	-8,965
	51404	TRAVEL ALLOWANCE/STIPENDS	150	300	14,550 0	100	100	-100
02	OTHER PERSO		11,172	38,478	27,998	32,263	32,263	-4,265
VL	52360	MEDICARE	20,828	21,016	20,831	21,928	21,928	-1,097
	52385	SOCIAL SECURITY	20,020	837	2,635	837	837	1,798
	52917	HEALTH INSURANCE CITY SHARE	309,059	323,810	310,440	407,476	407,476	-97,036
03	FRINGE BENEF		329,887	345,663	333,906	430,240	430,240	-96,335
	GUIDANCE	115	1,831,129	1,860,213	1,888,619	2,181,820	2,181,820	-293,201
	SPEECH & LAN	IGUAGE	1,031,123	1,000,213	1,000,015	2,101,020	2,101,020	-233,201
01050	51000	FULL TIME EARNED PAY	1,730,402	1,825,536	1,741,799	1,919,201	1,919,201	-177,403
01	PERSONNEL SI		1,730,402	1,825,536	1,741,799	1,919,201	1,919,201	-177,403
01	51140	LONGEVITY PAY	3,100	3,100	3,100	2,000	2,000	1,100
	51404	TRAVEL ALLOWANCE/STIPENDS	995	2,710	4,550	2,000 920	2,000 920	3,630
02	OTHER PERSO		4,095	5,810	4,550 7,650	2,920	2,920	4,730
02	52360	MEDICARE	24,538	25,147	24,178	2,920	2,920	-1,890
	52385	SOCIAL SECURITY	24,558	25,147	3,271	20,007	20,007	3,116
	52565	HEALTH INSURANCE CITY SHARE	-					
03	FRINGE BENEF		318,298	334,575	339,482 366,930	429,838	429,838 456,061	-90,356
05	54580	SCHOOL SUPPLIES	342,836 702	359,877 0		456,061 6,074		-89,131
04	OPERATIONAL		702	0	6,074 6.074		6,074	0
	SPEECH & LAN		2,078,034	2,191,223	6,074	6,074	6,074	-261,803
	SPEECH & LAN		2,078,054	2,191,225	2,122,452	2,384,256	2,384,256	-201,005
01021	51000	FULL TIME EARNED PAY	124 012	125 022	110 /0/	04 752	04 753	<u></u>
01	PERSONNEL SI		134,913	135,933	118,484	94,752	94,752	23,732
01			134,913	135,933	118,484	94,752	94,752	23,732
	51140	LONGEVITY PAY	4,950 0	5,090 0	5,680	3,550 0	3,550 0	2,130
		UNUSED SICK TIME PAYOUT	Ŭ	Ŭ	23,901	Ŭ	Ũ	23,901
	51318	PERSONAL DAY PAYOUT RETIREMENT	0	0	910 902	0	0	910
07	51404 OTHER PERSO	TRAVEL ALLOWANCE/STIPENDS	796 5 746	854		310	310	592
02			5,746	5,944	31,393	3,860	3,860	27,533
	52360		1,382	1,387	1,423	1,425	1,425	-2 5 159
	52504	MERF PENSION EMPLOYER CONT	26,672	30,391	25,398	20,044	20,240	5,158
<b>~</b>	52917	HEALTH INSURANCE CITY SHARE	68,130	73,766	73,225	68,636	68,636	4,589
03	FRINGE BENEF		96,184	105,544	100,047	90,105	90,301	9,746
	SPEECH & LAN		236,844	247,420	249,924	188,717	188,913	61,011
01858	SCHL MEDIA S		-	7 000		•	-	
	51140	LONGEVITY PAY	0	7,800	7,900	0	0	7,900
02	OTHER PERSO		0	7,800	7,900	0	0	7,900
	52360	MEDICARE	0	0	98	0	0	98
03	FRINGE BENEF		0	0	98	0	0	98
01858	SCHL MEDIA S	PEC	0	7,800	7,998	0	0	7,998

							FY 2025	
					FY 2024	FY 2025	Mayor	FY25 Mayor
			FY 2022	FY 2023	Modified	Requested	Proposed	Prop. Vs FY24
Org#	Object	# Object Description	Actuals	Actuals	Budget	Budget	Budget	Mod. Budget
01860	SCHOOL NUR	SES						
	51000	FULL TIME EARNED PAY	2,083,661	2,451,490	1,986,876	2,694,617	2,694,617	-707,740
	51100	PT TEMP/SEASONAL EARNED PA	0	600	1,181	600	600	581
01	PERSONNEL S	ERVICES	2,083,661	2,452,090	1,988,058	2,695,217	2,695,217	-707,159
	51108	<b>REGULAR 1.5 OVERTIME PAY</b>	652	0	0	0	0	0
	51140	LONGEVITY PAY	19,748	25,285	19,580	23,661	23,661	-4,081
	51154	UNUSED SICK TIME PAYOUT	2,366	10,601	0	0	0	0
	51156	UNUSED VACATION TIME PAYOU	3,970	4,370	0	0	0	0
	51318	PERSONAL DAY PAYOUT RETIREMENT	0	3,057	0	836	836	-836
	51400	GENERAL STIPENDS	0	39	40	39	39	2
	51404	TRAVEL ALLOWANCE/STIPENDS	640	610	1,000	260	260	740
02	OTHER PERSO	ONNEL SERV	27,376	43,962	20,620	24,796	24,796	-4,175
	52360	MEDICARE	28,591	33,671	27,944	36,156	36,156	-8,211
	52385	SOCIAL SECURITY	5,516	8,768	9,844	11,686	11,686	-1,841
	52504	MERF PENSION EMPLOYER CONT	381,844	496,183	383,571	573,346	577,782	-194,211
	52917	HEALTH INSURANCE CITY SHARE	460,031	590,132	489,477	618,465	618,465	-128,988
	52920	HEALTH BENEFITS BUYOUT	5,167	9,500	6,667	11,333	11,333	-4,667
03	FRINGE BENEFITS		881,148	1,138,254	917,503	1,250,986	1,255,422	-337,919
	53905 EMP TUITION AND/OR TRAVEL REIM		9,850	8,650	16,140	12,979	12,979	3,161
	54670	MEDICAL SUPPLIES	18,972	16,255	14,915	15,815	15,815	-900
	54675	OFFICE SUPPLIES	791	0	986	86	86	900
04	OPERATIONA	L EXPENSES	29,612	24,905	32,041	28,880	28,880	3,161
	56115	HUMAN SERVICES	446,061	493,732	750,000	400,000	400,000	350,000
	56180	OTHER SERVICES	125	0	68,251	68,251	68,251	0
05	SPECIAL SERV	ICES	446,186	493,732	818,251	468,251	468,251	350,000
01860	SCHOOL NUR	SES	3,467,983	4,152,942	3,776,473	4,468,130	4,472,566	-696,093
01861	OCCUPATION	IAL THERAPY						
	51000	FULL TIME EARNED PAY	819,774	786,180	796,647	758,901	758,901	37,746
01	PERSONNEL S	ERVICES	819,774	786,180	796,647	758,901	758,901	37,746
	51140	LONGEVITY PAY	4,425	6,110	6,750	7,275	7,275	-525
	51154	UNUSED SICK TIME PAYOUT	0	2,506	1,595	2,506	2,506	-910
	51318	PERSONAL DAY PAYOUT RETIREMENT	0	778	978	778	778	200
02	OTHER PERSO	ONNEL SERV	4,425	9,394	9,323	10,559	10,559	-1,236
	52360	MEDICARE	11,175	10,787	11,112	9,986	9,986	1,126
	52385	SOCIAL SECURITY	9,711	0	0	0	0	0
	52504	MERF PENSION EMPLOYER CONT	125,250	170,656	163,813	156,224	157,756	6,057
	52917	HEALTH INSURANCE CITY SHARE	177,497	178,241	175,040	168,972	168,972	6,068
	52920	HEALTH BENEFITS BUYOUT	16,250	19,500	18,000	18,000	18,000	
03	FRINGE BENE	FITS	339,884	379,185	367,965	353,182	354,714	13,251
01861	OCCUPATION	IAL THERAPY	1,164,082	1,174,759	1,173,935	1,122,642	1,124,174	

Orat	Ohioatt	Object Description	FY 2022	FY 2023	FY 2024 Modified	FY 2025 Requested	•	FY25 Mayor Prop. Vs FY24 Mod. Budget
Org#	Object#		Actuals	Actuals	Budget	Budget	Duugei	Mod. Budget
01863	BOE ADMINIS		201 220	472 150	776 711	927,738	סכד דרח	151 027
01	PERSONNEL S	FULL TIME EARNED PAY	391,330 391,330	473,150 473,150	776,711 776,711	927,738 927,738	927,738 927,738	-151,027 -151,027
01	51140	LONGEVITY PAY	1,850	3,600	5,200	1,100	1,100	4,100
	51140	TRAVEL ALLOWANCE/STIPENDS	1,850	3,000	9,500	200	200	4,100 9,300
02	OTHER PERSO		1,850	6,850	9,500 14,700	1,300	1,300	13,400
02	52360	MEDICARE	6,042	7,585	14,700	12,909	12,909	-1,107
	52504	MERF PENSION EMPLOYER CONT	0,042	7,585 0	7,849	25,488	25,737	-17,888
	52917	HEALTH INSURANCE CITY SHARE	20,079	27,524	94,628	121,979	121,979	-27,351
03	FRINGE BENEF		26,173	35,109	94,028 114,279	160,376	160,625	-46,346
05	53420	LIABILITY INSURANCE	51,232	56,542	56,542	56,542	56,542	-40,540
	53605	MEMBERSHIP/REGISTRATION FEES	89,106	92,257	89,975	79,675	79,675	10,300
	53905	EMP TUITION AND/OR TRAVEL REIM	0,100 0	92,237	8,080	0	79,075 0	8,080
	53905	OFFICE SUPPLIES	14,134	6,365	8,080 9,642	9,500	9,500	8,080 142
	5475	SUBSCRIPTIONS	14,154	0,303 79	9,042 250	9,500 250	9,500 250	142
	54705	POSTAGE	0	/9 0	50,000	50,000	50,000	0
04	OPERATIONAL							
04	56180	OTHER SERVICES	154,471	155,243	214,489	195,967	195,967 131,406	18,522
	56250	TRAVEL SERVICES	34,314 0	70,338 0	120,964 1,440	131,406 1,440	1,406	-10,442 0
	59015	PRINTING SERVICES	0	40		,	,	0
05	SPECIAL SERV				1,500	1,500	1,500	
05 01863	BOE ADMINIS		34,314 608,087	70,378 <b>740,729</b>	123,904 <b>1,244,083</b>	134,346 <b>1,419,727</b>	134,346 <b>1,419,976</b>	-10,442 -175,893
		LERICAL-ASST RM304	000,007	740,723	1,244,003	1,413,727	1,419,970	-175,655
01004	51000	FULL TIME EARNED PAY	177,889	171,867	162,775	127,618	127,618	35,157
	51000	PT TEMP/SEASONAL EARNED PA	6,522	11,270	14,198	11,363	11,363	2,834
01	PERSONNEL S		184,411	183,136	176,972	138,981	138,981	37,991
01	51106	REGULAR STRAIGHT OVERTIME	4,029	909	1/0,5/2	909	909	-909
	51100	REGULAR 1.5 OVERTIME PAY	24,907	13,638	10,534	24,483	24,483	-13,949
	51100	LONGEVITY PAY	2,570	13,030 840	10,554 910	24,403 980	980	-70
	51140	UNUSED SICK TIME PAYOUT	2,370	0+0	128	0	0	128
	51154	UNUSED VACATION TIME PAYOU	2,175	2,473	0	0	0	0
	51314	UNUSED VACATION PAY RETIREMENT	2,175	2,4,5	40	0	0	40
	51314	PERSONAL DAY PAYOUT RETIREMENT	0	0	56	0	0	-0
02	OTHER PERSO		33,681	17,860	11,667	26,372	26,372	-14,705
02	52360	MEDICARE	3,232	2,971	2,886	1,789	1,789	1,097
	52385	SOCIAL SECURITY	325	699	4,834	4,092	4,092	743
	52505	MERF PENSION EMPLOYER CONT	42,338	43,298	29,150	26,221	26,478	2,672
	52917	HEALTH INSURANCE CITY SHARE	42,338 25,085	32,682	15,484	11,079	11,079	4,405
	52917	HEALTH BENEFITS BUYOUT	23,083 500	500	1,250	500	500	4,403
			71,479	80,149	53,604	43,681	43,938	9,666
03	FRINGE RENER		11.4/7	00,143	55,004	+3,001	43,330	5,000
03	FRINGE BENER				242 245	200 022	200 200	27 052
01864	BOE ADMIN C	LERICAL-ASST RM304	289,571	281,145	242,243	209,033	209,290	32,953
01864	BOE ADMIN C LEGAL SERVIC	LERICAL-ASST RM304 ES	289,571	281,145				
01864	BOE ADMIN C	LERICAL-ASST RM304 ES LEGAL SERVICES			<b>242,243</b> 794,494 794,494	<b>209,033</b> 900,000 900,000	<b>209,290</b> 900,000 900,000	<b>32,953</b> -105,506 -105,506

			FY 2022	FY 2023	FY 2024 Modified	FY 2025 Requested	FY 2025 Mayor Proposed	FY25 Mayor Prop. Vs FY24
Org#	Object#	Object Description	Actuals	Actuals	Budget	Budget	Budget	Mod. Budget
01866	HUMAN RESO	URCES						
	51000	FULL TIME EARNED PAY	231,723	358,644	493,689	441,293	441,293	52,396
	51100	PT TEMP/SEASONAL EARNED PA	0	29,848	0	63,448	63,448	-63,448
01	PERSONNEL S	ERVICES	231,723	388,491	493,689	504,741	504,741	-11,051
	51106	REGULAR STRAIGHT OVERTIME	0	703	0	703	703	-703
	51108	REGULAR 1.5 OVERTIME PAY	221	908	2,236	908	908	1,327
	51140	LONGEVITY PAY	3,075	4,950	4,644	3,225	3,225	1,419
	51154	UNUSED SICK TIME PAYOUT	0	0	42,130	0	0	42,130
	51156	UNUSED VACATION TIME PAYOU	2,286	0	0	0	0	0
	51314	UNUSED VACATION PAY RETIREMENT	0	0	13,694	0	0	13,694
	51318	PERSONAL DAY PAYOUT RETIREMENT	0	726	1,417	0	0	1,417
02	OTHER PERSO	NNEL SERV	5,582	7,287	64,120	4,836	4,836	59,284
	52360	MEDICARE	2,469	4,147	6,322	6,141	6,141	181
	52385	SOCIAL SECURITY	0	2,015	7,781	9,031	9,031	-1,250
	52504	MERF PENSION EMPLOYER CONT	55,480	85,320	74,777	57,712	58,278	16,499
	52917	HEALTH INSURANCE CITY SHARE	16,823	45,626	57,779	69,293	69,293	-11,514
	52920	HEALTH BENEFITS BUYOUT	2,000	1,000	2,000	0	0	2,000
03	FRINGE BENEFITS		76,772	138,109	148,659	142,177	142,743	5,916
	53605	MEMBERSHIP/REGISTRATION FEES	0	0	840	840	840	0
	53705	ADVERTISING SERVICES	0	0	2,715	2,715	2,715	0
	54675	OFFICE SUPPLIES	3,794	3,477	5,469	5,469	5,469	0
04	OPERATIONAL	EXPENSES	3,794	3,477	9,024	9,024	9,024	0
	56115	HUMAN SERVICES	0	0	114,291	21,247	21,247	93,044
	56180	OTHER SERVICES	148,822	98,656	51,044	211,204	211,204	-160,160
	59015	PRINTING SERVICES	0	0	906	906	906	0
05	SPECIAL SERV	CES	148,822	98,656	166,241	233,357	233,357	-67,116
01866	HUMAN RESO	URCES	466,692	636,021	881,733	894,134	894,700	-12,967
01867	PUPIL SERVICI	E / STUDENT ASSIGN						
	51000	FULL TIME EARNED PAY	46,908	48,240	15,668	138,545	138,545	-122,877
01	PERSONNEL S	ERVICES	46,908	48,240	15,668	138,545	138,545	-122,877
	51140	LONGEVITY PAY	0	1,100	0	1,100	1,100	-1,100
	51404	TRAVEL ALLOWANCE/STIPENDS	0	550	50	200	200	-150
02	OTHER PERSO	NNEL SERV	0	1,650	50	1,300	1,300	-1,250
	52360	MEDICARE	582	655	210	1,848	1,848	-1,638
	52917	HEALTH INSURANCE CITY SHARE	11,557	12,067	3,493	29,286	29,286	-25,793
03	FRINGE BENER	ITS	12,139	12,722	3,702	31,133	31,133	-27,431
	54675	OFFICE SUPPLIES	749	0	1,500	1,500	1,500	0
04	OPERATIONAL	. EXPENSES	749	0	1,500	1,500	1,500	0
	56075	EDUCATIONAL SERVICES	0	0	18,371	18,371	18,371	
	56130	LEGAL SERVICES	0	0	0	3,125	3,125	
	56165	MANAGEMENT SERVICES	0	0	0	4,850	4,850	
	59015	PRINTING SERVICES	0	0	5,020	5,020	5,020	0
05	SPECIAL SERV		0	0	23,391	31,366	31,366	-7,975
		E / STUDENT ASSIGN	59,796	62,611	44,311	203,844	203,844	

			FY 2022	FY 2023	FY 2024 Modified	FY 2025 Requested	•	FY25 Mayor Prop. Vs FY24
Org#	Object#	, ,	Actuals	Actuals	Budget	Budget	Budget	Mod. Budget
01868	STUDENT DAT		202.044	246 244	204 506	447.075	447.075	65 700
01	51000	FULL TIME EARNED PAY	292,014	246,311	381,586	447,375	447,375	-65,789
01	PERSONNEL SE		292,014	246,311	381,586	447,375	447,375	-65,789
	51140	LONGEVITY PAY UNUSED SICK TIME PAYOUT	3,495	3,400	1,650	1,725	1,725	-75
	51154 51156	UNUSED VACATION TIME PAYOU	2,676	0	0 0	0	0 0	0
	51156	UNUSED VACATION TIME PAYOU	5,420 1,881	4,412 0	0	0	0	0
	51314	PERSONAL DAY PAYOUT RETIREMENT	1,001	0	0	0	0	0
	51318	TRAVEL ALLOWANCE/STIPENDS	149	180	45	510	510	-465
02	OTHER PERSO		13,621	7,992	45 1,695	2,235	2,235	-403
02	52360	MEDICARE	4,289	3,563	5,590	6,005	6,005	-415
	52385	SOCIAL SECURITY	4,285	905	3,657	6,627	6,627	-2,970
	52504	MERF PENSION EMPLOYER CONT	53,280	59,642	76,855	67,654	68,317	8,538
	52917	HEALTH INSURANCE CITY SHARE	69,539	55,042 58,968	67,152	76,158	76,158	-9,006
	52920	HEALTH BENEFITS BUYOUT	375	1,500	3,000	500	500	2,500
03	FRINGE BENEF		128,969	124,578	156,254	156,944	157,607	-1,353
	STUDENT DAT		434,604	378,880	539,535	606,554	607,217	-67,682
	BUSINESS OFF			010,000	,		••••,==-	0,001
01000	51000	FULL TIME EARNED PAY	332,373	357,415	379,314	400,958	400,958	-21,644
01	PERSONNEL SE		332,373	357,415	379,314	400,958	400,958	-21,644
-	51140	LONGEVITY PAY	3,369	0	750	0	0	750
	51154	UNUSED SICK TIME PAYOUT	32,557	0	0	0	0	0
	51156	UNUSED VACATION TIME PAYOU	4,946	0	0	0	0	0
	51314	UNUSED VACATION PAY RETIREMENT	15,923	0	0	0	0	0
	51318	PERSONAL DAY PAYOUT RETIREMENT	1,592	0	0	0	0	0
02	OTHER PERSO		58,387	0	750	0	0	750
	52360	MEDICARE	5,976	5,375	5,769	5,814	5,814	-45
	52385	SOCIAL SECURITY	8,572	10,026	3,651	10,453	10,453	-6,802
	52504	MERF PENSION EMPLOYER CONT	26,922	27,389	26,104	25,806	26,059	45
	52917	HEALTH INSURANCE CITY SHARE	20,823	1,000	0	0	, 0	0
	52920	HEALTH BENEFITS BUYOUT	1,000	1,000	2,000	2,000	2,000	0
03	FRINGE BENEF	ITS	63,293	44,789	37,523	44,073	44,326	-6,803
	55155	OFFICE EQUIPMENT RENTAL/LEAS	541,858	651,784	587,439	849,887	849,887	-262,448
04	OPERATIONAL		541,858	651,784	587,439	849,887	849,887	-262,448
01869	<b>BUSINESS OFF</b>	ICE	995,912	1,053,988	1,005,026	1,294,918	1,295,171	-290,145
01870	<b>BUSINESS OFF</b>	ICE CLERICALS						
	51000	FULL TIME EARNED PAY	490,513	357,963	377,517	393,603	393,603	-16,086
	51100	PT TEMP/SEASONAL EARNED PA	384	118,056	121,260	120,816	120,816	444
01	PERSONNEL SE	ERVICES	490,897	476,019	498,777	514,419	514,419	-15,642
	51106	REGULAR STRAIGHT OVERTIME	231	0	0	0	0	0
	51108	<b>REGULAR 1.5 OVERTIME PAY</b>	35	0	0	0	0	0
	51140	LONGEVITY PAY	8,448	11,228	11,520	2,885	2,885	8,635
	51154	UNUSED SICK TIME PAYOUT	21,140	40,156	0	0	0	0
	51156	UNUSED VACATION TIME PAYOU	1,243	6,972	0	0	0	0
	51314	UNUSED VACATION PAY RETIREMENT	16,530	12,857	0	0	0	0
	51318	PERSONAL DAY PAYOUT RETIREMENT	1,653	1,286	0	0	0	0

					FY 2024	FY 2025	FY 2025 Mayor	FY25 Mayor
			FY 2022	FY 2023	Modified	Requested	Proposed	Prop. Vs FY24
Org#	Object#	Object Description	Actuals	Actuals	Budget	Budget	Budget	Mod. Budget
	52360	MEDICARE	5,861	6,578	7,483	5,586	5,586	1,897
	52385	SOCIAL SECURITY	1,611	0	0	3,667	3,667	-3,667
	52504	MERF PENSION EMPLOYER CONT	93,161	85,402	81,342	80,843	81,636	-294
	52917	HEALTH INSURANCE CITY SHARE	71,973	52,329	63,359	66,038	66,038	-2,679
	52920	HEALTH BENEFITS BUYOUT	1,917	3,500	6,500	2,500	2,500	4,000
03	FRINGE BENER	FITS	174,522	147,810	158,684	158,634	159,427	-742
01870	BUSINESS OFF	FICE CLERICALS	714,698	696,327	668,982	675,938	676,731	-7,749
01871	PAYROLL-PAY	ROLL/BENEFITS						
	51000	FULL TIME EARNED PAY	377,796	411,639	439,671	510,033	510,033	-70,362
	51100	PT TEMP/SEASONAL EARNED PA	35,989	27,067	37,296	28,260	28,260	9,036
01	PERSONNEL S	ERVICES	413,785	438,705	476,967	538,293	538,293	-61,326
	51106	REGULAR STRAIGHT OVERTIME	52	3,329	5,611	4,924	4,924	687
	51108	REGULAR 1.5 OVERTIME PAY	17,992	45,995	25,756	63,888	63,888	-38,132
	51116	HOLIDAY 2X OVERTIME PAY	0	2,443	1,079	816	816	263
	51130	SHIFT 3 - 2X OVERTIME	0	410	0	0	0	0
	51140	LONGEVITY PAY	4,960	5,030	6,600	5,995	5,995	605
	51154	UNUSED SICK TIME PAYOUT	0	0	23,750	0	0	23,750
	51156	UNUSED VACATION TIME PAYOU	4,666	4,886	0	0	0	C
	51314	UNUSED VACATION PAY RETIREMENT	0	0	1,720	0	0	1,720
02	OTHER PERSO	NNEL SERV	27,670	62,093	64,516	75,622	75,622	-11,106
	52360 MEDICARE		6,531	7,336	8,005	7,209	7,209	, 796
	52504	MERF PENSION EMPLOYER CONT	83,515	117,776	103,369	105,219	106,250	-2,881
	52917	HEALTH INSURANCE CITY SHARE	57,612	69,804	70,531	44,321	44,321	26,210
	52920	HEALTH BENEFITS BUYOUT	500	500	500	500	500	0
03	FRINGE BENER	FITS	148,158	195,416	182,405	157,249	158,280	24,125
01871		ROLL/BENEFITS	589,612	696,214	723,888	771,164	772,195	-48,308
	STOCKROOM	- , -	,	,	-,	<b>,</b> -	,	-,
	51000	FULL TIME EARNED PAY	182,892	206,042	219,709	220,331	220,331	-622
01	PERSONNEL S	ERVICES	182,892	206,042	219,709	220,331	220,331	-622
	51102	ACTING PAY	1,265	883	324	473	473	-149
	51108	<b>REGULAR 1.5 OVERTIME PAY</b>	8,059	3,096	2,762	2,670	2,670	92
	51122	SHIFT 2 - 1.5X OVERTIME	11,413	3,319	2,363	2,500	2,500	-137
	51128	SHIFT 3 - 1.5X OVERTIME	2,282	0	0	0	0	0
	51138	NORMAL STNDRD SHIFT DIFFER	0	0	230	0	0	230
	51140	LONGEVITY PAY	2,625	5,970	5,965	4,460	4,460	1,505
	51154	UNUSED SICK TIME PAYOUT	_,0	0	1,551	0	0	1,551
	51156	UNUSED VACATION TIME PAYOU	2,857	2,951	0	0	0	_,
	51314	UNUSED VACATION PAY RETIREMENT	1,817	2,551	6,645	0	0	6,645
	51314	PERSONAL DAY PAYOUT RETIREMENT	0	0	886	0	0	886
02	OTHER PERSO		30,317	16,219	20,726	10,103	10,103	10,623
	52360	MEDICARE	1,648	1,689	2,519	1,862	1,862	657
	52500	MERF PENSION EMPLOYER CONT	39,726	47,277	49,004	45,834	46,284	2,720
	52917	HEALTH INSURANCE CITY SHARE	53,829	80,067	49,004 106,774	45,854 56,951	40,284 56,951	49,823
			JJ,02J	30,007	100,774	50,551	JU, JJI	-5,025
03	FRINGE BENE		95,204	129,033	158,297	104,647	105,097	53,200

							FY 2025	
					FY 2024	FY 2025	Mayor	FY25 Mayor
			FY 2022	FY 2023	Modified	Requested	Proposed	Prop. Vs FY24
Org#	Object#	<b>Object Description</b>	Actuals	Actuals	Budget	Budget	Budget	Mod. Budget
01873	INFORMATION	I TECHNOLOGY SERVICE						
	51000	FULL TIME EARNED PAY	404,271	564,869	638,258	646,155	646,155	-7,897
	51100	PT TEMP/SEASONAL EARNED PA	33,721	33,721	32,946	33,721	33,721	-775
01	PERSONNEL SE	RVICES	437,992	598,591	671,204	679,876	679,876	-8,672
	51108	REGULAR 1.5 OVERTIME PAY	16,190	20,557	14,822	25,179	25,179	-10,357
	51116	HOLIDAY 2X OVERTIME PAY	268	0	0	0	0	0
	51140	LONGEVITY PAY	1,540	1,610	3,080	2,520	2,520	560
	51154	UNUSED SICK TIME PAYOUT	0	263	0	0	0	0
	51156	UNUSED VACATION TIME PAYOU	1,273	2,509	0	0	0	0
	51314	UNUSED VACATION PAY RETIREMENT	0	7,421	0	2,667	2,667	-2,667
	51318	PERSONAL DAY PAYOUT RETIREMENT	0	951	0	0	0	0
	51404	TRAVEL ALLOWANCE/STIPENDS	6,520	8,557	13,000	3,480	3,480	9,520
02	OTHER PERSON	NNEL SERV	25,791	41,866	30,902	33,846	33,846	-2,944
	52360	MEDICARE	6,851	9,116	10,078	8,382	8,382	1,696
	52385	SOCIAL SECURITY	1,430	4,864	3,191	2,301	2,301	890
	52504	MERF PENSION EMPLOYER CONT	84,159	112,870	132,650	121,923	123,119	9,531
	52917	HEALTH INSURANCE CITY SHARE	80,038	114,963	137,929	155,107	155,107	-17,178
	52920	HEALTH BENEFITS BUYOUT	625	958	1,000	958	958	42
03	FRINGE BENEFITS		173,103	242,772	284,847	288,671	289,867	-5,020
	53720	TELEPHONE SERVICES	295,658	321,453	473,197	435,000	435,000	38,197
	54550	COMPUTER SOFTWARE	328,974	327,519	249,087	327,625	327,625	-78,538
	54555	COMPUTER SUPPLIES	11,599	19,475	22,312	15,000	15,000	, 7,312
	54560	COMMUNICATION SUPPLIES	26,223	24,345	30,000	35,700	35,700	-5,700
	54570	ELECTRONIC SUPPLIES	0	0	2,500	1,000	1,000	1,500
	54675	OFFICE SUPPLIES	3,252	6,846	2,500	5,700	5,700	-3,200
	55055	COMPUTER EQUIPMENT	4,490	19,996	10,104	5,935	5,935	4,169
04	OPERATIONAL		670,196	719,633	789,700	825,960	825,960	-36,260
-	56180	OTHER SERVICES	170,350	96,695	341,493	210,887	210,887	130,606
	56225	SECURITY SERVICES	0	0	5,000	0		
	59005	VEHICLE MAINTENANCE SERVICES	526	196	10,000	10,000	10,000	0
		PRINTING SERVICES	0	199	200	200	200	0
05	SPECIAL SERVI		170,876	97,091	356,693	221,087	221,087	135,606
		I TECHNOLOGY SERVICE	1,477,957	1,699,953	2,133,347	2,049,441	2,050,637	82,710
		-TRANS OFFICE CITY	_,,	_,,			_,,	,
		FULL TIME EARNED PAY	58,127	41,582	46,301	46,593	46,593	-292
01	PERSONNEL SE		58,127	41,582	46,301	46,593	46,593	-292
		LONGEVITY PAY	1,750	1,800	0	1,800	1,800	-1,800
02	OTHER PERSON		1,750	1,800	0	1,800	1,800	-1,800
		MEDICARE	868	602	625	594	594	-,000
		MERF PENSION EMPLOYER CONT	11,440	9,351	9,441	9,500	9,593	-152
		HEALTH INSURANCE CITY SHARE	9,843	9,185	9,740	10,021	10,021	-281
03	FRINGE BENEF		22,151	19,139	19,805	20,115	20,208	-403
~~			22,101	1,100	10,000	20,113	20,200	-0J

			FY 2025					
					FY 2024	FY 2025	Mayor	FY25 Mayor
			FY 2022	FY 2023	Modified	Requested	•	Prop. Vs FY24
Org#	Object#	Object Description	Actuals	Actuals	Budget	Budget	Budget	Mod. Budget
01875	TRANS-TRANS	SPED						
	51000	FULL TIME EARNED PAY	310,363	290,138	295,195	297,318	297,318	-2,123
01	PERSONNEL S	ERVICES	310,363	290,138	295,195	297,318	297,318	-2,123
	51106	REGULAR STRAIGHT OVERTIME	14,773	17,322	12,489	17,071	17,071	-4,583
	51108	REGULAR 1.5 OVERTIME PAY	22,493	24,214	22,171	21,683	21,683	488
	51140	LONGEVITY PAY	10,950	9,550	9,810	10,000	10,000	-190
	51154	UNUSED SICK TIME PAYOUT	5,152	0	0	0	0	0
	51318	PERSONAL DAY PAYOUT RETIREMENT	982	0	0	0	0	0
02	OTHER PERSO	NNEL SERV	54,350	51,086	44,470	48,755	48,755	-4,284
	52360	MEDICARE	5,107	4,786	4,832	4,269	4,269	563
	52504	MERF PENSION EMPLOYER CONT	68,369	73,547	69,258	62,663	63,278	5,980
	52917	HEALTH INSURANCE CITY SHARE	89,316	89,691	90,606	99,749	99,749	-9,143
	52920	HEALTH BENEFITS BUYOUT	500	500	500	500	500	
03	FRINGE BENER	ITS	163,292	168,525	165,196	167,181	167,796	-2,600
	53605	MEMBERSHIP/REGISTRATION FEES	0	0	1,149	1,149	1,149	0
	54550	COMPUTER SOFTWARE	0	0	12,375	12,375	12,375	0
	54615	GASOLINE	0	0	221,260	221,260	221,260	0
	54675	OFFICE SUPPLIES	134	0	3,120	3,120	3,120	0
04	OPERATIONAL	- EXPENSES	134	0	237,904	237,904	237,904	0
	56180	OTHER SERVICES	0	0	96	96	96	0
	56240	TRANSPORTATION SERVICES	5,246,480	5,261,734	4,339,654	4,000,000	4,000,000	339,654
	59015	PRINTING SERVICES	230	0	650	650	650	0
05	SPECIAL SERV	CES	5,246,710	5,261,734	4,340,400	4,000,746	4,000,746	339,654
01875	TRANSPORTA	ΠΟΝ	5,774,849	5,771,482	5,083,165	4,751,904	4,752,519	330,646
01876	CHARTER SCH	DOLS TRANSPORTATION						
	56240	TRANSPORTATION SERVICES	1,453,343	1,690,045	1,675,810	1,675,810	1,675,810	0
05	SPECIAL SERV	CES	1,453,343	1,690,045	1,675,810	1,675,810	1,675,810	0
		OOLS TRANSPORTATION	1,453,343	1,690,045	1,675,810	1,675,810	1,675,810	0
01877		ANSPORTATION						
	56240	TRANSPORTATION SERVICES	14,207,736	14,996,699	12,549,039	9,670,143	9,670,143	2,878,896
05	SPECIAL SERV	CES	14,207,736	14,996,699	12,549,039	9,670,143	9,670,143	2,878,896
01877	SPECIAL ED TR	ANSPORTATION	14,207,736	14,996,699	12,549,039	9,670,143	9,670,143	2,878,896
01878	PAROCHIAL/N	ON-PUBLIC TRANSPO						
	56240	TRANSPORTATION SERVICES	590,525	623,130	672,197	672,197	672,197	
05	SPECIAL SERV		590,525	623,130	672,197	672,197	672,197	
	-	ON-PUBLIC TRANSPO	590,525	623,130	672,197	672,197	672,197	0
01879		RTER SC TRANSPORT						
	56240	TRANSPORTATION SERVICES	286,742	310,980	291,411	247,972	247,972	
05	SPECIAL SERV		286,742	310,980	291,411	247,972	247,972	
		RTER SC TRANSPORT	286,742	310,980	291,411	247,972	247,972	43,439
01882	SEC CLERICALS	S-SCHOOL SECURITY						
	51000	FULL TIME EARNED PAY	43,310	47,338	48,025	48,579	48,579	-554
01	PERSONNEL S	ERVICES	43,310	47,338	48,025	48,579	48,579	-554
	51140	LONGEVITY PAY	1,120	1,190	1,260	1,330	1,330	
02	OTHER PERSO	NNEL SERV	1,120	1,190	1,260	1,330	1,330	
	52360	MEDICARE	510	558	618	561	561	
	52504	MERF PENSION EMPLOYER CONT	8,469	10,462	10,049	10,176	10,276	-227
	52917	HEALTH INSURANCE CITY SHARE	28,071	31,544	33,562	35,085	35,085	-1,523
03	FRINGE BENER	ITS	37,050	42,564	44,229	45,822	45,922	-1,693
01882	SEC CLERICALS	S-SCHOOL SECURITY	81,480	91,092	93,514	95,731	95,831	-2,317

Org#	Object#	Object Description	FY 2022 Actuals	FY 2023 Actuals	FY 2024 Modified Budget	FY 2025 Requested Budget	•	FY25 Mayor Prop. Vs FY24 Mod. Budget
	SECURITY		/1010010	/1010/010	Dunger	Dunger	Dunger	inour buuget
01005	51000	FULL TIME EARNED PAY	2,532,032	2,672,053	2,657,859	2,846,130	2,846,130	-188,271
	51000	PT TEMP/SEASONAL EARNED PA	150,428	112,487	151,285	179,975	179,975	-28,690
01	PERSONNEL SE		2,682,460	2,784,540	2,809,144	3,026,105	3,026,105	-216,961
	51106	REGULAR STRAIGHT OVERTIME	_,)	260	0	260	260	-260
	51108	REGULAR 1.5 OVERTIME PAY	22,531	13,249	9,049	38,569	38,569	-29,521
	51116	HOLIDAY 2X OVERTIME PAY	1,992	1,988	34,394	1,669	1,669	32,725
	51122	SHIFT 2 - 1.5X OVERTIME	76,781	118,987	53,981	118,094	118,094	-64,113
	51124	SHIFT 2 - 2X OVERTIME	677	0	0	0	0	0
	51140	LONGEVITY PAY	47,963	44,481	42,821	52,425	52,425	-9,604
	51154	UNUSED SICK TIME PAYOUT	6,579	642	7,068	241	241	6,827
	51156	UNUSED VACATION TIME PAYOU	7,079	5,749	0	0	0	0
	51314	UNUSED VACATION PAY RETIREMENT	7,206	8,025	2,725	3,048	3,048	-323
	51318	PERSONAL DAY PAYOUT RETIREMENT	770	1,042	79	79	79	0
	51404	TRAVEL ALLOWANCE/STIPENDS	0	885	0	0	0	0
02	OTHER PERSOI		171,579	195,309	150,117	214,386	214,386	-64,268
-	52360	MEDICARE	38,233	39,999	41,321	39,487	39,487	1,834
	52385	SOCIAL SECURITY	11,629	7,658	14,910	10,085	10,085	4,825
	52397	UNEMPLOYMENT	6,399	738	1,576	10,005	10,000	1,576
	52504	MERF PENSION EMPLOYER CONT	512,550	621,635	568,952	604,229	609,749	-40,797
	52917	HEALTH INSURANCE CITY SHARE	900,476	918,661	937,123	646,744	646,744	290,378
	52920	HEALTH BENEFITS BUYOUT	34,500	37,833	35,667	40,333	40,333	-4,667
03	FRINGE BENEFITS		1,503,787	1,626,524	1,599,548	1,340,879	1,346,399	253,149
	53610	TRAINING SERVICES	0	1,498	6,000	6,000	6,000	0
	54675	OFFICE SUPPLIES	0	0	8,563	8,563	8,563	0
	54745	UNIFORMS	26,252	28,599	39,700	39,700	39,700	0
04	OPERATIONAL		26,252	30,097	54,263	54,263	54,263	0
-	56225	SECURITY SERVICES	34,379	27,000	349,761	27,500	27,500	322,261
05	SPECIAL SERVI		34,379	27,000	349,761	27,500	27,500	322,261
	SECURITY		4,418,457	4,663,469	4,962,833	4,663,132	4,668,652	294,181
	FACILITIES ADI	MINISTRATION						,
	51000	FULL TIME EARNED PAY	194,166	262,967	310,982	343,204	343,204	-32,222
01	PERSONNEL SE		194,166	262,967	310,982	343,204	343,204	-32,222
	51108	<b>REGULAR 1.5 OVERTIME PAY</b>	8,813	15,828	34,758	7,047	7,047	27,712
	51122	SHIFT 2 - 1.5X OVERTIME	525	0	255	0	0	255
	51140	LONGEVITY PAY	3,000	3,075	3,225	1,575	1,575	1,650
	51156	UNUSED VACATION TIME PAYOU	5,676	8,949	0	0	0	0
	51404	TRAVEL ALLOWANCE/STIPENDS	, 0	885	0	0	0	0
02	OTHER PERSOI		18,014	28,738	38,238	8,622	8,622	29,617
	52360	MEDICARE	2,991	4,131	5,082	4,628	4,628	454
	52385	SOCIAL SECURITY	0	1,384	0	1,450	1,450	-1,450
	52504	MERF PENSION EMPLOYER CONT	42,453	59,219	74,551	70,301	70,990	3,561
	52917	HEALTH INSURANCE CITY SHARE	50,544	61,900	69,606	72,424	72,424	-2,818
03	FRINGE BENEF		95,988	126,634	149,239	148,803	149,492	-253
		MINISTRATION	308,168	418,338	498,459	500,629	501,318	-2,858

							FY 2025	
					FY 2024	FY 2025	Mayor	FY25 Mayor
			FY 2022	FY 2023	Modified	Requested	Proposed	Prop. Vs FY24
Org#	Object#	Object Description	Actuals	Actuals	Budget	Budget	Budget	Mod. Budget
01885	FACILITIES CLE	RICALS						
	51000	FULL TIME EARNED PAY	163,060	147,511	153,947	166,950	166,950	-13,003
01	PERSONNEL SE	RVICES	163,060	147,511	153,947	166,950	166,950	-13,003
	51106	REGULAR STRAIGHT OVERTIME	116	4,498	15,119	3,454	3,454	11,665
	51108	REGULAR 1.5 OVERTIME PAY	5,667	19,511	22,811	15,731	15,731	7,080
	51140	LONGEVITY PAY	3,200	3,270	2,550	2,625	2,625	-75
	51156	UNUSED VACATION TIME PAYOU	1,303	2,649	0	0	0	0
02	OTHER PERSO		10,285	29,928	40,480	21,810	21,810	18,670
	52360	MEDICARE	2,483	2,562	2,861	2,301	2,301	560
	52504	MERF PENSION EMPLOYER CONT	35,261	40,125	41,629	34,576	34,915	6,714
	52917	HEALTH INSURANCE CITY SHARE	64,151	55,096	60,348	51,907	51,907	8,441
03	FRINGE BENEF		101,895	97,783	104,839	88,784	89,123	15,716
	FACILITIES CLE	RICALS	275,240	275,222	299,265	277,544	277,883	21,382
01886	TRADES							
	51000	FULL TIME EARNED PAY	1,494,198	1,506,463	1,574,460	1,692,974	1,692,974	-118,514
•	51100	PT TEMP/SEASONAL EARNED PA	39,279	13,806	17,357	7,738	7,738	9,618
01	PERSONNEL SE		1,533,477	1,520,269	1,591,817	1,700,712	1,700,712	-108,896
	51102	ACTING PAY	681	11	0	11	11	-11
	51108	REGULAR 1.5 OVERTIME PAY	336,910	284,807	207,051	365,881	365,881	-158,831
	51116	HOLIDAY 2X OVERTIME PAY	2,848	561	8,666	0	0	8,666
	51122	SHIFT 2 - 1.5X OVERTIME	23,499	15,386	19,981	24,863	24,863	-4,882
	51124	SHIFT 2 - 2X OVERTIME	155	370	289	0	0	289
	51140	LONGEVITY PAY	17,470	13,020	13,560	14,100	14,100	-540
	51154	UNUSED SICK TIME PAYOUT	6,449	0	0	0	0	0
	51314	UNUSED VACATION PAY RETIREMENT	26,158	0	0	0	0	0
02	51318	PERSONAL DAY PAYOUT RETIREMENT	3,037	0	0	0 404 955	0	155 209
02	OTHER PERSO		417,206	314,155	249,547	404,855	404,855	-155,308
	52360 52385		27,223 525	25,318	26,573	21,745	21,745	4,828
	52365 52397	SOCIAL SECURITY UNEMPLOYMENT		5,333	1,079 310	6,934 310	6,934 310	-5,855 0
	52597 52504	MERF PENSION EMPLOYER CONT	1,976 383,830	4,954 391,525	395,614	348,072	351,486	44,128
	52504	HEALTH INSURANCE CITY SHARE	374,832			467,957		
	52917	HEALTH BENEFITS BUYOUT	2,250	367,888 6,750	435,202 9,000	407,937 9,000	467,957 9,000	-32,755
03	FRINGE BENEF		790,635	801,769	9,000 867,777	9,000 854,018	857,432	0 10,345
	TRADES	115	2,741,318	2,636,193	2,709,141	<b>2,959,585</b>	2,962,999	-253,858
	CUSTODIANS		2,741,910	2,030,133	2,705,141	2,333,303	2,502,555	-233,030
01007	51000	FULL TIME EARNED PAY	6,088,064	6,492,855	6,981,435	7,308,670	7,308,670	-327,235
01	PERSONNEL SI		6,088,064	6,492,855	6,981,435	7,308,670	7,308,670	-327,235
•-	51102	ACTING PAY	145,536	194,107	149,670	211,428	211,428	-61,757
	51106	REGULAR STRAIGHT OVERTIME	123	0	0	0	0	0_,0
	51108	REGULAR 1.5 OVERTIME PAY	278,451	208,590	125,899	277,503	277,503	-151,604
	51100	HOLIDAY 2X OVERTIME PAY	2,367	2,249	62,934	1,053	1,053	61,881
	51122	SHIFT 2 - 1.5X OVERTIME	645,667	557,288	451,382	880,708	880,708	-429,326
	51122	SHIFT 2 - 2X OVERTIME	1,226	631	3,431	332	332	3,099
	51124	SHIFT 3 - 1.5X OVERTIME	1,220	374	0 0	374	374	-374
	51120	SHIFT 3 - 2X OVERTIME	64	607	0	607	607	-607
			<b>v</b> 1					

					FY 2024	FY 2025	FY 2025 Mayor	FY25 Mayor
			FY 2022	FY 2023	Modified	Requested	-	Prop. Vs FY24
Org#	Object#	Object Description	Actuals	Actuals	Budget	Budget	•	Mod. Budget
	51140	LONGEVITY PAY	102,355	99,315	96,993	106,870	106,870	-9,877
	51154	UNUSED SICK TIME PAYOUT	35,615	22,856	32,300	0	0	32,300
	51156	UNUSED VACATION TIME PAYOU	35,031	35,747	0	0	0	0
	51314	UNUSED VACATION PAY RETIREMENT	24,908	24,482	17,685	3,610	3,610	14,074
	51318	PERSONAL DAY PAYOUT RETIREMENT	2,207	2,321	1,458	504	504	955
02	OTHER PERSO	NNEL SERV	1,450,486	1,338,421	1,134,278	1,674,780	1,674,780	-540,502
	52360	MEDICARE	108,676	114,723	117,287	100,167	100,167	17,120
	52385	SOCIAL SECURITY	18,706	20,237	10,616	25,026	25,026	-14,410
	52504	MERF PENSION EMPLOYER CONT	1,469,632	1,743,828	1,757,132	1,535,299	1,550,562	206,570
	52917	HEALTH INSURANCE CITY SHARE	1,854,738	2,012,682	2,046,964	1,695,001	1,695,001	351,963
	52920	HEALTH BENEFITS BUYOUT	36,292	41,600	48,583	40,433	40,433	8,150
03	FRINGE BENEF	ITS	3,488,043	3,933,069	3,980,583	3,395,927	3,411,190	569,393
01887	CUSTODIANS		11,026,594	11,764,345	12,096,296	12,379,377	12,394,640	-298,344
01888	PT CUSTODIAN	NS-PARENT CENTER						
	51000	FULL TIME EARNED PAY	50,844	88,406	110,786	71,014	71,014	39,772
01	PERSONNEL SI	ERVICES	50,844	88,406	110,786	71,014	71,014	39,772
	52360	MEDICARE	738	1,218	1,606	972	972	635
	52385	SOCIAL SECURITY	2,317	2,185	4,386	1,663	1,663	2,722
03	FRINGE BENEF	ITS	3,055	3,403	5,992	2,635	2,635	3,357
01888	PT CUSTODIAN	NS-PARENT CENTER	53,899	91,809	116,778	73,649	73,649	43,129
01889	FRINGE JANIT	ORS & ENGINEER RET						
	52516	JANITOR/ENGINEER RETIREMEN	402,726	396,193	375,000	462,611	462,611	-87,611
03	FRINGE BENEF	ITS	402,726	396,193	375,000	462,611	462,611	-87,611
01889	FRINGE JANIT	ORS & ENGINEER RET	402,726	396,193	375,000	462,611	462,611	-87,611
01890	CUSTODIAL SE	RVICES						
	54545	CLEANING SUPPLIES	103,383	9,286	-9,746	101,939	101,939	-111,684
	54720	PAPER AND PLASTIC SUPPLIES	101,055	956	17,379	68,379	68,379	-51,000
	54745	UNIFORMS	47,814	52,616	50,100	50,100	50,100	0
	55165	PARKS EQUIPMENT	3,302	11,183	13,560	9,587	9,587	3,973
04	OPERATIONAL	. EXPENSES	255,554	74,041	71,294	230,005	230,005	-158,711
	56170	OTHER MAINTENANCE & REPAIR S	24,546	17,072	28,567	15,567	15,567	13,000
05	SPECIAL SERVI	CES	24,546	17,072	28,567	15,567	15,567	13,000
01890	CUSTODIAL SE	RVICES	280,100	91,113	99,861	245,572	245,572	-145,711
01891	UTILITIES							
	53110	WATER UTILITY	195,996	307,878	88,875	289,244	289,244	-200,369
	53120	SEWER USER FEES	168,011	264,126	100,000	232,249	232,249	-132,249
	53130	ELECTRIC UTILITY SERVICES	3,123,840	1,580,658	3,682,505	4,519,719	4,519,719	-837,214
	53140	GAS UTILITY SERVICES	886,436	1,499,616	750,897	1,743,566	1,743,566	-992,669
	54620	HEATING OIL	0	6,432	8,500	8,500	8,500	0
04	OPERATIONAL	. EXPENSES	4,374,283	3,658,710	4,630,777	6,793,278	6,793,278	-2,162,502
	UTILITIES		4,374,283	3,658,710	4,630,777	6,793,278	6,793,278	-2,162,502

							FY 2025	
					FY 2024	FY 2025	Mayor	FY25 Mayor
			FY 2022	FY 2023	Modified	Requested	Proposed	Prop. Vs FY24
Org#	Object	# Object Description	Actuals	Actuals	Budget	Budget	Budget	Mod. Budget
01892	REFUSE & REC	CYCLING						
	56215	REFUSE SERVICES	357,271	407,854	407,558	407,366	407,366	191
05	SPECIAL SERV	ICES	357,271	407,854	407,558	407,366	407,366	191
01892	REFUSE & REC	CYCLING	357,271	407,854	407,558	407,366	407,366	191
01893	OPERATING B	BUILDING SERVICES						
	53050	PROPERTY RENTAL/LEASE	285,448	293,848	314,482	290,844	290,844	23,638
	53605	MEMBERSHIP/REGISTRATION FEES	300	600	600	600	600	0
	54675	OFFICE SUPPLIES	2,416	1,235	2,810	2,810	2,810	0
04	OPERATIONA	L EXPENSES	288,164	295,683	317,892	294,254	294,254	23,638
	56055	COMPUTER SERVICES	39,797	75,795	54,650	68,288	68,288	-13,638
05	SPECIAL SERV	ICES	39,797	75,795	54,650	68,288	68,288	-13,638
01893	OPERATING B	BUILDING SERVICES	327,962	371,478	372,542	362,542	362,542	10,000
01894	REGULATORY	COMPLIANCE						
	53610	TRAINING SERVICES	16,112	369	768	170	170	598
	54735	ROADWAY SUPPLIES	0	97,365	14,722	60,320	60,320	-45,598
	55110	HVAC EQUIPMENT	0	0	4,761	7,261	7,261	-2,500
	55155	OFFICE EQUIPMENT RENTAL/LEAS	2,235	3,230	2,500	2,500	2,500	0
04	OPERATIONA	L EXPENSES	18,347	100,964	22,751	70,251	70,251	-47,500
	56045	BUILDING MAINTENANCE SERVICE	292,846	195,384	276,580	211,806	211,806	64,774
	56060	CONSTRUCTION SERVICES	32,667	29,571	41,597	21,597	21,597	20,000
	56080	ENVIRONMENTAL SERVICES	115,346	30,089	70,391	43,391	43,391	27,000
	56125	LANDSCAPING SERVICES	324,991	385,350	341,000	335,746	335,746	5,254
	56170	OTHER MAINTENANCE & REPAIR S	329,013	261,470	312,356	219,356	219,356	93,000
	56180	OTHER SERVICES	10,451	6,950	4,020	1,520	1,520	2,500
	56185	PUBLIC FACILITIES SERVICES	9,150	0	11,659	11,659	11,659	0
	56215	REFUSE SERVICES	1,582	891	4,500	0	0	4,500
05	SPECIAL SERV	ICES	1,116,045	909,704	1,062,103	845,075	845,075	217,028
01894	REGULATORY	COMPLIANCE	1,134,392	1,010,668	1,084,854	915,326	915,326	169,528
01895	VEHICLE MAII	NTENANCE (FACILITIE						
	54010	AUTOMOTIVE PARTS	31,749	31,190	18,300	29,300	29,300	-11,000
	54535	TIRES & TUBES	2,738	2,953	8,000	8,000	8,000	0
	54615	GASOLINE	59,889	55,314	43,000	43,000	43,000	0
	55045	VEHICLES	0	141,310	52,488	62,277	62,277	-9,789
	55120	LANDSCAPING EQUIPMENT	540	5,761	4,145	2,645	2,645	1,500
	55190	ROADWAY EQUIPMENT	7,595	6,811	2,080	7,080	7,080	-5,000
04	OPERATIONA	L EXPENSES	102,510	243,338	128,013	152,301	152,301	-24,289
	59005	VEHICLE MAINTENANCE SERVICES	71,000	14,085	22,609	32,109	32,109	-9,500
05	SPECIAL SERV	ICES	71,000	14,085	22,609	32,109	32,109	-9,500
01895	VEHICLE MAII	NTENANCE (FACILITIE	173,511	257,423	150,622	184,411	184,411	-33,789

							FY 2025	
					FY 2024	FY 2025	Mayor	FY25 Mayor
			FY 2022	FY 2023	Modified	Requested	Proposed	Prop. Vs FY24
Org#	Object#	Object Description	Actuals	Actuals	Budget	Budget	Budget	Mod. Budget
01896	FACILITIES MA	INTENANCE & REPAI						
	54540	<b>BUILDING MATERIALS &amp; SUPPLIE</b>	221,886	269,296	184,413	188,413	188,413	-4,000
	54560	COMMUNICATION SUPPLIES	396	3,212	1,910	1,910	1,910	0
	54640	HARDWARE/TOOLS	88,452	115,505	138,000	88,000	88,000	50,000
	54715	PLUMBING SUPPLIES	62,248	51,891	53,500	53,500	53,500	0
	55080	ELECTRICAL EQUIPMENT	57,319	53,980	63,000	40,500	40,500	22,500
	55110	HVAC EQUIPMENT	190,400	9,823	149,047	137,047	137,047	12,000
	55145	EQUIPMENT RENTAL/LEASE	8,004	607	4,050	4,050	4,050	0
	55220	WATER/SEWER EQUIPMENT	58,062	7,307	15,470	25,470	25,470	-10,000
04	OPERATIONAL	EXPENSES	686,768	511,621	609,390	538,890	538,890	70,500
	56045	BUILDING MAINTENANCE SERVICE	40,006	7,003	56,944	36,944	36,944	20,000
	56060	CONSTRUCTION SERVICES	7,180	59,815	69,500	31,500	31,500	38,000
	56170	OTHER MAINTENANCE & REPAIR S	0	7,562	17,318	19,818	19,818	-2,500
	56180	OTHER SERVICES	107	30,928	90,430	93,930	93,930	-3,500
	56225	SECURITY SERVICES	277,220	293,268	11,800	255,320	255,320	-243,520
05	SPECIAL SERVI	CES	324,513	398,575	245,992	437,512	437,512	-191,520
01896	FACILITIES MA	INTENANCE & REPAI	1,011,280	910,196	855,381	976,401	976,401	-121,020
01898	GENERAL FUN	D BOE ADMINISTRATIO						
	54001	ACCREDITATION-BOE	4,140	2,158	5,000	5,000	5,000	0
04	OPERATIONAL	. EXPENSES	4,140	2,158	5,000	5,000	5,000	0
	56180	OTHER SERVICES	0	0	0	0	-13,753,030	13,753,030
05	SPECIAL SERVI	CES	0	0	0	0	-13,753,030	13,753,030
01898	<b>GENERAL FUN</b>	D BOE ADMINISTRATIO	4,140	2,158	5,000	5,000	-13,748,030	13,753,030

This page left blank intentionally.

## EDUCATION DIVISIONS BOARD OF EDUCATION FOOD SERVICES BUDGET DETAIL

### Keoma Steele Manager

#### **MISSION STATEMENT:**

Bridgeport Food & Nutrition Services provides healthy, wholesome, nourishing meals to public school students in an efficient way while maintaining the highest level of customer satisfaction.

#### **REVENUE SUMMARY**

Org#		<b>Object Description</b>			FY 2024		Mayor	FY25 Mayor
			FY 2022	FY 2023	Modified	FY 2025	Proposed	Prop. Vs FY24
			Actuals	Actuals	Budget	Requested	Budget	Mod. Budget
01900	NUTR-	NUTRITION						
4	41620	CATERING SALES	7,680	10,027	10,000	10,000	10,000	0
4	41621	STUDENT SALES	0	92,171	7,500	7,500	7,500	0
	41622	OTHER SALES	159,244	5,657	140,000	140,000	140,000	0
	42040	HEALTHY FOOD CERTIFICATION	280,116	199,401	280,116	280,116	280,116	0
	42041	FEDERAL FRESH FRUIT OPERATING	795,842	757,757	761,820	800,000	800,000	38,180
	42042	FEDERAL FRESH FRUIT ADMIN	81,273	73,029	35,000	81,600	81,600	46,600
	42043	FEDERAL SUMMER FOOD OPERATING	507,091	515,668	516,000	572,888	572,888	56,888
	42044	FEDERAL SUMMER FOOD ADMIN	52,017	53,026	52,694	63,649	63,649	10,955
	42045	FEDERAL SUPPER PROG OPERATING	950,787	967,039	993,600	1,150,000	1,150,000	156,400
	42046	FEDERAL SUPPER PROGRAM ADMIN	67,542	71,988	72,450	72,450	72,450	0
	42121	NUTRITION-FEDERALPORTION,CAF	11,227,558	11,250,738	14,948,299	16,118,657	16,118,657	1,170,358
	42122	FEDERAL EMERGENCY MEAL REIMBMT	1,560,738	0	0	0	0	0
	42123	PANDEMIC LOCAL LEVEL COST GRNT	38,033	38,911	0	0	0	0
	42124	SUPPLY CHAIN ASSISTANCE FUNDS	371,213	506,291	0	0	0	0
	42617	FEDERAL BREAKFAST PROGRAM	4,946,989	5,033,563	6,961,066	5,481,685	5,481,685	-1,479,381
	44618	ST BREAKFAST START UP PROG	126,706	109,696	126,706	0	0	-126,706
	44619	STATEPORTION-BREAKFASTPROGRAM	95,362	95,833	95,362	95,362	95,362	0
	44620	STATE MATCHING LUNCH	0	0	0	126,706	126,706	126,706
01900	NUTR-	NUTRITION	21,268,191	19,780,796	25,000,613	25,000,613	25,000,613	0

### BOE FOOD SERVICES

							FY 2025	
					FY 2024	FY 2025	Mayor	FY25 Mayor
			FY 2022	FY 2023	Modified	Requested	Proposed	Prop. Vs FY24
Org#	Object#	Object Description	Actuals	Actuals	Budget	Budget	Budget	Mod. Budget
01900	NUTR-NUTRIT	ION						
	51000	FULL TIME EARNED PAY	4,396,154	4,440,878	4,946,824	4,028,990	4,028,990	917,834
	51100	PT TEMP/SEASONAL EARNED PA	789,785	871,319	962,993	1,135,058	1,135,058	-172,065
01	PERSONNEL SE	RVICES	5,185,939	5,312,197	5,909,817	5,164,048	5,164,048	745,769
	51106	REGULAR STRAIGHT OVERTIME	179,401	184,587	165,729	205,729	205,729	-40,000
	51108	REGULAR 1.5 OVERTIME PAY	24,645	18,820	31,346	31,346	31,346	C
	51116	HOLIDAY 2X OVERTIME PAY	1,375	2,828	1,000	1,295	1,295	-295
	51122	SHIFT 2 - 1.5X OVERTIME	46	1,282	1,282	101	101	1,181
	51128	SHIFT 3 - 1.5X OVERTIME	0	0	0	1,828	1,828	-1,828
	51138	NORMAL STNDRD SHIFT DIFFER	0	0	1,828	0	0	1,828
	51140	LONGEVITY PAY	75,308	65,384	72,715	69,460	69,460	3,255
	51144	EMPLOYEE COACHING PAY	0	0	4,971,828	7,030,843	7,030,843	-2,059,015
	51154	UNUSED SICK TIME PAYOUT	68,814	17,795	175,000	175,000	175,000	0
	51156	UNUSED VACATION TIME PAYOU	25,335	2,677	20,000	35,000	35,000	-15,000
	51314	UNUSED VACATION PAY RETIREMENT	10,017	6,364	35,000	35,000	35,000	0
	51318	PERSONAL DAY PAYOUT RETIREMENT	2,563	582	3,000	3,000	3,000	0
	51404	TRAVEL ALLOWANCE/STIPENDS	10,536	12,584	12,584	12,584	12,584	0
02	OTHER PERSOI	NNEL SERV	398,040	312,904	5,491,312	7,601,186	7,601,186	-2,109,874
	52150	LIFE INSURANCE NUTRITION	11,340	9,517	11,340	11,340	11,340	C
	52258	STATE OF CT ANNUAL ASMT FEE	3,500	3,500	3,500	3,500	3,500	C
	52260	CT 2ND INJURY FUND ASSESSM	3,500	3,500	3,500	3,500	3,500	C
	52262	WORKERS' COMP ADM FEE	11,000	11,275	11,275	11,275	11,275	0
	52312	WORKERS' COMP INDM - NUTRITION	250,000	250,000	250,000	250,000	250,000	C
	52314	WORKERS' COMP MED - NUTRITION	250,000	250,000	250,000	250,000	250,000	C
	52360	MEDICARE	66,731	70,478	95,401	56,546	56,546	38,855
	52385	SOCIAL SECURITY	68,286	71,234	75,000	3,047	3,047	
	52397	UNEMPLOYMENT	38,327	4,796	40,000	50,000	50,000	-10,000
	52399	UNIFORM ALLOWANCE	27,225	26,675	34,875	34,500	34,500	
	52504	MERF PENSION EMPLOYER CONT	722,596	813,890	850,000	826,146	834,262	
	52917	HEALTH INSURANCE CITY SHARE	7,377,594	2,846,624	2,000,000	712,729	712,729	
	52920	HEALTH BENEFITS BUYOUT	124,583	127,167	127,167	124,583	124,583	2,584
03	FRINGE BENEF	ITS	8,954,682	4,488,656	3,752,058	2,337,166	2,345,282	1,406,776
	53110	WATER UTILITY	10,549	14,012	16,200	16,686	16,686	-486
	53120	SEWER USER FEES	13,263	14,288	15,450	15,914	15,914	
	53130	ELECTRIC UTILITY SERVICES	310,374	269,630	357,706	377,706	377,706	
	53140	GAS UTILITY SERVICES	89,595	112,509	152,800	177,984	, 177,984	
	53605	MEMBERSHIP/REGISTRATION FEES	372	1,329	2,000	2,000	2,000	
	54545	CLEANING SUPPLIES	15,751	12,484	12,500	75,000	75,000	
	54595	MEETING/WORKSHOP/CATERING FOOD	5,146,099	6,251,393	7,310,000	7,650,000	7,713,896	-403,896
	54600	FOOD SERVICE SUPPLIES	538,706	627,046	1,187,366	972,039	972,039	
	54615	GASOLINE	10,146	16,143	12,000	23,475	23,475	
	54620	HEATING OIL	10,140	10,149	600	600	600	
	54640	HARDWARE/TOOLS	3,546	3,527	4,500	4,500	4,500	
	54645	LABORATORY SUPPLIES	2,400	2,400	2,400	2,400	2,400	
	54675	OFFICE SUPPLIES	2,400 8,273	2,400 3,148	10,450	10,450	10,450	0

							FY 2025	
					FY 2024	FY 2025	Mayor	FY25 Mayor
			FY 2022	FY 2023	Modified	Requested	Proposed	Prop. Vs FY24
Org#	Object#	# Object Description	Actuals	Actuals	Budget	Budget	Budget	Mod. Budget
	54745	UNIFORMS	10,169	9,442	45,685	55,000	55,000	-9,315
	55045	VEHICLES	0	110,000	64,395	0	0	64,395
	55055	COMPUTER EQUIPMENT	0	1,205	15,000	15,000	15,000	0
	55095	FOOD SERVICE EQUIPMENT	271,719	1,882,913	115,000	0	0	115,000
	56015	AGRIC/HEAVY EQ MAINT SRVCS	13,973	19,760	11,386	20,000	20,000	-8,614
04	OPERATIONA	L EXPENSES	6,444,935	9,351,228	9,335,438	9,418,754	9,482,650	-147,212
	56045	BUILDING MAINTENANCE SERVICE	60,150	64,009	168,999	80,000	80,000	88,999
	56055	COMPUTER SERVICES	19,966	15,697	41,914	69,347	69,347	-27,433
	56090	ACTUARIAL SERVICES	3,500	3,500	3,500	3,500	3,500	0
	56115	HUMAN SERVICES	500	2,329	2,562	2,562	2,562	0
	56165	MANAGEMENT SERVICES	5,000	5,000	5,000	5,000	5,000	0
	56170	OTHER MAINTENANCE & REPAIR S	132,884	158,109	227,632	173,116	173,116	54,516
	56175	OFFICE EQUIPMENT MAINT SRVCS	9,403	9,132	9,812	9,132	9,132	680
	56180	OTHER SERVICES	33,844	40,366	32,510	25,000	25,000	7,510
	59005	VEHICLE MAINTENANCE SERVICES	19,349	17,668	20,000	39,790	39,790	-19,790
05	SPECIAL SERV	ICES	284,595	315,811	511,929	407,447	407,447	104,482
01900	BOE FOOD SEI	RVICES	21,268,191	19,780,796	25,000,554	24,928,601	25,000,613	-59

### BOE DEBT SERVICE / BOE OTHER

						FY 2025		
					FY 2024	FY 2025	Mayor	FY25 Mayor
			FY 2022	FY 2023	Modified	Requested	Proposed	Prop. Vs FY24
Org#	Object	Object Description	Actuals	Actuals	Budget	Budget	Budget	Mod. Budget
01940	BOE DEBT SER	VICE						
	53200	PRINCIPAL & INTEREST DEBT SERV	16,584,284	16,694,356	18,150,000	18,825,000	18,825,000	-675,000
06	<b>OTHER FINAN</b>	CING USES	16,584,284	16,694,356	18,150,000	18,825,000	18,825,000	-675,000
01940	BOE DEBT SER	VICE	16,584,284	16,694,356	18,150,000	18,825,000	18,825,000	-675,000

This page left blank intentionally.